

Global Mechanical Anti-Corrosion Lubricating Oil Market Growth 2023-2029

https://marketpublishers.com/r/GE0FAFA83DF0EN.html

Date: March 2023

Pages: 129

Price: US\$ 3,660.00 (Single User License)

ID: GE0FAFA83DF0EN

Abstracts

The report requires updating with new data and is sent in 48 hours after order is placed.

The global Mechanical Anti-Corrosion Lubricating Oil market size is projected to grow from US\$ million in 2022 to US\$ million in 2029; it is expected to grow at a CAGR of % from 2023 to 2029.

United States market for Mechanical Anti-Corrosion Lubricating Oil is estimated to increase from US\$ million in 2022 to US\$ million by 2029, at a CAGR of % from 2023 through 2029.

China market for Mechanical Anti-Corrosion Lubricating Oil is estimated to increase from US\$ million in 2022 to US\$ million by 2029, at a CAGR of % from 2023 through 2029.

Europe market for Mechanical Anti-Corrosion Lubricating Oil is estimated to increase from US\$ million in 2022 to US\$ million by 2029, at a CAGR of % from 2023 through 2029.

Global key Mechanical Anti-Corrosion Lubricating Oil players cover Eureka Chemical, DuPont, Vickers Oils, Exxon Mobil, Kl?ber Lubrication, Molylub, FUCHS Group, Condat and WD-40, etc. In terms of revenue, the global two largest companies occupied for a share nearly % in 2022.

Corrosion-resistant grease is a white perfluoropolyether grease refined from polytetrafluoroethylene (PTFE) thickened with highly chemically stable perfluoropolyether oil (PFPE) and adding special anti-corrosion additives.



LPI (LP Information)' newest research report, the "Mechanical Anti-Corrosion Lubricating Oil Industry Forecast" looks at past sales and reviews total world Mechanical Anti-Corrosion Lubricating Oil sales in 2022, providing a comprehensive analysis by region and market sector of projected Mechanical Anti-Corrosion Lubricating Oil sales for 2023 through 2029. With Mechanical Anti-Corrosion Lubricating Oil sales broken down by region, market sector and sub-sector, this report provides a detailed analysis in US\$ millions of the world Mechanical Anti-Corrosion Lubricating Oil industry.

This Insight Report provides a comprehensive analysis of the global Mechanical Anti-Corrosion Lubricating Oil landscape and highlights key trends related to product segmentation, company formation, revenue, and market share, latest development, and M&A activity. This report also analyzes the strategies of leading global companies with a focus on Mechanical Anti-Corrosion Lubricating Oil portfolios and capabilities, market entry strategies, market positions, and geographic footprints, to better understand these firms' unique position in an accelerating global Mechanical Anti-Corrosion Lubricating Oil market.

This Insight Report evaluates the key market trends, drivers, and affecting factors shaping the global outlook for Mechanical Anti-Corrosion Lubricating Oil and breaks down the forecast by type, by application, geography, and market size to highlight emerging pockets of opportunity. With a transparent methodology based on hundreds of bottom-up qualitative and quantitative market inputs, this study forecast offers a highly nuanced view of the current state and future trajectory in the global Mechanical Anti-Corrosion Lubricating Oil.

This report presents a comprehensive overview, market shares, and growth opportunities of Mechanical Anti-Corrosion Lubricating Oil market by product type, application, key manufacturers and key regions and countries.

Market Segmentation:

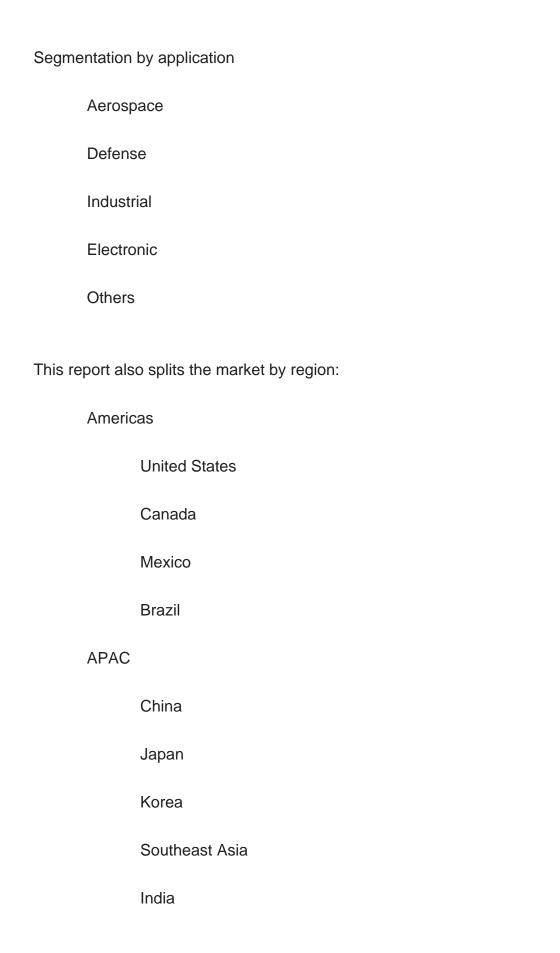
Segmentation by type

Mineral Oil

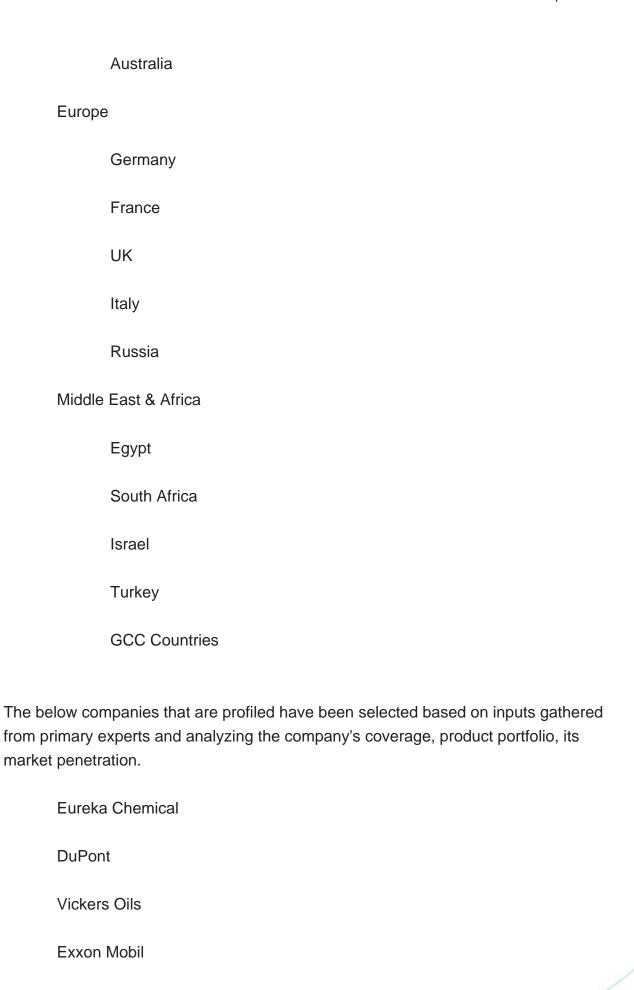
Semi-Synthetic Oil

Fully Synthetic Oil

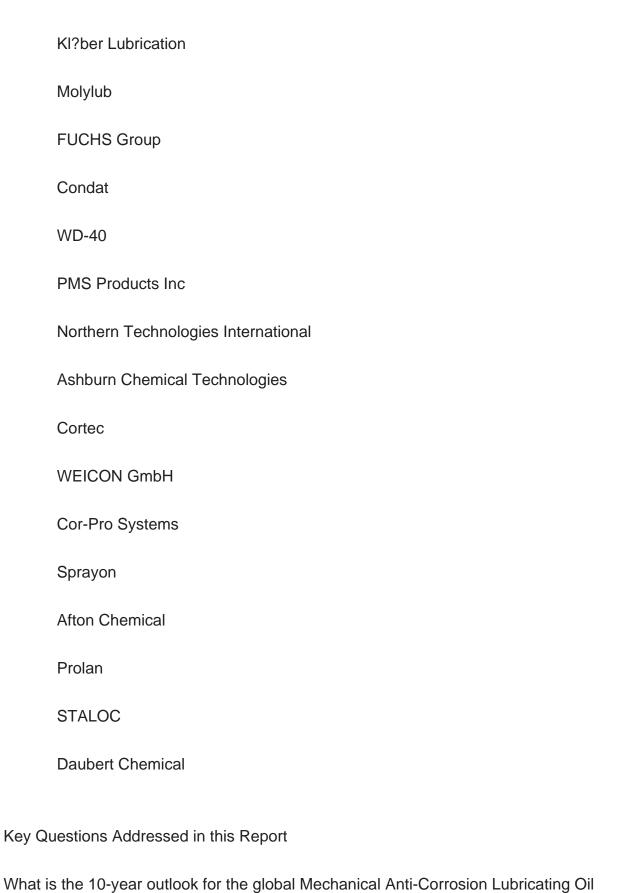












What factors are driving Mechanical Anti-Corrosion Lubricating Oil market growth,

Global Mechanical Anti-Corrosion Lubricating Oil Market Growth 2023-2029

market?



globally and by region?

Which technologies are poised for the fastest growth by market and region?

How do Mechanical Anti-Corrosion Lubricating Oil market opportunities vary by end market size?

How does Mechanical Anti-Corrosion Lubricating Oil break out type, application?

What are the influences of COVID-19 and Russia-Ukraine war?



Contents

1 SCOPE OF THE REPORT

- 1.1 Market Introduction
- 1.2 Years Considered
- 1.3 Research Objectives
- 1.4 Market Research Methodology
- 1.5 Research Process and Data Source
- 1.6 Economic Indicators
- 1.7 Currency Considered
- 1.8 Market Estimation Caveats

2 EXECUTIVE SUMMARY

- 2.1 World Market Overview
 - 2.1.1 Global Mechanical Anti-Corrosion Lubricating Oil Annual Sales 2018-2029
- 2.1.2 World Current & Future Analysis for Mechanical Anti-Corrosion Lubricating Oil by Geographic Region, 2018, 2022 & 2029
- 2.1.3 World Current & Future Analysis for Mechanical Anti-Corrosion Lubricating Oil by Country/Region, 2018, 2022 & 2029
- 2.2 Mechanical Anti-Corrosion Lubricating Oil Segment by Type
 - 2.2.1 Mineral Oil
 - 2.2.2 Semi-Synthetic Oil
 - 2.2.3 Fully Synthetic Oil
- 2.3 Mechanical Anti-Corrosion Lubricating Oil Sales by Type
- 2.3.1 Global Mechanical Anti-Corrosion Lubricating Oil Sales Market Share by Type (2018-2023)
- 2.3.2 Global Mechanical Anti-Corrosion Lubricating Oil Revenue and Market Share by Type (2018-2023)
- 2.3.3 Global Mechanical Anti-Corrosion Lubricating Oil Sale Price by Type (2018-2023)
- 2.4 Mechanical Anti-Corrosion Lubricating Oil Segment by Application
 - 2.4.1 Aerospace
 - 2.4.2 Defense
 - 2.4.3 Industrial
 - 2.4.4 Electronic
 - 2.4.5 Others
- 2.5 Mechanical Anti-Corrosion Lubricating Oil Sales by Application



- 2.5.1 Global Mechanical Anti-Corrosion Lubricating Oil Sale Market Share by Application (2018-2023)
- 2.5.2 Global Mechanical Anti-Corrosion Lubricating Oil Revenue and Market Share by Application (2018-2023)
- 2.5.3 Global Mechanical Anti-Corrosion Lubricating Oil Sale Price by Application (2018-2023)

3 GLOBAL MECHANICAL ANTI-CORROSION LUBRICATING OIL BY COMPANY

- 3.1 Global Mechanical Anti-Corrosion Lubricating Oil Breakdown Data by Company
- 3.1.1 Global Mechanical Anti-Corrosion Lubricating Oil Annual Sales by Company (2018-2023)
- 3.1.2 Global Mechanical Anti-Corrosion Lubricating Oil Sales Market Share by Company (2018-2023)
- 3.2 Global Mechanical Anti-Corrosion Lubricating Oil Annual Revenue by Company (2018-2023)
- 3.2.1 Global Mechanical Anti-Corrosion Lubricating Oil Revenue by Company (2018-2023)
- 3.2.2 Global Mechanical Anti-Corrosion Lubricating Oil Revenue Market Share by Company (2018-2023)
- 3.3 Global Mechanical Anti-Corrosion Lubricating Oil Sale Price by Company
- 3.4 Key Manufacturers Mechanical Anti-Corrosion Lubricating Oil Producing Area Distribution, Sales Area, Product Type
- 3.4.1 Key Manufacturers Mechanical Anti-Corrosion Lubricating Oil Product Location Distribution
- 3.4.2 Players Mechanical Anti-Corrosion Lubricating Oil Products Offered
- 3.5 Market Concentration Rate Analysis
 - 3.5.1 Competition Landscape Analysis
 - 3.5.2 Concentration Ratio (CR3, CR5 and CR10) & (2018-2023)
- 3.6 New Products and Potential Entrants
- 3.7 Mergers & Acquisitions, Expansion

4 WORLD HISTORIC REVIEW FOR MECHANICAL ANTI-CORROSION LUBRICATING OIL BY GEOGRAPHIC REGION

- 4.1 World Historic Mechanical Anti-Corrosion Lubricating Oil Market Size by Geographic Region (2018-2023)
- 4.1.1 Global Mechanical Anti-Corrosion Lubricating Oil Annual Sales by Geographic Region (2018-2023)



- 4.1.2 Global Mechanical Anti-Corrosion Lubricating Oil Annual Revenue by Geographic Region (2018-2023)
- 4.2 World Historic Mechanical Anti-Corrosion Lubricating Oil Market Size by Country/Region (2018-2023)
- 4.2.1 Global Mechanical Anti-Corrosion Lubricating Oil Annual Sales by Country/Region (2018-2023)
- 4.2.2 Global Mechanical Anti-Corrosion Lubricating Oil Annual Revenue by Country/Region (2018-2023)
- 4.3 Americas Mechanical Anti-Corrosion Lubricating Oil Sales Growth
- 4.4 APAC Mechanical Anti-Corrosion Lubricating Oil Sales Growth
- 4.5 Europe Mechanical Anti-Corrosion Lubricating Oil Sales Growth
- 4.6 Middle East & Africa Mechanical Anti-Corrosion Lubricating Oil Sales Growth

5 AMERICAS

- 5.1 Americas Mechanical Anti-Corrosion Lubricating Oil Sales by Country
- 5.1.1 Americas Mechanical Anti-Corrosion Lubricating Oil Sales by Country (2018-2023)
- 5.1.2 Americas Mechanical Anti-Corrosion Lubricating Oil Revenue by Country (2018-2023)
- 5.2 Americas Mechanical Anti-Corrosion Lubricating Oil Sales by Type
- 5.3 Americas Mechanical Anti-Corrosion Lubricating Oil Sales by Application
- 5.4 United States
- 5.5 Canada
- 5.6 Mexico
- 5.7 Brazil

6 APAC

- 6.1 APAC Mechanical Anti-Corrosion Lubricating Oil Sales by Region
- 6.1.1 APAC Mechanical Anti-Corrosion Lubricating Oil Sales by Region (2018-2023)
- 6.1.2 APAC Mechanical Anti-Corrosion Lubricating Oil Revenue by Region (2018-2023)
- 6.2 APAC Mechanical Anti-Corrosion Lubricating Oil Sales by Type
- 6.3 APAC Mechanical Anti-Corrosion Lubricating Oil Sales by Application
- 6.4 China
- 6.5 Japan
- 6.6 South Korea
- 6.7 Southeast Asia



- 6.8 India
- 6.9 Australia
- 6.10 China Taiwan

7 EUROPE

- 7.1 Europe Mechanical Anti-Corrosion Lubricating Oil by Country
 - 7.1.1 Europe Mechanical Anti-Corrosion Lubricating Oil Sales by Country (2018-2023)
- 7.1.2 Europe Mechanical Anti-Corrosion Lubricating Oil Revenue by Country (2018-2023)
- 7.2 Europe Mechanical Anti-Corrosion Lubricating Oil Sales by Type
- 7.3 Europe Mechanical Anti-Corrosion Lubricating Oil Sales by Application
- 7.4 Germany
- 7.5 France
- 7.6 UK
- 7.7 Italy
- 7.8 Russia

8 MIDDLE EAST & AFRICA

- 8.1 Middle East & Africa Mechanical Anti-Corrosion Lubricating Oil by Country
- 8.1.1 Middle East & Africa Mechanical Anti-Corrosion Lubricating Oil Sales by Country (2018-2023)
- 8.1.2 Middle East & Africa Mechanical Anti-Corrosion Lubricating Oil Revenue by Country (2018-2023)
- 8.2 Middle East & Africa Mechanical Anti-Corrosion Lubricating Oil Sales by Type
- 8.3 Middle East & Africa Mechanical Anti-Corrosion Lubricating Oil Sales by Application
- 8.4 Egypt
- 8.5 South Africa
- 8.6 Israel
- 8.7 Turkey
- 8.8 GCC Countries

9 MARKET DRIVERS, CHALLENGES AND TRENDS

- 9.1 Market Drivers & Growth Opportunities
- 9.2 Market Challenges & Risks
- 9.3 Industry Trends



10 MANUFACTURING COST STRUCTURE ANALYSIS

- 10.1 Raw Material and Suppliers
- 10.2 Manufacturing Cost Structure Analysis of Mechanical Anti-Corrosion Lubricating Oil
- 10.3 Manufacturing Process Analysis of Mechanical Anti-Corrosion Lubricating Oil
- 10.4 Industry Chain Structure of Mechanical Anti-Corrosion Lubricating Oil

11 MARKETING, DISTRIBUTORS AND CUSTOMER

- 11.1 Sales Channel
 - 11.1.1 Direct Channels
 - 11.1.2 Indirect Channels
- 11.2 Mechanical Anti-Corrosion Lubricating Oil Distributors
- 11.3 Mechanical Anti-Corrosion Lubricating Oil Customer

12 WORLD FORECAST REVIEW FOR MECHANICAL ANTI-CORROSION LUBRICATING OIL BY GEOGRAPHIC REGION

- 12.1 Global Mechanical Anti-Corrosion Lubricating Oil Market Size Forecast by Region
- 12.1.1 Global Mechanical Anti-Corrosion Lubricating Oil Forecast by Region (2024-2029)
- 12.1.2 Global Mechanical Anti-Corrosion Lubricating Oil Annual Revenue Forecast by Region (2024-2029)
- 12.2 Americas Forecast by Country
- 12.3 APAC Forecast by Region
- 12.4 Europe Forecast by Country
- 12.5 Middle East & Africa Forecast by Country
- 12.6 Global Mechanical Anti-Corrosion Lubricating Oil Forecast by Type
- 12.7 Global Mechanical Anti-Corrosion Lubricating Oil Forecast by Application

13 KEY PLAYERS ANALYSIS

- 13.1 Eureka Chemical
 - 13.1.1 Eureka Chemical Company Information
- 13.1.2 Eureka Chemical Mechanical Anti-Corrosion Lubricating Oil Product Portfolios and Specifications
- 13.1.3 Eureka Chemical Mechanical Anti-Corrosion Lubricating Oil Sales, Revenue, Price and Gross Margin (2018-2023)



- 13.1.4 Eureka Chemical Main Business Overview
- 13.1.5 Eureka Chemical Latest Developments
- 13.2 DuPont
 - 13.2.1 DuPont Company Information
- 13.2.2 DuPont Mechanical Anti-Corrosion Lubricating Oil Product Portfolios and Specifications
- 13.2.3 DuPont Mechanical Anti-Corrosion Lubricating Oil Sales, Revenue, Price and Gross Margin (2018-2023)
 - 13.2.4 DuPont Main Business Overview
 - 13.2.5 DuPont Latest Developments
- 13.3 Vickers Oils
 - 13.3.1 Vickers Oils Company Information
- 13.3.2 Vickers Oils Mechanical Anti-Corrosion Lubricating Oil Product Portfolios and Specifications
- 13.3.3 Vickers Oils Mechanical Anti-Corrosion Lubricating Oil Sales, Revenue, Price and Gross Margin (2018-2023)
 - 13.3.4 Vickers Oils Main Business Overview
 - 13.3.5 Vickers Oils Latest Developments
- 13.4 Exxon Mobil
 - 13.4.1 Exxon Mobil Company Information
- 13.4.2 Exxon Mobil Mechanical Anti-Corrosion Lubricating Oil Product Portfolios and Specifications
- 13.4.3 Exxon Mobil Mechanical Anti-Corrosion Lubricating Oil Sales, Revenue, Price and Gross Margin (2018-2023)
 - 13.4.4 Exxon Mobil Main Business Overview
 - 13.4.5 Exxon Mobil Latest Developments
- 13.5 KI?ber Lubrication
 - 13.5.1 KI?ber Lubrication Company Information
- 13.5.2 KI?ber Lubrication Mechanical Anti-Corrosion Lubricating Oil Product Portfolios and Specifications
- 13.5.3 KI?ber Lubrication Mechanical Anti-Corrosion Lubricating Oil Sales, Revenue, Price and Gross Margin (2018-2023)
 - 13.5.4 KI?ber Lubrication Main Business Overview
 - 13.5.5 KI?ber Lubrication Latest Developments
- 13.6 Molylub
 - 13.6.1 Molylub Company Information
- 13.6.2 Molylub Mechanical Anti-Corrosion Lubricating Oil Product Portfolios and Specifications
 - 13.6.3 Molylub Mechanical Anti-Corrosion Lubricating Oil Sales, Revenue, Price and



Gross Margin (2018-2023)

13.6.4 Molylub Main Business Overview

13.6.5 Molylub Latest Developments

13.7 FUCHS Group

13.7.1 FUCHS Group Company Information

13.7.2 FUCHS Group Mechanical Anti-Corrosion Lubricating Oil Product Portfolios and Specifications

13.7.3 FUCHS Group Mechanical Anti-Corrosion Lubricating Oil Sales, Revenue, Price and Gross Margin (2018-2023)

13.7.4 FUCHS Group Main Business Overview

13.7.5 FUCHS Group Latest Developments

13.8 Condat

13.8.1 Condat Company Information

13.8.2 Condat Mechanical Anti-Corrosion Lubricating Oil Product Portfolios and Specifications

13.8.3 Condat Mechanical Anti-Corrosion Lubricating Oil Sales, Revenue, Price and Gross Margin (2018-2023)

13.8.4 Condat Main Business Overview

13.8.5 Condat Latest Developments

13.9 WD-40

13.9.1 WD-40 Company Information

13.9.2 WD-40 Mechanical Anti-Corrosion Lubricating Oil Product Portfolios and Specifications

13.9.3 WD-40 Mechanical Anti-Corrosion Lubricating Oil Sales, Revenue, Price and Gross Margin (2018-2023)

13.9.4 WD-40 Main Business Overview

13.9.5 WD-40 Latest Developments

13.10 PMS Products Inc

13.10.1 PMS Products Inc Company Information

13.10.2 PMS Products Inc Mechanical Anti-Corrosion Lubricating Oil Product

Portfolios and Specifications

13.10.3 PMS Products Inc Mechanical Anti-Corrosion Lubricating Oil Sales, Revenue, Price and Gross Margin (2018-2023)

13.10.4 PMS Products Inc Main Business Overview

13.10.5 PMS Products Inc Latest Developments

13.11 Northern Technologies International

13.11.1 Northern Technologies International Company Information

13.11.2 Northern Technologies International Mechanical Anti-Corrosion Lubricating Oil Product Portfolios and Specifications



- 13.11.3 Northern Technologies International Mechanical Anti-Corrosion Lubricating Oil Sales, Revenue, Price and Gross Margin (2018-2023)
 - 13.11.4 Northern Technologies International Main Business Overview
 - 13.11.5 Northern Technologies International Latest Developments
- 13.12 Ashburn Chemical Technologies
- 13.12.1 Ashburn Chemical Technologies Company Information
- 13.12.2 Ashburn Chemical Technologies Mechanical Anti-Corrosion Lubricating Oil Product Portfolios and Specifications
- 13.12.3 Ashburn Chemical Technologies Mechanical Anti-Corrosion Lubricating Oil Sales, Revenue, Price and Gross Margin (2018-2023)
 - 13.12.4 Ashburn Chemical Technologies Main Business Overview
 - 13.12.5 Ashburn Chemical Technologies Latest Developments
- 13.13 Cortec
 - 13.13.1 Cortec Company Information
- 13.13.2 Cortec Mechanical Anti-Corrosion Lubricating Oil Product Portfolios and Specifications
- 13.13.3 Cortec Mechanical Anti-Corrosion Lubricating Oil Sales, Revenue, Price and Gross Margin (2018-2023)
 - 13.13.4 Cortec Main Business Overview
 - 13.13.5 Cortec Latest Developments
- 13.14 WEICON GmbH
 - 13.14.1 WEICON GmbH Company Information
- 13.14.2 WEICON GmbH Mechanical Anti-Corrosion Lubricating Oil Product Portfolios and Specifications
- 13.14.3 WEICON GmbH Mechanical Anti-Corrosion Lubricating Oil Sales, Revenue, Price and Gross Margin (2018-2023)
 - 13.14.4 WEICON GmbH Main Business Overview
 - 13.14.5 WEICON GmbH Latest Developments
- 13.15 Cor-Pro Systems
- 13.15.1 Cor-Pro Systems Company Information
- 13.15.2 Cor-Pro Systems Mechanical Anti-Corrosion Lubricating Oil Product Portfolios and Specifications
- 13.15.3 Cor-Pro Systems Mechanical Anti-Corrosion Lubricating Oil Sales, Revenue, Price and Gross Margin (2018-2023)
 - 13.15.4 Cor-Pro Systems Main Business Overview
 - 13.15.5 Cor-Pro Systems Latest Developments
- 13.16 Sprayon
 - 13.16.1 Sprayon Company Information
 - 13.16.2 Sprayon Mechanical Anti-Corrosion Lubricating Oil Product Portfolios and



Specifications

- 13.16.3 Sprayon Mechanical Anti-Corrosion Lubricating Oil Sales, Revenue, Price and Gross Margin (2018-2023)
 - 13.16.4 Sprayon Main Business Overview
 - 13.16.5 Sprayon Latest Developments
- 13.17 Afton Chemical
 - 13.17.1 Afton Chemical Company Information
- 13.17.2 Afton Chemical Mechanical Anti-Corrosion Lubricating Oil Product Portfolios and Specifications
- 13.17.3 Afton Chemical Mechanical Anti-Corrosion Lubricating Oil Sales, Revenue, Price and Gross Margin (2018-2023)
 - 13.17.4 Afton Chemical Main Business Overview
 - 13.17.5 Afton Chemical Latest Developments
- 13.18 Prolan
 - 13.18.1 Prolan Company Information
- 13.18.2 Prolan Mechanical Anti-Corrosion Lubricating Oil Product Portfolios and Specifications
- 13.18.3 Prolan Mechanical Anti-Corrosion Lubricating Oil Sales, Revenue, Price and Gross Margin (2018-2023)
 - 13.18.4 Prolan Main Business Overview
 - 13.18.5 Prolan Latest Developments
- 13.19 STALOC
 - 13.19.1 STALOC Company Information
- 13.19.2 STALOC Mechanical Anti-Corrosion Lubricating Oil Product Portfolios and Specifications
- 13.19.3 STALOC Mechanical Anti-Corrosion Lubricating Oil Sales, Revenue, Price and Gross Margin (2018-2023)
 - 13.19.4 STALOC Main Business Overview
 - 13.19.5 STALOC Latest Developments
- 13.20 Daubert Chemical
 - 13.20.1 Daubert Chemical Company Information
- 13.20.2 Daubert Chemical Mechanical Anti-Corrosion Lubricating Oil Product
- Portfolios and Specifications
- 13.20.3 Daubert Chemical Mechanical Anti-Corrosion Lubricating Oil Sales, Revenue, Price and Gross Margin (2018-2023)
 - 13.20.4 Daubert Chemical Main Business Overview
 - 13.20.5 Daubert Chemical Latest Developments

14 RESEARCH FINDINGS AND CONCLUSION



List Of Tables

LIST OF TABLES

Table 1. Mechanical Anti-Corrosion Lubricating Oil Annual Sales CAGR by Geographic Region (2018, 2022 & 2029) & (\$ millions)

Table 2. Mechanical Anti-Corrosion Lubricating Oil Annual Sales CAGR by Country/Region (2018, 2022 & 2029) & (\$ millions)

Table 3. Major Players of Mineral Oil

Table 4. Major Players of Semi-Synthetic Oil

Table 5. Major Players of Fully Synthetic Oil

Table 6. Global Mechanical Anti-Corrosion Lubricating Oil Sales by Type (2018-2023) & (Tons)

Table 7. Global Mechanical Anti-Corrosion Lubricating Oil Sales Market Share by Type (2018-2023)

Table 8. Global Mechanical Anti-Corrosion Lubricating Oil Revenue by Type (2018-2023) & (\$ million)

Table 9. Global Mechanical Anti-Corrosion Lubricating Oil Revenue Market Share by Type (2018-2023)

Table 10. Global Mechanical Anti-Corrosion Lubricating Oil Sale Price by Type (2018-2023) & (US\$/Ton)

Table 11. Global Mechanical Anti-Corrosion Lubricating Oil Sales by Application (2018-2023) & (Tons)

Table 12. Global Mechanical Anti-Corrosion Lubricating Oil Sales Market Share by Application (2018-2023)

Table 13. Global Mechanical Anti-Corrosion Lubricating Oil Revenue by Application (2018-2023)

Table 14. Global Mechanical Anti-Corrosion Lubricating Oil Revenue Market Share by Application (2018-2023)

Table 15. Global Mechanical Anti-Corrosion Lubricating Oil Sale Price by Application (2018-2023) & (US\$/Ton)

Table 16. Global Mechanical Anti-Corrosion Lubricating Oil Sales by Company (2018-2023) & (Tons)

Table 17. Global Mechanical Anti-Corrosion Lubricating Oil Sales Market Share by Company (2018-2023)

Table 18. Global Mechanical Anti-Corrosion Lubricating Oil Revenue by Company (2018-2023) (\$ Millions)

Table 19. Global Mechanical Anti-Corrosion Lubricating Oil Revenue Market Share by Company (2018-2023)



- Table 20. Global Mechanical Anti-Corrosion Lubricating Oil Sale Price by Company (2018-2023) & (US\$/Ton)
- Table 21. Key Manufacturers Mechanical Anti-Corrosion Lubricating Oil Producing Area Distribution and Sales Area
- Table 22. Players Mechanical Anti-Corrosion Lubricating Oil Products Offered
- Table 23. Mechanical Anti-Corrosion Lubricating Oil Concentration Ratio (CR3, CR5 and CR10) & (2018-2023)
- Table 24. New Products and Potential Entrants
- Table 25. Mergers & Acquisitions, Expansion
- Table 26. Global Mechanical Anti-Corrosion Lubricating Oil Sales by Geographic Region (2018-2023) & (Tons)
- Table 27. Global Mechanical Anti-Corrosion Lubricating Oil Sales Market Share Geographic Region (2018-2023)
- Table 28. Global Mechanical Anti-Corrosion Lubricating Oil Revenue by Geographic Region (2018-2023) & (\$ millions)
- Table 29. Global Mechanical Anti-Corrosion Lubricating Oil Revenue Market Share by Geographic Region (2018-2023)
- Table 30. Global Mechanical Anti-Corrosion Lubricating Oil Sales by Country/Region (2018-2023) & (Tons)
- Table 31. Global Mechanical Anti-Corrosion Lubricating Oil Sales Market Share by Country/Region (2018-2023)
- Table 32. Global Mechanical Anti-Corrosion Lubricating Oil Revenue by Country/Region (2018-2023) & (\$ millions)
- Table 33. Global Mechanical Anti-Corrosion Lubricating Oil Revenue Market Share by Country/Region (2018-2023)
- Table 34. Americas Mechanical Anti-Corrosion Lubricating Oil Sales by Country (2018-2023) & (Tons)
- Table 35. Americas Mechanical Anti-Corrosion Lubricating Oil Sales Market Share by Country (2018-2023)
- Table 36. Americas Mechanical Anti-Corrosion Lubricating Oil Revenue by Country (2018-2023) & (\$ Millions)
- Table 37. Americas Mechanical Anti-Corrosion Lubricating Oil Revenue Market Share by Country (2018-2023)
- Table 38. Americas Mechanical Anti-Corrosion Lubricating Oil Sales by Type (2018-2023) & (Tons)
- Table 39. Americas Mechanical Anti-Corrosion Lubricating Oil Sales by Application (2018-2023) & (Tons)
- Table 40. APAC Mechanical Anti-Corrosion Lubricating Oil Sales by Region (2018-2023) & (Tons)



Table 41. APAC Mechanical Anti-Corrosion Lubricating Oil Sales Market Share by Region (2018-2023)

Table 42. APAC Mechanical Anti-Corrosion Lubricating Oil Revenue by Region (2018-2023) & (\$ Millions)

Table 43. APAC Mechanical Anti-Corrosion Lubricating Oil Revenue Market Share by Region (2018-2023)

Table 44. APAC Mechanical Anti-Corrosion Lubricating Oil Sales by Type (2018-2023) & (Tons)

Table 45. APAC Mechanical Anti-Corrosion Lubricating Oil Sales by Application (2018-2023) & (Tons)

Table 46. Europe Mechanical Anti-Corrosion Lubricating Oil Sales by Country (2018-2023) & (Tons)

Table 47. Europe Mechanical Anti-Corrosion Lubricating Oil Sales Market Share by Country (2018-2023)

Table 48. Europe Mechanical Anti-Corrosion Lubricating Oil Revenue by Country (2018-2023) & (\$ Millions)

Table 49. Europe Mechanical Anti-Corrosion Lubricating Oil Revenue Market Share by Country (2018-2023)

Table 50. Europe Mechanical Anti-Corrosion Lubricating Oil Sales by Type (2018-2023) & (Tons)

Table 51. Europe Mechanical Anti-Corrosion Lubricating Oil Sales by Application (2018-2023) & (Tons)

Table 52. Middle East & Africa Mechanical Anti-Corrosion Lubricating Oil Sales by Country (2018-2023) & (Tons)

Table 53. Middle East & Africa Mechanical Anti-Corrosion Lubricating Oil Sales Market Share by Country (2018-2023)

Table 54. Middle East & Africa Mechanical Anti-Corrosion Lubricating Oil Revenue by Country (2018-2023) & (\$ Millions)

Table 55. Middle East & Africa Mechanical Anti-Corrosion Lubricating Oil Revenue Market Share by Country (2018-2023)

Table 56. Middle East & Africa Mechanical Anti-Corrosion Lubricating Oil Sales by Type (2018-2023) & (Tons)

Table 57. Middle East & Africa Mechanical Anti-Corrosion Lubricating Oil Sales by Application (2018-2023) & (Tons)

Table 58. Key Market Drivers & Growth Opportunities of Mechanical Anti-Corrosion Lubricating Oil

Table 59. Key Market Challenges & Risks of Mechanical Anti-Corrosion Lubricating Oil

Table 60. Key Industry Trends of Mechanical Anti-Corrosion Lubricating Oil

Table 61. Mechanical Anti-Corrosion Lubricating Oil Raw Material



- Table 62. Key Suppliers of Raw Materials
- Table 63. Mechanical Anti-Corrosion Lubricating Oil Distributors List
- Table 64. Mechanical Anti-Corrosion Lubricating Oil Customer List
- Table 65. Global Mechanical Anti-Corrosion Lubricating Oil Sales Forecast by Region (2024-2029) & (Tons)
- Table 66. Global Mechanical Anti-Corrosion Lubricating Oil Revenue Forecast by Region (2024-2029) & (\$ millions)
- Table 67. Americas Mechanical Anti-Corrosion Lubricating Oil Sales Forecast by Country (2024-2029) & (Tons)
- Table 68. Americas Mechanical Anti-Corrosion Lubricating Oil Revenue Forecast by Country (2024-2029) & (\$ millions)
- Table 69. APAC Mechanical Anti-Corrosion Lubricating Oil Sales Forecast by Region (2024-2029) & (Tons)
- Table 70. APAC Mechanical Anti-Corrosion Lubricating Oil Revenue Forecast by Region (2024-2029) & (\$ millions)
- Table 71. Europe Mechanical Anti-Corrosion Lubricating Oil Sales Forecast by Country (2024-2029) & (Tons)
- Table 72. Europe Mechanical Anti-Corrosion Lubricating Oil Revenue Forecast by Country (2024-2029) & (\$ millions)
- Table 73. Middle East & Africa Mechanical Anti-Corrosion Lubricating Oil Sales Forecast by Country (2024-2029) & (Tons)
- Table 74. Middle East & Africa Mechanical Anti-Corrosion Lubricating Oil Revenue Forecast by Country (2024-2029) & (\$ millions)
- Table 75. Global Mechanical Anti-Corrosion Lubricating Oil Sales Forecast by Type (2024-2029) & (Tons)
- Table 76. Global Mechanical Anti-Corrosion Lubricating Oil Revenue Forecast by Type (2024-2029) & (\$ Millions)
- Table 77. Global Mechanical Anti-Corrosion Lubricating Oil Sales Forecast by Application (2024-2029) & (Tons)
- Table 78. Global Mechanical Anti-Corrosion Lubricating Oil Revenue Forecast by Application (2024-2029) & (\$ Millions)
- Table 79. Eureka Chemical Basic Information, Mechanical Anti-Corrosion Lubricating Oil Manufacturing Base, Sales Area and Its Competitors
- Table 80. Eureka Chemical Mechanical Anti-Corrosion Lubricating Oil Product Portfolios and Specifications
- Table 81. Eureka Chemical Mechanical Anti-Corrosion Lubricating Oil Sales (Tons),
- Revenue (\$ Million), Price (US\$/Ton) and Gross Margin (2018-2023)
- Table 82. Eureka Chemical Main Business
- Table 83. Eureka Chemical Latest Developments



Table 84. DuPont Basic Information, Mechanical Anti-Corrosion Lubricating Oil Manufacturing Base, Sales Area and Its Competitors

Table 85. DuPont Mechanical Anti-Corrosion Lubricating Oil Product Portfolios and Specifications

Table 86. DuPont Mechanical Anti-Corrosion Lubricating Oil Sales (Tons), Revenue (\$ Million), Price (US\$/Ton) and Gross Margin (2018-2023)

Table 87. DuPont Main Business

Table 88. DuPont Latest Developments

Table 89. Vickers Oils Basic Information, Mechanical Anti-Corrosion Lubricating Oil Manufacturing Base, Sales Area and Its Competitors

Table 90. Vickers Oils Mechanical Anti-Corrosion Lubricating Oil Product Portfolios and Specifications

Table 91. Vickers Oils Mechanical Anti-Corrosion Lubricating Oil Sales (Tons), Revenue (\$ Million), Price (US\$/Ton) and Gross Margin (2018-2023)

Table 92. Vickers Oils Main Business

Table 93. Vickers Oils Latest Developments

Table 94. Exxon Mobil Basic Information, Mechanical Anti-Corrosion Lubricating Oil Manufacturing Base, Sales Area and Its Competitors

Table 95. Exxon Mobil Mechanical Anti-Corrosion Lubricating Oil Product Portfolios and Specifications

Table 96. Exxon Mobil Mechanical Anti-Corrosion Lubricating Oil Sales (Tons),

Revenue (\$ Million), Price (US\$/Ton) and Gross Margin (2018-2023)

Table 97. Exxon Mobil Main Business

Table 98. Exxon Mobil Latest Developments

Table 99. KI?ber Lubrication Basic Information, Mechanical Anti-Corrosion Lubricating Oil Manufacturing Base, Sales Area and Its Competitors

Table 100. KI?ber Lubrication Mechanical Anti-Corrosion Lubricating Oil Product Portfolios and Specifications

Table 101. KI?ber Lubrication Mechanical Anti-Corrosion Lubricating Oil Sales (Tons), Revenue (\$ Million), Price (US\$/Ton) and Gross Margin (2018-2023)

Table 102. KI?ber Lubrication Main Business

Table 103. KI?ber Lubrication Latest Developments

Table 104. Molylub Basic Information, Mechanical Anti-Corrosion Lubricating Oil Manufacturing Base, Sales Area and Its Competitors

Table 105. Molylub Mechanical Anti-Corrosion Lubricating Oil Product Portfolios and Specifications

Table 106. Molylub Mechanical Anti-Corrosion Lubricating Oil Sales (Tons), Revenue (\$ Million), Price (US\$/Ton) and Gross Margin (2018-2023)

Table 107. Molylub Main Business



Table 108. Molylub Latest Developments

Table 109. FUCHS Group Basic Information, Mechanical Anti-Corrosion Lubricating Oil Manufacturing Base, Sales Area and Its Competitors

Table 110. FUCHS Group Mechanical Anti-Corrosion Lubricating Oil Product Portfolios and Specifications

Table 111. FUCHS Group Mechanical Anti-Corrosion Lubricating Oil Sales (Tons),

Revenue (\$ Million), Price (US\$/Ton) and Gross Margin (2018-2023)

Table 112. FUCHS Group Main Business

Table 113. FUCHS Group Latest Developments

Table 114. Condat Basic Information, Mechanical Anti-Corrosion Lubricating Oil

Manufacturing Base, Sales Area and Its Competitors

Table 115. Condat Mechanical Anti-Corrosion Lubricating Oil Product Portfolios and Specifications

Table 116. Condat Mechanical Anti-Corrosion Lubricating Oil Sales (Tons), Revenue (\$ Million), Price (US\$/Ton) and Gross Margin (2018-2023)

Table 117. Condat Main Business

Table 118. Condat Latest Developments

Table 119. WD-40 Basic Information, Mechanical Anti-Corrosion Lubricating Oil Manufacturing Base, Sales Area and Its Competitors

Table 120. WD-40 Mechanical Anti-Corrosion Lubricating Oil Product Portfolios and Specifications

Table 121. WD-40 Mechanical Anti-Corrosion Lubricating Oil Sales (Tons), Revenue (\$ Million), Price (US\$/Ton) and Gross Margin (2018-2023)

Table 122. WD-40 Main Business

Table 123. WD-40 Latest Developments

Table 124. PMS Products Inc Basic Information, Mechanical Anti-Corrosion Lubricating Oil Manufacturing Base, Sales Area and Its Competitors

Table 125. PMS Products Inc Mechanical Anti-Corrosion Lubricating Oil Product Portfolios and Specifications

Table 126. PMS Products Inc Mechanical Anti-Corrosion Lubricating Oil Sales (Tons), Revenue (\$ Million), Price (US\$/Ton) and Gross Margin (2018-2023)

Table 127. PMS Products Inc Main Business

Table 128. PMS Products Inc Latest Developments

Table 129. Northern Technologies International Basic Information, Mechanical Anti-

Corrosion Lubricating Oil Manufacturing Base, Sales Area and Its Competitors

Table 130. Northern Technologies International Mechanical Anti-Corrosion Lubricating Oil Product Portfolios and Specifications

Table 131. Northern Technologies International Mechanical Anti-Corrosion Lubricating Oil Sales (Tons), Revenue (\$ Million), Price (US\$/Ton) and Gross Margin (2018-2023)



Table 132. Northern Technologies International Main Business

Table 133. Northern Technologies International Latest Developments

Table 134. Ashburn Chemical Technologies Basic Information, Mechanical Anti-

Corrosion Lubricating Oil Manufacturing Base, Sales Area and Its Competitors

Table 135. Ashburn Chemical Technologies Mechanical Anti-Corrosion Lubricating Oil Product Portfolios and Specifications

Table 136. Ashburn Chemical Technologies Mechanical Anti-Corrosion Lubricating Oil

Sales (Tons), Revenue (\$ Million), Price (US\$/Ton) and Gross Margin (2018-2023)

Table 137. Ashburn Chemical Technologies Main Business

Table 138. Ashburn Chemical Technologies Latest Developments

Table 139. Cortec Basic Information, Mechanical Anti-Corrosion Lubricating Oil

Manufacturing Base, Sales Area and Its Competitors

Table 140. Cortec Mechanical Anti-Corrosion Lubricating Oil Product Portfolios and Specifications

Table 141. Cortec Mechanical Anti-Corrosion Lubricating Oil Sales (Tons), Revenue (\$ Million), Price (US\$/Ton) and Gross Margin (2018-2023)

Table 142. Cortec Main Business

Table 143. Cortec Latest Developments

Table 144. WEICON GmbH Basic Information, Mechanical Anti-Corrosion Lubricating

Oil Manufacturing Base, Sales Area and Its Competitors

Table 145. WEICON GmbH Mechanical Anti-Corrosion Lubricating Oil Product Portfolios and Specifications

Table 146. WEICON GmbH Mechanical Anti-Corrosion Lubricating Oil Sales (Tons),

Revenue (\$ Million), Price (US\$/Ton) and Gross Margin (2018-2023)

Table 147. WEICON GmbH Main Business

Table 148. WEICON GmbH Latest Developments

Table 149. Cor-Pro Systems Basic Information, Mechanical Anti-Corrosion Lubricating

Oil Manufacturing Base, Sales Area and Its Competitors

Table 150. Cor-Pro Systems Mechanical Anti-Corrosion Lubricating Oil Product

Portfolios and Specifications

Table 151. Cor-Pro Systems Mechanical Anti-Corrosion Lubricating Oil Sales (Tons),

Revenue (\$ Million), Price (US\$/Ton) and Gross Margin (2018-2023)

Table 152. Cor-Pro Systems Main Business

Table 153. Cor-Pro Systems Latest Developments

Table 154. Sprayon Basic Information, Mechanical Anti-Corrosion Lubricating Oil

Manufacturing Base, Sales Area and Its Competitors

Table 155. Sprayon Mechanical Anti-Corrosion Lubricating Oil Product Portfolios and Specifications

Table 156. Sprayon Mechanical Anti-Corrosion Lubricating Oil Sales (Tons), Revenue



(\$ Million), Price (US\$/Ton) and Gross Margin (2018-2023)

Table 157. Sprayon Main Business

Table 158. Sprayon Latest Developments

Table 159. Afton Chemical Basic Information, Mechanical Anti-Corrosion Lubricating Oil Manufacturing Base, Sales Area and Its Competitors

Table 160. Afton Chemical Mechanical Anti-Corrosion Lubricating Oil Product Portfolios and Specifications

Table 161. Afton Chemical Mechanical Anti-Corrosion Lubricating Oil Sales (Tons),

Revenue (\$ Million), Price (US\$/Ton) and Gross Margin (2018-2023)

Table 162. Afton Chemical Main Business

Table 163. Afton Chemical Latest Developments

Table 164. Prolan Basic Information, Mechanical Anti-Corrosion Lubricating Oil

Manufacturing Base, Sales Area and Its Competitors

Table 165. Prolan Mechanical Anti-Corrosion Lubricating Oil Product Portfolios and Specifications

Table 166. Prolan Mechanical Anti-Corrosion Lubricating Oil Sales (Tons), Revenue (\$ Million), Price (US\$/Ton) and Gross Margin (2018-2023)

Table 167. Prolan Main Business

Table 168. Prolan Latest Developments

Table 169. STALOC Basic Information, Mechanical Anti-Corrosion Lubricating Oil Manufacturing Base, Sales Area and Its Competitors

Table 170. STALOC Mechanical Anti-Corrosion Lubricating Oil Product Portfolios and Specifications

Table 171. STALOC Mechanical Anti-Corrosion Lubricating Oil Sales (Tons), Revenue (\$ Million), Price (US\$/Ton) and Gross Margin (2018-2023)

Table 172. STALOC Main Business

Table 173. STALOC Latest Developments

Table 174. Daubert Chemical Basic Information, Mechanical Anti-Corrosion Lubricating Oil Manufacturing Base, Sales Area and Its Competitors

Table 175. Daubert Chemical Mechanical Anti-Corrosion Lubricating Oil Product Portfolios and Specifications

Table 176. Daubert Chemical Mechanical Anti-Corrosion Lubricating Oil Sales (Tons),

Revenue (\$ Million), Price (US\$/Ton) and Gross Margin (2018-2023)

Table 177. Daubert Chemical Main Business

Table 178. Daubert Chemical Latest Developments



List Of Figures

LIST OF FIGURES

- Figure 1. Picture of Mechanical Anti-Corrosion Lubricating Oil
- Figure 2. Mechanical Anti-Corrosion Lubricating Oil Report Years Considered
- Figure 3. Research Objectives
- Figure 4. Research Methodology
- Figure 5. Research Process and Data Source
- Figure 6. Global Mechanical Anti-Corrosion Lubricating Oil Sales Growth Rate 2018-2029 (Tons)
- Figure 7. Global Mechanical Anti-Corrosion Lubricating Oil Revenue Growth Rate 2018-2029 (\$ Millions)
- Figure 8. Mechanical Anti-Corrosion Lubricating Oil Sales by Region (2018, 2022 & 2029) & (\$ Millions)
- Figure 9. Product Picture of Mineral Oil
- Figure 10. Product Picture of Semi-Synthetic Oil
- Figure 11. Product Picture of Fully Synthetic Oil
- Figure 12. Global Mechanical Anti-Corrosion Lubricating Oil Sales Market Share by Type in 2022
- Figure 13. Global Mechanical Anti-Corrosion Lubricating Oil Revenue Market Share by Type (2018-2023)
- Figure 14. Mechanical Anti-Corrosion Lubricating Oil Consumed in Aerospace
- Figure 15. Global Mechanical Anti-Corrosion Lubricating Oil Market: Aerospace (2018-2023) & (Tons)
- Figure 16. Mechanical Anti-Corrosion Lubricating Oil Consumed in Defense
- Figure 17. Global Mechanical Anti-Corrosion Lubricating Oil Market: Defense (2018-2023) & (Tons)
- Figure 18. Mechanical Anti-Corrosion Lubricating Oil Consumed in Industrial
- Figure 19. Global Mechanical Anti-Corrosion Lubricating Oil Market: Industrial (2018-2023) & (Tons)
- Figure 20. Mechanical Anti-Corrosion Lubricating Oil Consumed in Electronic
- Figure 21. Global Mechanical Anti-Corrosion Lubricating Oil Market: Electronic (2018-2023) & (Tons)
- Figure 22. Mechanical Anti-Corrosion Lubricating Oil Consumed in Others
- Figure 23. Global Mechanical Anti-Corrosion Lubricating Oil Market: Others (2018-2023) & (Tons)
- Figure 24. Global Mechanical Anti-Corrosion Lubricating Oil Sales Market Share by Application (2022)



- Figure 25. Global Mechanical Anti-Corrosion Lubricating Oil Revenue Market Share by Application in 2022
- Figure 26. Mechanical Anti-Corrosion Lubricating Oil Sales Market by Company in 2022 (Tons)
- Figure 27. Global Mechanical Anti-Corrosion Lubricating Oil Sales Market Share by Company in 2022
- Figure 28. Mechanical Anti-Corrosion Lubricating Oil Revenue Market by Company in 2022 (\$ Million)
- Figure 29. Global Mechanical Anti-Corrosion Lubricating Oil Revenue Market Share by Company in 2022
- Figure 30. Global Mechanical Anti-Corrosion Lubricating Oil Sales Market Share by Geographic Region (2018-2023)
- Figure 31. Global Mechanical Anti-Corrosion Lubricating Oil Revenue Market Share by Geographic Region in 2022
- Figure 32. Americas Mechanical Anti-Corrosion Lubricating Oil Sales 2018-2023 (Tons)
- Figure 33. Americas Mechanical Anti-Corrosion Lubricating Oil Revenue 2018-2023 (\$ Millions)
- Figure 34. APAC Mechanical Anti-Corrosion Lubricating Oil Sales 2018-2023 (Tons)
- Figure 35. APAC Mechanical Anti-Corrosion Lubricating Oil Revenue 2018-2023 (\$ Millions)
- Figure 36. Europe Mechanical Anti-Corrosion Lubricating Oil Sales 2018-2023 (Tons)
- Figure 37. Europe Mechanical Anti-Corrosion Lubricating Oil Revenue 2018-2023 (\$ Millions)
- Figure 38. Middle East & Africa Mechanical Anti-Corrosion Lubricating Oil Sales 2018-2023 (Tons)
- Figure 39. Middle East & Africa Mechanical Anti-Corrosion Lubricating Oil Revenue 2018-2023 (\$ Millions)
- Figure 40. Americas Mechanical Anti-Corrosion Lubricating Oil Sales Market Share by Country in 2022
- Figure 41. Americas Mechanical Anti-Corrosion Lubricating Oil Revenue Market Share by Country in 2022
- Figure 42. Americas Mechanical Anti-Corrosion Lubricating Oil Sales Market Share by Type (2018-2023)
- Figure 43. Americas Mechanical Anti-Corrosion Lubricating Oil Sales Market Share by Application (2018-2023)
- Figure 44. United States Mechanical Anti-Corrosion Lubricating Oil Revenue Growth 2018-2023 (\$ Millions)
- Figure 45. Canada Mechanical Anti-Corrosion Lubricating Oil Revenue Growth 2018-2023 (\$ Millions)



Figure 46. Mexico Mechanical Anti-Corrosion Lubricating Oil Revenue Growth 2018-2023 (\$ Millions)

Figure 47. Brazil Mechanical Anti-Corrosion Lubricating Oil Revenue Growth 2018-2023 (\$ Millions)

Figure 48. APAC Mechanical Anti-Corrosion Lubricating Oil Sales Market Share by Region in 2022

Figure 49. APAC Mechanical Anti-Corrosion Lubricating Oil Revenue Market Share by Regions in 2022

Figure 50. APAC Mechanical Anti-Corrosion Lubricating Oil Sales Market Share by Type (2018-2023)

Figure 51. APAC Mechanical Anti-Corrosion Lubricating Oil Sales Market Share by Application (2018-2023)

Figure 52. China Mechanical Anti-Corrosion Lubricating Oil Revenue Growth 2018-2023 (\$ Millions)

Figure 53. Japan Mechanical Anti-Corrosion Lubricating Oil Revenue Growth 2018-2023 (\$ Millions)

Figure 54. South Korea Mechanical Anti-Corrosion Lubricating Oil Revenue Growth 2018-2023 (\$ Millions)

Figure 55. Southeast Asia Mechanical Anti-Corrosion Lubricating Oil Revenue Growth 2018-2023 (\$ Millions)

Figure 56. India Mechanical Anti-Corrosion Lubricating Oil Revenue Growth 2018-2023 (\$ Millions)

Figure 57. Australia Mechanical Anti-Corrosion Lubricating Oil Revenue Growth 2018-2023 (\$ Millions)

Figure 58. China Taiwan Mechanical Anti-Corrosion Lubricating Oil Revenue Growth 2018-2023 (\$ Millions)

Figure 59. Europe Mechanical Anti-Corrosion Lubricating Oil Sales Market Share by Country in 2022

Figure 60. Europe Mechanical Anti-Corrosion Lubricating Oil Revenue Market Share by Country in 2022

Figure 61. Europe Mechanical Anti-Corrosion Lubricating Oil Sales Market Share by Type (2018-2023)

Figure 62. Europe Mechanical Anti-Corrosion Lubricating Oil Sales Market Share by Application (2018-2023)

Figure 63. Germany Mechanical Anti-Corrosion Lubricating Oil Revenue Growth 2018-2023 (\$ Millions)

Figure 64. France Mechanical Anti-Corrosion Lubricating Oil Revenue Growth 2018-2023 (\$ Millions)

Figure 65. UK Mechanical Anti-Corrosion Lubricating Oil Revenue Growth 2018-2023 (\$



Millions)

Figure 66. Italy Mechanical Anti-Corrosion Lubricating Oil Revenue Growth 2018-2023 (\$ Millions)

Figure 67. Russia Mechanical Anti-Corrosion Lubricating Oil Revenue Growth 2018-2023 (\$ Millions)

Figure 68. Middle East & Africa Mechanical Anti-Corrosion Lubricating Oil Sales Market Share by Country in 2022

Figure 69. Middle East & Africa Mechanical Anti-Corrosion Lubricating Oil Revenue Market Share by Country in 2022

Figure 70. Middle East & Africa Mechanical Anti-Corrosion Lubricating Oil Sales Market Share by Type (2018-2023)

Figure 71. Middle East & Africa Mechanical Anti-Corrosion Lubricating Oil Sales Market Share by Application (2018-2023)

Figure 72. Egypt Mechanical Anti-Corrosion Lubricating Oil Revenue Growth 2018-2023 (\$ Millions)

Figure 73. South Africa Mechanical Anti-Corrosion Lubricating Oil Revenue Growth 2018-2023 (\$ Millions)

Figure 74. Israel Mechanical Anti-Corrosion Lubricating Oil Revenue Growth 2018-2023 (\$ Millions)

Figure 75. Turkey Mechanical Anti-Corrosion Lubricating Oil Revenue Growth 2018-2023 (\$ Millions)

Figure 76. GCC Country Mechanical Anti-Corrosion Lubricating Oil Revenue Growth 2018-2023 (\$ Millions)

Figure 77. Manufacturing Cost Structure Analysis of Mechanical Anti-Corrosion Lubricating Oil in 2022

Figure 78. Manufacturing Process Analysis of Mechanical Anti-Corrosion Lubricating Oil

Figure 79. Industry Chain Structure of Mechanical Anti-Corrosion Lubricating Oil

Figure 80. Channels of Distribution

Figure 81. Global Mechanical Anti-Corrosion Lubricating Oil Sales Market Forecast by Region (2024-2029)

Figure 82. Global Mechanical Anti-Corrosion Lubricating Oil Revenue Market Share Forecast by Region (2024-2029)

Figure 83. Global Mechanical Anti-Corrosion Lubricating Oil Sales Market Share Forecast by Type (2024-2029)

Figure 84. Global Mechanical Anti-Corrosion Lubricating Oil Revenue Market Share Forecast by Type (2024-2029)

Figure 85. Global Mechanical Anti-Corrosion Lubricating Oil Sales Market Share Forecast by Application (2024-2029)

Figure 86. Global Mechanical Anti-Corrosion Lubricating Oil Revenue Market Share



Forecast by Application (2024-2029)



I would like to order

Product name: Global Mechanical Anti-Corrosion Lubricating Oil Market Growth 2023-2029

Product link: https://marketpublishers.com/r/GE0FAFA83DF0EN.html

Price: US\$ 3,660.00 (Single User License / Electronic Delivery)

If you want to order Corporate License or Hard Copy, please, contact our Customer

Service:

info@marketpublishers.com

Payment

To pay by Credit Card (Visa, MasterCard, American Express, PayPal), please, click button on product page https://marketpublishers.com/r/GE0FAFA83DF0EN.html

To pay by Wire Transfer, please, fill in your contact details in the form below:

First name:	
Last name:	
Email:	
Company:	
Address:	
City:	
Zip code:	
Country:	
Tel:	
Fax:	
Your message:	
	**All fields are required
	Custumer signature

Please, note that by ordering from marketpublishers.com you are agreeing to our Terms & Conditions at https://marketpublishers.com/docs/terms.html

To place an order via fax simply print this form, fill in the information below and fax the completed form to +44 20 7900 3970