

# Global Matte Satin Paint Protection Film Market Growth 2023-2029

https://marketpublishers.com/r/GF7F8BF818EBEN.html

Date: August 2023

Pages: 112

Price: US\$ 3,660.00 (Single User License)

ID: GF7F8BF818EBEN

## **Abstracts**

The report requires updating with new data and is sent in 48 hours after order is placed.

According to our (LP Info Research) latest study, the global Matte Satin Paint Protection Film market size was valued at US\$ million in 2022. With growing demand in downstream market and recovery from influence of COVID-19 and the Russia-Ukraine War, the Matte Satin Paint Protection Film is forecast to a readjusted size of US\$ million by 2029 with a CAGR of % during review period.

The research report highlights the growth potential of the global Matte Satin Paint Protection Film market. With recovery from influence of COVID-19 and the Russia-Ukraine War, Matte Satin Paint Protection Film are expected to show stable growth in the future market. However, product differentiation, reducing costs, and supply chain optimization remain crucial for the widespread adoption of Matte Satin Paint Protection Film. Market players need to invest in research and development, forge strategic partnerships, and align their offerings with evolving consumer preferences to capitalize on the immense opportunities presented by the Matte Satin Paint Protection Film market.

Matte satin paint protection film is a new type of paint protection film that has become popular in recent years. This film is designed to protect car's paint from scratches, chips, and other damage. The matte finish of the film helps to camouflage any imperfections in the paint, and it can also be removed without damaging the paint.

There are many benefits to using matte car paint protection film. One benefit is that it can help to keep your car's paint looking new for longer. The film protects the paint from being damaged by UV rays, and it also helps to prevent fading and chipping. Another



benefit is that it can help you avoid costly repairs or touch-ups. If your car's paint does get scratched or chipped, the film will help to prevent further damage and will make it easier to repair.

Matte paint protection film is a clear urethane film that is applied to car's paint job in order to protect it from nicks, scratches, and other everyday wear and tear. The film acts as a barrier between paint and the elements, protecting your paint job from the sun, smog, rain, and snow.

Matte paint protection film is available in a variety of thicknesses to suit your needs. The thicker the film, the more protection it will provide. However, thicker films are also more difficult to apply and may require professional installation.

One of the features of matte paint protection film is that it does not yellow or fade over time like traditional clear bra films. This means that car's paint will stay looking fresh and new for years to come.

Another feature of matte paint protection film is that it can be removed without damaging your car's job. If you ever decide to remove the film, simply peel it off and throw it away. Your car's paint will be as good as new underneath.

## Key Features:

The report on Matte Satin Paint Protection Film market reflects various aspects and provide valuable insights into the industry.

Market Size and Growth: The research report provide an overview of the current size and growth of the Matte Satin Paint Protection Film market. It may include historical data, market segmentation by Type (e.g., Transparent Type, Non-Transparent Type), and regional breakdowns.

Market Drivers and Challenges: The report can identify and analyse the factors driving the growth of the Matte Satin Paint Protection Film market, such as government regulations, environmental concerns, technological advancements, and changing consumer preferences. It can also highlight the challenges faced by the industry, including infrastructure limitations, range anxiety, and high upfront costs.

Competitive Landscape: The research report provides analysis of the competitive landscape within the Matte Satin Paint Protection Film market. It includes profiles of key



players, their market share, strategies, and product offerings. The report can also highlight emerging players and their potential impact on the market.

Technological Developments: The research report can delve into the latest technological developments in the Matte Satin Paint Protection Film industry. This include advancements in Matte Satin Paint Protection Film technology, Matte Satin Paint Protection Film new entrants, Matte Satin Paint Protection Film new investment, and other innovations that are shaping the future of Matte Satin Paint Protection Film.

Downstream Procumbent Preference: The report can shed light on customer procumbent behaviour and adoption trends in the Matte Satin Paint Protection Film market. It includes factors influencing customer ' purchasing decisions, preferences for Matte Satin Paint Protection Film product.

Government Policies and Incentives: The research report analyse the impact of government policies and incentives on the Matte Satin Paint Protection Film market. This may include an assessment of regulatory frameworks, subsidies, tax incentives, and other measures aimed at promoting Matte Satin Paint Protection Film market. The report also evaluates the effectiveness of these policies in driving market growth.

Environmental Impact and Sustainability: The research report assess the environmental impact and sustainability aspects of the Matte Satin Paint Protection Film market.

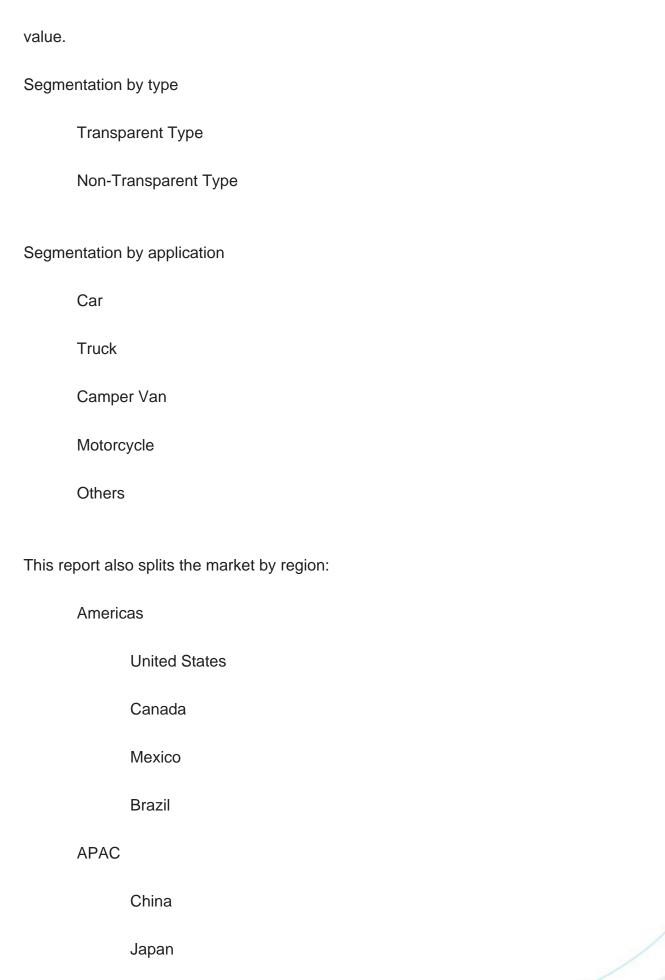
Market Forecasts and Future Outlook: Based on the analysis conducted, the research report provide market forecasts and outlook for the Matte Satin Paint Protection Film industry. This includes projections of market size, growth rates, regional trends, and predictions on technological advancements and policy developments.

Recommendations and Opportunities: The report conclude with recommendations for industry stakeholders, policymakers, and investors. It highlights potential opportunities for market players to capitalize on emerging trends, overcome challenges, and contribute to the growth and development of the Matte Satin Paint Protection Film market.

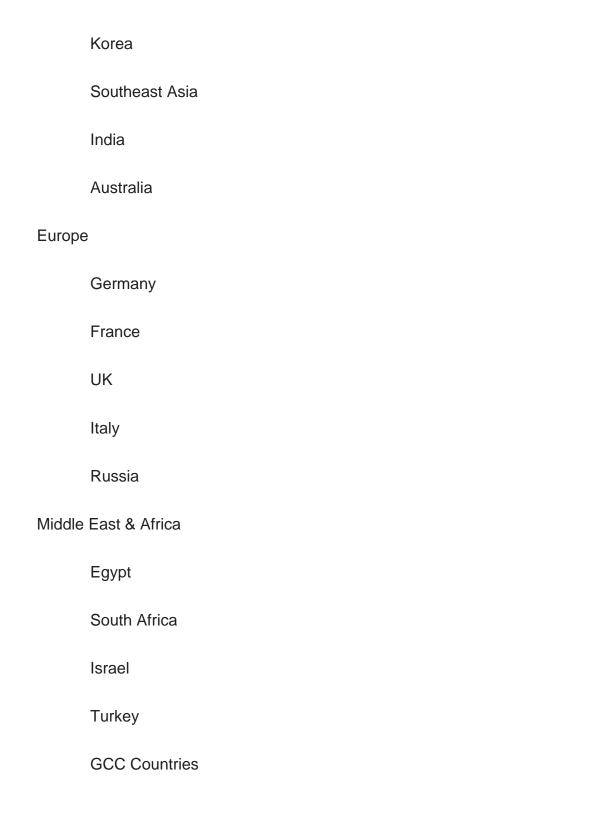
### Market Segmentation:

Matte Satin Paint Protection Film market is split by Type and by Application. For the period 2018-2029, the growth among segments provides accurate calculations and forecasts for consumption value by Type, and by Application in terms of volume and



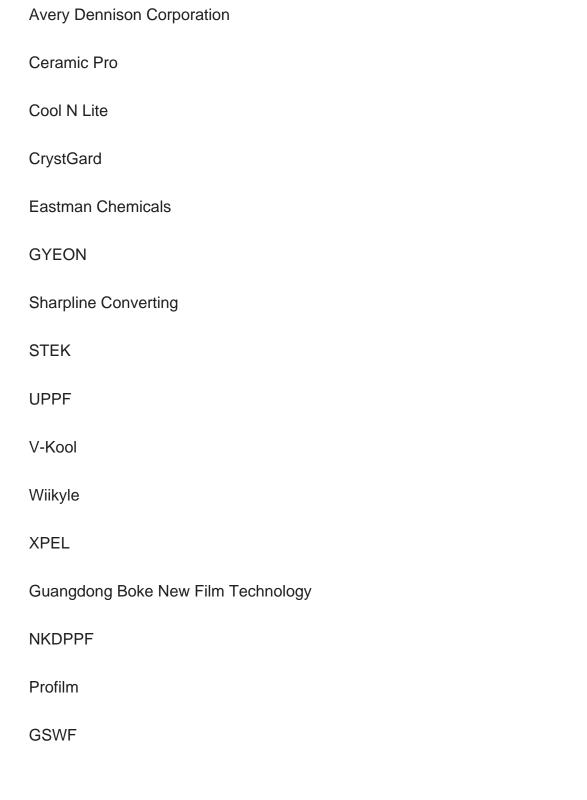






The below companies that are profiled have been selected based on inputs gathered from primary experts and analyzing the company's coverage, product portfolio, its market penetration.





Key Questions Addressed in this Report

What is the 10-year outlook for the global Matte Satin Paint Protection Film market?

What factors are driving Matte Satin Paint Protection Film market growth, globally and



by region?

Which technologies are poised for the fastest growth by market and region?

How do Matte Satin Paint Protection Film market opportunities vary by end market size?

How does Matte Satin Paint Protection Film break out type, application?

What are the influences of COVID-19 and Russia-Ukraine war?



### **Contents**

#### 1 SCOPE OF THE REPORT

- 1.1 Market Introduction
- 1.2 Years Considered
- 1.3 Research Objectives
- 1.4 Market Research Methodology
- 1.5 Research Process and Data Source
- 1.6 Economic Indicators
- 1.7 Currency Considered
- 1.8 Market Estimation Caveats

### **2 EXECUTIVE SUMMARY**

- 2.1 World Market Overview
- 2.1.1 Global Matte Satin Paint Protection Film Annual Sales 2018-2029
- 2.1.2 World Current & Future Analysis for Matte Satin Paint Protection Film by Geographic Region, 2018, 2022 & 2029
- 2.1.3 World Current & Future Analysis for Matte Satin Paint Protection Film by Country/Region, 2018, 2022 & 2029
- 2.2 Matte Satin Paint Protection Film Segment by Type
  - 2.2.1 Transparent Type
  - 2.2.2 Non-Transparent Type
- 2.3 Matte Satin Paint Protection Film Sales by Type
- 2.3.1 Global Matte Satin Paint Protection Film Sales Market Share by Type (2018-2023)
- 2.3.2 Global Matte Satin Paint Protection Film Revenue and Market Share by Type (2018-2023)
- 2.3.3 Global Matte Satin Paint Protection Film Sale Price by Type (2018-2023)
- 2.4 Matte Satin Paint Protection Film Segment by Application
  - 2.4.1 Car
  - 2.4.2 Truck
  - 2.4.3 Camper Van
  - 2.4.4 Motorcycle
  - 2.4.5 Others
- 2.5 Matte Satin Paint Protection Film Sales by Application
- 2.5.1 Global Matte Satin Paint Protection Film Sale Market Share by Application (2018-2023)



- 2.5.2 Global Matte Satin Paint Protection Film Revenue and Market Share by Application (2018-2023)
  - 2.5.3 Global Matte Satin Paint Protection Film Sale Price by Application (2018-2023)

### 3 GLOBAL MATTE SATIN PAINT PROTECTION FILM BY COMPANY

- 3.1 Global Matte Satin Paint Protection Film Breakdown Data by Company
  - 3.1.1 Global Matte Satin Paint Protection Film Annual Sales by Company (2018-2023)
- 3.1.2 Global Matte Satin Paint Protection Film Sales Market Share by Company (2018-2023)
- 3.2 Global Matte Satin Paint Protection Film Annual Revenue by Company (2018-2023)
  - 3.2.1 Global Matte Satin Paint Protection Film Revenue by Company (2018-2023)
- 3.2.2 Global Matte Satin Paint Protection Film Revenue Market Share by Company (2018-2023)
- 3.3 Global Matte Satin Paint Protection Film Sale Price by Company
- 3.4 Key Manufacturers Matte Satin Paint Protection Film Producing Area Distribution, Sales Area, Product Type
- 3.4.1 Key Manufacturers Matte Satin Paint Protection Film Product Location Distribution
- 3.4.2 Players Matte Satin Paint Protection Film Products Offered
- 3.5 Market Concentration Rate Analysis
  - 3.5.1 Competition Landscape Analysis
  - 3.5.2 Concentration Ratio (CR3, CR5 and CR10) & (2018-2023)
- 3.6 New Products and Potential Entrants
- 3.7 Mergers & Acquisitions, Expansion

# 4 WORLD HISTORIC REVIEW FOR MATTE SATIN PAINT PROTECTION FILM BY GEOGRAPHIC REGION

- 4.1 World Historic Matte Satin Paint Protection Film Market Size by Geographic Region (2018-2023)
- 4.1.1 Global Matte Satin Paint Protection Film Annual Sales by Geographic Region (2018-2023)
- 4.1.2 Global Matte Satin Paint Protection Film Annual Revenue by Geographic Region (2018-2023)
- 4.2 World Historic Matte Satin Paint Protection Film Market Size by Country/Region (2018-2023)
- 4.2.1 Global Matte Satin Paint Protection Film Annual Sales by Country/Region (2018-2023)



- 4.2.2 Global Matte Satin Paint Protection Film Annual Revenue by Country/Region (2018-2023)
- 4.3 Americas Matte Satin Paint Protection Film Sales Growth
- 4.4 APAC Matte Satin Paint Protection Film Sales Growth
- 4.5 Europe Matte Satin Paint Protection Film Sales Growth
- 4.6 Middle East & Africa Matte Satin Paint Protection Film Sales Growth

### **5 AMERICAS**

- 5.1 Americas Matte Satin Paint Protection Film Sales by Country
  - 5.1.1 Americas Matte Satin Paint Protection Film Sales by Country (2018-2023)
- 5.1.2 Americas Matte Satin Paint Protection Film Revenue by Country (2018-2023)
- 5.2 Americas Matte Satin Paint Protection Film Sales by Type
- 5.3 Americas Matte Satin Paint Protection Film Sales by Application
- 5.4 United States
- 5.5 Canada
- 5.6 Mexico
- 5.7 Brazil

### 6 APAC

- 6.1 APAC Matte Satin Paint Protection Film Sales by Region
  - 6.1.1 APAC Matte Satin Paint Protection Film Sales by Region (2018-2023)
- 6.1.2 APAC Matte Satin Paint Protection Film Revenue by Region (2018-2023)
- 6.2 APAC Matte Satin Paint Protection Film Sales by Type
- 6.3 APAC Matte Satin Paint Protection Film Sales by Application
- 6.4 China
- 6.5 Japan
- 6.6 South Korea
- 6.7 Southeast Asia
- 6.8 India
- 6.9 Australia
- 6.10 China Taiwan

### **7 EUROPE**

- 7.1 Europe Matte Satin Paint Protection Film by Country
- 7.1.1 Europe Matte Satin Paint Protection Film Sales by Country (2018-2023)
- 7.1.2 Europe Matte Satin Paint Protection Film Revenue by Country (2018-2023)



- 7.2 Europe Matte Satin Paint Protection Film Sales by Type
- 7.3 Europe Matte Satin Paint Protection Film Sales by Application
- 7.4 Germany
- 7.5 France
- 7.6 UK
- 7.7 Italy
- 7.8 Russia

### **8 MIDDLE EAST & AFRICA**

- 8.1 Middle East & Africa Matte Satin Paint Protection Film by Country
- 8.1.1 Middle East & Africa Matte Satin Paint Protection Film Sales by Country (2018-2023)
- 8.1.2 Middle East & Africa Matte Satin Paint Protection Film Revenue by Country (2018-2023)
- 8.2 Middle East & Africa Matte Satin Paint Protection Film Sales by Type
- 8.3 Middle East & Africa Matte Satin Paint Protection Film Sales by Application
- 8.4 Egypt
- 8.5 South Africa
- 8.6 Israel
- 8.7 Turkey
- 8.8 GCC Countries

### 9 MARKET DRIVERS, CHALLENGES AND TRENDS

- 9.1 Market Drivers & Growth Opportunities
- 9.2 Market Challenges & Risks
- 9.3 Industry Trends

### 10 MANUFACTURING COST STRUCTURE ANALYSIS

- 10.1 Raw Material and Suppliers
- 10.2 Manufacturing Cost Structure Analysis of Matte Satin Paint Protection Film
- 10.3 Manufacturing Process Analysis of Matte Satin Paint Protection Film
- 10.4 Industry Chain Structure of Matte Satin Paint Protection Film

### 11 MARKETING, DISTRIBUTORS AND CUSTOMER

### 11.1 Sales Channel



- 11.1.1 Direct Channels
- 11.1.2 Indirect Channels
- 11.2 Matte Satin Paint Protection Film Distributors
- 11.3 Matte Satin Paint Protection Film Customer

# 12 WORLD FORECAST REVIEW FOR MATTE SATIN PAINT PROTECTION FILM BY GEOGRAPHIC REGION

- 12.1 Global Matte Satin Paint Protection Film Market Size Forecast by Region
  - 12.1.1 Global Matte Satin Paint Protection Film Forecast by Region (2024-2029)
- 12.1.2 Global Matte Satin Paint Protection Film Annual Revenue Forecast by Region (2024-2029)
- 12.2 Americas Forecast by Country
- 12.3 APAC Forecast by Region
- 12.4 Europe Forecast by Country
- 12.5 Middle East & Africa Forecast by Country
- 12.6 Global Matte Satin Paint Protection Film Forecast by Type
- 12.7 Global Matte Satin Paint Protection Film Forecast by Application

### 13 KEY PLAYERS ANALYSIS

- 13.1 3M
  - 13.1.1 3M Company Information
- 13.1.2 3M Matte Satin Paint Protection Film Product Portfolios and Specifications
- 13.1.3 3M Matte Satin Paint Protection Film Sales, Revenue, Price and Gross Margin (2018-2023)
  - 13.1.4 3M Main Business Overview
  - 13.1.5 3M Latest Developments
- 13.2 Avery Dennison Corporation
  - 13.2.1 Avery Dennison Corporation Company Information
- 13.2.2 Avery Dennison Corporation Matte Satin Paint Protection Film Product

### Portfolios and Specifications

- 13.2.3 Avery Dennison Corporation Matte Satin Paint Protection Film Sales, Revenue, Price and Gross Margin (2018-2023)
  - 13.2.4 Avery Dennison Corporation Main Business Overview
  - 13.2.5 Avery Dennison Corporation Latest Developments
- 13.3 Ceramic Pro
  - 13.3.1 Ceramic Pro Company Information
  - 13.3.2 Ceramic Pro Matte Satin Paint Protection Film Product Portfolios and



### **Specifications**

- 13.3.3 Ceramic Pro Matte Satin Paint Protection Film Sales, Revenue, Price and Gross Margin (2018-2023)
  - 13.3.4 Ceramic Pro Main Business Overview
  - 13.3.5 Ceramic Pro Latest Developments
- 13.4 Cool N Lite
  - 13.4.1 Cool N Lite Company Information
- 13.4.2 Cool N Lite Matte Satin Paint Protection Film Product Portfolios and Specifications
- 13.4.3 Cool N Lite Matte Satin Paint Protection Film Sales, Revenue, Price and Gross Margin (2018-2023)
  - 13.4.4 Cool N Lite Main Business Overview
  - 13.4.5 Cool N Lite Latest Developments
- 13.5 CrystGard
  - 13.5.1 CrystGard Company Information
- 13.5.2 CrystGard Matte Satin Paint Protection Film Product Portfolios and Specifications
- 13.5.3 CrystGard Matte Satin Paint Protection Film Sales, Revenue, Price and Gross Margin (2018-2023)
  - 13.5.4 CrystGard Main Business Overview
  - 13.5.5 CrystGard Latest Developments
- 13.6 Eastman Chemicals
  - 13.6.1 Eastman Chemicals Company Information
- 13.6.2 Eastman Chemicals Matte Satin Paint Protection Film Product Portfolios and Specifications
- 13.6.3 Eastman Chemicals Matte Satin Paint Protection Film Sales, Revenue, Price and Gross Margin (2018-2023)
  - 13.6.4 Eastman Chemicals Main Business Overview
  - 13.6.5 Eastman Chemicals Latest Developments
- **13.7 GYEON** 
  - 13.7.1 GYEON Company Information
- 13.7.2 GYEON Matte Satin Paint Protection Film Product Portfolios and Specifications
- 13.7.3 GYEON Matte Satin Paint Protection Film Sales, Revenue, Price and Gross Margin (2018-2023)
  - 13.7.4 GYEON Main Business Overview
  - 13.7.5 GYEON Latest Developments
- 13.8 Sharpline Converting
  - 13.8.1 Sharpline Converting Company Information
  - 13.8.2 Sharpline Converting Matte Satin Paint Protection Film Product Portfolios and



### **Specifications**

- 13.8.3 Sharpline Converting Matte Satin Paint Protection Film Sales, Revenue, Price and Gross Margin (2018-2023)
  - 13.8.4 Sharpline Converting Main Business Overview
  - 13.8.5 Sharpline Converting Latest Developments
- 13.9 STEK
  - 13.9.1 STEK Company Information
  - 13.9.2 STEK Matte Satin Paint Protection Film Product Portfolios and Specifications
- 13.9.3 STEK Matte Satin Paint Protection Film Sales, Revenue, Price and Gross Margin (2018-2023)
  - 13.9.4 STEK Main Business Overview
  - 13.9.5 STEK Latest Developments
- 13.10 UPPF
  - 13.10.1 UPPF Company Information
- 13.10.2 UPPF Matte Satin Paint Protection Film Product Portfolios and Specifications
- 13.10.3 UPPF Matte Satin Paint Protection Film Sales, Revenue, Price and Gross
- Margin (2018-2023)
  - 13.10.4 UPPF Main Business Overview
  - 13.10.5 UPPF Latest Developments
- 13.11 V-Kool
  - 13.11.1 V-Kool Company Information
  - 13.11.2 V-Kool Matte Satin Paint Protection Film Product Portfolios and Specifications
- 13.11.3 V-Kool Matte Satin Paint Protection Film Sales, Revenue, Price and Gross
- Margin (2018-2023)
  - 13.11.4 V-Kool Main Business Overview
  - 13.11.5 V-Kool Latest Developments
- 13.12 Wiikyle
  - 13.12.1 Wiikyle Company Information
  - 13.12.2 Wiikyle Matte Satin Paint Protection Film Product Portfolios and Specifications
- 13.12.3 Wiikyle Matte Satin Paint Protection Film Sales, Revenue, Price and Gross
- Margin (2018-2023)
  - 13.12.4 Wiikyle Main Business Overview
  - 13.12.5 Wiikyle Latest Developments
- 13.13 XPEL
  - 13.13.1 XPEL Company Information
  - 13.13.2 XPEL Matte Satin Paint Protection Film Product Portfolios and Specifications
- 13.13.3 XPEL Matte Satin Paint Protection Film Sales, Revenue, Price and Gross
- Margin (2018-2023)
  - 13.13.4 XPEL Main Business Overview



- 13.13.5 XPEL Latest Developments
- 13.14 Guangdong Boke New Film Technology
- 13.14.1 Guangdong Boke New Film Technology Company Information
- 13.14.2 Guangdong Boke New Film Technology Matte Satin Paint Protection Film Product Portfolios and Specifications
- 13.14.3 Guangdong Boke New Film Technology Matte Satin Paint Protection Film Sales, Revenue, Price and Gross Margin (2018-2023)
  - 13.14.4 Guangdong Boke New Film Technology Main Business Overview
- 13.14.5 Guangdong Boke New Film Technology Latest Developments
- **13.15 NKDPPF**
- 13.15.1 NKDPPF Company Information
- 13.15.2 NKDPPF Matte Satin Paint Protection Film Product Portfolios and Specifications
- 13.15.3 NKDPPF Matte Satin Paint Protection Film Sales, Revenue, Price and Gross Margin (2018-2023)
  - 13.15.4 NKDPPF Main Business Overview
  - 13.15.5 NKDPPF Latest Developments
- 13.16 Profilm
  - 13.16.1 Profilm Company Information
- 13.16.2 Profilm Matte Satin Paint Protection Film Product Portfolios and Specifications
- 13.16.3 Profilm Matte Satin Paint Protection Film Sales, Revenue, Price and Gross Margin (2018-2023)
  - 13.16.4 Profilm Main Business Overview
  - 13.16.5 Profilm Latest Developments
- 13.17 GSWF
  - 13.17.1 GSWF Company Information
  - 13.17.2 GSWF Matte Satin Paint Protection Film Product Portfolios and Specifications
- 13.17.3 GSWF Matte Satin Paint Protection Film Sales, Revenue, Price and Gross Margin (2018-2023)
  - 13.17.4 GSWF Main Business Overview
  - 13.17.5 GSWF Latest Developments

### 14 RESEARCH FINDINGS AND CONCLUSION



### **List Of Tables**

### LIST OF TABLES

- Table 1. Matte Satin Paint Protection Film Annual Sales CAGR by Geographic Region (2018, 2022 & 2029) & (\$ millions)
- Table 2. Matte Satin Paint Protection Film Annual Sales CAGR by Country/Region (2018, 2022 & 2029) & (\$ millions)
- Table 3. Major Players of Transparent Type
- Table 4. Major Players of Non-Transparent Type
- Table 5. Global Matte Satin Paint Protection Film Sales by Type (2018-2023) & (K Sqm)
- Table 6. Global Matte Satin Paint Protection Film Sales Market Share by Type (2018-2023)
- Table 7. Global Matte Satin Paint Protection Film Revenue by Type (2018-2023) & (\$million)
- Table 8. Global Matte Satin Paint Protection Film Revenue Market Share by Type (2018-2023)
- Table 9. Global Matte Satin Paint Protection Film Sale Price by Type (2018-2023) & (US\$/Sqm)
- Table 10. Global Matte Satin Paint Protection Film Sales by Application (2018-2023) & (K Sqm)
- Table 11. Global Matte Satin Paint Protection Film Sales Market Share by Application (2018-2023)
- Table 12. Global Matte Satin Paint Protection Film Revenue by Application (2018-2023)
- Table 13. Global Matte Satin Paint Protection Film Revenue Market Share by Application (2018-2023)
- Table 14. Global Matte Satin Paint Protection Film Sale Price by Application (2018-2023) & (US\$/Sqm)
- Table 15. Global Matte Satin Paint Protection Film Sales by Company (2018-2023) & (K Sqm)
- Table 16. Global Matte Satin Paint Protection Film Sales Market Share by Company (2018-2023)
- Table 17. Global Matte Satin Paint Protection Film Revenue by Company (2018-2023) (\$ Millions)
- Table 18. Global Matte Satin Paint Protection Film Revenue Market Share by Company (2018-2023)
- Table 19. Global Matte Satin Paint Protection Film Sale Price by Company (2018-2023) & (US\$/Sqm)
- Table 20. Key Manufacturers Matte Satin Paint Protection Film Producing Area



Distribution and Sales Area

Table 21. Players Matte Satin Paint Protection Film Products Offered

Table 22. Matte Satin Paint Protection Film Concentration Ratio (CR3, CR5 and CR10) & (2018-2023)

Table 23. New Products and Potential Entrants

Table 24. Mergers & Acquisitions, Expansion

Table 25. Global Matte Satin Paint Protection Film Sales by Geographic Region (2018-2023) & (K Sqm)

Table 26. Global Matte Satin Paint Protection Film Sales Market Share Geographic Region (2018-2023)

Table 27. Global Matte Satin Paint Protection Film Revenue by Geographic Region (2018-2023) & (\$ millions)

Table 28. Global Matte Satin Paint Protection Film Revenue Market Share by Geographic Region (2018-2023)

Table 29. Global Matte Satin Paint Protection Film Sales by Country/Region (2018-2023) & (K Sqm)

Table 30. Global Matte Satin Paint Protection Film Sales Market Share by Country/Region (2018-2023)

Table 31. Global Matte Satin Paint Protection Film Revenue by Country/Region (2018-2023) & (\$ millions)

Table 32. Global Matte Satin Paint Protection Film Revenue Market Share by Country/Region (2018-2023)

Table 33. Americas Matte Satin Paint Protection Film Sales by Country (2018-2023) & (K Sqm)

Table 34. Americas Matte Satin Paint Protection Film Sales Market Share by Country (2018-2023)

Table 35. Americas Matte Satin Paint Protection Film Revenue by Country (2018-2023) & (\$ Millions)

Table 36. Americas Matte Satin Paint Protection Film Revenue Market Share by Country (2018-2023)

Table 37. Americas Matte Satin Paint Protection Film Sales by Type (2018-2023) & (K Sqm)

Table 38. Americas Matte Satin Paint Protection Film Sales by Application (2018-2023) & (K Sqm)

Table 39. APAC Matte Satin Paint Protection Film Sales by Region (2018-2023) & (K Sqm)

Table 40. APAC Matte Satin Paint Protection Film Sales Market Share by Region (2018-2023)

Table 41. APAC Matte Satin Paint Protection Film Revenue by Region (2018-2023) & (\$



### Millions)

- Table 42. APAC Matte Satin Paint Protection Film Revenue Market Share by Region (2018-2023)
- Table 43. APAC Matte Satin Paint Protection Film Sales by Type (2018-2023) & (K Sgm)
- Table 44. APAC Matte Satin Paint Protection Film Sales by Application (2018-2023) & (K Sqm)
- Table 45. Europe Matte Satin Paint Protection Film Sales by Country (2018-2023) & (K Sqm)
- Table 46. Europe Matte Satin Paint Protection Film Sales Market Share by Country (2018-2023)
- Table 47. Europe Matte Satin Paint Protection Film Revenue by Country (2018-2023) & (\$ Millions)
- Table 48. Europe Matte Satin Paint Protection Film Revenue Market Share by Country (2018-2023)
- Table 49. Europe Matte Satin Paint Protection Film Sales by Type (2018-2023) & (K Sqm)
- Table 50. Europe Matte Satin Paint Protection Film Sales by Application (2018-2023) & (K Sqm)
- Table 51. Middle East & Africa Matte Satin Paint Protection Film Sales by Country (2018-2023) & (K Sqm)
- Table 52. Middle East & Africa Matte Satin Paint Protection Film Sales Market Share by Country (2018-2023)
- Table 53. Middle East & Africa Matte Satin Paint Protection Film Revenue by Country (2018-2023) & (\$ Millions)
- Table 54. Middle East & Africa Matte Satin Paint Protection Film Revenue Market Share by Country (2018-2023)
- Table 55. Middle East & Africa Matte Satin Paint Protection Film Sales by Type (2018-2023) & (K Sqm)
- Table 56. Middle East & Africa Matte Satin Paint Protection Film Sales by Application (2018-2023) & (K Sqm)
- Table 57. Key Market Drivers & Growth Opportunities of Matte Satin Paint Protection Film
- Table 58. Key Market Challenges & Risks of Matte Satin Paint Protection Film
- Table 59. Key Industry Trends of Matte Satin Paint Protection Film
- Table 60. Matte Satin Paint Protection Film Raw Material
- Table 61. Key Suppliers of Raw Materials
- Table 62. Matte Satin Paint Protection Film Distributors List
- Table 63. Matte Satin Paint Protection Film Customer List



Table 64. Global Matte Satin Paint Protection Film Sales Forecast by Region (2024-2029) & (K Sqm)

Table 65. Global Matte Satin Paint Protection Film Revenue Forecast by Region (2024-2029) & (\$ millions)

Table 66. Americas Matte Satin Paint Protection Film Sales Forecast by Country (2024-2029) & (K Sqm)

Table 67. Americas Matte Satin Paint Protection Film Revenue Forecast by Country (2024-2029) & (\$ millions)

Table 68. APAC Matte Satin Paint Protection Film Sales Forecast by Region (2024-2029) & (K Sqm)

Table 69. APAC Matte Satin Paint Protection Film Revenue Forecast by Region (2024-2029) & (\$ millions)

Table 70. Europe Matte Satin Paint Protection Film Sales Forecast by Country (2024-2029) & (K Sqm)

Table 71. Europe Matte Satin Paint Protection Film Revenue Forecast by Country (2024-2029) & (\$ millions)

Table 72. Middle East & Africa Matte Satin Paint Protection Film Sales Forecast by Country (2024-2029) & (K Sqm)

Table 73. Middle East & Africa Matte Satin Paint Protection Film Revenue Forecast by Country (2024-2029) & (\$ millions)

Table 74. Global Matte Satin Paint Protection Film Sales Forecast by Type (2024-2029) & (K Sqm)

Table 75. Global Matte Satin Paint Protection Film Revenue Forecast by Type (2024-2029) & (\$ Millions)

Table 76. Global Matte Satin Paint Protection Film Sales Forecast by Application (2024-2029) & (K Sqm)

Table 77. Global Matte Satin Paint Protection Film Revenue Forecast by Application (2024-2029) & (\$ Millions)

Table 78. 3M Basic Information, Matte Satin Paint Protection Film Manufacturing Base, Sales Area and Its Competitors

Table 79. 3M Matte Satin Paint Protection Film Product Portfolios and Specifications

Table 80. 3M Matte Satin Paint Protection Film Sales (K Sqm), Revenue (\$ Million),

Price (US\$/Sqm) and Gross Margin (2018-2023)

Table 81. 3M Main Business

Table 82. 3M Latest Developments

Table 83. Avery Dennison Corporation Basic Information, Matte Satin Paint Protection Film Manufacturing Base, Sales Area and Its Competitors

Table 84. Avery Dennison Corporation Matte Satin Paint Protection Film Product Portfolios and Specifications



Table 85. Avery Dennison Corporation Matte Satin Paint Protection Film Sales (K Sqm),

Revenue (\$ Million), Price (US\$/Sqm) and Gross Margin (2018-2023)

Table 86. Avery Dennison Corporation Main Business

Table 87. Avery Dennison Corporation Latest Developments

Table 88. Ceramic Pro Basic Information, Matte Satin Paint Protection Film

Manufacturing Base, Sales Area and Its Competitors

Table 89. Ceramic Pro Matte Satin Paint Protection Film Product Portfolios and

Specifications

Table 90. Ceramic Pro Matte Satin Paint Protection Film Sales (K Sqm), Revenue (\$

Million), Price (US\$/Sqm) and Gross Margin (2018-2023)

Table 91. Ceramic Pro Main Business

Table 92. Ceramic Pro Latest Developments

Table 93. Cool N Lite Basic Information, Matte Satin Paint Protection Film

Manufacturing Base, Sales Area and Its Competitors

Table 94. Cool N Lite Matte Satin Paint Protection Film Product Portfolios and

Specifications

Table 95. Cool N Lite Matte Satin Paint Protection Film Sales (K Sqm), Revenue (\$

Million), Price (US\$/Sqm) and Gross Margin (2018-2023)

Table 96. Cool N Lite Main Business

Table 97. Cool N Lite Latest Developments

Table 98. CrystGard Basic Information, Matte Satin Paint Protection Film Manufacturing

Base, Sales Area and Its Competitors

Table 99. CrystGard Matte Satin Paint Protection Film Product Portfolios and

**Specifications** 

Table 100. CrystGard Matte Satin Paint Protection Film Sales (K Sqm), Revenue (\$

Million), Price (US\$/Sqm) and Gross Margin (2018-2023)

Table 101. CrystGard Main Business

Table 102. CrystGard Latest Developments

Table 103. Eastman Chemicals Basic Information, Matte Satin Paint Protection Film

Manufacturing Base, Sales Area and Its Competitors

Table 104. Eastman Chemicals Matte Satin Paint Protection Film Product Portfolios and

Specifications

Table 105. Eastman Chemicals Matte Satin Paint Protection Film Sales (K Sqm),

Revenue (\$ Million), Price (US\$/Sqm) and Gross Margin (2018-2023)

Table 106. Eastman Chemicals Main Business

Table 107. Eastman Chemicals Latest Developments

Table 108. GYEON Basic Information, Matte Satin Paint Protection Film Manufacturing

Base, Sales Area and Its Competitors

Table 109. GYEON Matte Satin Paint Protection Film Product Portfolios and



### Specifications

Table 110. GYEON Matte Satin Paint Protection Film Sales (K Sqm), Revenue (\$

Million), Price (US\$/Sqm) and Gross Margin (2018-2023)

Table 111. GYEON Main Business

Table 112. GYEON Latest Developments

Table 113. Sharpline Converting Basic Information, Matte Satin Paint Protection Film

Manufacturing Base, Sales Area and Its Competitors

Table 114. Sharpline Converting Matte Satin Paint Protection Film Product Portfolios and Specifications

Table 115. Sharpline Converting Matte Satin Paint Protection Film Sales (K Sqm),

Revenue (\$ Million), Price (US\$/Sqm) and Gross Margin (2018-2023)

Table 116. Sharpline Converting Main Business

Table 117. Sharpline Converting Latest Developments

Table 118. STEK Basic Information, Matte Satin Paint Protection Film Manufacturing

Base, Sales Area and Its Competitors

Table 119. STEK Matte Satin Paint Protection Film Product Portfolios and

Specifications

Table 120. STEK Matte Satin Paint Protection Film Sales (K Sqm), Revenue (\$ Million),

Price (US\$/Sqm) and Gross Margin (2018-2023)

Table 121. STEK Main Business

Table 122. STEK Latest Developments

Table 123. UPPF Basic Information, Matte Satin Paint Protection Film Manufacturing

Base, Sales Area and Its Competitors

Table 124. UPPF Matte Satin Paint Protection Film Product Portfolios and

**Specifications** 

Table 125. UPPF Matte Satin Paint Protection Film Sales (K Sqm), Revenue (\$ Million),

Price (US\$/Sqm) and Gross Margin (2018-2023)

Table 126. UPPF Main Business

Table 127. UPPF Latest Developments

Table 128. V-Kool Basic Information, Matte Satin Paint Protection Film Manufacturing

Base, Sales Area and Its Competitors

Table 129. V-Kool Matte Satin Paint Protection Film Product Portfolios and

Specifications

Table 130. V-Kool Matte Satin Paint Protection Film Sales (K Sqm), Revenue (\$

Million), Price (US\$/Sqm) and Gross Margin (2018-2023)

Table 131. V-Kool Main Business

Table 132. V-Kool Latest Developments

Table 133. Wiikyle Basic Information, Matte Satin Paint Protection Film Manufacturing

Base, Sales Area and Its Competitors



Table 134. Wiikyle Matte Satin Paint Protection Film Product Portfolios and Specifications

Table 135. Wiikyle Matte Satin Paint Protection Film Sales (K Sqm), Revenue (\$

Million), Price (US\$/Sqm) and Gross Margin (2018-2023)

Table 136. Wiikyle Main Business

Table 137. Wiikyle Latest Developments

Table 138. XPEL Basic Information, Matte Satin Paint Protection Film Manufacturing

Base, Sales Area and Its Competitors

Table 139. XPEL Matte Satin Paint Protection Film Product Portfolios and Specifications

Table 140. XPEL Matte Satin Paint Protection Film Sales (K Sqm), Revenue (\$ Million),

Price (US\$/Sqm) and Gross Margin (2018-2023)

Table 141. XPEL Main Business

Table 142. XPEL Latest Developments

Table 143. Guangdong Boke New Film Technology Basic Information, Matte Satin Paint

Protection Film Manufacturing Base, Sales Area and Its Competitors

Table 144. Guangdong Boke New Film Technology Matte Satin Paint Protection Film

**Product Portfolios and Specifications** 

Table 145. Guangdong Boke New Film Technology Matte Satin Paint Protection Film

Sales (K Sqm), Revenue (\$ Million), Price (US\$/Sqm) and Gross Margin (2018-2023)

Table 146. Guangdong Boke New Film Technology Main Business

Table 147. Guangdong Boke New Film Technology Latest Developments

Table 148. NKDPPF Basic Information, Matte Satin Paint Protection Film Manufacturing

Base, Sales Area and Its Competitors

Table 149. NKDPPF Matte Satin Paint Protection Film Product Portfolios and

**Specifications** 

Table 150. NKDPPF Matte Satin Paint Protection Film Sales (K Sqm), Revenue (\$

Million), Price (US\$/Sqm) and Gross Margin (2018-2023)

Table 151. NKDPPF Main Business

Table 152. NKDPPF Latest Developments

Table 153. Profilm Basic Information, Matte Satin Paint Protection Film Manufacturing

Base, Sales Area and Its Competitors

Table 154. Profilm Matte Satin Paint Protection Film Product Portfolios and

Specifications

Table 155. Profilm Matte Satin Paint Protection Film Sales (K Sqm), Revenue (\$

Million), Price (US\$/Sqm) and Gross Margin (2018-2023)

Table 156. Profilm Main Business

Table 157. Profilm Latest Developments

Table 158. GSWF Basic Information, Matte Satin Paint Protection Film Manufacturing

Base, Sales Area and Its Competitors



Table 159. GSWF Matte Satin Paint Protection Film Product Portfolios and Specifications

Table 160. GSWF Matte Satin Paint Protection Film Sales (K Sqm), Revenue (\$ Million), Price (US\$/Sqm) and Gross Margin (2018-2023)

Table 161. GSWF Main Business

Table 162. GSWF Latest Developments



# **List Of Figures**

### **LIST OF FIGURES**

- Figure 1. Picture of Matte Satin Paint Protection Film
- Figure 2. Matte Satin Paint Protection Film Report Years Considered
- Figure 3. Research Objectives
- Figure 4. Research Methodology
- Figure 5. Research Process and Data Source
- Figure 6. Global Matte Satin Paint Protection Film Sales Growth Rate 2018-2029 (K Sqm)
- Figure 7. Global Matte Satin Paint Protection Film Revenue Growth Rate 2018-2029 (\$ Millions)
- Figure 8. Matte Satin Paint Protection Film Sales by Region (2018, 2022 & 2029) & (\$ Millions)
- Figure 9. Product Picture of Transparent Type
- Figure 10. Product Picture of Non-Transparent Type
- Figure 11. Global Matte Satin Paint Protection Film Sales Market Share by Type in 2022
- Figure 12. Global Matte Satin Paint Protection Film Revenue Market Share by Type (2018-2023)
- Figure 13. Matte Satin Paint Protection Film Consumed in Car
- Figure 14. Global Matte Satin Paint Protection Film Market: Car (2018-2023) & (K Sqm)
- Figure 15. Matte Satin Paint Protection Film Consumed in Truck
- Figure 16. Global Matte Satin Paint Protection Film Market: Truck (2018-2023) & (K Sqm)
- Figure 17. Matte Satin Paint Protection Film Consumed in Camper Van
- Figure 18. Global Matte Satin Paint Protection Film Market: Camper Van (2018-2023) & (K Sqm)
- Figure 19. Matte Satin Paint Protection Film Consumed in Motorcycle
- Figure 20. Global Matte Satin Paint Protection Film Market: Motorcycle (2018-2023) & (K Sqm)
- Figure 21. Matte Satin Paint Protection Film Consumed in Others
- Figure 22. Global Matte Satin Paint Protection Film Market: Others (2018-2023) & (K Sqm)
- Figure 23. Global Matte Satin Paint Protection Film Sales Market Share by Application (2022)
- Figure 24. Global Matte Satin Paint Protection Film Revenue Market Share by Application in 2022
- Figure 25. Matte Satin Paint Protection Film Sales Market by Company in 2022 (K Sqm)



- Figure 26. Global Matte Satin Paint Protection Film Sales Market Share by Company in 2022
- Figure 27. Matte Satin Paint Protection Film Revenue Market by Company in 2022 (\$ Million)
- Figure 28. Global Matte Satin Paint Protection Film Revenue Market Share by Company in 2022
- Figure 29. Global Matte Satin Paint Protection Film Sales Market Share by Geographic Region (2018-2023)
- Figure 30. Global Matte Satin Paint Protection Film Revenue Market Share by Geographic Region in 2022
- Figure 31. Americas Matte Satin Paint Protection Film Sales 2018-2023 (K Sqm)
- Figure 32. Americas Matte Satin Paint Protection Film Revenue 2018-2023 (\$ Millions)
- Figure 33. APAC Matte Satin Paint Protection Film Sales 2018-2023 (K Sqm)
- Figure 34. APAC Matte Satin Paint Protection Film Revenue 2018-2023 (\$ Millions)
- Figure 35. Europe Matte Satin Paint Protection Film Sales 2018-2023 (K Sqm)
- Figure 36. Europe Matte Satin Paint Protection Film Revenue 2018-2023 (\$ Millions)
- Figure 37. Middle East & Africa Matte Satin Paint Protection Film Sales 2018-2023 (K Sqm)
- Figure 38. Middle East & Africa Matte Satin Paint Protection Film Revenue 2018-2023 (\$ Millions)
- Figure 39. Americas Matte Satin Paint Protection Film Sales Market Share by Country in 2022
- Figure 40. Americas Matte Satin Paint Protection Film Revenue Market Share by Country in 2022
- Figure 41. Americas Matte Satin Paint Protection Film Sales Market Share by Type (2018-2023)
- Figure 42. Americas Matte Satin Paint Protection Film Sales Market Share by Application (2018-2023)
- Figure 43. United States Matte Satin Paint Protection Film Revenue Growth 2018-2023 (\$ Millions)
- Figure 44. Canada Matte Satin Paint Protection Film Revenue Growth 2018-2023 (\$ Millions)
- Figure 45. Mexico Matte Satin Paint Protection Film Revenue Growth 2018-2023 (\$ Millions)
- Figure 46. Brazil Matte Satin Paint Protection Film Revenue Growth 2018-2023 (\$ Millions)
- Figure 47. APAC Matte Satin Paint Protection Film Sales Market Share by Region in 2022
- Figure 48. APAC Matte Satin Paint Protection Film Revenue Market Share by Regions



in 2022

Figure 49. APAC Matte Satin Paint Protection Film Sales Market Share by Type (2018-2023)

Figure 50. APAC Matte Satin Paint Protection Film Sales Market Share by Application (2018-2023)

Figure 51. China Matte Satin Paint Protection Film Revenue Growth 2018-2023 (\$ Millions)

Figure 52. Japan Matte Satin Paint Protection Film Revenue Growth 2018-2023 (\$ Millions)

Figure 53. South Korea Matte Satin Paint Protection Film Revenue Growth 2018-2023 (\$ Millions)

Figure 54. Southeast Asia Matte Satin Paint Protection Film Revenue Growth 2018-2023 (\$ Millions)

Figure 55. India Matte Satin Paint Protection Film Revenue Growth 2018-2023 (\$ Millions)

Figure 56. Australia Matte Satin Paint Protection Film Revenue Growth 2018-2023 (\$ Millions)

Figure 57. China Taiwan Matte Satin Paint Protection Film Revenue Growth 2018-2023 (\$ Millions)

Figure 58. Europe Matte Satin Paint Protection Film Sales Market Share by Country in 2022

Figure 59. Europe Matte Satin Paint Protection Film Revenue Market Share by Country in 2022

Figure 60. Europe Matte Satin Paint Protection Film Sales Market Share by Type (2018-2023)

Figure 61. Europe Matte Satin Paint Protection Film Sales Market Share by Application (2018-2023)

Figure 62. Germany Matte Satin Paint Protection Film Revenue Growth 2018-2023 (\$ Millions)

Figure 63. France Matte Satin Paint Protection Film Revenue Growth 2018-2023 (\$ Millions)

Figure 64. UK Matte Satin Paint Protection Film Revenue Growth 2018-2023 (\$ Millions)

Figure 65. Italy Matte Satin Paint Protection Film Revenue Growth 2018-2023 (\$ Millions)

Figure 66. Russia Matte Satin Paint Protection Film Revenue Growth 2018-2023 (\$ Millions)

Figure 67. Middle East & Africa Matte Satin Paint Protection Film Sales Market Share by Country in 2022

Figure 68. Middle East & Africa Matte Satin Paint Protection Film Revenue Market



Share by Country in 2022

Figure 69. Middle East & Africa Matte Satin Paint Protection Film Sales Market Share by Type (2018-2023)

Figure 70. Middle East & Africa Matte Satin Paint Protection Film Sales Market Share by Application (2018-2023)

Figure 71. Egypt Matte Satin Paint Protection Film Revenue Growth 2018-2023 (\$ Millions)

Figure 72. South Africa Matte Satin Paint Protection Film Revenue Growth 2018-2023 (\$ Millions)

Figure 73. Israel Matte Satin Paint Protection Film Revenue Growth 2018-2023 (\$ Millions)

Figure 74. Turkey Matte Satin Paint Protection Film Revenue Growth 2018-2023 (\$ Millions)

Figure 75. GCC Country Matte Satin Paint Protection Film Revenue Growth 2018-2023 (\$ Millions)

Figure 76. Manufacturing Cost Structure Analysis of Matte Satin Paint Protection Film in 2022

Figure 77. Manufacturing Process Analysis of Matte Satin Paint Protection Film

Figure 78. Industry Chain Structure of Matte Satin Paint Protection Film

Figure 79. Channels of Distribution

Figure 80. Global Matte Satin Paint Protection Film Sales Market Forecast by Region (2024-2029)

Figure 81. Global Matte Satin Paint Protection Film Revenue Market Share Forecast by Region (2024-2029)

Figure 82. Global Matte Satin Paint Protection Film Sales Market Share Forecast by Type (2024-2029)

Figure 83. Global Matte Satin Paint Protection Film Revenue Market Share Forecast by Type (2024-2029)

Figure 84. Global Matte Satin Paint Protection Film Sales Market Share Forecast by Application (2024-2029)

Figure 85. Global Matte Satin Paint Protection Film Revenue Market Share Forecast by Application (2024-2029)



### I would like to order

Product name: Global Matte Satin Paint Protection Film Market Growth 2023-2029

Product link: <a href="https://marketpublishers.com/r/GF7F8BF818EBEN.html">https://marketpublishers.com/r/GF7F8BF818EBEN.html</a>

Price: US\$ 3,660.00 (Single User License / Electronic Delivery)

If you want to order Corporate License or Hard Copy, please, contact our Customer

Service:

info@marketpublishers.com

# **Payment**

First name:

To pay by Credit Card (Visa, MasterCard, American Express, PayPal), please, click button on product page <a href="https://marketpublishers.com/r/GF7F8BF818EBEN.html">https://marketpublishers.com/r/GF7F8BF818EBEN.html</a>

To pay by Wire Transfer, please, fill in your contact details in the form below:

Last name:	
Email:	
Company:	
Address:	
City:	
Zip code:	
Country:	
Tel:	
Fax:	
Your message:	
	**All fields are required
	Custumer signature

To place an order via fax simply print this form, fill in the information below and fax the completed form to +44 20 7900 3970

& Conditions at https://marketpublishers.com/docs/terms.html

Please, note that by ordering from marketpublishers.com you are agreeing to our Terms