

# Global Matt Polyethylene Film Market Growth 2024-2030

https://marketpublishers.com/r/GC6E095213EFEN.html

Date: June 2024

Pages: 131

Price: US\$ 3,660.00 (Single User License)

ID: GC6E095213EFEN

#### **Abstracts**

The report requires updating with new data and is sent in 48 hours after order is placed.

According to our LPI (LP Information) latest study, the global Matt Polyethylene Film market size was valued at US\$ million in 2023. With growing demand in downstream market, the Matt Polyethylene Film is forecast to a readjusted size of US\$ million by 2030 with a CAGR of % during review period.

The research report highlights the growth potential of the global Matt Polyethylene Film market. Matt Polyethylene Film are expected to show stable growth in the future market. However, product differentiation, reducing costs, and supply chain optimization remain crucial for the widespread adoption of Matt Polyethylene Film. Market players need to invest in research and development, forge strategic partnerships, and align their offerings with evolving consumer preferences to capitalize on the immense opportunities presented by the Matt Polyethylene Film market.

A matt transparent polyethylene film with a print receptive top coating. A permanent acrylic based adhesive featuring good adhesion – with subsequent clean removability – when applied directly onto a wide range of woven textiles and fabrics.

#### Key Features:

The report on Matt Polyethylene Film market reflects various aspects and provide valuable insights into the industry.

Market Size and Growth: The research report provide an overview of the current size and growth of the Matt Polyethylene Film market. It may include historical data, market



segmentation by Type (e.g., Transparent, White), and regional breakdowns.

Market Drivers and Challenges: The report can identify and analyse the factors driving the growth of the Matt Polyethylene Film market, such as government regulations, environmental concerns, technological advancements, and changing consumer preferences. It can also highlight the challenges faced by the industry, including infrastructure limitations, range anxiety, and high upfront costs.

Competitive Landscape: The research report provides analysis of the competitive landscape within the Matt Polyethylene Film market. It includes profiles of key players, their market share, strategies, and product offerings. The report can also highlight emerging players and their potential impact on the market.

Technological Developments: The research report can delve into the latest technological developments in the Matt Polyethylene Film industry. This include advancements in Matt Polyethylene Film technology, Matt Polyethylene Film new entrants, Matt Polyethylene Film new investment, and other innovations that are shaping the future of Matt Polyethylene Film.

Downstream Procumbent Preference: The report can shed light on customer procumbent behaviour and adoption trends in the Matt Polyethylene Film market. It includes factors influencing customer 'purchasing decisions, preferences for Matt Polyethylene Film product.

Government Policies and Incentives: The research report analyse the impact of government policies and incentives on the Matt Polyethylene Film market. This may include an assessment of regulatory frameworks, subsidies, tax incentives, and other measures aimed at promoting Matt Polyethylene Film market. The report also evaluates the effectiveness of these policies in driving market growth.

Environmental Impact and Sustainability: The research report assess the environmental impact and sustainability aspects of the Matt Polyethylene Film market.

Market Forecasts and Future Outlook: Based on the analysis conducted, the research report provide market forecasts and outlook for the Matt Polyethylene Film industry. This includes projections of market size, growth rates, regional trends, and predictions on technological advancements and policy developments.

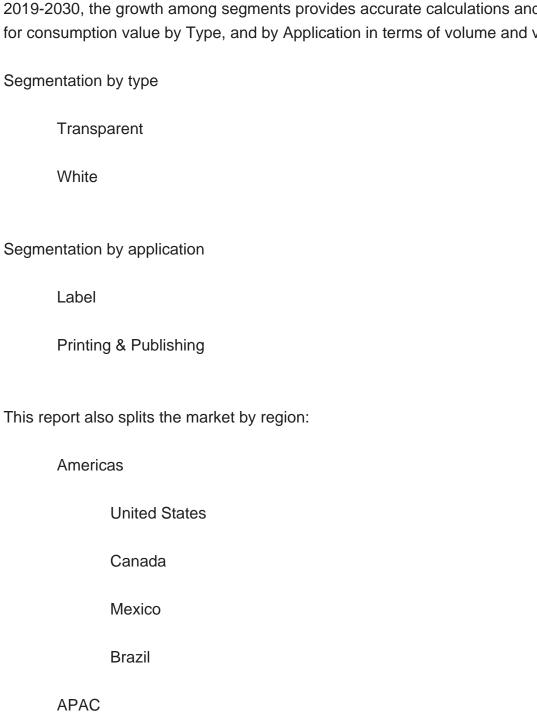
Recommendations and Opportunities: The report conclude with recommendations for



industry stakeholders, policymakers, and investors. It highlights potential opportunities for market players to capitalize on emerging trends, overcome challenges, and contribute to the growth and development of the Matt Polyethylene Film market.

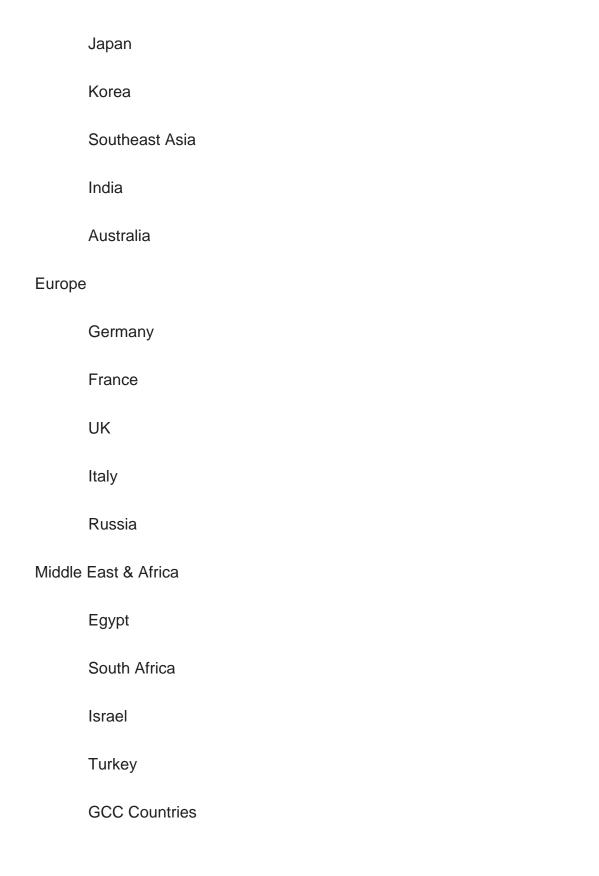
Market Segmentation:

Matt Polyethylene Film market is split by Type and by Application. For the period 2019-2030, the growth among segments provides accurate calculations and forecasts for consumption value by Type, and by Application in terms of volume and value.



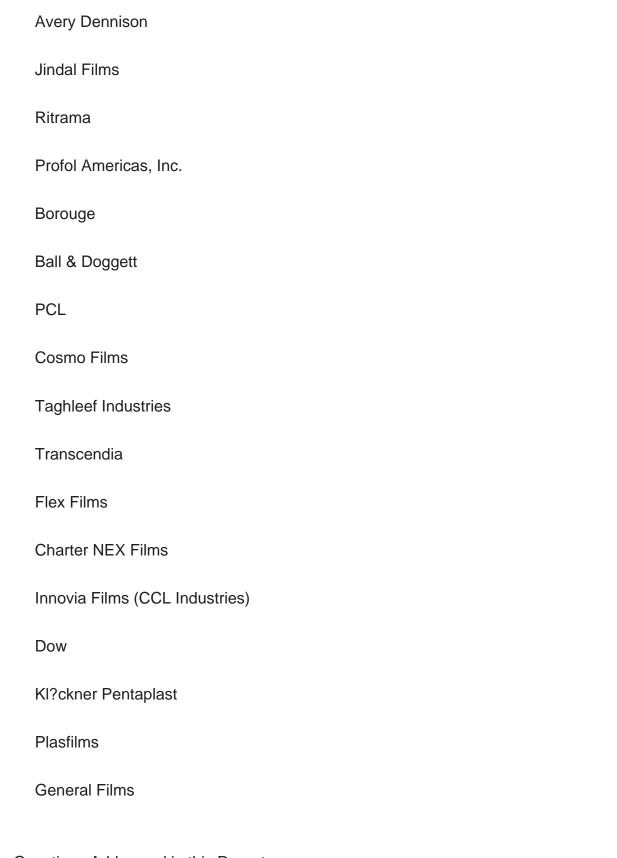
China





The below companies that are profiled have been selected based on inputs gathered from primary experts and analyzing the company's coverage, product portfolio, its market penetration.





Key Questions Addressed in this Report

What is the 10-year outlook for the global Matt Polyethylene Film market?



What factors are driving Matt Polyethylene Film market growth, globally and by region?

Which technologies are poised for the fastest growth by market and region?

How do Matt Polyethylene Film market opportunities vary by end market size?

How does Matt Polyethylene Film break out type, application?



#### **Contents**

#### 1 SCOPE OF THE REPORT

- 1.1 Market Introduction
- 1.2 Years Considered
- 1.3 Research Objectives
- 1.4 Market Research Methodology
- 1.5 Research Process and Data Source
- 1.6 Economic Indicators
- 1.7 Currency Considered
- 1.8 Market Estimation Caveats

#### 2 EXECUTIVE SUMMARY

- 2.1 World Market Overview
  - 2.1.1 Global Matt Polyethylene Film Annual Sales 2019-2030
- 2.1.2 World Current & Future Analysis for Matt Polyethylene Film by Geographic Region, 2019, 2023 & 2030
- 2.1.3 World Current & Future Analysis for Matt Polyethylene Film by Country/Region, 2019, 2023 & 2030
- 2.2 Matt Polyethylene Film Segment by Type
  - 2.2.1 Transparent
  - 2.2.2 White
- 2.3 Matt Polyethylene Film Sales by Type
  - 2.3.1 Global Matt Polyethylene Film Sales Market Share by Type (2019-2024)
  - 2.3.2 Global Matt Polyethylene Film Revenue and Market Share by Type (2019-2024)
  - 2.3.3 Global Matt Polyethylene Film Sale Price by Type (2019-2024)
- 2.4 Matt Polyethylene Film Segment by Application
  - 2.4.1 Label
  - 2.4.2 Printing & Publishing
- 2.5 Matt Polyethylene Film Sales by Application
  - 2.5.1 Global Matt Polyethylene Film Sale Market Share by Application (2019-2024)
- 2.5.2 Global Matt Polyethylene Film Revenue and Market Share by Application (2019-2024)
  - 2.5.3 Global Matt Polyethylene Film Sale Price by Application (2019-2024)

#### 3 GLOBAL MATT POLYETHYLENE FILM BY COMPANY



- 3.1 Global Matt Polyethylene Film Breakdown Data by Company
  - 3.1.1 Global Matt Polyethylene Film Annual Sales by Company (2019-2024)
  - 3.1.2 Global Matt Polyethylene Film Sales Market Share by Company (2019-2024)
- 3.2 Global Matt Polyethylene Film Annual Revenue by Company (2019-2024)
- 3.2.1 Global Matt Polyethylene Film Revenue by Company (2019-2024)
- 3.2.2 Global Matt Polyethylene Film Revenue Market Share by Company (2019-2024)
- 3.3 Global Matt Polyethylene Film Sale Price by Company
- 3.4 Key Manufacturers Matt Polyethylene Film Producing Area Distribution, Sales Area, Product Type
- 3.4.1 Key Manufacturers Matt Polyethylene Film Product Location Distribution
- 3.4.2 Players Matt Polyethylene Film Products Offered
- 3.5 Market Concentration Rate Analysis
  - 3.5.1 Competition Landscape Analysis
  - 3.5.2 Concentration Ratio (CR3, CR5 and CR10) & (2019-2024)
- 3.6 New Products and Potential Entrants
- 3.7 Mergers & Acquisitions, Expansion

# 4 WORLD HISTORIC REVIEW FOR MATT POLYETHYLENE FILM BY GEOGRAPHIC REGION

- 4.1 World Historic Matt Polyethylene Film Market Size by Geographic Region (2019-2024)
- 4.1.1 Global Matt Polyethylene Film Annual Sales by Geographic Region (2019-2024)
- 4.1.2 Global Matt Polyethylene Film Annual Revenue by Geographic Region (2019-2024)
- 4.2 World Historic Matt Polyethylene Film Market Size by Country/Region (2019-2024)
  - 4.2.1 Global Matt Polyethylene Film Annual Sales by Country/Region (2019-2024)
  - 4.2.2 Global Matt Polyethylene Film Annual Revenue by Country/Region (2019-2024)
- 4.3 Americas Matt Polyethylene Film Sales Growth
- 4.4 APAC Matt Polyethylene Film Sales Growth
- 4.5 Europe Matt Polyethylene Film Sales Growth
- 4.6 Middle East & Africa Matt Polyethylene Film Sales Growth

#### **5 AMERICAS**

- 5.1 Americas Matt Polyethylene Film Sales by Country
  - 5.1.1 Americas Matt Polyethylene Film Sales by Country (2019-2024)
- 5.1.2 Americas Matt Polyethylene Film Revenue by Country (2019-2024)
- 5.2 Americas Matt Polyethylene Film Sales by Type



- 5.3 Americas Matt Polyethylene Film Sales by Application
- 5.4 United States
- 5.5 Canada
- 5.6 Mexico
- 5.7 Brazil

#### 6 APAC

- 6.1 APAC Matt Polyethylene Film Sales by Region
  - 6.1.1 APAC Matt Polyethylene Film Sales by Region (2019-2024)
  - 6.1.2 APAC Matt Polyethylene Film Revenue by Region (2019-2024)
- 6.2 APAC Matt Polyethylene Film Sales by Type
- 6.3 APAC Matt Polyethylene Film Sales by Application
- 6.4 China
- 6.5 Japan
- 6.6 South Korea
- 6.7 Southeast Asia
- 6.8 India
- 6.9 Australia
- 6.10 China Taiwan

#### **7 EUROPE**

- 7.1 Europe Matt Polyethylene Film by Country
  - 7.1.1 Europe Matt Polyethylene Film Sales by Country (2019-2024)
  - 7.1.2 Europe Matt Polyethylene Film Revenue by Country (2019-2024)
- 7.2 Europe Matt Polyethylene Film Sales by Type
- 7.3 Europe Matt Polyethylene Film Sales by Application
- 7.4 Germany
- 7.5 France
- 7.6 UK
- 7.7 Italy
- 7.8 Russia

#### **8 MIDDLE EAST & AFRICA**

- 8.1 Middle East & Africa Matt Polyethylene Film by Country
  - 8.1.1 Middle East & Africa Matt Polyethylene Film Sales by Country (2019-2024)
  - 8.1.2 Middle East & Africa Matt Polyethylene Film Revenue by Country (2019-2024)



- 8.2 Middle East & Africa Matt Polyethylene Film Sales by Type
- 8.3 Middle East & Africa Matt Polyethylene Film Sales by Application
- 8.4 Egypt
- 8.5 South Africa
- 8.6 Israel
- 8.7 Turkey
- 8.8 GCC Countries

#### 9 MARKET DRIVERS, CHALLENGES AND TRENDS

- 9.1 Market Drivers & Growth Opportunities
- 9.2 Market Challenges & Risks
- 9.3 Industry Trends

#### 10 MANUFACTURING COST STRUCTURE ANALYSIS

- 10.1 Raw Material and Suppliers
- 10.2 Manufacturing Cost Structure Analysis of Matt Polyethylene Film
- 10.3 Manufacturing Process Analysis of Matt Polyethylene Film
- 10.4 Industry Chain Structure of Matt Polyethylene Film

#### 11 MARKETING, DISTRIBUTORS AND CUSTOMER

- 11.1 Sales Channel
  - 11.1.1 Direct Channels
  - 11.1.2 Indirect Channels
- 11.2 Matt Polyethylene Film Distributors
- 11.3 Matt Polyethylene Film Customer

## 12 WORLD FORECAST REVIEW FOR MATT POLYETHYLENE FILM BY GEOGRAPHIC REGION

- 12.1 Global Matt Polyethylene Film Market Size Forecast by Region
  - 12.1.1 Global Matt Polyethylene Film Forecast by Region (2025-2030)
- 12.1.2 Global Matt Polyethylene Film Annual Revenue Forecast by Region (2025-2030)
- 12.2 Americas Forecast by Country
- 12.3 APAC Forecast by Region
- 12.4 Europe Forecast by Country



- 12.5 Middle East & Africa Forecast by Country
- 12.6 Global Matt Polyethylene Film Forecast by Type
- 12.7 Global Matt Polyethylene Film Forecast by Application

#### 13 KEY PLAYERS ANALYSIS

- 13.1 Avery Dennison
  - 13.1.1 Avery Dennison Company Information
  - 13.1.2 Avery Dennison Matt Polyethylene Film Product Portfolios and Specifications
- 13.1.3 Avery Dennison Matt Polyethylene Film Sales, Revenue, Price and Gross Margin (2019-2024)
  - 13.1.4 Avery Dennison Main Business Overview
  - 13.1.5 Avery Dennison Latest Developments
- 13.2 Jindal Films
  - 13.2.1 Jindal Films Company Information
- 13.2.2 Jindal Films Matt Polyethylene Film Product Portfolios and Specifications
- 13.2.3 Jindal Films Matt Polyethylene Film Sales, Revenue, Price and Gross Margin (2019-2024)
  - 13.2.4 Jindal Films Main Business Overview
  - 13.2.5 Jindal Films Latest Developments
- 13.3 Ritrama
  - 13.3.1 Ritrama Company Information
  - 13.3.2 Ritrama Matt Polyethylene Film Product Portfolios and Specifications
- 13.3.3 Ritrama Matt Polyethylene Film Sales, Revenue, Price and Gross Margin (2019-2024)
  - 13.3.4 Ritrama Main Business Overview
  - 13.3.5 Ritrama Latest Developments
- 13.4 Profol Americas, Inc.
  - 13.4.1 Profol Americas, Inc. Company Information
- 13.4.2 Profol Americas, Inc. Matt Polyethylene Film Product Portfolios and Specifications
- 13.4.3 Profol Americas, Inc. Matt Polyethylene Film Sales, Revenue, Price and Gross Margin (2019-2024)
  - 13.4.4 Profol Americas, Inc. Main Business Overview
  - 13.4.5 Profol Americas, Inc. Latest Developments
- 13.5 Borouge
  - 13.5.1 Borouge Company Information
  - 13.5.2 Borouge Matt Polyethylene Film Product Portfolios and Specifications
  - 13.5.3 Borouge Matt Polyethylene Film Sales, Revenue, Price and Gross Margin



#### (2019-2024)

- 13.5.4 Borouge Main Business Overview
- 13.5.5 Borouge Latest Developments
- 13.6 Ball & Doggett
- 13.6.1 Ball & Doggett Company Information
- 13.6.2 Ball & Doggett Matt Polyethylene Film Product Portfolios and Specifications
- 13.6.3 Ball & Doggett Matt Polyethylene Film Sales, Revenue, Price and Gross Margin (2019-2024)
  - 13.6.4 Ball & Doggett Main Business Overview
  - 13.6.5 Ball & Doggett Latest Developments
- 13.7 PCL
  - 13.7.1 PCL Company Information
  - 13.7.2 PCL Matt Polyethylene Film Product Portfolios and Specifications
- 13.7.3 PCL Matt Polyethylene Film Sales, Revenue, Price and Gross Margin (2019-2024)
- 13.7.4 PCL Main Business Overview
- 13.7.5 PCL Latest Developments
- 13.8 Cosmo Films
  - 13.8.1 Cosmo Films Company Information
  - 13.8.2 Cosmo Films Matt Polyethylene Film Product Portfolios and Specifications
- 13.8.3 Cosmo Films Matt Polyethylene Film Sales, Revenue, Price and Gross Margin (2019-2024)
  - 13.8.4 Cosmo Films Main Business Overview
  - 13.8.5 Cosmo Films Latest Developments
- 13.9 Taghleef Industries
  - 13.9.1 Taghleef Industries Company Information
- 13.9.2 Taghleef Industries Matt Polyethylene Film Product Portfolios and

#### **Specifications**

- 13.9.3 Taghleef Industries Matt Polyethylene Film Sales, Revenue, Price and Gross Margin (2019-2024)
  - 13.9.4 Taghleef Industries Main Business Overview
  - 13.9.5 Taghleef Industries Latest Developments
- 13.10 Transcendia
  - 13.10.1 Transcendia Company Information
  - 13.10.2 Transcendia Matt Polyethylene Film Product Portfolios and Specifications
- 13.10.3 Transcendia Matt Polyethylene Film Sales, Revenue, Price and Gross Margin (2019-2024)
  - 13.10.4 Transcendia Main Business Overview
  - 13.10.5 Transcendia Latest Developments



- 13.11 Flex Films
  - 13.11.1 Flex Films Company Information
  - 13.11.2 Flex Films Matt Polyethylene Film Product Portfolios and Specifications
- 13.11.3 Flex Films Matt Polyethylene Film Sales, Revenue, Price and Gross Margin (2019-2024)
  - 13.11.4 Flex Films Main Business Overview
  - 13.11.5 Flex Films Latest Developments
- 13.12 Charter NEX Films
  - 13.12.1 Charter NEX Films Company Information
- 13.12.2 Charter NEX Films Matt Polyethylene Film Product Portfolios and Specifications
- 13.12.3 Charter NEX Films Matt Polyethylene Film Sales, Revenue, Price and Gross Margin (2019-2024)
  - 13.12.4 Charter NEX Films Main Business Overview
  - 13.12.5 Charter NEX Films Latest Developments
- 13.13 Innovia Films (CCL Industries)
  - 13.13.1 Innovia Films (CCL Industries) Company Information
- 13.13.2 Innovia Films (CCL Industries) Matt Polyethylene Film Product Portfolios and Specifications
- 13.13.3 Innovia Films (CCL Industries) Matt Polyethylene Film Sales, Revenue, Price and Gross Margin (2019-2024)
  - 13.13.4 Innovia Films (CCL Industries) Main Business Overview
  - 13.13.5 Innovia Films (CCL Industries) Latest Developments
- 13.14 Dow
  - 13.14.1 Dow Company Information
  - 13.14.2 Dow Matt Polyethylene Film Product Portfolios and Specifications
- 13.14.3 Dow Matt Polyethylene Film Sales, Revenue, Price and Gross Margin (2019-2024)
  - 13.14.4 Dow Main Business Overview
  - 13.14.5 Dow Latest Developments
- 13.15 KI?ckner Pentaplast
  - 13.15.1 KI?ckner Pentaplast Company Information
- 13.15.2 KI?ckner Pentaplast Matt Polyethylene Film Product Portfolios and Specifications
- 13.15.3 KI?ckner Pentaplast Matt Polyethylene Film Sales, Revenue, Price and Gross Margin (2019-2024)
  - 13.15.4 KI?ckner Pentaplast Main Business Overview
  - 13.15.5 KI?ckner Pentaplast Latest Developments
- 13.16 Plasfilms



- 13.16.1 Plasfilms Company Information
- 13.16.2 Plasfilms Matt Polyethylene Film Product Portfolios and Specifications
- 13.16.3 Plasfilms Matt Polyethylene Film Sales, Revenue, Price and Gross Margin (2019-2024)
  - 13.16.4 Plasfilms Main Business Overview
  - 13.16.5 Plasfilms Latest Developments
- 13.17 General Films
  - 13.17.1 General Films Company Information
  - 13.17.2 General Films Matt Polyethylene Film Product Portfolios and Specifications
- 13.17.3 General Films Matt Polyethylene Film Sales, Revenue, Price and Gross Margin (2019-2024)
  - 13.17.4 General Films Main Business Overview
  - 13.17.5 General Films Latest Developments

#### 14 RESEARCH FINDINGS AND CONCLUSION



#### **List Of Tables**

#### LIST OF TABLES

- Table 1. Matt Polyethylene Film Annual Sales CAGR by Geographic Region (2019,
- 2023 & 2030) & (\$ millions)
- Table 2. Matt Polyethylene Film Annual Sales CAGR by Country/Region (2019, 2023 &
- 2030) & (\$ millions)
- Table 3. Major Players of Transparent
- Table 4. Major Players of White
- Table 5. Global Matt Polyethylene Film Sales by Type (2019-2024) & (Tons)
- Table 6. Global Matt Polyethylene Film Sales Market Share by Type (2019-2024)
- Table 7. Global Matt Polyethylene Film Revenue by Type (2019-2024) & (\$ million)
- Table 8. Global Matt Polyethylene Film Revenue Market Share by Type (2019-2024)
- Table 9. Global Matt Polyethylene Film Sale Price by Type (2019-2024) & (US\$/Ton)
- Table 10. Global Matt Polyethylene Film Sales by Application (2019-2024) & (Tons)
- Table 11. Global Matt Polyethylene Film Sales Market Share by Application (2019-2024)
- Table 12. Global Matt Polyethylene Film Revenue by Application (2019-2024)
- Table 13. Global Matt Polyethylene Film Revenue Market Share by Application (2019-2024)
- Table 14. Global Matt Polyethylene Film Sale Price by Application (2019-2024) & (US\$/Ton)
- Table 15. Global Matt Polyethylene Film Sales by Company (2019-2024) & (Tons)
- Table 16. Global Matt Polyethylene Film Sales Market Share by Company (2019-2024)
- Table 17. Global Matt Polyethylene Film Revenue by Company (2019-2024) (\$ Millions)
- Table 18. Global Matt Polyethylene Film Revenue Market Share by Company (2019-2024)
- Table 19. Global Matt Polyethylene Film Sale Price by Company (2019-2024) & (US\$/Ton)
- Table 20. Key Manufacturers Matt Polyethylene Film Producing Area Distribution and Sales Area
- Table 21. Players Matt Polyethylene Film Products Offered
- Table 22. Matt Polyethylene Film Concentration Ratio (CR3, CR5 and CR10) & (2019-2024)
- Table 23. New Products and Potential Entrants
- Table 24. Mergers & Acquisitions, Expansion
- Table 25. Global Matt Polyethylene Film Sales by Geographic Region (2019-2024) & (Tons)



- Table 26. Global Matt Polyethylene Film Sales Market Share Geographic Region (2019-2024)
- Table 27. Global Matt Polyethylene Film Revenue by Geographic Region (2019-2024) & (\$ millions)
- Table 28. Global Matt Polyethylene Film Revenue Market Share by Geographic Region (2019-2024)
- Table 29. Global Matt Polyethylene Film Sales by Country/Region (2019-2024) & (Tons)
- Table 30. Global Matt Polyethylene Film Sales Market Share by Country/Region (2019-2024)
- Table 31. Global Matt Polyethylene Film Revenue by Country/Region (2019-2024) & (\$ millions)
- Table 32. Global Matt Polyethylene Film Revenue Market Share by Country/Region (2019-2024)
- Table 33. Americas Matt Polyethylene Film Sales by Country (2019-2024) & (Tons)
- Table 34. Americas Matt Polyethylene Film Sales Market Share by Country (2019-2024)
- Table 35. Americas Matt Polyethylene Film Revenue by Country (2019-2024) & (\$ Millions)
- Table 36. Americas Matt Polyethylene Film Revenue Market Share by Country (2019-2024)
- Table 37. Americas Matt Polyethylene Film Sales by Type (2019-2024) & (Tons)
- Table 38. Americas Matt Polyethylene Film Sales by Application (2019-2024) & (Tons)
- Table 39. APAC Matt Polyethylene Film Sales by Region (2019-2024) & (Tons)
- Table 40. APAC Matt Polyethylene Film Sales Market Share by Region (2019-2024)
- Table 41. APAC Matt Polyethylene Film Revenue by Region (2019-2024) & (\$ Millions)
- Table 42. APAC Matt Polyethylene Film Revenue Market Share by Region (2019-2024)
- Table 43. APAC Matt Polyethylene Film Sales by Type (2019-2024) & (Tons)
- Table 44. APAC Matt Polyethylene Film Sales by Application (2019-2024) & (Tons)
- Table 45. Europe Matt Polyethylene Film Sales by Country (2019-2024) & (Tons)
- Table 46. Europe Matt Polyethylene Film Sales Market Share by Country (2019-2024)
- Table 47. Europe Matt Polyethylene Film Revenue by Country (2019-2024) & (\$ Millions)
- Table 48. Europe Matt Polyethylene Film Revenue Market Share by Country (2019-2024)
- Table 49. Europe Matt Polyethylene Film Sales by Type (2019-2024) & (Tons)
- Table 50. Europe Matt Polyethylene Film Sales by Application (2019-2024) & (Tons)
- Table 51. Middle East & Africa Matt Polyethylene Film Sales by Country (2019-2024) & (Tons)
- Table 52. Middle East & Africa Matt Polyethylene Film Sales Market Share by Country (2019-2024)



- Table 53. Middle East & Africa Matt Polyethylene Film Revenue by Country (2019-2024) & (\$ Millions)
- Table 54. Middle East & Africa Matt Polyethylene Film Revenue Market Share by Country (2019-2024)
- Table 55. Middle East & Africa Matt Polyethylene Film Sales by Type (2019-2024) & (Tons)
- Table 56. Middle East & Africa Matt Polyethylene Film Sales by Application (2019-2024) & (Tons)
- Table 57. Key Market Drivers & Growth Opportunities of Matt Polyethylene Film
- Table 58. Key Market Challenges & Risks of Matt Polyethylene Film
- Table 59. Key Industry Trends of Matt Polyethylene Film
- Table 60. Matt Polyethylene Film Raw Material
- Table 61. Key Suppliers of Raw Materials
- Table 62. Matt Polyethylene Film Distributors List
- Table 63. Matt Polyethylene Film Customer List
- Table 64. Global Matt Polyethylene Film Sales Forecast by Region (2025-2030) & (Tons)
- Table 65. Global Matt Polyethylene Film Revenue Forecast by Region (2025-2030) & (\$ millions)
- Table 66. Americas Matt Polyethylene Film Sales Forecast by Country (2025-2030) & (Tons)
- Table 67. Americas Matt Polyethylene Film Revenue Forecast by Country (2025-2030) & (\$ millions)
- Table 68. APAC Matt Polyethylene Film Sales Forecast by Region (2025-2030) & (Tons)
- Table 69. APAC Matt Polyethylene Film Revenue Forecast by Region (2025-2030) & (\$ millions)
- Table 70. Europe Matt Polyethylene Film Sales Forecast by Country (2025-2030) & (Tons)
- Table 71. Europe Matt Polyethylene Film Revenue Forecast by Country (2025-2030) & (\$ millions)
- Table 72. Middle East & Africa Matt Polyethylene Film Sales Forecast by Country (2025-2030) & (Tons)
- Table 73. Middle East & Africa Matt Polyethylene Film Revenue Forecast by Country (2025-2030) & (\$ millions)
- Table 74. Global Matt Polyethylene Film Sales Forecast by Type (2025-2030) & (Tons)
- Table 75. Global Matt Polyethylene Film Revenue Forecast by Type (2025-2030) & (\$ Millions)
- Table 76. Global Matt Polyethylene Film Sales Forecast by Application (2025-2030) &



(Tons)

Table 77. Global Matt Polyethylene Film Revenue Forecast by Application (2025-2030) & (\$ Millions)

Table 78. Avery Dennison Basic Information, Matt Polyethylene Film Manufacturing Base, Sales Area and Its Competitors

Table 79. Avery Dennison Matt Polyethylene Film Product Portfolios and Specifications

Table 80. Avery Dennison Matt Polyethylene Film Sales (Tons), Revenue (\$ Million),

Price (US\$/Ton) and Gross Margin (2019-2024)

Table 81. Avery Dennison Main Business

Table 82. Avery Dennison Latest Developments

Table 83. Jindal Films Basic Information, Matt Polyethylene Film Manufacturing Base,

Sales Area and Its Competitors

Table 84. Jindal Films Matt Polyethylene Film Product Portfolios and Specifications

Table 85. Jindal Films Matt Polyethylene Film Sales (Tons), Revenue (\$ Million), Price (US\$/Ton) and Gross Margin (2019-2024)

Table 86. Jindal Films Main Business

Table 87. Jindal Films Latest Developments

Table 88. Ritrama Basic Information, Matt Polyethylene Film Manufacturing Base, Sales Area and Its Competitors

Table 89. Ritrama Matt Polyethylene Film Product Portfolios and Specifications

Table 90. Ritrama Matt Polyethylene Film Sales (Tons), Revenue (\$ Million), Price (US\$/Ton) and Gross Margin (2019-2024)

Table 91. Ritrama Main Business

Table 92. Ritrama Latest Developments

Table 93. Profol Americas, Inc. Basic Information, Matt Polyethylene Film Manufacturing Base, Sales Area and Its Competitors

Table 94. Profol Americas, Inc. Matt Polyethylene Film Product Portfolios and Specifications

Table 95. Profol Americas, Inc. Matt Polyethylene Film Sales (Tons), Revenue (\$ Million), Price (US\$/Ton) and Gross Margin (2019-2024)

Table 96. Profol Americas, Inc. Main Business

Table 97. Profol Americas, Inc. Latest Developments

Table 98. Borouge Basic Information, Matt Polyethylene Film Manufacturing Base,

Sales Area and Its Competitors

Table 99. Borouge Matt Polyethylene Film Product Portfolios and Specifications

Table 100. Borouge Matt Polyethylene Film Sales (Tons), Revenue (\$ Million), Price

(US\$/Ton) and Gross Margin (2019-2024)

Table 101. Borouge Main Business

Table 102. Borouge Latest Developments



Table 103. Ball & Doggett Basic Information, Matt Polyethylene Film Manufacturing

Base, Sales Area and Its Competitors

Table 104. Ball & Doggett Matt Polyethylene Film Product Portfolios and Specifications

Table 105. Ball & Doggett Matt Polyethylene Film Sales (Tons), Revenue (\$ Million),

Price (US\$/Ton) and Gross Margin (2019-2024)

Table 106. Ball & Doggett Main Business

Table 107. Ball & Doggett Latest Developments

Table 108. PCL Basic Information, Matt Polyethylene Film Manufacturing Base, Sales

Area and Its Competitors

Table 109. PCL Matt Polyethylene Film Product Portfolios and Specifications

Table 110. PCL Matt Polyethylene Film Sales (Tons), Revenue (\$ Million), Price

(US\$/Ton) and Gross Margin (2019-2024)

Table 111. PCL Main Business

Table 112. PCL Latest Developments

Table 113. Cosmo Films Basic Information, Matt Polyethylene Film Manufacturing Base,

Sales Area and Its Competitors

Table 114. Cosmo Films Matt Polyethylene Film Product Portfolios and Specifications

Table 115. Cosmo Films Matt Polyethylene Film Sales (Tons), Revenue (\$ Million),

Price (US\$/Ton) and Gross Margin (2019-2024)

Table 116. Cosmo Films Main Business

Table 117. Cosmo Films Latest Developments

Table 118. Taghleef Industries Basic Information, Matt Polyethylene Film Manufacturing

Base, Sales Area and Its Competitors

Table 119. Taghleef Industries Matt Polyethylene Film Product Portfolios and

**Specifications** 

Table 120. Taghleef Industries Matt Polyethylene Film Sales (Tons), Revenue (\$

Million), Price (US\$/Ton) and Gross Margin (2019-2024)

Table 121. Taghleef Industries Main Business

Table 122. Taghleef Industries Latest Developments

Table 123. Transcendia Basic Information, Matt Polyethylene Film Manufacturing Base,

Sales Area and Its Competitors

Table 124. Transcendia Matt Polyethylene Film Product Portfolios and Specifications

Table 125. Transcendia Matt Polyethylene Film Sales (Tons), Revenue (\$ Million), Price

(US\$/Ton) and Gross Margin (2019-2024)

Table 126. Transcendia Main Business

Table 127. Transcendia Latest Developments

Table 128. Flex Films Basic Information, Matt Polyethylene Film Manufacturing Base,

Sales Area and Its Competitors

Table 129. Flex Films Matt Polyethylene Film Product Portfolios and Specifications



Table 130. Flex Films Matt Polyethylene Film Sales (Tons), Revenue (\$ Million), Price (US\$/Ton) and Gross Margin (2019-2024)

Table 131. Flex Films Main Business

Table 132. Flex Films Latest Developments

Table 133. Charter NEX Films Basic Information, Matt Polyethylene Film Manufacturing

Base, Sales Area and Its Competitors

Table 134. Charter NEX Films Matt Polyethylene Film Product Portfolios and Specifications

Table 135. Charter NEX Films Matt Polyethylene Film Sales (Tons), Revenue (\$

Million), Price (US\$/Ton) and Gross Margin (2019-2024)

Table 136. Charter NEX Films Main Business

Table 137. Charter NEX Films Latest Developments

Table 138. Innovia Films (CCL Industries) Basic Information, Matt Polyethylene Film

Manufacturing Base, Sales Area and Its Competitors

Table 139. Innovia Films (CCL Industries) Matt Polyethylene Film Product Portfolios and Specifications

Table 140. Innovia Films (CCL Industries) Matt Polyethylene Film Sales (Tons),

Revenue (\$ Million), Price (US\$/Ton) and Gross Margin (2019-2024)

Table 141. Innovia Films (CCL Industries) Main Business

Table 142. Innovia Films (CCL Industries) Latest Developments

Table 143. Dow Basic Information, Matt Polyethylene Film Manufacturing Base, Sales Area and Its Competitors

Table 144. Dow Matt Polyethylene Film Product Portfolios and Specifications

Table 145. Dow Matt Polyethylene Film Sales (Tons), Revenue (\$ Million), Price

(US\$/Ton) and Gross Margin (2019-2024)

Table 146. Dow Main Business

Table 147. Dow Latest Developments

Table 148. KI?ckner Pentaplast Basic Information, Matt Polyethylene Film

Manufacturing Base, Sales Area and Its Competitors

Table 149. KI?ckner Pentaplast Matt Polyethylene Film Product Portfolios and Specifications

Table 150. KI?ckner Pentaplast Matt Polyethylene Film Sales (Tons), Revenue (\$

Million), Price (US\$/Ton) and Gross Margin (2019-2024)

Table 151. KI?ckner Pentaplast Main Business

Table 152. KI?ckner Pentaplast Latest Developments

Table 153. Plasfilms Basic Information, Matt Polyethylene Film Manufacturing Base,

Sales Area and Its Competitors

Table 154. Plasfilms Matt Polyethylene Film Product Portfolios and Specifications

Table 155. Plasfilms Matt Polyethylene Film Sales (Tons), Revenue (\$ Million), Price



(US\$/Ton) and Gross Margin (2019-2024)

Table 156. Plasfilms Main Business

Table 157. Plasfilms Latest Developments

Table 158. General Films Basic Information, Matt Polyethylene Film Manufacturing

Base, Sales Area and Its Competitors

Table 159. General Films Matt Polyethylene Film Product Portfolios and Specifications

Table 160. General Films Matt Polyethylene Film Sales (Tons), Revenue (\$ Million),

Price (US\$/Ton) and Gross Margin (2019-2024)

Table 161. General Films Main Business

Table 162. General Films Latest Developments



### **List Of Figures**

#### **LIST OF FIGURES**

- Figure 1. Picture of Matt Polyethylene Film
- Figure 2. Matt Polyethylene Film Report Years Considered
- Figure 3. Research Objectives
- Figure 4. Research Methodology
- Figure 5. Research Process and Data Source
- Figure 6. Global Matt Polyethylene Film Sales Growth Rate 2019-2030 (Tons)
- Figure 7. Global Matt Polyethylene Film Revenue Growth Rate 2019-2030 (\$ Millions)
- Figure 8. Matt Polyethylene Film Sales by Region (2019, 2023 & 2030) & (\$ Millions)
- Figure 9. Product Picture of Transparent
- Figure 10. Product Picture of White
- Figure 11. Global Matt Polyethylene Film Sales Market Share by Type in 2023
- Figure 12. Global Matt Polyethylene Film Revenue Market Share by Type (2019-2024)
- Figure 13. Matt Polyethylene Film Consumed in Label
- Figure 14. Global Matt Polyethylene Film Market: Label (2019-2024) & (Tons)
- Figure 15. Matt Polyethylene Film Consumed in Printing & Publishing
- Figure 16. Global Matt Polyethylene Film Market: Printing & Publishing (2019-2024) & (Tons)
- Figure 17. Global Matt Polyethylene Film Sales Market Share by Application (2023)
- Figure 18. Global Matt Polyethylene Film Revenue Market Share by Application in 2023
- Figure 19. Matt Polyethylene Film Sales Market by Company in 2023 (Tons)
- Figure 20. Global Matt Polyethylene Film Sales Market Share by Company in 2023
- Figure 21. Matt Polyethylene Film Revenue Market by Company in 2023 (\$ Million)
- Figure 22. Global Matt Polyethylene Film Revenue Market Share by Company in 2023
- Figure 23. Global Matt Polyethylene Film Sales Market Share by Geographic Region (2019-2024)
- Figure 24. Global Matt Polyethylene Film Revenue Market Share by Geographic Region in 2023
- Figure 25. Americas Matt Polyethylene Film Sales 2019-2024 (Tons)
- Figure 26. Americas Matt Polyethylene Film Revenue 2019-2024 (\$ Millions)
- Figure 27. APAC Matt Polyethylene Film Sales 2019-2024 (Tons)
- Figure 28. APAC Matt Polyethylene Film Revenue 2019-2024 (\$ Millions)
- Figure 29. Europe Matt Polyethylene Film Sales 2019-2024 (Tons)
- Figure 30. Europe Matt Polyethylene Film Revenue 2019-2024 (\$ Millions)
- Figure 31. Middle East & Africa Matt Polyethylene Film Sales 2019-2024 (Tons)
- Figure 32. Middle East & Africa Matt Polyethylene Film Revenue 2019-2024 (\$ Millions)



- Figure 33. Americas Matt Polyethylene Film Sales Market Share by Country in 2023
- Figure 34. Americas Matt Polyethylene Film Revenue Market Share by Country in 2023
- Figure 35. Americas Matt Polyethylene Film Sales Market Share by Type (2019-2024)
- Figure 36. Americas Matt Polyethylene Film Sales Market Share by Application (2019-2024)
- Figure 37. United States Matt Polyethylene Film Revenue Growth 2019-2024 (\$ Millions)
- Figure 38. Canada Matt Polyethylene Film Revenue Growth 2019-2024 (\$ Millions)
- Figure 39. Mexico Matt Polyethylene Film Revenue Growth 2019-2024 (\$ Millions)
- Figure 40. Brazil Matt Polyethylene Film Revenue Growth 2019-2024 (\$ Millions)
- Figure 41. APAC Matt Polyethylene Film Sales Market Share by Region in 2023
- Figure 42. APAC Matt Polyethylene Film Revenue Market Share by Regions in 2023
- Figure 43. APAC Matt Polyethylene Film Sales Market Share by Type (2019-2024)
- Figure 44. APAC Matt Polyethylene Film Sales Market Share by Application (2019-2024)
- Figure 45. China Matt Polyethylene Film Revenue Growth 2019-2024 (\$ Millions)
- Figure 46. Japan Matt Polyethylene Film Revenue Growth 2019-2024 (\$ Millions)
- Figure 47. South Korea Matt Polyethylene Film Revenue Growth 2019-2024 (\$ Millions)
- Figure 48. Southeast Asia Matt Polyethylene Film Revenue Growth 2019-2024 (\$ Millions)
- Figure 49. India Matt Polyethylene Film Revenue Growth 2019-2024 (\$ Millions)
- Figure 50. Australia Matt Polyethylene Film Revenue Growth 2019-2024 (\$ Millions)
- Figure 51. China Taiwan Matt Polyethylene Film Revenue Growth 2019-2024 (\$ Millions)
- Figure 52. Europe Matt Polyethylene Film Sales Market Share by Country in 2023
- Figure 53. Europe Matt Polyethylene Film Revenue Market Share by Country in 2023
- Figure 54. Europe Matt Polyethylene Film Sales Market Share by Type (2019-2024)
- Figure 55. Europe Matt Polyethylene Film Sales Market Share by Application (2019-2024)
- Figure 56. Germany Matt Polyethylene Film Revenue Growth 2019-2024 (\$ Millions)
- Figure 57. France Matt Polyethylene Film Revenue Growth 2019-2024 (\$ Millions)
- Figure 58. UK Matt Polyethylene Film Revenue Growth 2019-2024 (\$ Millions)
- Figure 59. Italy Matt Polyethylene Film Revenue Growth 2019-2024 (\$ Millions)
- Figure 60. Russia Matt Polyethylene Film Revenue Growth 2019-2024 (\$ Millions)
- Figure 61. Middle East & Africa Matt Polyethylene Film Sales Market Share by Country in 2023
- Figure 62. Middle East & Africa Matt Polyethylene Film Revenue Market Share by Country in 2023
- Figure 63. Middle East & Africa Matt Polyethylene Film Sales Market Share by Type



(2019-2024)

Figure 64. Middle East & Africa Matt Polyethylene Film Sales Market Share by Application (2019-2024)

Figure 65. Egypt Matt Polyethylene Film Revenue Growth 2019-2024 (\$ Millions)

Figure 66. South Africa Matt Polyethylene Film Revenue Growth 2019-2024 (\$ Millions)

Figure 67. Israel Matt Polyethylene Film Revenue Growth 2019-2024 (\$ Millions)

Figure 68. Turkey Matt Polyethylene Film Revenue Growth 2019-2024 (\$ Millions)

Figure 69. GCC Country Matt Polyethylene Film Revenue Growth 2019-2024 (\$ Millions)

Figure 70. Manufacturing Cost Structure Analysis of Matt Polyethylene Film in 2023

Figure 71. Manufacturing Process Analysis of Matt Polyethylene Film

Figure 72. Industry Chain Structure of Matt Polyethylene Film

Figure 73. Channels of Distribution

Figure 74. Global Matt Polyethylene Film Sales Market Forecast by Region (2025-2030)

Figure 75. Global Matt Polyethylene Film Revenue Market Share Forecast by Region (2025-2030)

Figure 76. Global Matt Polyethylene Film Sales Market Share Forecast by Type (2025-2030)

Figure 77. Global Matt Polyethylene Film Revenue Market Share Forecast by Type (2025-2030)

Figure 78. Global Matt Polyethylene Film Sales Market Share Forecast by Application (2025-2030)

Figure 79. Global Matt Polyethylene Film Revenue Market Share Forecast by Application (2025-2030)



#### I would like to order

Product name: Global Matt Polyethylene Film Market Growth 2024-2030 Product link: <a href="https://marketpublishers.com/r/GC6E095213EFEN.html">https://marketpublishers.com/r/GC6E095213EFEN.html</a>

Price: US\$ 3,660.00 (Single User License / Electronic Delivery)

If you want to order Corporate License or Hard Copy, please, contact our Customer

Service:

info@marketpublishers.com

### **Payment**

To pay by Credit Card (Visa, MasterCard, American Express, PayPal), please, click button on product page <a href="https://marketpublishers.com/r/GC6E095213EFEN.html">https://marketpublishers.com/r/GC6E095213EFEN.html</a>

To pay by Wire Transfer, please, fill in your contact details in the form below:

First name:		
Last name:		
Email:		
Company:		
Address:		
City:		
Zip code:		
Country:		
Tel:		
Fax:		
Your message:		
	**All fields are required	
	Custumer signature	

Please, note that by ordering from marketpublishers.com you are agreeing to our Terms & Conditions at <a href="https://marketpublishers.com/docs/terms.html">https://marketpublishers.com/docs/terms.html</a>

To place an order via fax simply print this form, fill in the information below and fax the completed form to +44 20 7900 3970