

Global Matrix LED Headlight Market Growth 2023-2029

https://marketpublishers.com/r/G917B981B2A8EN.html

Date: August 2023

Pages: 103

Price: US\$ 3,660.00 (Single User License)

ID: G917B981B2A8EN

Abstracts

The report requires updating with new data and is sent in 48 hours after order is placed.

According to our (LP Info Research) latest study, the global Matrix LED Headlight market size was valued at US\$ million in 2022. With growing demand in downstream market and recovery from influence of COVID-19 and the Russia-Ukraine War, the Matrix LED Headlight is forecast to a readjusted size of US\$ million by 2029 with a CAGR of % during review period.

The research report highlights the growth potential of the global Matrix LED Headlight market. With recovery from influence of COVID-19 and the Russia-Ukraine War, Matrix LED Headlight are expected to show stable growth in the future market. However, product differentiation, reducing costs, and supply chain optimization remain crucial for the widespread adoption of Matrix LED Headlight. Market players need to invest in research and development, forge strategic partnerships, and align their offerings with evolving consumer preferences to capitalize on the immense opportunities presented by the Matrix LED Headlight market.

Key Features:

The report on Matrix LED Headlight market reflects various aspects and provide valuable insights into the industry.

Market Size and Growth: The research report provide an overview of the current size and growth of the Matrix LED Headlight market. It may include historical data, market segmentation by Type (e.g., Single Row LED, Dual Row LED), and regional breakdowns.

Market Drivers and Challenges: The report can identify and analyse the factors driving



the growth of the Matrix LED Headlight market, such as government regulations, environmental concerns, technological advancements, and changing consumer preferences. It can also highlight the challenges faced by the industry, including infrastructure limitations, range anxiety, and high upfront costs.

Competitive Landscape: The research report provides analysis of the competitive landscape within the Matrix LED Headlight market. It includes profiles of key players, their market share, strategies, and product offerings. The report can also highlight emerging players and their potential impact on the market.

Technological Developments: The research report can delve into the latest technological developments in the Matrix LED Headlight industry. This include advancements in Matrix LED Headlight technology, Matrix LED Headlight new entrants, Matrix LED Headlight new investment, and other innovations that are shaping the future of Matrix LED Headlight.

Downstream Procumbent Preference: The report can shed light on customer procumbent behaviour and adoption trends in the Matrix LED Headlight market. It includes factors influencing customer 'purchasing decisions, preferences for Matrix LED Headlight product.

Government Policies and Incentives: The research report analyse the impact of government policies and incentives on the Matrix LED Headlight market. This may include an assessment of regulatory frameworks, subsidies, tax incentives, and other measures aimed at promoting Matrix LED Headlight market. The report also evaluates the effectiveness of these policies in driving market growth.

Environmental Impact and Sustainability: The research report assess the environmental impact and sustainability aspects of the Matrix LED Headlight market.

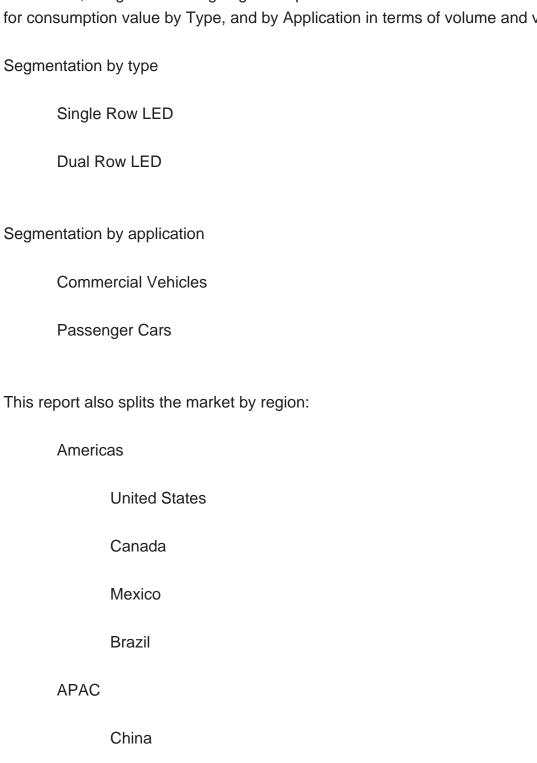
Market Forecasts and Future Outlook: Based on the analysis conducted, the research report provide market forecasts and outlook for the Matrix LED Headlight industry. This includes projections of market size, growth rates, regional trends, and predictions on technological advancements and policy developments.

Recommendations and Opportunities: The report conclude with recommendations for industry stakeholders, policymakers, and investors. It highlights potential opportunities for market players to capitalize on emerging trends, overcome challenges, and contribute to the growth and development of the Matrix LED Headlight market.



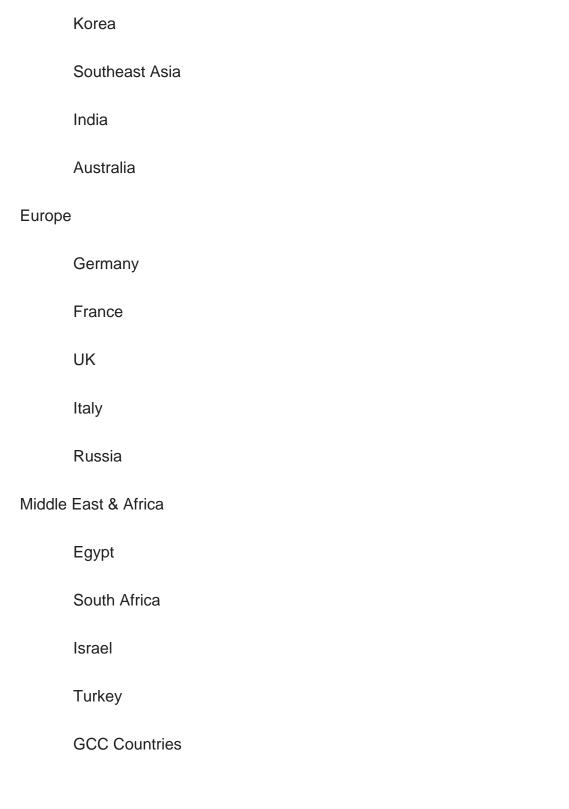
Market Segmentation:

Matrix LED Headlight market is split by Type and by Application. For the period 2018-2029, the growth among segments provides accurate calculations and forecasts for consumption value by Type, and by Application in terms of volume and value.



Japan

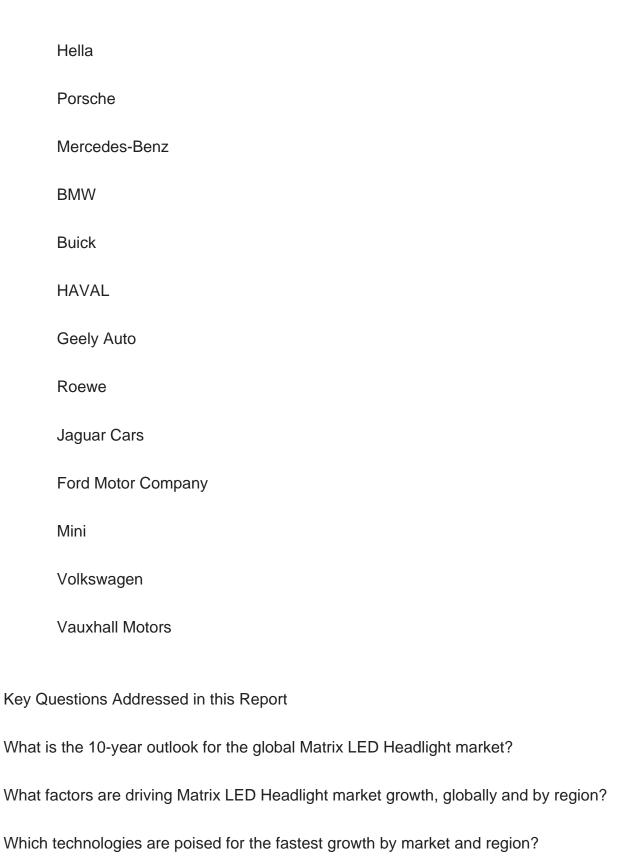




The below companies that are profiled have been selected based on inputs gathered from primary experts and analyzing the company's coverage, product portfolio, its market penetration.

Audi





How do Matrix LED Headlight market opportunities vary by end market size?

How does Matrix LED Headlight break out type, application?



What are the influences of COVID-19 and Russia-Ukraine war?



Contents

1 SCOPE OF THE REPORT

- 1.1 Market Introduction
- 1.2 Years Considered
- 1.3 Research Objectives
- 1.4 Market Research Methodology
- 1.5 Research Process and Data Source
- 1.6 Economic Indicators
- 1.7 Currency Considered
- 1.8 Market Estimation Caveats

2 EXECUTIVE SUMMARY

- 2.1 World Market Overview
 - 2.1.1 Global Matrix LED Headlight Annual Sales 2018-2029
- 2.1.2 World Current & Future Analysis for Matrix LED Headlight by Geographic Region, 2018, 2022 & 2029
- 2.1.3 World Current & Future Analysis for Matrix LED Headlight by Country/Region, 2018, 2022 & 2029
- 2.2 Matrix LED Headlight Segment by Type
 - 2.2.1 Single Row LED
 - 2.2.2 Dual Row LED
- 2.3 Matrix LED Headlight Sales by Type
 - 2.3.1 Global Matrix LED Headlight Sales Market Share by Type (2018-2023)
 - 2.3.2 Global Matrix LED Headlight Revenue and Market Share by Type (2018-2023)
 - 2.3.3 Global Matrix LED Headlight Sale Price by Type (2018-2023)
- 2.4 Matrix LED Headlight Segment by Application
 - 2.4.1 Commercial Vehicles
 - 2.4.2 Passenger Cars
- 2.5 Matrix LED Headlight Sales by Application
 - 2.5.1 Global Matrix LED Headlight Sale Market Share by Application (2018-2023)
- 2.5.2 Global Matrix LED Headlight Revenue and Market Share by Application (2018-2023)
- 2.5.3 Global Matrix LED Headlight Sale Price by Application (2018-2023)

3 GLOBAL MATRIX LED HEADLIGHT BY COMPANY



- 3.1 Global Matrix LED Headlight Breakdown Data by Company
 - 3.1.1 Global Matrix LED Headlight Annual Sales by Company (2018-2023)
 - 3.1.2 Global Matrix LED Headlight Sales Market Share by Company (2018-2023)
- 3.2 Global Matrix LED Headlight Annual Revenue by Company (2018-2023)
 - 3.2.1 Global Matrix LED Headlight Revenue by Company (2018-2023)
 - 3.2.2 Global Matrix LED Headlight Revenue Market Share by Company (2018-2023)
- 3.3 Global Matrix LED Headlight Sale Price by Company
- 3.4 Key Manufacturers Matrix LED Headlight Producing Area Distribution, Sales Area, Product Type
 - 3.4.1 Key Manufacturers Matrix LED Headlight Product Location Distribution
 - 3.4.2 Players Matrix LED Headlight Products Offered
- 3.5 Market Concentration Rate Analysis
 - 3.5.1 Competition Landscape Analysis
 - 3.5.2 Concentration Ratio (CR3, CR5 and CR10) & (2018-2023)
- 3.6 New Products and Potential Entrants
- 3.7 Mergers & Acquisitions, Expansion

4 WORLD HISTORIC REVIEW FOR MATRIX LED HEADLIGHT BY GEOGRAPHIC REGION

- 4.1 World Historic Matrix LED Headlight Market Size by Geographic Region (2018-2023)
 - 4.1.1 Global Matrix LED Headlight Annual Sales by Geographic Region (2018-2023)
- 4.1.2 Global Matrix LED Headlight Annual Revenue by Geographic Region (2018-2023)
- 4.2 World Historic Matrix LED Headlight Market Size by Country/Region (2018-2023)
 - 4.2.1 Global Matrix LED Headlight Annual Sales by Country/Region (2018-2023)
 - 4.2.2 Global Matrix LED Headlight Annual Revenue by Country/Region (2018-2023)
- 4.3 Americas Matrix LED Headlight Sales Growth
- 4.4 APAC Matrix LED Headlight Sales Growth
- 4.5 Europe Matrix LED Headlight Sales Growth
- 4.6 Middle East & Africa Matrix LED Headlight Sales Growth

5 AMERICAS

- 5.1 Americas Matrix LED Headlight Sales by Country
 - 5.1.1 Americas Matrix LED Headlight Sales by Country (2018-2023)
 - 5.1.2 Americas Matrix LED Headlight Revenue by Country (2018-2023)
- 5.2 Americas Matrix LED Headlight Sales by Type



- 5.3 Americas Matrix LED Headlight Sales by Application
- 5.4 United States
- 5.5 Canada
- 5.6 Mexico
- 5.7 Brazil

6 APAC

- 6.1 APAC Matrix LED Headlight Sales by Region
 - 6.1.1 APAC Matrix LED Headlight Sales by Region (2018-2023)
 - 6.1.2 APAC Matrix LED Headlight Revenue by Region (2018-2023)
- 6.2 APAC Matrix LED Headlight Sales by Type
- 6.3 APAC Matrix LED Headlight Sales by Application
- 6.4 China
- 6.5 Japan
- 6.6 South Korea
- 6.7 Southeast Asia
- 6.8 India
- 6.9 Australia
- 6.10 China Taiwan

7 EUROPE

- 7.1 Europe Matrix LED Headlight by Country
- 7.1.1 Europe Matrix LED Headlight Sales by Country (2018-2023)
- 7.1.2 Europe Matrix LED Headlight Revenue by Country (2018-2023)
- 7.2 Europe Matrix LED Headlight Sales by Type
- 7.3 Europe Matrix LED Headlight Sales by Application
- 7.4 Germany
- 7.5 France
- 7.6 UK
- 7.7 Italy
- 7.8 Russia

8 MIDDLE EAST & AFRICA

- 8.1 Middle East & Africa Matrix LED Headlight by Country
- 8.1.1 Middle East & Africa Matrix LED Headlight Sales by Country (2018-2023)
- 8.1.2 Middle East & Africa Matrix LED Headlight Revenue by Country (2018-2023)



- 8.2 Middle East & Africa Matrix LED Headlight Sales by Type
- 8.3 Middle East & Africa Matrix LED Headlight Sales by Application
- 8.4 Egypt
- 8.5 South Africa
- 8.6 Israel
- 8.7 Turkey
- 8.8 GCC Countries

9 MARKET DRIVERS, CHALLENGES AND TRENDS

- 9.1 Market Drivers & Growth Opportunities
- 9.2 Market Challenges & Risks
- 9.3 Industry Trends

10 MANUFACTURING COST STRUCTURE ANALYSIS

- 10.1 Raw Material and Suppliers
- 10.2 Manufacturing Cost Structure Analysis of Matrix LED Headlight
- 10.3 Manufacturing Process Analysis of Matrix LED Headlight
- 10.4 Industry Chain Structure of Matrix LED Headlight

11 MARKETING, DISTRIBUTORS AND CUSTOMER

- 11.1 Sales Channel
 - 11.1.1 Direct Channels
 - 11.1.2 Indirect Channels
- 11.2 Matrix LED Headlight Distributors
- 11.3 Matrix LED Headlight Customer

12 WORLD FORECAST REVIEW FOR MATRIX LED HEADLIGHT BY GEOGRAPHIC REGION

- 12.1 Global Matrix LED Headlight Market Size Forecast by Region
 - 12.1.1 Global Matrix LED Headlight Forecast by Region (2024-2029)
 - 12.1.2 Global Matrix LED Headlight Annual Revenue Forecast by Region (2024-2029)
- 12.2 Americas Forecast by Country
- 12.3 APAC Forecast by Region
- 12.4 Europe Forecast by Country
- 12.5 Middle East & Africa Forecast by Country



- 12.6 Global Matrix LED Headlight Forecast by Type
- 12.7 Global Matrix LED Headlight Forecast by Application

13 KEY PLAYERS ANALYSIS

- 13.1 Audi
 - 13.1.1 Audi Company Information
 - 13.1.2 Audi Matrix LED Headlight Product Portfolios and Specifications
- 13.1.3 Audi Matrix LED Headlight Sales, Revenue, Price and Gross Margin (2018-2023)
 - 13.1.4 Audi Main Business Overview
 - 13.1.5 Audi Latest Developments
- 13.2 Hella
 - 13.2.1 Hella Company Information
- 13.2.2 Hella Matrix LED Headlight Product Portfolios and Specifications
- 13.2.3 Hella Matrix LED Headlight Sales, Revenue, Price and Gross Margin (2018-2023)
 - 13.2.4 Hella Main Business Overview
 - 13.2.5 Hella Latest Developments
- 13.3 Porsche
 - 13.3.1 Porsche Company Information
 - 13.3.2 Porsche Matrix LED Headlight Product Portfolios and Specifications
- 13.3.3 Porsche Matrix LED Headlight Sales, Revenue, Price and Gross Margin (2018-2023)
 - 13.3.4 Porsche Main Business Overview
 - 13.3.5 Porsche Latest Developments
- 13.4 Mercedes-Benz
 - 13.4.1 Mercedes-Benz Company Information
 - 13.4.2 Mercedes-Benz Matrix LED Headlight Product Portfolios and Specifications
- 13.4.3 Mercedes-Benz Matrix LED Headlight Sales, Revenue, Price and Gross Margin (2018-2023)
 - 13.4.4 Mercedes-Benz Main Business Overview
 - 13.4.5 Mercedes-Benz Latest Developments
- 13.5 BMW
 - 13.5.1 BMW Company Information
 - 13.5.2 BMW Matrix LED Headlight Product Portfolios and Specifications
- 13.5.3 BMW Matrix LED Headlight Sales, Revenue, Price and Gross Margin (2018-2023)
- 13.5.4 BMW Main Business Overview



13.5.5 BMW Latest Developments

13.6 Buick

- 13.6.1 Buick Company Information
- 13.6.2 Buick Matrix LED Headlight Product Portfolios and Specifications
- 13.6.3 Buick Matrix LED Headlight Sales, Revenue, Price and Gross Margin (2018-2023)
 - 13.6.4 Buick Main Business Overview
 - 13.6.5 Buick Latest Developments
- 13.7 HAVAL
 - 13.7.1 HAVAL Company Information
 - 13.7.2 HAVAL Matrix LED Headlight Product Portfolios and Specifications
- 13.7.3 HAVAL Matrix LED Headlight Sales, Revenue, Price and Gross Margin (2018-2023)
 - 13.7.4 HAVAL Main Business Overview
 - 13.7.5 HAVAL Latest Developments

13.8 Geely Auto

- 13.8.1 Geely Auto Company Information
- 13.8.2 Geely Auto Matrix LED Headlight Product Portfolios and Specifications
- 13.8.3 Geely Auto Matrix LED Headlight Sales, Revenue, Price and Gross Margin (2018-2023)
 - 13.8.4 Geely Auto Main Business Overview
 - 13.8.5 Geely Auto Latest Developments

13.9 Roewe

- 13.9.1 Roewe Company Information
- 13.9.2 Roewe Matrix LED Headlight Product Portfolios and Specifications
- 13.9.3 Roewe Matrix LED Headlight Sales, Revenue, Price and Gross Margin (2018-2023)
 - 13.9.4 Roewe Main Business Overview
 - 13.9.5 Roewe Latest Developments
- 13.10 Jaguar Cars
 - 13.10.1 Jaguar Cars Company Information
 - 13.10.2 Jaguar Cars Matrix LED Headlight Product Portfolios and Specifications
- 13.10.3 Jaguar Cars Matrix LED Headlight Sales, Revenue, Price and Gross Margin (2018-2023)
 - 13.10.4 Jaguar Cars Main Business Overview
 - 13.10.5 Jaguar Cars Latest Developments
- 13.11 Ford Motor Company
- 13.11.1 Ford Motor Company Company Information
- 13.11.2 Ford Motor Company Matrix LED Headlight Product Portfolios and



Specifications

- 13.11.3 Ford Motor Company Matrix LED Headlight Sales, Revenue, Price and Gross Margin (2018-2023)
 - 13.11.4 Ford Motor Company Main Business Overview
 - 13.11.5 Ford Motor Company Latest Developments
- 13.12 Mini
 - 13.12.1 Mini Company Information
 - 13.12.2 Mini Matrix LED Headlight Product Portfolios and Specifications
- 13.12.3 Mini Matrix LED Headlight Sales, Revenue, Price and Gross Margin (2018-2023)
 - 13.12.4 Mini Main Business Overview
 - 13.12.5 Mini Latest Developments
- 13.13 Volkswagen
 - 13.13.1 Volkswagen Company Information
 - 13.13.2 Volkswagen Matrix LED Headlight Product Portfolios and Specifications
- 13.13.3 Volkswagen Matrix LED Headlight Sales, Revenue, Price and Gross Margin (2018-2023)
 - 13.13.4 Volkswagen Main Business Overview
 - 13.13.5 Volkswagen Latest Developments
- 13.14 Vauxhall Motors
 - 13.14.1 Vauxhall Motors Company Information
 - 13.14.2 Vauxhall Motors Matrix LED Headlight Product Portfolios and Specifications
- 13.14.3 Vauxhall Motors Matrix LED Headlight Sales, Revenue, Price and Gross Margin (2018-2023)
 - 13.14.4 Vauxhall Motors Main Business Overview
 - 13.14.5 Vauxhall Motors Latest Developments

14 RESEARCH FINDINGS AND CONCLUSION



List Of Tables

LIST OF TABLES

- Table 1. Matrix LED Headlight Annual Sales CAGR by Geographic Region (2018, 2022 & 2029) & (\$ millions)
- Table 2. Matrix LED Headlight Annual Sales CAGR by Country/Region (2018, 2022 & 2029) & (\$ millions)
- Table 3. Major Players of Single Row LED
- Table 4. Major Players of Dual Row LED
- Table 5. Global Matrix LED Headlight Sales by Type (2018-2023) & (K Units)
- Table 6. Global Matrix LED Headlight Sales Market Share by Type (2018-2023)
- Table 7. Global Matrix LED Headlight Revenue by Type (2018-2023) & (\$ million)
- Table 8. Global Matrix LED Headlight Revenue Market Share by Type (2018-2023)
- Table 9. Global Matrix LED Headlight Sale Price by Type (2018-2023) & (US\$/Unit)
- Table 10. Global Matrix LED Headlight Sales by Application (2018-2023) & (K Units)
- Table 11. Global Matrix LED Headlight Sales Market Share by Application (2018-2023)
- Table 12. Global Matrix LED Headlight Revenue by Application (2018-2023)
- Table 13. Global Matrix LED Headlight Revenue Market Share by Application (2018-2023)
- Table 14. Global Matrix LED Headlight Sale Price by Application (2018-2023) & (US\$/Unit)
- Table 15. Global Matrix LED Headlight Sales by Company (2018-2023) & (K Units)
- Table 16. Global Matrix LED Headlight Sales Market Share by Company (2018-2023)
- Table 17. Global Matrix LED Headlight Revenue by Company (2018-2023) (\$ Millions)
- Table 18. Global Matrix LED Headlight Revenue Market Share by Company (2018-2023)
- Table 19. Global Matrix LED Headlight Sale Price by Company (2018-2023) & (US\$/Unit)
- Table 20. Key Manufacturers Matrix LED Headlight Producing Area Distribution and Sales Area
- Table 21. Players Matrix LED Headlight Products Offered
- Table 22. Matrix LED Headlight Concentration Ratio (CR3, CR5 and CR10) & (2018-2023)
- Table 23. New Products and Potential Entrants
- Table 24. Mergers & Acquisitions, Expansion
- Table 25. Global Matrix LED Headlight Sales by Geographic Region (2018-2023) & (K Units)
- Table 26. Global Matrix LED Headlight Sales Market Share Geographic Region



(2018-2023)

- Table 27. Global Matrix LED Headlight Revenue by Geographic Region (2018-2023) & (\$ millions)
- Table 28. Global Matrix LED Headlight Revenue Market Share by Geographic Region (2018-2023)
- Table 29. Global Matrix LED Headlight Sales by Country/Region (2018-2023) & (K Units)
- Table 30. Global Matrix LED Headlight Sales Market Share by Country/Region (2018-2023)
- Table 31. Global Matrix LED Headlight Revenue by Country/Region (2018-2023) & (\$ millions)
- Table 32. Global Matrix LED Headlight Revenue Market Share by Country/Region (2018-2023)
- Table 33. Americas Matrix LED Headlight Sales by Country (2018-2023) & (K Units)
- Table 34. Americas Matrix LED Headlight Sales Market Share by Country (2018-2023)
- Table 35. Americas Matrix LED Headlight Revenue by Country (2018-2023) & (\$ Millions)
- Table 36. Americas Matrix LED Headlight Revenue Market Share by Country (2018-2023)
- Table 37. Americas Matrix LED Headlight Sales by Type (2018-2023) & (K Units)
- Table 38. Americas Matrix LED Headlight Sales by Application (2018-2023) & (K Units)
- Table 39. APAC Matrix LED Headlight Sales by Region (2018-2023) & (K Units)
- Table 40. APAC Matrix LED Headlight Sales Market Share by Region (2018-2023)
- Table 41. APAC Matrix LED Headlight Revenue by Region (2018-2023) & (\$ Millions)
- Table 42. APAC Matrix LED Headlight Revenue Market Share by Region (2018-2023)
- Table 43. APAC Matrix LED Headlight Sales by Type (2018-2023) & (K Units)
- Table 44. APAC Matrix LED Headlight Sales by Application (2018-2023) & (K Units)
- Table 45. Europe Matrix LED Headlight Sales by Country (2018-2023) & (K Units)
- Table 46. Europe Matrix LED Headlight Sales Market Share by Country (2018-2023)
- Table 47. Europe Matrix LED Headlight Revenue by Country (2018-2023) & (\$ Millions)
- Table 48. Europe Matrix LED Headlight Revenue Market Share by Country (2018-2023)
- Table 49. Europe Matrix LED Headlight Sales by Type (2018-2023) & (K Units)
- Table 50. Europe Matrix LED Headlight Sales by Application (2018-2023) & (K Units)
- Table 51. Middle East & Africa Matrix LED Headlight Sales by Country (2018-2023) & (K Units)
- Table 52. Middle East & Africa Matrix LED Headlight Sales Market Share by Country (2018-2023)
- Table 53. Middle East & Africa Matrix LED Headlight Revenue by Country (2018-2023) & (\$ Millions)



- Table 54. Middle East & Africa Matrix LED Headlight Revenue Market Share by Country (2018-2023)
- Table 55. Middle East & Africa Matrix LED Headlight Sales by Type (2018-2023) & (K Units)
- Table 56. Middle East & Africa Matrix LED Headlight Sales by Application (2018-2023) & (K Units)
- Table 57. Key Market Drivers & Growth Opportunities of Matrix LED Headlight
- Table 58. Key Market Challenges & Risks of Matrix LED Headlight
- Table 59. Key Industry Trends of Matrix LED Headlight
- Table 60. Matrix LED Headlight Raw Material
- Table 61. Key Suppliers of Raw Materials
- Table 62. Matrix LED Headlight Distributors List
- Table 63. Matrix LED Headlight Customer List
- Table 64. Global Matrix LED Headlight Sales Forecast by Region (2024-2029) & (K Units)
- Table 65. Global Matrix LED Headlight Revenue Forecast by Region (2024-2029) & (\$ millions)
- Table 66. Americas Matrix LED Headlight Sales Forecast by Country (2024-2029) & (K Units)
- Table 67. Americas Matrix LED Headlight Revenue Forecast by Country (2024-2029) & (\$ millions)
- Table 68. APAC Matrix LED Headlight Sales Forecast by Region (2024-2029) & (K Units)
- Table 69. APAC Matrix LED Headlight Revenue Forecast by Region (2024-2029) & (\$ millions)
- Table 70. Europe Matrix LED Headlight Sales Forecast by Country (2024-2029) & (K Units)
- Table 71. Europe Matrix LED Headlight Revenue Forecast by Country (2024-2029) & (\$ millions)
- Table 72. Middle East & Africa Matrix LED Headlight Sales Forecast by Country (2024-2029) & (K Units)
- Table 73. Middle East & Africa Matrix LED Headlight Revenue Forecast by Country (2024-2029) & (\$ millions)
- Table 74. Global Matrix LED Headlight Sales Forecast by Type (2024-2029) & (K Units)
- Table 75. Global Matrix LED Headlight Revenue Forecast by Type (2024-2029) & (\$ Millions)
- Table 76. Global Matrix LED Headlight Sales Forecast by Application (2024-2029) & (K Units)
- Table 77. Global Matrix LED Headlight Revenue Forecast by Application (2024-2029) &



(\$ Millions)

Table 78. Audi Basic Information, Matrix LED Headlight Manufacturing Base, Sales Area and Its Competitors

Table 79. Audi Matrix LED Headlight Product Portfolios and Specifications

Table 80. Audi Matrix LED Headlight Sales (K Units), Revenue (\$ Million), Price (US\$/Unit) and Gross Margin (2018-2023)

Table 81. Audi Main Business

Table 82. Audi Latest Developments

Table 83. Hella Basic Information, Matrix LED Headlight Manufacturing Base, Sales Area and Its Competitors

Table 84. Hella Matrix LED Headlight Product Portfolios and Specifications

Table 85. Hella Matrix LED Headlight Sales (K Units), Revenue (\$ Million), Price (US\$/Unit) and Gross Margin (2018-2023)

Table 86. Hella Main Business

Table 87. Hella Latest Developments

Table 88. Porsche Basic Information, Matrix LED Headlight Manufacturing Base, Sales Area and Its Competitors

Table 89. Porsche Matrix LED Headlight Product Portfolios and Specifications

Table 90. Porsche Matrix LED Headlight Sales (K Units), Revenue (\$ Million), Price (US\$/Unit) and Gross Margin (2018-2023)

Table 91. Porsche Main Business

Table 92. Porsche Latest Developments

Table 93. Mercedes-Benz Basic Information, Matrix LED Headlight Manufacturing Base, Sales Area and Its Competitors

Table 94. Mercedes-Benz Matrix LED Headlight Product Portfolios and Specifications

Table 95. Mercedes-Benz Matrix LED Headlight Sales (K Units), Revenue (\$ Million),

Price (US\$/Unit) and Gross Margin (2018-2023)

Table 96. Mercedes-Benz Main Business

Table 97. Mercedes-Benz Latest Developments

Table 98. BMW Basic Information, Matrix LED Headlight Manufacturing Base, Sales Area and Its Competitors

Table 99. BMW Matrix LED Headlight Product Portfolios and Specifications

Table 100. BMW Matrix LED Headlight Sales (K Units), Revenue (\$ Million), Price (US\$/Unit) and Gross Margin (2018-2023)

Table 101. BMW Main Business

Table 102. BMW Latest Developments

Table 103. Buick Basic Information, Matrix LED Headlight Manufacturing Base, Sales Area and Its Competitors

Table 104. Buick Matrix LED Headlight Product Portfolios and Specifications



Table 105. Buick Matrix LED Headlight Sales (K Units), Revenue (\$ Million), Price (US\$/Unit) and Gross Margin (2018-2023)

Table 106. Buick Main Business

Table 107. Buick Latest Developments

Table 108. HAVAL Basic Information, Matrix LED Headlight Manufacturing Base, Sales Area and Its Competitors

Table 109. HAVAL Matrix LED Headlight Product Portfolios and Specifications

Table 110. HAVAL Matrix LED Headlight Sales (K Units), Revenue (\$ Million), Price (US\$/Unit) and Gross Margin (2018-2023)

Table 111. HAVAL Main Business

Table 112. HAVAL Latest Developments

Table 113. Geely Auto Basic Information, Matrix LED Headlight Manufacturing Base,

Sales Area and Its Competitors

Table 114. Geely Auto Matrix LED Headlight Product Portfolios and Specifications

Table 115. Geely Auto Matrix LED Headlight Sales (K Units), Revenue (\$ Million), Price (US\$/Unit) and Gross Margin (2018-2023)

Table 116. Geely Auto Main Business

Table 117. Geely Auto Latest Developments

Table 118. Roewe Basic Information, Matrix LED Headlight Manufacturing Base, Sales Area and Its Competitors

Table 119. Roewe Matrix LED Headlight Product Portfolios and Specifications

Table 120. Roewe Matrix LED Headlight Sales (K Units), Revenue (\$ Million), Price (US\$/Unit) and Gross Margin (2018-2023)

Table 121. Roewe Main Business

Table 122. Roewe Latest Developments

Table 123. Jaguar Cars Basic Information, Matrix LED Headlight Manufacturing Base,

Sales Area and Its Competitors

Table 124. Jaguar Cars Matrix LED Headlight Product Portfolios and Specifications

Table 125. Jaguar Cars Matrix LED Headlight Sales (K Units), Revenue (\$ Million),

Price (US\$/Unit) and Gross Margin (2018-2023)

Table 126. Jaguar Cars Main Business

Table 127. Jaguar Cars Latest Developments

Table 128. Ford Motor Company Basic Information, Matrix LED Headlight

Manufacturing Base, Sales Area and Its Competitors

Table 129. Ford Motor Company Matrix LED Headlight Product Portfolios and Specifications

Table 130. Ford Motor Company Matrix LED Headlight Sales (K Units), Revenue (\$ Million), Price (US\$/Unit) and Gross Margin (2018-2023)

Table 131. Ford Motor Company Main Business



Table 132. Ford Motor Company Latest Developments

Table 133. Mini Basic Information, Matrix LED Headlight Manufacturing Base, Sales Area and Its Competitors

Table 134. Mini Matrix LED Headlight Product Portfolios and Specifications

Table 135. Mini Matrix LED Headlight Sales (K Units), Revenue (\$ Million), Price

(US\$/Unit) and Gross Margin (2018-2023)

Table 136. Mini Main Business

Table 137. Mini Latest Developments

Table 138. Volkswagen Basic Information, Matrix LED Headlight Manufacturing Base,

Sales Area and Its Competitors

Table 139. Volkswagen Matrix LED Headlight Product Portfolios and Specifications

Table 140. Volkswagen Matrix LED Headlight Sales (K Units), Revenue (\$ Million),

Price (US\$/Unit) and Gross Margin (2018-2023)

Table 141. Volkswagen Main Business

Table 142. Volkswagen Latest Developments

Table 143. Vauxhall Motors Basic Information, Matrix LED Headlight Manufacturing

Base, Sales Area and Its Competitors

Table 144. Vauxhall Motors Matrix LED Headlight Product Portfolios and Specifications

Table 145. Vauxhall Motors Matrix LED Headlight Sales (K Units), Revenue (\$ Million),

Price (US\$/Unit) and Gross Margin (2018-2023)

Table 146. Vauxhall Motors Main Business

Table 147. Vauxhall Motors Latest Developments



List Of Figures

LIST OF FIGURES

- Figure 1. Picture of Matrix LED Headlight
- Figure 2. Matrix LED Headlight Report Years Considered
- Figure 3. Research Objectives
- Figure 4. Research Methodology
- Figure 5. Research Process and Data Source
- Figure 6. Global Matrix LED Headlight Sales Growth Rate 2018-2029 (K Units)
- Figure 7. Global Matrix LED Headlight Revenue Growth Rate 2018-2029 (\$ Millions)
- Figure 8. Matrix LED Headlight Sales by Region (2018, 2022 & 2029) & (\$ Millions)
- Figure 9. Product Picture of Single Row LED
- Figure 10. Product Picture of Dual Row LED
- Figure 11. Global Matrix LED Headlight Sales Market Share by Type in 2022
- Figure 12. Global Matrix LED Headlight Revenue Market Share by Type (2018-2023)
- Figure 13. Matrix LED Headlight Consumed in Commercial Vehicles
- Figure 14. Global Matrix LED Headlight Market: Commercial Vehicles (2018-2023) & (K Units)
- Figure 15. Matrix LED Headlight Consumed in Passenger Cars
- Figure 16. Global Matrix LED Headlight Market: Passenger Cars (2018-2023) & (K Units)
- Figure 17. Global Matrix LED Headlight Sales Market Share by Application (2022)
- Figure 18. Global Matrix LED Headlight Revenue Market Share by Application in 2022
- Figure 19. Matrix LED Headlight Sales Market by Company in 2022 (K Units)
- Figure 20. Global Matrix LED Headlight Sales Market Share by Company in 2022
- Figure 21. Matrix LED Headlight Revenue Market by Company in 2022 (\$ Million)
- Figure 22. Global Matrix LED Headlight Revenue Market Share by Company in 2022
- Figure 23. Global Matrix LED Headlight Sales Market Share by Geographic Region (2018-2023)
- Figure 24. Global Matrix LED Headlight Revenue Market Share by Geographic Region in 2022
- Figure 25. Americas Matrix LED Headlight Sales 2018-2023 (K Units)
- Figure 26. Americas Matrix LED Headlight Revenue 2018-2023 (\$ Millions)
- Figure 27. APAC Matrix LED Headlight Sales 2018-2023 (K Units)
- Figure 28. APAC Matrix LED Headlight Revenue 2018-2023 (\$ Millions)
- Figure 29. Europe Matrix LED Headlight Sales 2018-2023 (K Units)
- Figure 30. Europe Matrix LED Headlight Revenue 2018-2023 (\$ Millions)
- Figure 31. Middle East & Africa Matrix LED Headlight Sales 2018-2023 (K Units)



- Figure 32. Middle East & Africa Matrix LED Headlight Revenue 2018-2023 (\$ Millions)
- Figure 33. Americas Matrix LED Headlight Sales Market Share by Country in 2022
- Figure 34. Americas Matrix LED Headlight Revenue Market Share by Country in 2022
- Figure 35. Americas Matrix LED Headlight Sales Market Share by Type (2018-2023)
- Figure 36. Americas Matrix LED Headlight Sales Market Share by Application (2018-2023)
- Figure 37. United States Matrix LED Headlight Revenue Growth 2018-2023 (\$ Millions)
- Figure 38. Canada Matrix LED Headlight Revenue Growth 2018-2023 (\$ Millions)
- Figure 39. Mexico Matrix LED Headlight Revenue Growth 2018-2023 (\$ Millions)
- Figure 40. Brazil Matrix LED Headlight Revenue Growth 2018-2023 (\$ Millions)
- Figure 41. APAC Matrix LED Headlight Sales Market Share by Region in 2022
- Figure 42. APAC Matrix LED Headlight Revenue Market Share by Regions in 2022
- Figure 43. APAC Matrix LED Headlight Sales Market Share by Type (2018-2023)
- Figure 44. APAC Matrix LED Headlight Sales Market Share by Application (2018-2023)
- Figure 45. China Matrix LED Headlight Revenue Growth 2018-2023 (\$ Millions)
- Figure 46. Japan Matrix LED Headlight Revenue Growth 2018-2023 (\$ Millions)
- Figure 47. South Korea Matrix LED Headlight Revenue Growth 2018-2023 (\$ Millions)
- Figure 48. Southeast Asia Matrix LED Headlight Revenue Growth 2018-2023 (\$ Millions)
- Figure 49. India Matrix LED Headlight Revenue Growth 2018-2023 (\$ Millions)
- Figure 50. Australia Matrix LED Headlight Revenue Growth 2018-2023 (\$ Millions)
- Figure 51. China Taiwan Matrix LED Headlight Revenue Growth 2018-2023 (\$ Millions)
- Figure 52. Europe Matrix LED Headlight Sales Market Share by Country in 2022
- Figure 53. Europe Matrix LED Headlight Revenue Market Share by Country in 2022
- Figure 54. Europe Matrix LED Headlight Sales Market Share by Type (2018-2023)
- Figure 55. Europe Matrix LED Headlight Sales Market Share by Application (2018-2023)
- Figure 56. Germany Matrix LED Headlight Revenue Growth 2018-2023 (\$ Millions)
- Figure 57. France Matrix LED Headlight Revenue Growth 2018-2023 (\$ Millions)
- Figure 58. UK Matrix LED Headlight Revenue Growth 2018-2023 (\$ Millions)
- Figure 59. Italy Matrix LED Headlight Revenue Growth 2018-2023 (\$ Millions)
- Figure 60. Russia Matrix LED Headlight Revenue Growth 2018-2023 (\$ Millions)
- Figure 61. Middle East & Africa Matrix LED Headlight Sales Market Share by Country in 2022
- Figure 62. Middle East & Africa Matrix LED Headlight Revenue Market Share by Country in 2022
- Figure 63. Middle East & Africa Matrix LED Headlight Sales Market Share by Type (2018-2023)
- Figure 64. Middle East & Africa Matrix LED Headlight Sales Market Share by



Application (2018-2023)

Figure 65. Egypt Matrix LED Headlight Revenue Growth 2018-2023 (\$ Millions)

Figure 66. South Africa Matrix LED Headlight Revenue Growth 2018-2023 (\$ Millions)

Figure 67. Israel Matrix LED Headlight Revenue Growth 2018-2023 (\$ Millions)

Figure 68. Turkey Matrix LED Headlight Revenue Growth 2018-2023 (\$ Millions)

Figure 69. GCC Country Matrix LED Headlight Revenue Growth 2018-2023 (\$ Millions)

Figure 70. Manufacturing Cost Structure Analysis of Matrix LED Headlight in 2022

Figure 71. Manufacturing Process Analysis of Matrix LED Headlight

Figure 72. Industry Chain Structure of Matrix LED Headlight

Figure 73. Channels of Distribution

Figure 74. Global Matrix LED Headlight Sales Market Forecast by Region (2024-2029)

Figure 75. Global Matrix LED Headlight Revenue Market Share Forecast by Region (2024-2029)

Figure 76. Global Matrix LED Headlight Sales Market Share Forecast by Type (2024-2029)

Figure 77. Global Matrix LED Headlight Revenue Market Share Forecast by Type (2024-2029)

Figure 78. Global Matrix LED Headlight Sales Market Share Forecast by Application (2024-2029)

Figure 79. Global Matrix LED Headlight Revenue Market Share Forecast by Application (2024-2029)



I would like to order

Product name: Global Matrix LED Headlight Market Growth 2023-2029
Product link: https://marketpublishers.com/r/G917B981B2A8EN.html

Price: US\$ 3,660.00 (Single User License / Electronic Delivery)

If you want to order Corporate License or Hard Copy, please, contact our Customer

Service:

info@marketpublishers.com

Payment

To pay by Credit Card (Visa, MasterCard, American Express, PayPal), please, click button on product page https://marketpublishers.com/r/G917B981B2A8EN.html

To pay by Wire Transfer, please, fill in your contact details in the form below:

First name:	
Last name:	
Email:	
Company:	
Address:	
City:	
Zip code:	
Country:	
Tel:	
Fax:	
Your message:	
	**All fields are required
	Custumer signature

Please, note that by ordering from marketpublishers.com you are agreeing to our Terms & Conditions at https://marketpublishers.com/docs/terms.html

To place an order via fax simply print this form, fill in the information below and fax the completed form to +44 20 7900 3970