

Global Mastoid Non-Slip Balloon Market Growth 2023-2029

https://marketpublishers.com/r/G036C9657261EN.html

Date: October 2023

Pages: 90

Price: US\$ 3,660.00 (Single User License)

ID: G036C9657261EN

Abstracts

The report requires updating with new data and is sent in 48 hours after order is placed.

According to our LPI (LP Information) latest study, the global Mastoid Non-Slip Balloon market size was valued at US\$ million in 2022. With growing demand in downstream market, the Mastoid Non-Slip Balloon is forecast to a readjusted size of US\$ million by 2029 with a CAGR of % during review period.

The research report highlights the growth potential of the global Mastoid Non-Slip Balloon market. Mastoid Non-Slip Balloon are expected to show stable growth in the future market. However, product differentiation, reducing costs, and supply chain optimization remain crucial for the widespread adoption of Mastoid Non-Slip Balloon. Market players need to invest in research and development, forge strategic partnerships, and align their offerings with evolving consumer preferences to capitalize on the immense opportunities presented by the Mastoid Non-Slip Balloon market.

Key Features:

The report on Mastoid Non-Slip Balloon market reflects various aspects and provide valuable insights into the industry.

Market Size and Growth: The research report provide an overview of the current size and growth of the Mastoid Non-Slip Balloon market. It may include historical data, market segmentation by Type (e.g., Adaptive Type, Semi-Compliant Type), and regional breakdowns.

Market Drivers and Challenges: The report can identify and analyse the factors driving



the growth of the Mastoid Non-Slip Balloon market, such as government regulations, environmental concerns, technological advancements, and changing consumer preferences. It can also highlight the challenges faced by the industry, including infrastructure limitations, range anxiety, and high upfront costs.

Competitive Landscape: The research report provides analysis of the competitive landscape within the Mastoid Non-Slip Balloon market. It includes profiles of key players, their market share, strategies, and product offerings. The report can also highlight emerging players and their potential impact on the market.

Technological Developments: The research report can delve into the latest technological developments in the Mastoid Non-Slip Balloon industry. This include advancements in Mastoid Non-Slip Balloon technology, Mastoid Non-Slip Balloon new entrants, Mastoid Non-Slip Balloon new investment, and other innovations that are shaping the future of Mastoid Non-Slip Balloon.

Downstream Procumbent Preference: The report can shed light on customer procumbent behaviour and adoption trends in the Mastoid Non-Slip Balloon market. It includes factors influencing customer 'purchasing decisions, preferences for Mastoid Non-Slip Balloon product.

Government Policies and Incentives: The research report analyse the impact of government policies and incentives on the Mastoid Non-Slip Balloon market. This may include an assessment of regulatory frameworks, subsidies, tax incentives, and other measures aimed at promoting Mastoid Non-Slip Balloon market. The report also evaluates the effectiveness of these policies in driving market growth.

Environmental Impact and Sustainability: The research report assess the environmental impact and sustainability aspects of the Mastoid Non-Slip Balloon market.

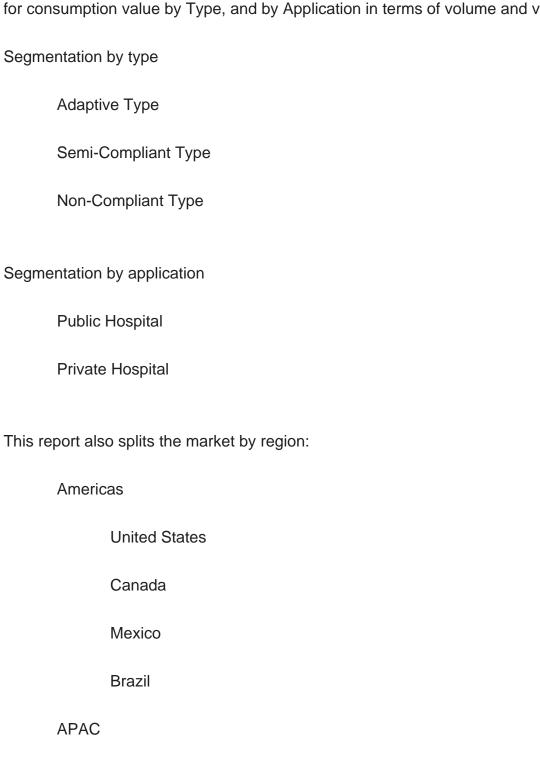
Market Forecasts and Future Outlook: Based on the analysis conducted, the research report provide market forecasts and outlook for the Mastoid Non-Slip Balloon industry. This includes projections of market size, growth rates, regional trends, and predictions on technological advancements and policy developments.

Recommendations and Opportunities: The report conclude with recommendations for industry stakeholders, policymakers, and investors. It highlights potential opportunities for market players to capitalize on emerging trends, overcome challenges, and contribute to the growth and development of the Mastoid Non-Slip Balloon market.



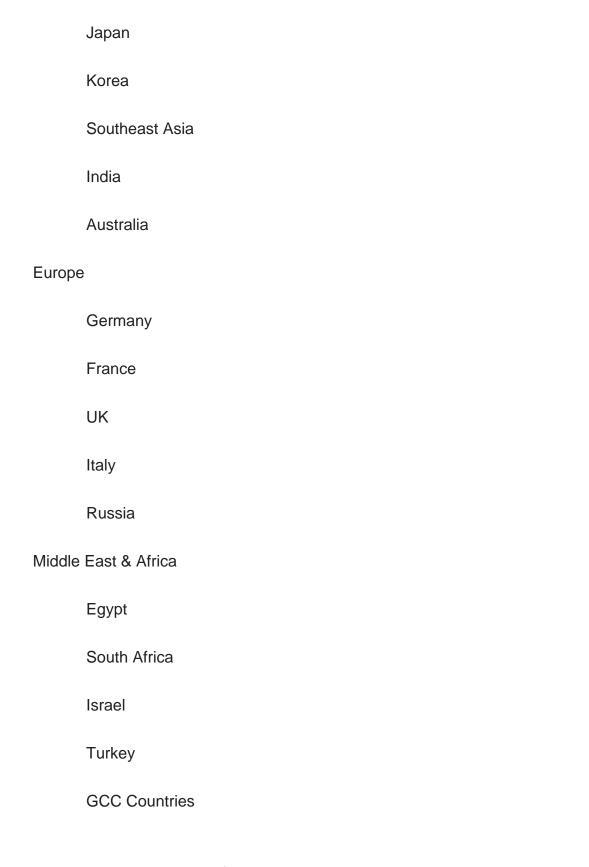
Market Segmentation:

Mastoid Non-Slip Balloon market is split by Type and by Application. For the period 2018-2029, the growth among segments provides accurate calculations and forecasts for consumption value by Type, and by Application in terms of volume and value.



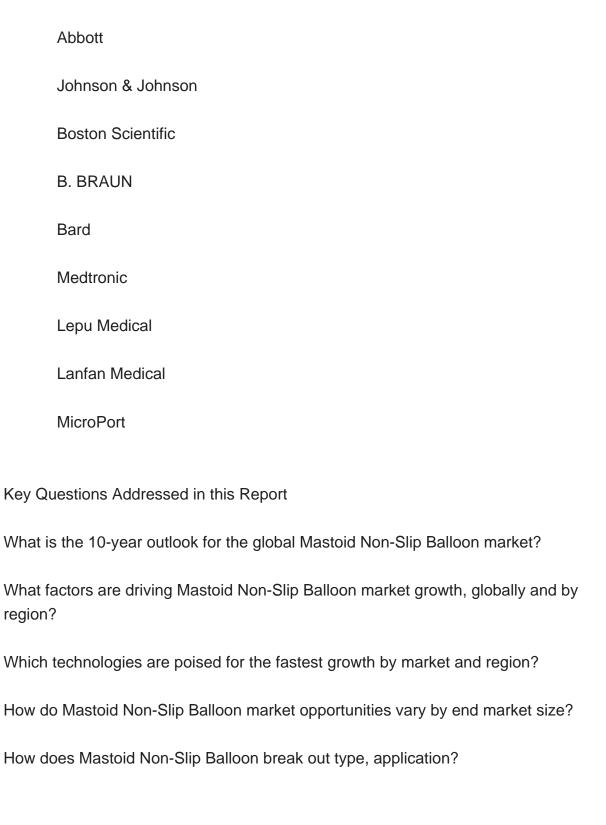
China





The below companies that are profiled have been selected based on inputs gathered from primary experts and analyzing the company's coverage, product portfolio, its market penetration.







Contents

1 SCOPE OF THE REPORT

- 1.1 Market Introduction
- 1.2 Years Considered
- 1.3 Research Objectives
- 1.4 Market Research Methodology
- 1.5 Research Process and Data Source
- 1.6 Economic Indicators
- 1.7 Currency Considered
- 1.8 Market Estimation Caveats

2 EXECUTIVE SUMMARY

- 2.1 World Market Overview
 - 2.1.1 Global Mastoid Non-Slip Balloon Annual Sales 2018-2029
- 2.1.2 World Current & Future Analysis for Mastoid Non-Slip Balloon by Geographic Region, 2018, 2022 & 2029
- 2.1.3 World Current & Future Analysis for Mastoid Non-Slip Balloon by Country/Region, 2018, 2022 & 2029
- 2.2 Mastoid Non-Slip Balloon Segment by Type
 - 2.2.1 Adaptive Type
 - 2.2.2 Semi-Compliant Type
 - 2.2.3 Non-Compliant Type
- 2.3 Mastoid Non-Slip Balloon Sales by Type
 - 2.3.1 Global Mastoid Non-Slip Balloon Sales Market Share by Type (2018-2023)
- 2.3.2 Global Mastoid Non-Slip Balloon Revenue and Market Share by Type (2018-2023)
 - 2.3.3 Global Mastoid Non-Slip Balloon Sale Price by Type (2018-2023)
- 2.4 Mastoid Non-Slip Balloon Segment by Application
 - 2.4.1 Public Hospital
 - 2.4.2 Private Hospital
- 2.5 Mastoid Non-Slip Balloon Sales by Application
 - 2.5.1 Global Mastoid Non-Slip Balloon Sale Market Share by Application (2018-2023)
- 2.5.2 Global Mastoid Non-Slip Balloon Revenue and Market Share by Application (2018-2023)
- 2.5.3 Global Mastoid Non-Slip Balloon Sale Price by Application (2018-2023)



3 GLOBAL MASTOID NON-SLIP BALLOON BY COMPANY

- 3.1 Global Mastoid Non-Slip Balloon Breakdown Data by Company
 - 3.1.1 Global Mastoid Non-Slip Balloon Annual Sales by Company (2018-2023)
 - 3.1.2 Global Mastoid Non-Slip Balloon Sales Market Share by Company (2018-2023)
- 3.2 Global Mastoid Non-Slip Balloon Annual Revenue by Company (2018-2023)
 - 3.2.1 Global Mastoid Non-Slip Balloon Revenue by Company (2018-2023)
- 3.2.2 Global Mastoid Non-Slip Balloon Revenue Market Share by Company (2018-2023)
- 3.3 Global Mastoid Non-Slip Balloon Sale Price by Company
- 3.4 Key Manufacturers Mastoid Non-Slip Balloon Producing Area Distribution, Sales Area, Product Type
 - 3.4.1 Key Manufacturers Mastoid Non-Slip Balloon Product Location Distribution
 - 3.4.2 Players Mastoid Non-Slip Balloon Products Offered
- 3.5 Market Concentration Rate Analysis
 - 3.5.1 Competition Landscape Analysis
 - 3.5.2 Concentration Ratio (CR3, CR5 and CR10) & (2018-2023)
- 3.6 New Products and Potential Entrants
- 3.7 Mergers & Acquisitions, Expansion

4 WORLD HISTORIC REVIEW FOR MASTOID NON-SLIP BALLOON BY GEOGRAPHIC REGION

- 4.1 World Historic Mastoid Non-Slip Balloon Market Size by Geographic Region (2018-2023)
- 4.1.1 Global Mastoid Non-Slip Balloon Annual Sales by Geographic Region (2018-2023)
- 4.1.2 Global Mastoid Non-Slip Balloon Annual Revenue by Geographic Region (2018-2023)
- 4.2 World Historic Mastoid Non-Slip Balloon Market Size by Country/Region (2018-2023)
 - 4.2.1 Global Mastoid Non-Slip Balloon Annual Sales by Country/Region (2018-2023)
- 4.2.2 Global Mastoid Non-Slip Balloon Annual Revenue by Country/Region (2018-2023)
- 4.3 Americas Mastoid Non-Slip Balloon Sales Growth
- 4.4 APAC Mastoid Non-Slip Balloon Sales Growth
- 4.5 Europe Mastoid Non-Slip Balloon Sales Growth
- 4.6 Middle East & Africa Mastoid Non-Slip Balloon Sales Growth



5 AMERICAS

- 5.1 Americas Mastoid Non-Slip Balloon Sales by Country
 - 5.1.1 Americas Mastoid Non-Slip Balloon Sales by Country (2018-2023)
 - 5.1.2 Americas Mastoid Non-Slip Balloon Revenue by Country (2018-2023)
- 5.2 Americas Mastoid Non-Slip Balloon Sales by Type
- 5.3 Americas Mastoid Non-Slip Balloon Sales by Application
- 5.4 United States
- 5.5 Canada
- 5.6 Mexico
- 5.7 Brazil

6 APAC

- 6.1 APAC Mastoid Non-Slip Balloon Sales by Region
 - 6.1.1 APAC Mastoid Non-Slip Balloon Sales by Region (2018-2023)
 - 6.1.2 APAC Mastoid Non-Slip Balloon Revenue by Region (2018-2023)
- 6.2 APAC Mastoid Non-Slip Balloon Sales by Type
- 6.3 APAC Mastoid Non-Slip Balloon Sales by Application
- 6.4 China
- 6.5 Japan
- 6.6 South Korea
- 6.7 Southeast Asia
- 6.8 India
- 6.9 Australia
- 6.10 China Taiwan

7 EUROPE

- 7.1 Europe Mastoid Non-Slip Balloon by Country
 - 7.1.1 Europe Mastoid Non-Slip Balloon Sales by Country (2018-2023)
- 7.1.2 Europe Mastoid Non-Slip Balloon Revenue by Country (2018-2023)
- 7.2 Europe Mastoid Non-Slip Balloon Sales by Type
- 7.3 Europe Mastoid Non-Slip Balloon Sales by Application
- 7.4 Germany
- 7.5 France
- 7.6 UK
- 7.7 Italy
- 7.8 Russia



8 MIDDLE EAST & AFRICA

- 8.1 Middle East & Africa Mastoid Non-Slip Balloon by Country
 - 8.1.1 Middle East & Africa Mastoid Non-Slip Balloon Sales by Country (2018-2023)
 - 8.1.2 Middle East & Africa Mastoid Non-Slip Balloon Revenue by Country (2018-2023)
- 8.2 Middle East & Africa Mastoid Non-Slip Balloon Sales by Type
- 8.3 Middle East & Africa Mastoid Non-Slip Balloon Sales by Application
- 8.4 Egypt
- 8.5 South Africa
- 8.6 Israel
- 8.7 Turkey
- 8.8 GCC Countries

9 MARKET DRIVERS, CHALLENGES AND TRENDS

- 9.1 Market Drivers & Growth Opportunities
- 9.2 Market Challenges & Risks
- 9.3 Industry Trends

10 MANUFACTURING COST STRUCTURE ANALYSIS

- 10.1 Raw Material and Suppliers
- 10.2 Manufacturing Cost Structure Analysis of Mastoid Non-Slip Balloon
- 10.3 Manufacturing Process Analysis of Mastoid Non-Slip Balloon
- 10.4 Industry Chain Structure of Mastoid Non-Slip Balloon

11 MARKETING, DISTRIBUTORS AND CUSTOMER

- 11.1 Sales Channel
 - 11.1.1 Direct Channels
 - 11.1.2 Indirect Channels
- 11.2 Mastoid Non-Slip Balloon Distributors
- 11.3 Mastoid Non-Slip Balloon Customer

12 WORLD FORECAST REVIEW FOR MASTOID NON-SLIP BALLOON BY GEOGRAPHIC REGION

12.1 Global Mastoid Non-Slip Balloon Market Size Forecast by Region



- 12.1.1 Global Mastoid Non-Slip Balloon Forecast by Region (2024-2029)
- 12.1.2 Global Mastoid Non-Slip Balloon Annual Revenue Forecast by Region (2024-2029)
- 12.2 Americas Forecast by Country
- 12.3 APAC Forecast by Region
- 12.4 Europe Forecast by Country
- 12.5 Middle East & Africa Forecast by Country
- 12.6 Global Mastoid Non-Slip Balloon Forecast by Type
- 12.7 Global Mastoid Non-Slip Balloon Forecast by Application

13 KEY PLAYERS ANALYSIS

- 13.1 Abbott
 - 13.1.1 Abbott Company Information
 - 13.1.2 Abbott Mastoid Non-Slip Balloon Product Portfolios and Specifications
- 13.1.3 Abbott Mastoid Non-Slip Balloon Sales, Revenue, Price and Gross Margin (2018-2023)
 - 13.1.4 Abbott Main Business Overview
 - 13.1.5 Abbott Latest Developments
- 13.2 Johnson & Johnson
 - 13.2.1 Johnson & Johnson Company Information
- 13.2.2 Johnson & Johnson Mastoid Non-Slip Balloon Product Portfolios and Specifications
- 13.2.3 Johnson & Johnson Mastoid Non-Slip Balloon Sales, Revenue, Price and Gross Margin (2018-2023)
 - 13.2.4 Johnson & Johnson Main Business Overview
 - 13.2.5 Johnson & Johnson Latest Developments
- 13.3 Boston Scientific
 - 13.3.1 Boston Scientific Company Information
- 13.3.2 Boston Scientific Mastoid Non-Slip Balloon Product Portfolios and

Specifications

- 13.3.3 Boston Scientific Mastoid Non-Slip Balloon Sales, Revenue, Price and Gross Margin (2018-2023)
 - 13.3.4 Boston Scientific Main Business Overview
 - 13.3.5 Boston Scientific Latest Developments
- 13.4 B. BRAUN
- 13.4.1 B. BRAUN Company Information
- 13.4.2 B. BRAUN Mastoid Non-Slip Balloon Product Portfolios and Specifications
- 13.4.3 B. BRAUN Mastoid Non-Slip Balloon Sales, Revenue, Price and Gross Margin



(2018-2023)

- 13.4.4 B. BRAUN Main Business Overview
- 13.4.5 B. BRAUN Latest Developments

13.5 Bard

- 13.5.1 Bard Company Information
- 13.5.2 Bard Mastoid Non-Slip Balloon Product Portfolios and Specifications
- 13.5.3 Bard Mastoid Non-Slip Balloon Sales, Revenue, Price and Gross Margin (2018-2023)
 - 13.5.4 Bard Main Business Overview
 - 13.5.5 Bard Latest Developments
- 13.6 Medtronic
 - 13.6.1 Medtronic Company Information
- 13.6.2 Medtronic Mastoid Non-Slip Balloon Product Portfolios and Specifications
- 13.6.3 Medtronic Mastoid Non-Slip Balloon Sales, Revenue, Price and Gross Margin (2018-2023)
 - 13.6.4 Medtronic Main Business Overview
 - 13.6.5 Medtronic Latest Developments
- 13.7 Lepu Medical
 - 13.7.1 Lepu Medical Company Information
 - 13.7.2 Lepu Medical Mastoid Non-Slip Balloon Product Portfolios and Specifications
- 13.7.3 Lepu Medical Mastoid Non-Slip Balloon Sales, Revenue, Price and Gross Margin (2018-2023)
 - 13.7.4 Lepu Medical Main Business Overview
 - 13.7.5 Lepu Medical Latest Developments
- 13.8 Lanfan Medical
 - 13.8.1 Lanfan Medical Company Information
 - 13.8.2 Lanfan Medical Mastoid Non-Slip Balloon Product Portfolios and Specifications
- 13.8.3 Lanfan Medical Mastoid Non-Slip Balloon Sales, Revenue, Price and Gross Margin (2018-2023)
 - 13.8.4 Lanfan Medical Main Business Overview
 - 13.8.5 Lanfan Medical Latest Developments
- 13.9 MicroPort
 - 13.9.1 MicroPort Company Information
 - 13.9.2 MicroPort Mastoid Non-Slip Balloon Product Portfolios and Specifications
- 13.9.3 MicroPort Mastoid Non-Slip Balloon Sales, Revenue, Price and Gross Margin (2018-2023)
 - 13.9.4 MicroPort Main Business Overview
 - 13.9.5 MicroPort Latest Developments



14 RESEARCH FINDINGS AND CONCLUSION



List Of Tables

LIST OF TABLES

- Table 1. Mastoid Non-Slip Balloon Annual Sales CAGR by Geographic Region (2018, 2022 & 2029) & (\$ millions)
- Table 2. Mastoid Non-Slip Balloon Annual Sales CAGR by Country/Region (2018, 2022 & 2029) & (\$ millions)
- Table 3. Major Players of Adaptive Type
- Table 4. Major Players of Semi-Compliant Type
- Table 5. Major Players of Non-Compliant Type
- Table 6. Global Mastoid Non-Slip Balloon Sales by Type (2018-2023) & (K Units)
- Table 7. Global Mastoid Non-Slip Balloon Sales Market Share by Type (2018-2023)
- Table 8. Global Mastoid Non-Slip Balloon Revenue by Type (2018-2023) & (\$ million)
- Table 9. Global Mastoid Non-Slip Balloon Revenue Market Share by Type (2018-2023)
- Table 10. Global Mastoid Non-Slip Balloon Sale Price by Type (2018-2023) & (US\$/Unit)
- Table 11. Global Mastoid Non-Slip Balloon Sales by Application (2018-2023) & (K Units)
- Table 12. Global Mastoid Non-Slip Balloon Sales Market Share by Application (2018-2023)
- Table 13. Global Mastoid Non-Slip Balloon Revenue by Application (2018-2023)
- Table 14. Global Mastoid Non-Slip Balloon Revenue Market Share by Application (2018-2023)
- Table 15. Global Mastoid Non-Slip Balloon Sale Price by Application (2018-2023) & (US\$/Unit)
- Table 16. Global Mastoid Non-Slip Balloon Sales by Company (2018-2023) & (K Units)
- Table 17. Global Mastoid Non-Slip Balloon Sales Market Share by Company (2018-2023)
- Table 18. Global Mastoid Non-Slip Balloon Revenue by Company (2018-2023) (\$ Millions)
- Table 19. Global Mastoid Non-Slip Balloon Revenue Market Share by Company (2018-2023)
- Table 20. Global Mastoid Non-Slip Balloon Sale Price by Company (2018-2023) & (US\$/Unit)
- Table 21. Key Manufacturers Mastoid Non-Slip Balloon Producing Area Distribution and Sales Area
- Table 22. Players Mastoid Non-Slip Balloon Products Offered
- Table 23. Mastoid Non-Slip Balloon Concentration Ratio (CR3, CR5 and CR10) & (2018-2023)



- Table 24. New Products and Potential Entrants
- Table 25. Mergers & Acquisitions, Expansion
- Table 26. Global Mastoid Non-Slip Balloon Sales by Geographic Region (2018-2023) & (K Units)
- Table 27. Global Mastoid Non-Slip Balloon Sales Market Share Geographic Region (2018-2023)
- Table 28. Global Mastoid Non-Slip Balloon Revenue by Geographic Region (2018-2023) & (\$ millions)
- Table 29. Global Mastoid Non-Slip Balloon Revenue Market Share by Geographic Region (2018-2023)
- Table 30. Global Mastoid Non-Slip Balloon Sales by Country/Region (2018-2023) & (K Units)
- Table 31. Global Mastoid Non-Slip Balloon Sales Market Share by Country/Region (2018-2023)
- Table 32. Global Mastoid Non-Slip Balloon Revenue by Country/Region (2018-2023) & (\$ millions)
- Table 33. Global Mastoid Non-Slip Balloon Revenue Market Share by Country/Region (2018-2023)
- Table 34. Americas Mastoid Non-Slip Balloon Sales by Country (2018-2023) & (K Units)
- Table 35. Americas Mastoid Non-Slip Balloon Sales Market Share by Country (2018-2023)
- Table 36. Americas Mastoid Non-Slip Balloon Revenue by Country (2018-2023) & (\$ Millions)
- Table 37. Americas Mastoid Non-Slip Balloon Revenue Market Share by Country (2018-2023)
- Table 38. Americas Mastoid Non-Slip Balloon Sales by Type (2018-2023) & (K Units)
- Table 39. Americas Mastoid Non-Slip Balloon Sales by Application (2018-2023) & (K Units)
- Table 40. APAC Mastoid Non-Slip Balloon Sales by Region (2018-2023) & (K Units)
- Table 41. APAC Mastoid Non-Slip Balloon Sales Market Share by Region (2018-2023)
- Table 42. APAC Mastoid Non-Slip Balloon Revenue by Region (2018-2023) & (\$ Millions)
- Table 43. APAC Mastoid Non-Slip Balloon Revenue Market Share by Region (2018-2023)
- Table 44. APAC Mastoid Non-Slip Balloon Sales by Type (2018-2023) & (K Units)
- Table 45. APAC Mastoid Non-Slip Balloon Sales by Application (2018-2023) & (K Units)
- Table 46. Europe Mastoid Non-Slip Balloon Sales by Country (2018-2023) & (K Units)
- Table 47. Europe Mastoid Non-Slip Balloon Sales Market Share by Country (2018-2023)



- Table 48. Europe Mastoid Non-Slip Balloon Revenue by Country (2018-2023) & (\$ Millions)
- Table 49. Europe Mastoid Non-Slip Balloon Revenue Market Share by Country (2018-2023)
- Table 50. Europe Mastoid Non-Slip Balloon Sales by Type (2018-2023) & (K Units)
- Table 51. Europe Mastoid Non-Slip Balloon Sales by Application (2018-2023) & (K Units)
- Table 52. Middle East & Africa Mastoid Non-Slip Balloon Sales by Country (2018-2023) & (K Units)
- Table 53. Middle East & Africa Mastoid Non-Slip Balloon Sales Market Share by Country (2018-2023)
- Table 54. Middle East & Africa Mastoid Non-Slip Balloon Revenue by Country (2018-2023) & (\$ Millions)
- Table 55. Middle East & Africa Mastoid Non-Slip Balloon Revenue Market Share by Country (2018-2023)
- Table 56. Middle East & Africa Mastoid Non-Slip Balloon Sales by Type (2018-2023) & (K Units)
- Table 57. Middle East & Africa Mastoid Non-Slip Balloon Sales by Application (2018-2023) & (K Units)
- Table 58. Key Market Drivers & Growth Opportunities of Mastoid Non-Slip Balloon
- Table 59. Key Market Challenges & Risks of Mastoid Non-Slip Balloon
- Table 60. Key Industry Trends of Mastoid Non-Slip Balloon
- Table 61. Mastoid Non-Slip Balloon Raw Material
- Table 62. Key Suppliers of Raw Materials
- Table 63. Mastoid Non-Slip Balloon Distributors List
- Table 64. Mastoid Non-Slip Balloon Customer List
- Table 65. Global Mastoid Non-Slip Balloon Sales Forecast by Region (2024-2029) & (K Units)
- Table 66. Global Mastoid Non-Slip Balloon Revenue Forecast by Region (2024-2029) & (\$ millions)
- Table 67. Americas Mastoid Non-Slip Balloon Sales Forecast by Country (2024-2029) & (K Units)
- Table 68. Americas Mastoid Non-Slip Balloon Revenue Forecast by Country (2024-2029) & (\$ millions)
- Table 69. APAC Mastoid Non-Slip Balloon Sales Forecast by Region (2024-2029) & (K Units)
- Table 70. APAC Mastoid Non-Slip Balloon Revenue Forecast by Region (2024-2029) & (\$ millions)
- Table 71. Europe Mastoid Non-Slip Balloon Sales Forecast by Country (2024-2029) &



(K Units)

Table 72. Europe Mastoid Non-Slip Balloon Revenue Forecast by Country (2024-2029) & (\$ millions)

Table 73. Middle East & Africa Mastoid Non-Slip Balloon Sales Forecast by Country (2024-2029) & (K Units)

Table 74. Middle East & Africa Mastoid Non-Slip Balloon Revenue Forecast by Country (2024-2029) & (\$ millions)

Table 75. Global Mastoid Non-Slip Balloon Sales Forecast by Type (2024-2029) & (K Units)

Table 76. Global Mastoid Non-Slip Balloon Revenue Forecast by Type (2024-2029) & (\$ Millions)

Table 77. Global Mastoid Non-Slip Balloon Sales Forecast by Application (2024-2029) & (K Units)

Table 78. Global Mastoid Non-Slip Balloon Revenue Forecast by Application (2024-2029) & (\$ Millions)

Table 79. Abbott Basic Information, Mastoid Non-Slip Balloon Manufacturing Base, Sales Area and Its Competitors

Table 80. Abbott Mastoid Non-Slip Balloon Product Portfolios and Specifications

Table 81. Abbott Mastoid Non-Slip Balloon Sales (K Units), Revenue (\$ Million), Price (US\$/Unit) and Gross Margin (2018-2023)

Table 82. Abbott Main Business

Table 83. Abbott Latest Developments

Table 84. Johnson & Johnson Basic Information, Mastoid Non-Slip Balloon Manufacturing Base, Sales Area and Its Competitors

Table 85. Johnson & Johnson Mastoid Non-Slip Balloon Product Portfolios and Specifications

Table 86. Johnson & Johnson Mastoid Non-Slip Balloon Sales (K Units), Revenue (\$ Million), Price (US\$/Unit) and Gross Margin (2018-2023)

Table 87. Johnson & Johnson Main Business

Table 88. Johnson & Johnson Latest Developments

Table 89. Boston Scientific Basic Information, Mastoid Non-Slip Balloon Manufacturing Base, Sales Area and Its Competitors

Table 90. Boston Scientific Mastoid Non-Slip Balloon Product Portfolios and Specifications

Table 91. Boston Scientific Mastoid Non-Slip Balloon Sales (K Units), Revenue (\$ Million), Price (US\$/Unit) and Gross Margin (2018-2023)

Table 92. Boston Scientific Main Business

Table 93. Boston Scientific Latest Developments

Table 94. B. BRAUN Basic Information, Mastoid Non-Slip Balloon Manufacturing Base,



Sales Area and Its Competitors

Table 95. B. BRAUN Mastoid Non-Slip Balloon Product Portfolios and Specifications

Table 96. B. BRAUN Mastoid Non-Slip Balloon Sales (K Units), Revenue (\$ Million),

Price (US\$/Unit) and Gross Margin (2018-2023)

Table 97. B. BRAUN Main Business

Table 98. B. BRAUN Latest Developments

Table 99. Bard Basic Information, Mastoid Non-Slip Balloon Manufacturing Base, Sales

Area and Its Competitors

Table 100. Bard Mastoid Non-Slip Balloon Product Portfolios and Specifications

Table 101. Bard Mastoid Non-Slip Balloon Sales (K Units), Revenue (\$ Million), Price

(US\$/Unit) and Gross Margin (2018-2023)

Table 102. Bard Main Business

Table 103. Bard Latest Developments

Table 104. Medtronic Basic Information, Mastoid Non-Slip Balloon Manufacturing Base,

Sales Area and Its Competitors

Table 105. Medtronic Mastoid Non-Slip Balloon Product Portfolios and Specifications

Table 106. Medtronic Mastoid Non-Slip Balloon Sales (K Units), Revenue (\$ Million),

Price (US\$/Unit) and Gross Margin (2018-2023)

Table 107. Medtronic Main Business

Table 108. Medtronic Latest Developments

Table 109. Lepu Medical Basic Information, Mastoid Non-Slip Balloon Manufacturing

Base, Sales Area and Its Competitors

Table 110. Lepu Medical Mastoid Non-Slip Balloon Product Portfolios and

Specifications

Table 111. Lepu Medical Mastoid Non-Slip Balloon Sales (K Units), Revenue (\$ Million),

Price (US\$/Unit) and Gross Margin (2018-2023)

Table 112. Lepu Medical Main Business

Table 113. Lepu Medical Latest Developments

Table 114. Lanfan Medical Basic Information, Mastoid Non-Slip Balloon Manufacturing

Base, Sales Area and Its Competitors

Table 115. Lanfan Medical Mastoid Non-Slip Balloon Product Portfolios and

Specifications

Table 116. Lanfan Medical Mastoid Non-Slip Balloon Sales (K Units), Revenue (\$

Million), Price (US\$/Unit) and Gross Margin (2018-2023)

Table 117. Lanfan Medical Main Business

Table 118. Lanfan Medical Latest Developments

Table 119. MicroPort Basic Information, Mastoid Non-Slip Balloon Manufacturing Base,

Sales Area and Its Competitors

Table 120. MicroPort Mastoid Non-Slip Balloon Product Portfolios and Specifications



Table 121. MicroPort Mastoid Non-Slip Balloon Sales (K Units), Revenue (\$ Million), Price (US\$/Unit) and Gross Margin (2018-2023)

Table 122. MicroPort Main Business

Table 123. MicroPort Latest Developments



List Of Figures

LIST OF FIGURES

- Figure 1. Picture of Mastoid Non-Slip Balloon
- Figure 2. Mastoid Non-Slip Balloon Report Years Considered
- Figure 3. Research Objectives
- Figure 4. Research Methodology
- Figure 5. Research Process and Data Source
- Figure 6. Global Mastoid Non-Slip Balloon Sales Growth Rate 2018-2029 (K Units)
- Figure 7. Global Mastoid Non-Slip Balloon Revenue Growth Rate 2018-2029 (\$ Millions)
- Figure 8. Mastoid Non-Slip Balloon Sales by Region (2018, 2022 & 2029) & (\$ Millions)
- Figure 9. Product Picture of Adaptive Type
- Figure 10. Product Picture of Semi-Compliant Type
- Figure 11. Product Picture of Non-Compliant Type
- Figure 12. Global Mastoid Non-Slip Balloon Sales Market Share by Type in 2022
- Figure 13. Global Mastoid Non-Slip Balloon Revenue Market Share by Type (2018-2023)
- Figure 14. Mastoid Non-Slip Balloon Consumed in Public Hospital
- Figure 15. Global Mastoid Non-Slip Balloon Market: Public Hospital (2018-2023) & (K Units)
- Figure 16. Mastoid Non-Slip Balloon Consumed in Private Hospital
- Figure 17. Global Mastoid Non-Slip Balloon Market: Private Hospital (2018-2023) & (K Units)
- Figure 18. Global Mastoid Non-Slip Balloon Sales Market Share by Application (2022)
- Figure 19. Global Mastoid Non-Slip Balloon Revenue Market Share by Application in 2022
- Figure 20. Mastoid Non-Slip Balloon Sales Market by Company in 2022 (K Units)
- Figure 21. Global Mastoid Non-Slip Balloon Sales Market Share by Company in 2022
- Figure 22. Mastoid Non-Slip Balloon Revenue Market by Company in 2022 (\$ Million)
- Figure 23. Global Mastoid Non-Slip Balloon Revenue Market Share by Company in 2022
- Figure 24. Global Mastoid Non-Slip Balloon Sales Market Share by Geographic Region (2018-2023)
- Figure 25. Global Mastoid Non-Slip Balloon Revenue Market Share by Geographic Region in 2022
- Figure 26. Americas Mastoid Non-Slip Balloon Sales 2018-2023 (K Units)
- Figure 27. Americas Mastoid Non-Slip Balloon Revenue 2018-2023 (\$ Millions)
- Figure 28. APAC Mastoid Non-Slip Balloon Sales 2018-2023 (K Units)



- Figure 29. APAC Mastoid Non-Slip Balloon Revenue 2018-2023 (\$ Millions)
- Figure 30. Europe Mastoid Non-Slip Balloon Sales 2018-2023 (K Units)
- Figure 31. Europe Mastoid Non-Slip Balloon Revenue 2018-2023 (\$ Millions)
- Figure 32. Middle East & Africa Mastoid Non-Slip Balloon Sales 2018-2023 (K Units)
- Figure 33. Middle East & Africa Mastoid Non-Slip Balloon Revenue 2018-2023 (\$ Millions)
- Figure 34. Americas Mastoid Non-Slip Balloon Sales Market Share by Country in 2022
- Figure 35. Americas Mastoid Non-Slip Balloon Revenue Market Share by Country in 2022
- Figure 36. Americas Mastoid Non-Slip Balloon Sales Market Share by Type (2018-2023)
- Figure 37. Americas Mastoid Non-Slip Balloon Sales Market Share by Application (2018-2023)
- Figure 38. United States Mastoid Non-Slip Balloon Revenue Growth 2018-2023 (\$ Millions)
- Figure 39. Canada Mastoid Non-Slip Balloon Revenue Growth 2018-2023 (\$ Millions)
- Figure 40. Mexico Mastoid Non-Slip Balloon Revenue Growth 2018-2023 (\$ Millions)
- Figure 41. Brazil Mastoid Non-Slip Balloon Revenue Growth 2018-2023 (\$ Millions)
- Figure 42. APAC Mastoid Non-Slip Balloon Sales Market Share by Region in 2022
- Figure 43. APAC Mastoid Non-Slip Balloon Revenue Market Share by Regions in 2022
- Figure 44. APAC Mastoid Non-Slip Balloon Sales Market Share by Type (2018-2023)
- Figure 45. APAC Mastoid Non-Slip Balloon Sales Market Share by Application (2018-2023)
- Figure 46. China Mastoid Non-Slip Balloon Revenue Growth 2018-2023 (\$ Millions)
- Figure 47. Japan Mastoid Non-Slip Balloon Revenue Growth 2018-2023 (\$ Millions)
- Figure 48. South Korea Mastoid Non-Slip Balloon Revenue Growth 2018-2023 (\$ Millions)
- Figure 49. Southeast Asia Mastoid Non-Slip Balloon Revenue Growth 2018-2023 (\$ Millions)
- Figure 50. India Mastoid Non-Slip Balloon Revenue Growth 2018-2023 (\$ Millions)
- Figure 51. Australia Mastoid Non-Slip Balloon Revenue Growth 2018-2023 (\$ Millions)
- Figure 52. China Taiwan Mastoid Non-Slip Balloon Revenue Growth 2018-2023 (\$ Millions)
- Figure 53. Europe Mastoid Non-Slip Balloon Sales Market Share by Country in 2022
- Figure 54. Europe Mastoid Non-Slip Balloon Revenue Market Share by Country in 2022
- Figure 55. Europe Mastoid Non-Slip Balloon Sales Market Share by Type (2018-2023)
- Figure 56. Europe Mastoid Non-Slip Balloon Sales Market Share by Application (2018-2023)
- Figure 57. Germany Mastoid Non-Slip Balloon Revenue Growth 2018-2023 (\$ Millions)



- Figure 58. France Mastoid Non-Slip Balloon Revenue Growth 2018-2023 (\$ Millions)
- Figure 59. UK Mastoid Non-Slip Balloon Revenue Growth 2018-2023 (\$ Millions)
- Figure 60. Italy Mastoid Non-Slip Balloon Revenue Growth 2018-2023 (\$ Millions)
- Figure 61. Russia Mastoid Non-Slip Balloon Revenue Growth 2018-2023 (\$ Millions)
- Figure 62. Middle East & Africa Mastoid Non-Slip Balloon Sales Market Share by Country in 2022
- Figure 63. Middle East & Africa Mastoid Non-Slip Balloon Revenue Market Share by Country in 2022
- Figure 64. Middle East & Africa Mastoid Non-Slip Balloon Sales Market Share by Type (2018-2023)
- Figure 65. Middle East & Africa Mastoid Non-Slip Balloon Sales Market Share by Application (2018-2023)
- Figure 66. Egypt Mastoid Non-Slip Balloon Revenue Growth 2018-2023 (\$ Millions)
- Figure 67. South Africa Mastoid Non-Slip Balloon Revenue Growth 2018-2023 (\$ Millions)
- Figure 68. Israel Mastoid Non-Slip Balloon Revenue Growth 2018-2023 (\$ Millions)
- Figure 69. Turkey Mastoid Non-Slip Balloon Revenue Growth 2018-2023 (\$ Millions)
- Figure 70. GCC Country Mastoid Non-Slip Balloon Revenue Growth 2018-2023 (\$ Millions)
- Figure 71. Manufacturing Cost Structure Analysis of Mastoid Non-Slip Balloon in 2022
- Figure 72. Manufacturing Process Analysis of Mastoid Non-Slip Balloon
- Figure 73. Industry Chain Structure of Mastoid Non-Slip Balloon
- Figure 74. Channels of Distribution
- Figure 75. Global Mastoid Non-Slip Balloon Sales Market Forecast by Region (2024-2029)
- Figure 76. Global Mastoid Non-Slip Balloon Revenue Market Share Forecast by Region (2024-2029)
- Figure 77. Global Mastoid Non-Slip Balloon Sales Market Share Forecast by Type (2024-2029)
- Figure 78. Global Mastoid Non-Slip Balloon Revenue Market Share Forecast by Type (2024-2029)
- Figure 79. Global Mastoid Non-Slip Balloon Sales Market Share Forecast by Application (2024-2029)
- Figure 80. Global Mastoid Non-Slip Balloon Revenue Market Share Forecast by Application (2024-2029)



I would like to order

Product name: Global Mastoid Non-Slip Balloon Market Growth 2023-2029

Product link: https://marketpublishers.com/r/G036C9657261EN.html

Price: US\$ 3,660.00 (Single User License / Electronic Delivery)

If you want to order Corporate License or Hard Copy, please, contact our Customer

Service:

info@marketpublishers.com

Payment

To pay by Credit Card (Visa, MasterCard, American Express, PayPal), please, click button on product page https://marketpublishers.com/r/G036C9657261EN.html

To pay by Wire Transfer, please, fill in your contact details in the form below:

First name:		
Last name:		
Email:		
Company:		
Address:		
City:		
Zip code:		
Country:		
Tel:		
Fax:		
Your message:		
	**All fields are required	
	Custumer signature	

Please, note that by ordering from marketpublishers.com you are agreeing to our Terms & Conditions at https://marketpublishers.com/docs/terms.html

To place an order via fax simply print this form, fill in the information below and fax the completed form to +44 20 7900 3970