

Global Mass Loaded Vinyl Sound Barriers Market Growth 2023-2029

https://marketpublishers.com/r/G351A6C64D99EN.html

Date: October 2023

Pages: 121

Price: US\$ 3,660.00 (Single User License)

ID: G351A6C64D99EN

Abstracts

The report requires updating with new data and is sent in 48 hours after order is placed.

According to our LPI (LP Information) latest study, the global Mass Loaded Vinyl Sound Barriers market size was valued at US\$ million in 2022. With growing demand in downstream market, the Mass Loaded Vinyl Sound Barriers is forecast to a readjusted size of US\$ million by 2029 with a CAGR of % during review period.

The research report highlights the growth potential of the global Mass Loaded Vinyl Sound Barriers market. Mass Loaded Vinyl Sound Barriers are expected to show stable growth in the future market. However, product differentiation, reducing costs, and supply chain optimization remain crucial for the widespread adoption of Mass Loaded Vinyl Sound Barriers. Market players need to invest in research and development, forge strategic partnerships, and align their offerings with evolving consumer preferences to capitalize on the immense opportunities presented by the Mass Loaded Vinyl Sound Barriers market.

Mass Loaded Vinyl Sound Barrier is a limp, high-density barrier that can be used to reduce noise through walls, from air ducts, or around pipes.

Key Features:

The report on Mass Loaded Vinyl Sound Barriers market reflects various aspects and provide valuable insights into the industry.

Market Size and Growth: The research report provide an overview of the current size and growth of the Mass Loaded Vinyl Sound Barriers market. It may include historical



data, market segmentation by Type (e.g., 1/16 Inches, 1/8 Inches), and regional breakdowns.

Market Drivers and Challenges: The report can identify and analyse the factors driving the growth of the Mass Loaded Vinyl Sound Barriers market, such as government regulations, environmental concerns, technological advancements, and changing consumer preferences. It can also highlight the challenges faced by the industry, including infrastructure limitations, range anxiety, and high upfront costs.

Competitive Landscape: The research report provides analysis of the competitive landscape within the Mass Loaded Vinyl Sound Barriers market. It includes profiles of key players, their market share, strategies, and product offerings. The report can also highlight emerging players and their potential impact on the market.

Technological Developments: The research report can delve into the latest technological developments in the Mass Loaded Vinyl Sound Barriers industry. This include advancements in Mass Loaded Vinyl Sound Barriers technology, Mass Loaded Vinyl Sound Barriers new investment, and other innovations that are shaping the future of Mass Loaded Vinyl Sound Barriers.

Downstream Procumbent Preference: The report can shed light on customer procumbent behaviour and adoption trends in the Mass Loaded Vinyl Sound Barriers market. It includes factors influencing customer ' purchasing decisions, preferences for Mass Loaded Vinyl Sound Barriers product.

Government Policies and Incentives: The research report analyse the impact of government policies and incentives on the Mass Loaded Vinyl Sound Barriers market. This may include an assessment of regulatory frameworks, subsidies, tax incentives, and other measures aimed at promoting Mass Loaded Vinyl Sound Barriers market. The report also evaluates the effectiveness of these policies in driving market growth.

Environmental Impact and Sustainability: The research report assess the environmental impact and sustainability aspects of the Mass Loaded Vinyl Sound Barriers market.

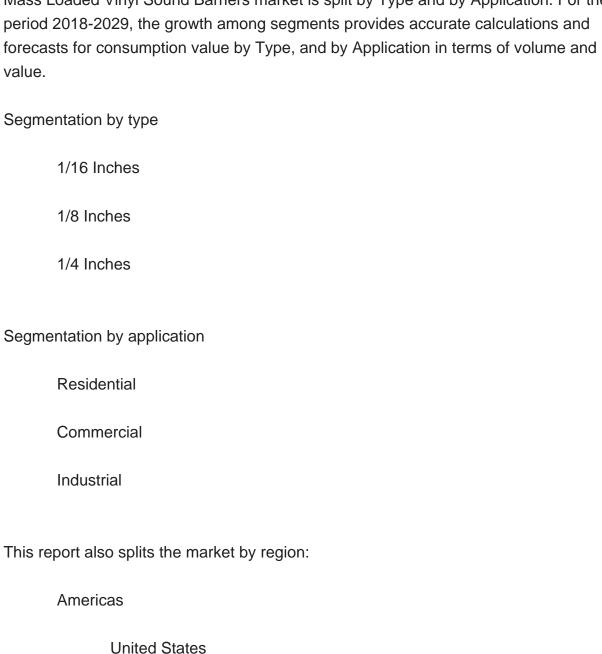
Market Forecasts and Future Outlook: Based on the analysis conducted, the research report provide market forecasts and outlook for the Mass Loaded Vinyl Sound Barriers industry. This includes projections of market size, growth rates, regional trends, and predictions on technological advancements and policy developments.



Recommendations and Opportunities: The report conclude with recommendations for industry stakeholders, policymakers, and investors. It highlights potential opportunities for market players to capitalize on emerging trends, overcome challenges, and contribute to the growth and development of the Mass Loaded Vinyl Sound Barriers market.

Market Segmentation:

Mass Loaded Vinyl Sound Barriers market is split by Type and by Application. For the



Canada

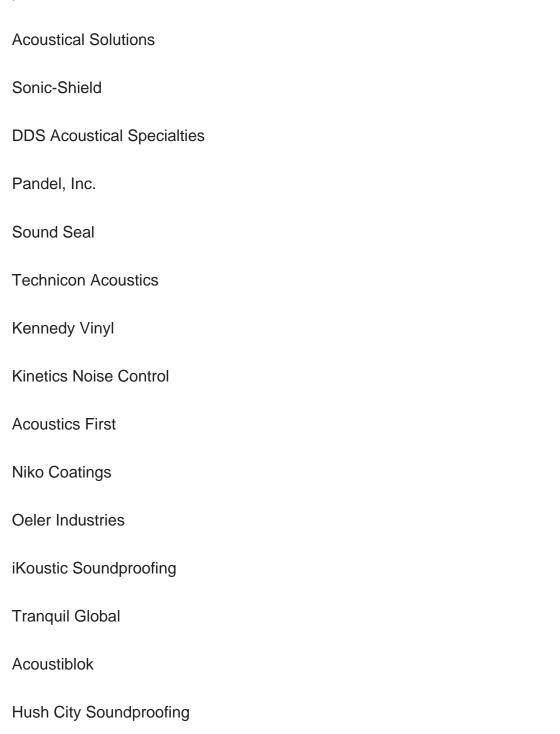


	Mexico	
	Brazil	
APAC		
	China	
	Japan	
	Korea	
	Southeast Asia	
	India	
	Australia	
Europe		
	Germany	
	France	
	UK	
	Italy	
	Russia	
Middle East & Africa		
	Egypt	
	South Africa	
	Israel	
	Turkey	



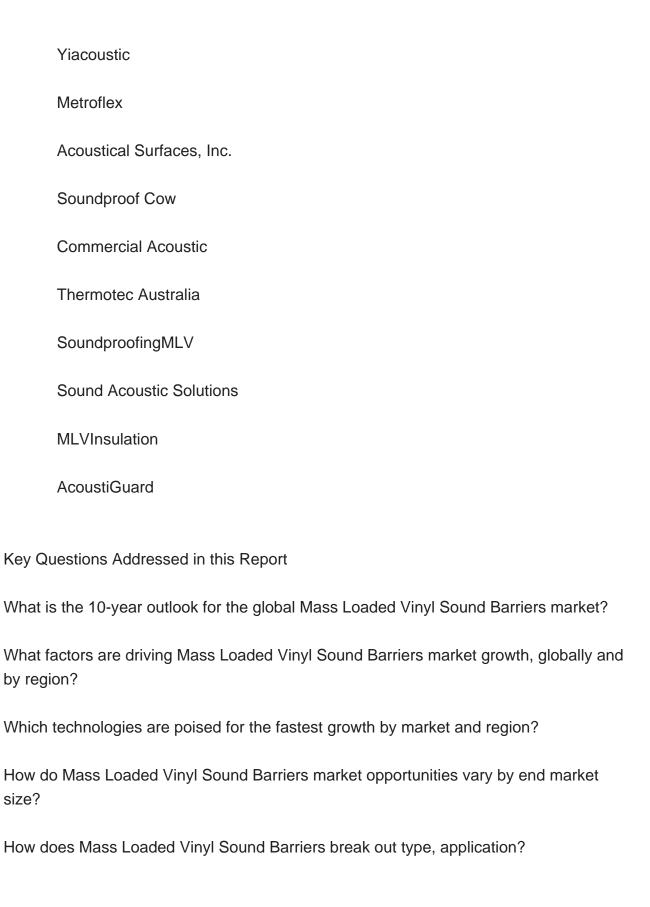
GCC Countries

The below companies that are profiled have been selected based on inputs gathered from primary experts and analyzing the company's coverage, product portfolio, its market penetration.



Acoustimac







Contents

1 SCOPE OF THE REPORT

- 1.1 Market Introduction
- 1.2 Years Considered
- 1.3 Research Objectives
- 1.4 Market Research Methodology
- 1.5 Research Process and Data Source
- 1.6 Economic Indicators
- 1.7 Currency Considered
- 1.8 Market Estimation Caveats

2 EXECUTIVE SUMMARY

- 2.1 World Market Overview
 - 2.1.1 Global Mass Loaded Vinyl Sound Barriers Annual Sales 2018-2029
- 2.1.2 World Current & Future Analysis for Mass Loaded Vinyl Sound Barriers by Geographic Region, 2018, 2022 & 2029
- 2.1.3 World Current & Future Analysis for Mass Loaded Vinyl Sound Barriers by Country/Region, 2018, 2022 & 2029
- 2.2 Mass Loaded Vinyl Sound Barriers Segment by Type
 - 2.2.1 1/16 Inches
 - 2.2.2 1/8 Inches
 - 2.2.3 1/4 Inches
- 2.3 Mass Loaded Vinyl Sound Barriers Sales by Type
- 2.3.1 Global Mass Loaded Vinyl Sound Barriers Sales Market Share by Type (2018-2023)
- 2.3.2 Global Mass Loaded Vinyl Sound Barriers Revenue and Market Share by Type (2018-2023)
 - 2.3.3 Global Mass Loaded Vinyl Sound Barriers Sale Price by Type (2018-2023)
- 2.4 Mass Loaded Vinyl Sound Barriers Segment by Application
 - 2.4.1 Residential
 - 2.4.2 Commercial
 - 2.4.3 Industrial
- 2.5 Mass Loaded Vinyl Sound Barriers Sales by Application
- 2.5.1 Global Mass Loaded Vinyl Sound Barriers Sale Market Share by Application (2018-2023)
- 2.5.2 Global Mass Loaded Vinyl Sound Barriers Revenue and Market Share by



Application (2018-2023)

2.5.3 Global Mass Loaded Vinyl Sound Barriers Sale Price by Application (2018-2023)

3 GLOBAL MASS LOADED VINYL SOUND BARRIERS BY COMPANY

- 3.1 Global Mass Loaded Vinyl Sound Barriers Breakdown Data by Company
- 3.1.1 Global Mass Loaded Vinyl Sound Barriers Annual Sales by Company (2018-2023)
- 3.1.2 Global Mass Loaded Vinyl Sound Barriers Sales Market Share by Company (2018-2023)
- 3.2 Global Mass Loaded Vinyl Sound Barriers Annual Revenue by Company (2018-2023)
 - 3.2.1 Global Mass Loaded Vinyl Sound Barriers Revenue by Company (2018-2023)
- 3.2.2 Global Mass Loaded Vinyl Sound Barriers Revenue Market Share by Company (2018-2023)
- 3.3 Global Mass Loaded Vinyl Sound Barriers Sale Price by Company
- 3.4 Key Manufacturers Mass Loaded Vinyl Sound Barriers Producing Area Distribution, Sales Area, Product Type
- 3.4.1 Key Manufacturers Mass Loaded Vinyl Sound Barriers Product Location Distribution
- 3.4.2 Players Mass Loaded Vinyl Sound Barriers Products Offered
- 3.5 Market Concentration Rate Analysis
 - 3.5.1 Competition Landscape Analysis
 - 3.5.2 Concentration Ratio (CR3, CR5 and CR10) & (2018-2023)
- 3.6 New Products and Potential Entrants
- 3.7 Mergers & Acquisitions, Expansion

4 WORLD HISTORIC REVIEW FOR MASS LOADED VINYL SOUND BARRIERS BY GEOGRAPHIC REGION

- 4.1 World Historic Mass Loaded Vinyl Sound Barriers Market Size by Geographic Region (2018-2023)
- 4.1.1 Global Mass Loaded Vinyl Sound Barriers Annual Sales by Geographic Region (2018-2023)
- 4.1.2 Global Mass Loaded Vinyl Sound Barriers Annual Revenue by Geographic Region (2018-2023)
- 4.2 World Historic Mass Loaded Vinyl Sound Barriers Market Size by Country/Region (2018-2023)
- 4.2.1 Global Mass Loaded Vinyl Sound Barriers Annual Sales by Country/Region



(2018-2023)

- 4.2.2 Global Mass Loaded Vinyl Sound Barriers Annual Revenue by Country/Region (2018-2023)
- 4.3 Americas Mass Loaded Vinyl Sound Barriers Sales Growth
- 4.4 APAC Mass Loaded Vinyl Sound Barriers Sales Growth
- 4.5 Europe Mass Loaded Vinyl Sound Barriers Sales Growth
- 4.6 Middle East & Africa Mass Loaded Vinyl Sound Barriers Sales Growth

5 AMERICAS

- 5.1 Americas Mass Loaded Vinyl Sound Barriers Sales by Country
- 5.1.1 Americas Mass Loaded Vinyl Sound Barriers Sales by Country (2018-2023)
- 5.1.2 Americas Mass Loaded Vinyl Sound Barriers Revenue by Country (2018-2023)
- 5.2 Americas Mass Loaded Vinyl Sound Barriers Sales by Type
- 5.3 Americas Mass Loaded Vinyl Sound Barriers Sales by Application
- 5.4 United States
- 5.5 Canada
- 5.6 Mexico
- 5.7 Brazil

6 APAC

- 6.1 APAC Mass Loaded Vinyl Sound Barriers Sales by Region
 - 6.1.1 APAC Mass Loaded Vinyl Sound Barriers Sales by Region (2018-2023)
 - 6.1.2 APAC Mass Loaded Vinyl Sound Barriers Revenue by Region (2018-2023)
- 6.2 APAC Mass Loaded Vinyl Sound Barriers Sales by Type
- 6.3 APAC Mass Loaded Vinyl Sound Barriers Sales by Application
- 6.4 China
- 6.5 Japan
- 6.6 South Korea
- 6.7 Southeast Asia
- 6.8 India
- 6.9 Australia
- 6.10 China Taiwan

7 EUROPE

- 7.1 Europe Mass Loaded Vinyl Sound Barriers by Country
 - 7.1.1 Europe Mass Loaded Vinyl Sound Barriers Sales by Country (2018-2023)



- 7.1.2 Europe Mass Loaded Vinyl Sound Barriers Revenue by Country (2018-2023)
- 7.2 Europe Mass Loaded Vinyl Sound Barriers Sales by Type
- 7.3 Europe Mass Loaded Vinyl Sound Barriers Sales by Application
- 7.4 Germany
- 7.5 France
- 7.6 UK
- 7.7 Italy
- 7.8 Russia

8 MIDDLE EAST & AFRICA

- 8.1 Middle East & Africa Mass Loaded Vinyl Sound Barriers by Country
- 8.1.1 Middle East & Africa Mass Loaded Vinyl Sound Barriers Sales by Country (2018-2023)
- 8.1.2 Middle East & Africa Mass Loaded Vinyl Sound Barriers Revenue by Country (2018-2023)
- 8.2 Middle East & Africa Mass Loaded Vinyl Sound Barriers Sales by Type
- 8.3 Middle East & Africa Mass Loaded Vinyl Sound Barriers Sales by Application
- 8.4 Egypt
- 8.5 South Africa
- 8.6 Israel
- 8.7 Turkey
- 8.8 GCC Countries

9 MARKET DRIVERS, CHALLENGES AND TRENDS

- 9.1 Market Drivers & Growth Opportunities
- 9.2 Market Challenges & Risks
- 9.3 Industry Trends

10 MANUFACTURING COST STRUCTURE ANALYSIS

- 10.1 Raw Material and Suppliers
- 10.2 Manufacturing Cost Structure Analysis of Mass Loaded Vinyl Sound Barriers
- 10.3 Manufacturing Process Analysis of Mass Loaded Vinyl Sound Barriers
- 10.4 Industry Chain Structure of Mass Loaded Vinyl Sound Barriers

11 MARKETING, DISTRIBUTORS AND CUSTOMER



- 11.1 Sales Channel
 - 11.1.1 Direct Channels
 - 11.1.2 Indirect Channels
- 11.2 Mass Loaded Vinyl Sound Barriers Distributors
- 11.3 Mass Loaded Vinyl Sound Barriers Customer

12 WORLD FORECAST REVIEW FOR MASS LOADED VINYL SOUND BARRIERS BY GEOGRAPHIC REGION

- 12.1 Global Mass Loaded Vinyl Sound Barriers Market Size Forecast by Region
- 12.1.1 Global Mass Loaded Vinyl Sound Barriers Forecast by Region (2024-2029)
- 12.1.2 Global Mass Loaded Vinyl Sound Barriers Annual Revenue Forecast by Region (2024-2029)
- 12.2 Americas Forecast by Country
- 12.3 APAC Forecast by Region
- 12.4 Europe Forecast by Country
- 12.5 Middle East & Africa Forecast by Country
- 12.6 Global Mass Loaded Vinyl Sound Barriers Forecast by Type
- 12.7 Global Mass Loaded Vinyl Sound Barriers Forecast by Application

13 KEY PLAYERS ANALYSIS

- 13.1 Acoustical Solutions
 - 13.1.1 Acoustical Solutions Company Information
- 13.1.2 Acoustical Solutions Mass Loaded Vinyl Sound Barriers Product Portfolios and Specifications
- 13.1.3 Acoustical Solutions Mass Loaded Vinyl Sound Barriers Sales, Revenue, Price and Gross Margin (2018-2023)
 - 13.1.4 Acoustical Solutions Main Business Overview
 - 13.1.5 Acoustical Solutions Latest Developments
- 13.2 Sonic-Shield
 - 13.2.1 Sonic-Shield Company Information
- 13.2.2 Sonic-Shield Mass Loaded Vinyl Sound Barriers Product Portfolios and Specifications
- 13.2.3 Sonic-Shield Mass Loaded Vinyl Sound Barriers Sales, Revenue, Price and Gross Margin (2018-2023)
 - 13.2.4 Sonic-Shield Main Business Overview
 - 13.2.5 Sonic-Shield Latest Developments
- 13.3 DDS Acoustical Specialties



- 13.3.1 DDS Acoustical Specialties Company Information
- 13.3.2 DDS Acoustical Specialties Mass Loaded Vinyl Sound Barriers Product Portfolios and Specifications
- 13.3.3 DDS Acoustical Specialties Mass Loaded Vinyl Sound Barriers Sales, Revenue, Price and Gross Margin (2018-2023)
 - 13.3.4 DDS Acoustical Specialties Main Business Overview
 - 13.3.5 DDS Acoustical Specialties Latest Developments
- 13.4 Pandel, Inc.
 - 13.4.1 Pandel, Inc. Company Information
- 13.4.2 Pandel, Inc. Mass Loaded Vinyl Sound Barriers Product Portfolios and Specifications
- 13.4.3 Pandel, Inc. Mass Loaded Vinyl Sound Barriers Sales, Revenue, Price and Gross Margin (2018-2023)
 - 13.4.4 Pandel, Inc. Main Business Overview
 - 13.4.5 Pandel, Inc. Latest Developments
- 13.5 Sound Seal
 - 13.5.1 Sound Seal Company Information
- 13.5.2 Sound Seal Mass Loaded Vinyl Sound Barriers Product Portfolios and Specifications
- 13.5.3 Sound Seal Mass Loaded Vinyl Sound Barriers Sales, Revenue, Price and Gross Margin (2018-2023)
 - 13.5.4 Sound Seal Main Business Overview
 - 13.5.5 Sound Seal Latest Developments
- 13.6 Technicon Acoustics
 - 13.6.1 Technicon Acoustics Company Information
- 13.6.2 Technicon Acoustics Mass Loaded Vinyl Sound Barriers Product Portfolios and Specifications
- 13.6.3 Technicon Acoustics Mass Loaded Vinyl Sound Barriers Sales, Revenue, Price and Gross Margin (2018-2023)
 - 13.6.4 Technicon Acoustics Main Business Overview
 - 13.6.5 Technicon Acoustics Latest Developments
- 13.7 Kennedy Vinyl
 - 13.7.1 Kennedy Vinyl Company Information
- 13.7.2 Kennedy Vinyl Mass Loaded Vinyl Sound Barriers Product Portfolios and Specifications
- 13.7.3 Kennedy Vinyl Mass Loaded Vinyl Sound Barriers Sales, Revenue, Price and Gross Margin (2018-2023)
 - 13.7.4 Kennedy Vinyl Main Business Overview
 - 13.7.5 Kennedy Vinyl Latest Developments



- 13.8 Kinetics Noise Control
 - 13.8.1 Kinetics Noise Control Company Information
- 13.8.2 Kinetics Noise Control Mass Loaded Vinyl Sound Barriers Product Portfolios and Specifications
- 13.8.3 Kinetics Noise Control Mass Loaded Vinyl Sound Barriers Sales, Revenue, Price and Gross Margin (2018-2023)
 - 13.8.4 Kinetics Noise Control Main Business Overview
 - 13.8.5 Kinetics Noise Control Latest Developments
- 13.9 Acoustics First
 - 13.9.1 Acoustics First Company Information
- 13.9.2 Acoustics First Mass Loaded Vinyl Sound Barriers Product Portfolios and Specifications
- 13.9.3 Acoustics First Mass Loaded Vinyl Sound Barriers Sales, Revenue, Price and Gross Margin (2018-2023)
 - 13.9.4 Acoustics First Main Business Overview
 - 13.9.5 Acoustics First Latest Developments
- 13.10 Niko Coatings
 - 13.10.1 Niko Coatings Company Information
- 13.10.2 Niko Coatings Mass Loaded Vinyl Sound Barriers Product Portfolios and Specifications
- 13.10.3 Niko Coatings Mass Loaded Vinyl Sound Barriers Sales, Revenue, Price and Gross Margin (2018-2023)
 - 13.10.4 Niko Coatings Main Business Overview
 - 13.10.5 Niko Coatings Latest Developments
- 13.11 Oeler Industries
 - 13.11.1 Oeler Industries Company Information
- 13.11.2 Oeler Industries Mass Loaded Vinyl Sound Barriers Product Portfolios and Specifications
- 13.11.3 Oeler Industries Mass Loaded Vinyl Sound Barriers Sales, Revenue, Price and Gross Margin (2018-2023)
 - 13.11.4 Oeler Industries Main Business Overview
 - 13.11.5 Oeler Industries Latest Developments
- 13.12 iKoustic Soundproofing
 - 13.12.1 iKoustic Soundproofing Company Information
- 13.12.2 iKoustic Soundproofing Mass Loaded Vinyl Sound Barriers Product Portfolios and Specifications
- 13.12.3 iKoustic Soundproofing Mass Loaded Vinyl Sound Barriers Sales, Revenue, Price and Gross Margin (2018-2023)
 - 13.12.4 iKoustic Soundproofing Main Business Overview



- 13.12.5 iKoustic Soundproofing Latest Developments
- 13.13 Tranquil Global
- 13.13.1 Tranquil Global Company Information
- 13.13.2 Tranquil Global Mass Loaded Vinyl Sound Barriers Product Portfolios and Specifications
- 13.13.3 Tranquil Global Mass Loaded Vinyl Sound Barriers Sales, Revenue, Price and Gross Margin (2018-2023)
 - 13.13.4 Tranquil Global Main Business Overview
 - 13.13.5 Tranquil Global Latest Developments
- 13.14 Acoustiblok
 - 13.14.1 Acoustiblok Company Information
- 13.14.2 Acoustiblok Mass Loaded Vinyl Sound Barriers Product Portfolios and Specifications
- 13.14.3 Acoustiblok Mass Loaded Vinyl Sound Barriers Sales, Revenue, Price and Gross Margin (2018-2023)
 - 13.14.4 Acoustiblok Main Business Overview
 - 13.14.5 Acoustiblok Latest Developments
- 13.15 Hush City Soundproofing
 - 13.15.1 Hush City Soundproofing Company Information
- 13.15.2 Hush City Soundproofing Mass Loaded Vinyl Sound Barriers Product Portfolios and Specifications
- 13.15.3 Hush City Soundproofing Mass Loaded Vinyl Sound Barriers Sales, Revenue, Price and Gross Margin (2018-2023)
 - 13.15.4 Hush City Soundproofing Main Business Overview
 - 13.15.5 Hush City Soundproofing Latest Developments
- 13.16 Acoustimac
 - 13.16.1 Acoustimac Company Information
- 13.16.2 Acoustimac Mass Loaded Vinyl Sound Barriers Product Portfolios and Specifications
- 13.16.3 Acoustimac Mass Loaded Vinyl Sound Barriers Sales, Revenue, Price and Gross Margin (2018-2023)
 - 13.16.4 Acoustimac Main Business Overview
 - 13.16.5 Acoustimac Latest Developments
- 13.17 Yiacoustic
 - 13.17.1 Yiacoustic Company Information
- 13.17.2 Yiacoustic Mass Loaded Vinyl Sound Barriers Product Portfolios and Specifications
- 13.17.3 Yiacoustic Mass Loaded Vinyl Sound Barriers Sales, Revenue, Price and Gross Margin (2018-2023)



- 13.17.4 Yiacoustic Main Business Overview
- 13.17.5 Yiacoustic Latest Developments
- 13.18 Metroflex
 - 13.18.1 Metroflex Company Information
- 13.18.2 Metroflex Mass Loaded Vinyl Sound Barriers Product Portfolios and Specifications
- 13.18.3 Metroflex Mass Loaded Vinyl Sound Barriers Sales, Revenue, Price and Gross Margin (2018-2023)
 - 13.18.4 Metroflex Main Business Overview
 - 13.18.5 Metroflex Latest Developments
- 13.19 Acoustical Surfaces, Inc.
 - 13.19.1 Acoustical Surfaces, Inc. Company Information
- 13.19.2 Acoustical Surfaces, Inc. Mass Loaded Vinyl Sound Barriers Product Portfolios and Specifications
- 13.19.3 Acoustical Surfaces, Inc. Mass Loaded Vinyl Sound Barriers Sales, Revenue, Price and Gross Margin (2018-2023)
 - 13.19.4 Acoustical Surfaces, Inc. Main Business Overview
 - 13.19.5 Acoustical Surfaces, Inc. Latest Developments
- 13.20 Soundproof Cow
 - 13.20.1 Soundproof Cow Company Information
- 13.20.2 Soundproof Cow Mass Loaded Vinyl Sound Barriers Product Portfolios and Specifications
- 13.20.3 Soundproof Cow Mass Loaded Vinyl Sound Barriers Sales, Revenue, Price and Gross Margin (2018-2023)
 - 13.20.4 Soundproof Cow Main Business Overview
 - 13.20.5 Soundproof Cow Latest Developments
- 13.21 Commercial Acoustic
 - 13.21.1 Commercial Acoustic Company Information
- 13.21.2 Commercial Acoustic Mass Loaded Vinyl Sound Barriers Product Portfolios and Specifications
- 13.21.3 Commercial Acoustic Mass Loaded Vinyl Sound Barriers Sales, Revenue, Price and Gross Margin (2018-2023)
 - 13.21.4 Commercial Acoustic Main Business Overview
 - 13.21.5 Commercial Acoustic Latest Developments
- 13.22 Thermotec Australia
 - 13.22.1 Thermotec Australia Company Information
- 13.22.2 Thermotec Australia Mass Loaded Vinyl Sound Barriers Product Portfolios and Specifications
 - 13.22.3 Thermotec Australia Mass Loaded Vinyl Sound Barriers Sales, Revenue, Price



and Gross Margin (2018-2023)

- 13.22.4 Thermotec Australia Main Business Overview
- 13.22.5 Thermotec Australia Latest Developments
- 13.23 SoundproofingMLV
- 13.23.1 SoundproofingMLV Company Information
- 13.23.2 SoundproofingMLV Mass Loaded Vinyl Sound Barriers Product Portfolios and Specifications
- 13.23.3 SoundproofingMLV Mass Loaded Vinyl Sound Barriers Sales, Revenue, Price and Gross Margin (2018-2023)
 - 13.23.4 SoundproofingMLV Main Business Overview
 - 13.23.5 SoundproofingMLV Latest Developments
- 13.24 Sound Acoustic Solutions
 - 13.24.1 Sound Acoustic Solutions Company Information
- 13.24.2 Sound Acoustic Solutions Mass Loaded Vinyl Sound Barriers Product

Portfolios and Specifications

- 13.24.3 Sound Acoustic Solutions Mass Loaded Vinyl Sound Barriers Sales, Revenue, Price and Gross Margin (2018-2023)
 - 13.24.4 Sound Acoustic Solutions Main Business Overview
 - 13.24.5 Sound Acoustic Solutions Latest Developments
- 13.25 MLVInsulation
 - 13.25.1 MLVInsulation Company Information
- 13.25.2 MLVInsulation Mass Loaded Vinyl Sound Barriers Product Portfolios and Specifications
- 13.25.3 MLVInsulation Mass Loaded Vinyl Sound Barriers Sales, Revenue, Price and Gross Margin (2018-2023)
 - 13.25.4 MLVInsulation Main Business Overview
 - 13.25.5 MLVInsulation Latest Developments
- 13.26 AcoustiGuard
- 13.26.1 AcoustiGuard Company Information
- 13.26.2 AcoustiGuard Mass Loaded Vinyl Sound Barriers Product Portfolios and Specifications
- 13.26.3 AcoustiGuard Mass Loaded Vinyl Sound Barriers Sales, Revenue, Price and Gross Margin (2018-2023)
 - 13.26.4 AcoustiGuard Main Business Overview
 - 13.26.5 AcoustiGuard Latest Developments

14 RESEARCH FINDINGS AND CONCLUSION



List Of Tables

LIST OF TABLES

- Table 1. Mass Loaded Vinyl Sound Barriers Annual Sales CAGR by Geographic Region (2018, 2022 & 2029) & (\$ millions)
- Table 2. Mass Loaded Vinyl Sound Barriers Annual Sales CAGR by Country/Region (2018, 2022 & 2029) & (\$ millions)
- Table 3. Major Players of 1/16 Inches
- Table 4. Major Players of 1/8 Inches
- Table 5. Major Players of 1/4 Inches
- Table 6. Global Mass Loaded Vinyl Sound Barriers Sales by Type (2018-2023) & (K Units)
- Table 7. Global Mass Loaded Vinyl Sound Barriers Sales Market Share by Type (2018-2023)
- Table 8. Global Mass Loaded Vinyl Sound Barriers Revenue by Type (2018-2023) & (\$ million)
- Table 9. Global Mass Loaded Vinyl Sound Barriers Revenue Market Share by Type (2018-2023)
- Table 10. Global Mass Loaded Vinyl Sound Barriers Sale Price by Type (2018-2023) & (US\$/Unit)
- Table 11. Global Mass Loaded Vinyl Sound Barriers Sales by Application (2018-2023) & (K Units)
- Table 12. Global Mass Loaded Vinyl Sound Barriers Sales Market Share by Application (2018-2023)
- Table 13. Global Mass Loaded Vinyl Sound Barriers Revenue by Application (2018-2023)
- Table 14. Global Mass Loaded Vinyl Sound Barriers Revenue Market Share by Application (2018-2023)
- Table 15. Global Mass Loaded Vinyl Sound Barriers Sale Price by Application (2018-2023) & (US\$/Unit)
- Table 16. Global Mass Loaded Vinyl Sound Barriers Sales by Company (2018-2023) & (K Units)
- Table 17. Global Mass Loaded Vinyl Sound Barriers Sales Market Share by Company (2018-2023)
- Table 18. Global Mass Loaded Vinyl Sound Barriers Revenue by Company (2018-2023) (\$ Millions)
- Table 19. Global Mass Loaded Vinyl Sound Barriers Revenue Market Share by Company (2018-2023)



- Table 20. Global Mass Loaded Vinyl Sound Barriers Sale Price by Company (2018-2023) & (US\$/Unit)
- Table 21. Key Manufacturers Mass Loaded Vinyl Sound Barriers Producing Area Distribution and Sales Area
- Table 22. Players Mass Loaded Vinyl Sound Barriers Products Offered
- Table 23. Mass Loaded Vinyl Sound Barriers Concentration Ratio (CR3, CR5 and CR10) & (2018-2023)
- Table 24. New Products and Potential Entrants
- Table 25. Mergers & Acquisitions, Expansion
- Table 26. Global Mass Loaded Vinyl Sound Barriers Sales by Geographic Region (2018-2023) & (K Units)
- Table 27. Global Mass Loaded Vinyl Sound Barriers Sales Market Share Geographic Region (2018-2023)
- Table 28. Global Mass Loaded Vinyl Sound Barriers Revenue by Geographic Region (2018-2023) & (\$ millions)
- Table 29. Global Mass Loaded Vinyl Sound Barriers Revenue Market Share by Geographic Region (2018-2023)
- Table 30. Global Mass Loaded Vinyl Sound Barriers Sales by Country/Region (2018-2023) & (K Units)
- Table 31. Global Mass Loaded Vinyl Sound Barriers Sales Market Share by Country/Region (2018-2023)
- Table 32. Global Mass Loaded Vinyl Sound Barriers Revenue by Country/Region (2018-2023) & (\$ millions)
- Table 33. Global Mass Loaded Vinyl Sound Barriers Revenue Market Share by Country/Region (2018-2023)
- Table 34. Americas Mass Loaded Vinyl Sound Barriers Sales by Country (2018-2023) & (K Units)
- Table 35. Americas Mass Loaded Vinyl Sound Barriers Sales Market Share by Country (2018-2023)
- Table 36. Americas Mass Loaded Vinyl Sound Barriers Revenue by Country (2018-2023) & (\$ Millions)
- Table 37. Americas Mass Loaded Vinyl Sound Barriers Revenue Market Share by Country (2018-2023)
- Table 38. Americas Mass Loaded Vinyl Sound Barriers Sales by Type (2018-2023) & (K Units)
- Table 39. Americas Mass Loaded Vinyl Sound Barriers Sales by Application (2018-2023) & (K Units)
- Table 40. APAC Mass Loaded Vinyl Sound Barriers Sales by Region (2018-2023) & (K Units)



- Table 41. APAC Mass Loaded Vinyl Sound Barriers Sales Market Share by Region (2018-2023)
- Table 42. APAC Mass Loaded Vinyl Sound Barriers Revenue by Region (2018-2023) & (\$ Millions)
- Table 43. APAC Mass Loaded Vinyl Sound Barriers Revenue Market Share by Region (2018-2023)
- Table 44. APAC Mass Loaded Vinyl Sound Barriers Sales by Type (2018-2023) & (K Units)
- Table 45. APAC Mass Loaded Vinyl Sound Barriers Sales by Application (2018-2023) & (K Units)
- Table 46. Europe Mass Loaded Vinyl Sound Barriers Sales by Country (2018-2023) & (K Units)
- Table 47. Europe Mass Loaded Vinyl Sound Barriers Sales Market Share by Country (2018-2023)
- Table 48. Europe Mass Loaded Vinyl Sound Barriers Revenue by Country (2018-2023) & (\$ Millions)
- Table 49. Europe Mass Loaded Vinyl Sound Barriers Revenue Market Share by Country (2018-2023)
- Table 50. Europe Mass Loaded Vinyl Sound Barriers Sales by Type (2018-2023) & (K Units)
- Table 51. Europe Mass Loaded Vinyl Sound Barriers Sales by Application (2018-2023) & (K Units)
- Table 52. Middle East & Africa Mass Loaded Vinyl Sound Barriers Sales by Country (2018-2023) & (K Units)
- Table 53. Middle East & Africa Mass Loaded Vinyl Sound Barriers Sales Market Share by Country (2018-2023)
- Table 54. Middle East & Africa Mass Loaded Vinyl Sound Barriers Revenue by Country (2018-2023) & (\$ Millions)
- Table 55. Middle East & Africa Mass Loaded Vinyl Sound Barriers Revenue Market Share by Country (2018-2023)
- Table 56. Middle East & Africa Mass Loaded Vinyl Sound Barriers Sales by Type (2018-2023) & (K Units)
- Table 57. Middle East & Africa Mass Loaded Vinyl Sound Barriers Sales by Application (2018-2023) & (K Units)
- Table 58. Key Market Drivers & Growth Opportunities of Mass Loaded Vinyl Sound Barriers
- Table 59. Key Market Challenges & Risks of Mass Loaded Vinyl Sound Barriers
- Table 60. Key Industry Trends of Mass Loaded Vinyl Sound Barriers
- Table 61. Mass Loaded Vinyl Sound Barriers Raw Material



- Table 62. Key Suppliers of Raw Materials
- Table 63. Mass Loaded Vinyl Sound Barriers Distributors List
- Table 64. Mass Loaded Vinyl Sound Barriers Customer List
- Table 65. Global Mass Loaded Vinyl Sound Barriers Sales Forecast by Region (2024-2029) & (K Units)
- Table 66. Global Mass Loaded Vinyl Sound Barriers Revenue Forecast by Region (2024-2029) & (\$ millions)
- Table 67. Americas Mass Loaded Vinyl Sound Barriers Sales Forecast by Country (2024-2029) & (K Units)
- Table 68. Americas Mass Loaded Vinyl Sound Barriers Revenue Forecast by Country (2024-2029) & (\$ millions)
- Table 69. APAC Mass Loaded Vinyl Sound Barriers Sales Forecast by Region (2024-2029) & (K Units)
- Table 70. APAC Mass Loaded Vinyl Sound Barriers Revenue Forecast by Region (2024-2029) & (\$ millions)
- Table 71. Europe Mass Loaded Vinyl Sound Barriers Sales Forecast by Country (2024-2029) & (K Units)
- Table 72. Europe Mass Loaded Vinyl Sound Barriers Revenue Forecast by Country (2024-2029) & (\$ millions)
- Table 73. Middle East & Africa Mass Loaded Vinyl Sound Barriers Sales Forecast by Country (2024-2029) & (K Units)
- Table 74. Middle East & Africa Mass Loaded Vinyl Sound Barriers Revenue Forecast by Country (2024-2029) & (\$ millions)
- Table 75. Global Mass Loaded Vinyl Sound Barriers Sales Forecast by Type (2024-2029) & (K Units)
- Table 76. Global Mass Loaded Vinyl Sound Barriers Revenue Forecast by Type (2024-2029) & (\$ Millions)
- Table 77. Global Mass Loaded Vinyl Sound Barriers Sales Forecast by Application (2024-2029) & (K Units)
- Table 78. Global Mass Loaded Vinyl Sound Barriers Revenue Forecast by Application (2024-2029) & (\$ Millions)
- Table 79. Acoustical Solutions Basic Information, Mass Loaded Vinyl Sound Barriers Manufacturing Base, Sales Area and Its Competitors
- Table 80. Acoustical Solutions Mass Loaded Vinyl Sound Barriers Product Portfolios and Specifications
- Table 81. Acoustical Solutions Mass Loaded Vinyl Sound Barriers Sales (K Units),
- Revenue (\$ Million), Price (US\$/Unit) and Gross Margin (2018-2023)
- Table 82. Acoustical Solutions Main Business
- Table 83. Acoustical Solutions Latest Developments



Table 84. Sonic-Shield Basic Information, Mass Loaded Vinyl Sound Barriers Manufacturing Base, Sales Area and Its Competitors

Table 85. Sonic-Shield Mass Loaded Vinyl Sound Barriers Product Portfolios and Specifications

Table 86. Sonic-Shield Mass Loaded Vinyl Sound Barriers Sales (K Units), Revenue (\$ Million), Price (US\$/Unit) and Gross Margin (2018-2023)

Table 87. Sonic-Shield Main Business

Table 88. Sonic-Shield Latest Developments

Table 89. DDS Acoustical Specialties Basic Information, Mass Loaded Vinyl Sound Barriers Manufacturing Base, Sales Area and Its Competitors

Table 90. DDS Acoustical Specialties Mass Loaded Vinyl Sound Barriers Product Portfolios and Specifications

Table 91. DDS Acoustical Specialties Mass Loaded Vinyl Sound Barriers Sales (K Units), Revenue (\$ Million), Price (US\$/Unit) and Gross Margin (2018-2023)

Table 92. DDS Acoustical Specialties Main Business

Table 93. DDS Acoustical Specialties Latest Developments

Table 94. Pandel, Inc. Basic Information, Mass Loaded Vinyl Sound Barriers Manufacturing Base, Sales Area and Its Competitors

Table 95. Pandel, Inc. Mass Loaded Vinyl Sound Barriers Product Portfolios and Specifications

Table 96. Pandel, Inc. Mass Loaded Vinyl Sound Barriers Sales (K Units), Revenue (\$ Million), Price (US\$/Unit) and Gross Margin (2018-2023)

Table 97. Pandel, Inc. Main Business

Table 98. Pandel, Inc. Latest Developments

Table 99. Sound Seal Basic Information, Mass Loaded Vinyl Sound Barriers Manufacturing Base, Sales Area and Its Competitors

Table 100. Sound Seal Mass Loaded Vinyl Sound Barriers Product Portfolios and Specifications

Table 101. Sound Seal Mass Loaded Vinyl Sound Barriers Sales (K Units), Revenue (\$ Million), Price (US\$/Unit) and Gross Margin (2018-2023)

Table 102. Sound Seal Main Business

Table 103. Sound Seal Latest Developments

Table 104. Technicon Acoustics Basic Information, Mass Loaded Vinyl Sound Barriers Manufacturing Base, Sales Area and Its Competitors

Table 105. Technicon Acoustics Mass Loaded Vinyl Sound Barriers Product Portfolios and Specifications

Table 106. Technicon Acoustics Mass Loaded Vinyl Sound Barriers Sales (K Units), Revenue (\$ Million), Price (US\$/Unit) and Gross Margin (2018-2023)

Table 107. Technicon Acoustics Main Business



Table 108. Technicon Acoustics Latest Developments

Table 109. Kennedy Vinyl Basic Information, Mass Loaded Vinyl Sound Barriers Manufacturing Base, Sales Area and Its Competitors

Table 110. Kennedy Vinyl Mass Loaded Vinyl Sound Barriers Product Portfolios and Specifications

Table 111. Kennedy Vinyl Mass Loaded Vinyl Sound Barriers Sales (K Units), Revenue (\$ Million), Price (US\$/Unit) and Gross Margin (2018-2023)

Table 112. Kennedy Vinyl Main Business

Table 113. Kennedy Vinyl Latest Developments

Table 114. Kinetics Noise Control Basic Information, Mass Loaded Vinyl Sound Barriers Manufacturing Base, Sales Area and Its Competitors

Table 115. Kinetics Noise Control Mass Loaded Vinyl Sound Barriers Product Portfolios and Specifications

Table 116. Kinetics Noise Control Mass Loaded Vinyl Sound Barriers Sales (K Units),

Revenue (\$ Million), Price (US\$/Unit) and Gross Margin (2018-2023)

Table 117. Kinetics Noise Control Main Business

Table 118. Kinetics Noise Control Latest Developments

Table 119. Acoustics First Basic Information, Mass Loaded Vinyl Sound Barriers Manufacturing Base, Sales Area and Its Competitors

Table 120. Acoustics First Mass Loaded Vinyl Sound Barriers Product Portfolios and Specifications

Table 121. Acoustics First Mass Loaded Vinyl Sound Barriers Sales (K Units), Revenue (\$ Million), Price (US\$/Unit) and Gross Margin (2018-2023)

Table 122. Acoustics First Main Business

Table 123. Acoustics First Latest Developments

Table 124. Niko Coatings Basic Information, Mass Loaded Vinyl Sound Barriers Manufacturing Base, Sales Area and Its Competitors

Table 125. Niko Coatings Mass Loaded Vinyl Sound Barriers Product Portfolios and Specifications

Table 126. Niko Coatings Mass Loaded Vinyl Sound Barriers Sales (K Units), Revenue (\$ Million), Price (US\$/Unit) and Gross Margin (2018-2023)

Table 127. Niko Coatings Main Business

Table 128. Niko Coatings Latest Developments

Table 129. Oeler Industries Basic Information, Mass Loaded Vinyl Sound Barriers Manufacturing Base, Sales Area and Its Competitors

Table 130. Oeler Industries Mass Loaded Vinyl Sound Barriers Product Portfolios and Specifications

Table 131. Oeler Industries Mass Loaded Vinyl Sound Barriers Sales (K Units), Revenue (\$ Million), Price (US\$/Unit) and Gross Margin (2018-2023)



Table 132. Oeler Industries Main Business

Table 133. Oeler Industries Latest Developments

Table 134. iKoustic Soundproofing Basic Information, Mass Loaded Vinyl Sound

Barriers Manufacturing Base, Sales Area and Its Competitors

Table 135. iKoustic Soundproofing Mass Loaded Vinyl Sound Barriers Product Portfolios and Specifications

Table 136. iKoustic Soundproofing Mass Loaded Vinyl Sound Barriers Sales (K Units),

Revenue (\$ Million), Price (US\$/Unit) and Gross Margin (2018-2023)

Table 137. iKoustic Soundproofing Main Business

Table 138. iKoustic Soundproofing Latest Developments

Table 139. Tranquil Global Basic Information, Mass Loaded Vinyl Sound Barriers

Manufacturing Base, Sales Area and Its Competitors

Table 140. Tranquil Global Mass Loaded Vinyl Sound Barriers Product Portfolios and Specifications

Table 141. Tranquil Global Mass Loaded Vinyl Sound Barriers Sales (K Units), Revenue

(\$ Million), Price (US\$/Unit) and Gross Margin (2018-2023)

Table 142. Tranquil Global Main Business

Table 143. Tranquil Global Latest Developments

Table 144. Acoustiblok Basic Information, Mass Loaded Vinyl Sound Barriers

Manufacturing Base, Sales Area and Its Competitors

Table 145. Acoustiblok Mass Loaded Vinyl Sound Barriers Product Portfolios and Specifications

Table 146. Acoustiblok Mass Loaded Vinyl Sound Barriers Sales (K Units), Revenue (\$

Million), Price (US\$/Unit) and Gross Margin (2018-2023)

Table 147. Acoustiblok Main Business

Table 148. Acoustiblok Latest Developments

Table 149. Hush City Soundproofing Basic Information, Mass Loaded Vinyl Sound

Barriers Manufacturing Base, Sales Area and Its Competitors

Table 150. Hush City Soundproofing Mass Loaded Vinyl Sound Barriers Product Portfolios and Specifications

Table 151. Hush City Soundproofing Mass Loaded Vinyl Sound Barriers Sales (K

Units), Revenue (\$ Million), Price (US\$/Unit) and Gross Margin (2018-2023)

Table 152. Hush City Soundproofing Main Business

Table 153. Hush City Soundproofing Latest Developments

Table 154. Acoustimac Basic Information, Mass Loaded Vinyl Sound Barriers

Manufacturing Base, Sales Area and Its Competitors

Table 155. Acoustimac Mass Loaded Vinyl Sound Barriers Product Portfolios and Specifications

Table 156. Acoustimac Mass Loaded Vinyl Sound Barriers Sales (K Units), Revenue (\$



Million), Price (US\$/Unit) and Gross Margin (2018-2023)

Table 157. Acoustimac Main Business

Table 158. Acoustimac Latest Developments

Table 159. Yiacoustic Basic Information, Mass Loaded Vinyl Sound Barriers

Manufacturing Base, Sales Area and Its Competitors

Table 160. Yiacoustic Mass Loaded Vinyl Sound Barriers Product Portfolios and Specifications

Table 161. Yiacoustic Mass Loaded Vinyl Sound Barriers Sales (K Units), Revenue (\$ Million), Price (US\$/Unit) and Gross Margin (2018-2023)

Table 162. Yiacoustic Main Business

Table 163. Yiacoustic Latest Developments

Table 164. Metroflex Basic Information, Mass Loaded Vinyl Sound Barriers

Manufacturing Base, Sales Area and Its Competitors

Table 165. Metroflex Mass Loaded Vinyl Sound Barriers Product Portfolios and Specifications

Table 166. Metroflex Mass Loaded Vinyl Sound Barriers Sales (K Units), Revenue (\$ Million), Price (US\$/Unit) and Gross Margin (2018-2023)

Table 167. Metroflex Main Business

Table 168. Metroflex Latest Developments

Table 169. Acoustical Surfaces, Inc. Basic Information, Mass Loaded Vinyl Sound

Barriers Manufacturing Base, Sales Area and Its Competitors

Table 170. Acoustical Surfaces, Inc. Mass Loaded Vinyl Sound Barriers Product Portfolios and Specifications

Table 171. Acoustical Surfaces, Inc. Mass Loaded Vinyl Sound Barriers Sales (K Units),

Revenue (\$ Million), Price (US\$/Unit) and Gross Margin (2018-2023)

Table 172. Acoustical Surfaces, Inc. Main Business

Table 173. Acoustical Surfaces, Inc. Latest Developments

Table 174. Soundproof Cow Basic Information, Mass Loaded Vinyl Sound Barriers

Manufacturing Base, Sales Area and Its Competitors

Table 175. Soundproof Cow Mass Loaded Vinyl Sound Barriers Product Portfolios and Specifications

Table 176. Soundproof Cow Mass Loaded Vinyl Sound Barriers Sales (K Units),

Revenue (\$ Million), Price (US\$/Unit) and Gross Margin (2018-2023)

Table 177. Soundproof Cow Main Business

Table 178. Soundproof Cow Latest Developments

Table 179. Commercial Acoustic Basic Information, Mass Loaded Vinyl Sound Barriers Manufacturing Base, Sales Area and Its Competitors

Table 180. Commercial Acoustic Mass Loaded Vinyl Sound Barriers Product Portfolios and Specifications



Table 181. Commercial Acoustic Mass Loaded Vinyl Sound Barriers Sales (K Units),

Revenue (\$ Million), Price (US\$/Unit) and Gross Margin (2018-2023)

Table 182. Commercial Acoustic Main Business

Table 183. Commercial Acoustic Latest Developments

Table 184. Thermotec Australia Basic Information, Mass Loaded Vinyl Sound Barriers Manufacturing Base, Sales Area and Its Competitors

Table 185. Thermotec Australia Mass Loaded Vinyl Sound Barriers Product Portfolios and Specifications

Table 186. Thermotec Australia Mass Loaded Vinyl Sound Barriers Sales (K Units),

Revenue (\$ Million), Price (US\$/Unit) and Gross Margin (2018-2023)

Table 187. Thermotec Australia Main Business

Table 188. Thermotec Australia Latest Developments

Table 189. SoundproofingMLV Basic Information, Mass Loaded Vinyl Sound Barriers Manufacturing Base, Sales Area and Its Competitors

Table 190. SoundproofingMLV Mass Loaded Vinyl Sound Barriers Product Portfolios and Specifications

Table 191. SoundproofingMLV Mass Loaded Vinyl Sound Barriers Sales (K Units),

Revenue (\$ Million), Price (US\$/Unit) and Gross Margin (2018-2023)

Table 192. SoundproofingMLV Main Business

Table 193. SoundproofingMLV Latest Developments

Table 194. Sound Acoustic Solutions Basic Information, Mass Loaded Vinyl Sound Barriers Manufacturing Base, Sales Area and Its Competitors

Table 195. Sound Acoustic Solutions Mass Loaded Vinyl Sound Barriers Product Portfolios and Specifications

Table 196. Sound Acoustic Solutions Mass Loaded Vinyl Sound Barriers Sales (K

Units), Revenue (\$ Million), Price (US\$/Unit) and Gross Margin (2018-2023)

Table 197. Sound Acoustic Solutions Main Business

Table 198. Sound Acoustic Solutions Latest Developments

Table 199. MLVInsulation Basic Information, Mass Loaded Vinyl Sound Barriers Manufacturing Base, Sales Area and Its Competitors

Table 200. MLVInsulation Mass Loaded Vinyl Sound Barriers Product Portfolios and Specifications

Table 201. MLVInsulation Mass Loaded Vinyl Sound Barriers Sales (K Units), Revenue (\$ Million), Price (US\$/Unit) and Gross Margin (2018-2023)

Table 202. MLVInsulation Main Business

Table 203. MLVInsulation Latest Developments

Table 204. AcoustiGuard Basic Information, Mass Loaded Vinyl Sound Barriers

Manufacturing Base, Sales Area and Its Competitors

Table 205. AcoustiGuard Mass Loaded Vinyl Sound Barriers Product Portfolios and



Specifications

Table 206. AcoustiGuard Mass Loaded Vinyl Sound Barriers Sales (K Units), Revenue (\$ Million), Price (US\$/Unit) and Gross Margin (2018-2023)

Table 207. AcoustiGuard Main Business

Table 208. AcoustiGuard Latest Developments



List Of Figures

LIST OF FIGURES

- Figure 1. Picture of Mass Loaded Vinyl Sound Barriers
- Figure 2. Mass Loaded Vinyl Sound Barriers Report Years Considered
- Figure 3. Research Objectives
- Figure 4. Research Methodology
- Figure 5. Research Process and Data Source
- Figure 6. Global Mass Loaded Vinyl Sound Barriers Sales Growth Rate 2018-2029 (K Units)
- Figure 7. Global Mass Loaded Vinyl Sound Barriers Revenue Growth Rate 2018-2029 (\$ Millions)
- Figure 8. Mass Loaded Vinyl Sound Barriers Sales by Region (2018, 2022 & 2029) & (\$ Millions)
- Figure 9. Product Picture of 1/16 Inches
- Figure 10. Product Picture of 1/8 Inches
- Figure 11. Product Picture of 1/4 Inches
- Figure 12. Global Mass Loaded Vinyl Sound Barriers Sales Market Share by Type in 2022
- Figure 13. Global Mass Loaded Vinyl Sound Barriers Revenue Market Share by Type (2018-2023)
- Figure 14. Mass Loaded Vinyl Sound Barriers Consumed in Residential
- Figure 15. Global Mass Loaded Vinyl Sound Barriers Market: Residential (2018-2023) & (K Units)
- Figure 16. Mass Loaded Vinyl Sound Barriers Consumed in Commercial
- Figure 17. Global Mass Loaded Vinyl Sound Barriers Market: Commercial (2018-2023) & (K Units)
- Figure 18. Mass Loaded Vinyl Sound Barriers Consumed in Industrial
- Figure 19. Global Mass Loaded Vinyl Sound Barriers Market: Industrial (2018-2023) & (K Units)
- Figure 20. Global Mass Loaded Vinyl Sound Barriers Sales Market Share by Application (2022)
- Figure 21. Global Mass Loaded Vinyl Sound Barriers Revenue Market Share by Application in 2022
- Figure 22. Mass Loaded Vinyl Sound Barriers Sales Market by Company in 2022 (K Units)
- Figure 23. Global Mass Loaded Vinyl Sound Barriers Sales Market Share by Company in 2022



- Figure 24. Mass Loaded Vinyl Sound Barriers Revenue Market by Company in 2022 (\$ Million)
- Figure 25. Global Mass Loaded Vinyl Sound Barriers Revenue Market Share by Company in 2022
- Figure 26. Global Mass Loaded Vinyl Sound Barriers Sales Market Share by Geographic Region (2018-2023)
- Figure 27. Global Mass Loaded Vinyl Sound Barriers Revenue Market Share by Geographic Region in 2022
- Figure 28. Americas Mass Loaded Vinyl Sound Barriers Sales 2018-2023 (K Units)
- Figure 29. Americas Mass Loaded Vinyl Sound Barriers Revenue 2018-2023 (\$ Millions)
- Figure 30. APAC Mass Loaded Vinyl Sound Barriers Sales 2018-2023 (K Units)
- Figure 31. APAC Mass Loaded Vinyl Sound Barriers Revenue 2018-2023 (\$ Millions)
- Figure 32. Europe Mass Loaded Vinyl Sound Barriers Sales 2018-2023 (K Units)
- Figure 33. Europe Mass Loaded Vinyl Sound Barriers Revenue 2018-2023 (\$ Millions)
- Figure 34. Middle East & Africa Mass Loaded Vinyl Sound Barriers Sales 2018-2023 (K Units)
- Figure 35. Middle East & Africa Mass Loaded Vinyl Sound Barriers Revenue 2018-2023 (\$ Millions)
- Figure 36. Americas Mass Loaded Vinyl Sound Barriers Sales Market Share by Country in 2022
- Figure 37. Americas Mass Loaded Vinyl Sound Barriers Revenue Market Share by Country in 2022
- Figure 38. Americas Mass Loaded Vinyl Sound Barriers Sales Market Share by Type (2018-2023)
- Figure 39. Americas Mass Loaded Vinyl Sound Barriers Sales Market Share by Application (2018-2023)
- Figure 40. United States Mass Loaded Vinyl Sound Barriers Revenue Growth 2018-2023 (\$ Millions)
- Figure 41. Canada Mass Loaded Vinyl Sound Barriers Revenue Growth 2018-2023 (\$ Millions)
- Figure 42. Mexico Mass Loaded Vinyl Sound Barriers Revenue Growth 2018-2023 (\$ Millions)
- Figure 43. Brazil Mass Loaded Vinyl Sound Barriers Revenue Growth 2018-2023 (\$ Millions)
- Figure 44. APAC Mass Loaded Vinyl Sound Barriers Sales Market Share by Region in 2022
- Figure 45. APAC Mass Loaded Vinyl Sound Barriers Revenue Market Share by Regions in 2022



- Figure 46. APAC Mass Loaded Vinyl Sound Barriers Sales Market Share by Type (2018-2023)
- Figure 47. APAC Mass Loaded Vinyl Sound Barriers Sales Market Share by Application (2018-2023)
- Figure 48. China Mass Loaded Vinyl Sound Barriers Revenue Growth 2018-2023 (\$ Millions)
- Figure 49. Japan Mass Loaded Vinyl Sound Barriers Revenue Growth 2018-2023 (\$ Millions)
- Figure 50. South Korea Mass Loaded Vinyl Sound Barriers Revenue Growth 2018-2023 (\$ Millions)
- Figure 51. Southeast Asia Mass Loaded Vinyl Sound Barriers Revenue Growth 2018-2023 (\$ Millions)
- Figure 52. India Mass Loaded Vinyl Sound Barriers Revenue Growth 2018-2023 (\$ Millions)
- Figure 53. Australia Mass Loaded Vinyl Sound Barriers Revenue Growth 2018-2023 (\$ Millions)
- Figure 54. China Taiwan Mass Loaded Vinyl Sound Barriers Revenue Growth 2018-2023 (\$ Millions)
- Figure 55. Europe Mass Loaded Vinyl Sound Barriers Sales Market Share by Country in 2022
- Figure 56. Europe Mass Loaded Vinyl Sound Barriers Revenue Market Share by Country in 2022
- Figure 57. Europe Mass Loaded Vinyl Sound Barriers Sales Market Share by Type (2018-2023)
- Figure 58. Europe Mass Loaded Vinyl Sound Barriers Sales Market Share by Application (2018-2023)
- Figure 59. Germany Mass Loaded Vinyl Sound Barriers Revenue Growth 2018-2023 (\$ Millions)
- Figure 60. France Mass Loaded Vinyl Sound Barriers Revenue Growth 2018-2023 (\$ Millions)
- Figure 61. UK Mass Loaded Vinyl Sound Barriers Revenue Growth 2018-2023 (\$ Millions)
- Figure 62. Italy Mass Loaded Vinyl Sound Barriers Revenue Growth 2018-2023 (\$ Millions)
- Figure 63. Russia Mass Loaded Vinyl Sound Barriers Revenue Growth 2018-2023 (\$ Millions)
- Figure 64. Middle East & Africa Mass Loaded Vinyl Sound Barriers Sales Market Share by Country in 2022
- Figure 65. Middle East & Africa Mass Loaded Vinyl Sound Barriers Revenue Market



Share by Country in 2022

Figure 66. Middle East & Africa Mass Loaded Vinyl Sound Barriers Sales Market Share by Type (2018-2023)

Figure 67. Middle East & Africa Mass Loaded Vinyl Sound Barriers Sales Market Share by Application (2018-2023)

Figure 68. Egypt Mass Loaded Vinyl Sound Barriers Revenue Growth 2018-2023 (\$ Millions)

Figure 69. South Africa Mass Loaded Vinyl Sound Barriers Revenue Growth 2018-2023 (\$ Millions)

Figure 70. Israel Mass Loaded Vinyl Sound Barriers Revenue Growth 2018-2023 (\$ Millions)

Figure 71. Turkey Mass Loaded Vinyl Sound Barriers Revenue Growth 2018-2023 (\$ Millions)

Figure 72. GCC Country Mass Loaded Vinyl Sound Barriers Revenue Growth 2018-2023 (\$ Millions)

Figure 73. Manufacturing Cost Structure Analysis of Mass Loaded Vinyl Sound Barriers in 2022

Figure 74. Manufacturing Process Analysis of Mass Loaded Vinyl Sound Barriers

Figure 75. Industry Chain Structure of Mass Loaded Vinyl Sound Barriers

Figure 76. Channels of Distribution

Figure 77. Global Mass Loaded Vinyl Sound Barriers Sales Market Forecast by Region (2024-2029)

Figure 78. Global Mass Loaded Vinyl Sound Barriers Revenue Market Share Forecast by Region (2024-2029)

Figure 79. Global Mass Loaded Vinyl Sound Barriers Sales Market Share Forecast by Type (2024-2029)

Figure 80. Global Mass Loaded Vinyl Sound Barriers Revenue Market Share Forecast by Type (2024-2029)

Figure 81. Global Mass Loaded Vinyl Sound Barriers Sales Market Share Forecast by Application (2024-2029)

Figure 82. Global Mass Loaded Vinyl Sound Barriers Revenue Market Share Forecast by Application (2024-2029)



I would like to order

Product name: Global Mass Loaded Vinyl Sound Barriers Market Growth 2023-2029

Product link: https://marketpublishers.com/r/G351A6C64D99EN.html

Price: US\$ 3,660.00 (Single User License / Electronic Delivery)

If you want to order Corporate License or Hard Copy, please, contact our Customer

Service:

info@marketpublishers.com

Payment

To pay by Credit Card (Visa, MasterCard, American Express, PayPal), please, click button on product page https://marketpublishers.com/r/G351A6C64D99EN.html

To pay by Wire Transfer, please, fill in your contact details in the form below:

First name:	
Last name:	
Email:	
Company:	
Address:	
City:	
Zip code:	
Country:	
Tel:	
Fax:	
Your message:	
	**All fields are required
	Custumer signature

Please, note that by ordering from marketpublishers.com you are agreeing to our Terms & Conditions at https://marketpublishers.com/docs/terms.html

To place an order via fax simply print this form, fill in the information below and fax the completed form to +44 20 7900 3970