

# **Global Masonry Saws Market Growth 2024-2030**

https://marketpublishers.com/r/G67D81E1682EN.html

Date: March 2024

Pages: 107

Price: US\$ 3,660.00 (Single User License)

ID: G67D81E1682EN

# **Abstracts**

The report requires updating with new data and is sent in 48 hours after order is placed.

According to our LPI (LP Information) latest study, the global Masonry Saws market size was valued at US\$ million in 2023. With growing demand in downstream market, the Masonry Saws is forecast to a readjusted size of US\$ million by 2030 with a CAGR of % during review period.

The research report highlights the growth potential of the global Masonry Saws market. Masonry Saws are expected to show stable growth in the future market. However, product differentiation, reducing costs, and supply chain optimization remain crucial for the widespread adoption of Masonry Saws. Market players need to invest in research and development, forge strategic partnerships, and align their offerings with evolving consumer preferences to capitalize on the immense opportunities presented by the Masonry Saws market.

Masonry saws are an essential component of any construction site for cutting bricks, stones, or construction blocks.

### Key Features:

The report on Masonry Saws market reflects various aspects and provide valuable insights into the industry.

Market Size and Growth: The research report provide an overview of the current size and growth of the Masonry Saws market. It may include historical data, market segmentation by Type (e.g., Portable Masonry Saws, Heavy-duty Masonry Saws), and regional breakdowns.



Market Drivers and Challenges: The report can identify and analyse the factors driving the growth of the Masonry Saws market, such as government regulations, environmental concerns, technological advancements, and changing consumer preferences. It can also highlight the challenges faced by the industry, including infrastructure limitations, range anxiety, and high upfront costs.

Competitive Landscape: The research report provides analysis of the competitive landscape within the Masonry Saws market. It includes profiles of key players, their market share, strategies, and product offerings. The report can also highlight emerging players and their potential impact on the market.

Technological Developments: The research report can delve into the latest technological developments in the Masonry Saws industry. This include advancements in Masonry Saws technology, Masonry Saws new entrants, Masonry Saws new investment, and other innovations that are shaping the future of Masonry Saws.

Downstream Procumbent Preference: The report can shed light on customer procumbent behaviour and adoption trends in the Masonry Saws market. It includes factors influencing customer 'purchasing decisions, preferences for Masonry Saws product.

Government Policies and Incentives: The research report analyse the impact of government policies and incentives on the Masonry Saws market. This may include an assessment of regulatory frameworks, subsidies, tax incentives, and other measures aimed at promoting Masonry Saws market. The report also evaluates the effectiveness of these policies in driving market growth.

Environmental Impact and Sustainability: The research report assess the environmental impact and sustainability aspects of the Masonry Saws market.

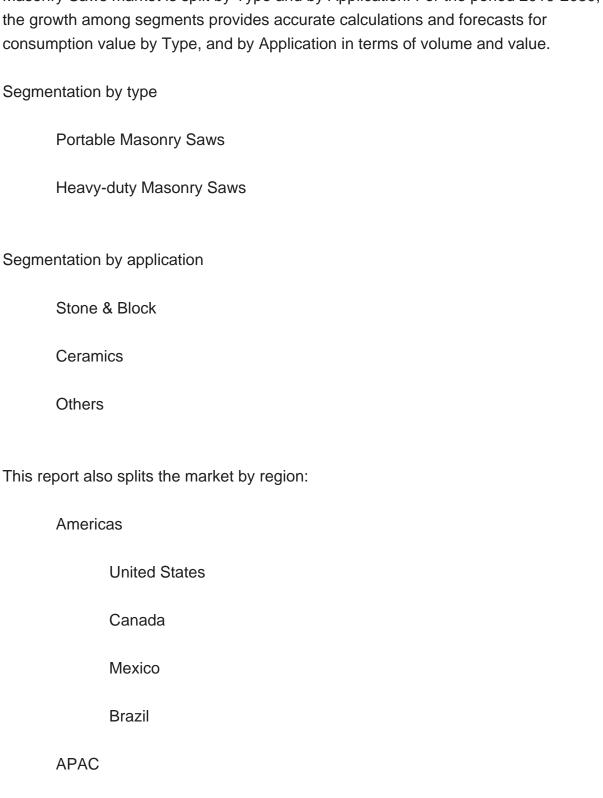
Market Forecasts and Future Outlook: Based on the analysis conducted, the research report provide market forecasts and outlook for the Masonry Saws industry. This includes projections of market size, growth rates, regional trends, and predictions on technological advancements and policy developments.

Recommendations and Opportunities: The report conclude with recommendations for industry stakeholders, policymakers, and investors. It highlights potential opportunities for market players to capitalize on emerging trends, overcome challenges, and contribute to the growth and development of the Masonry Saws market.



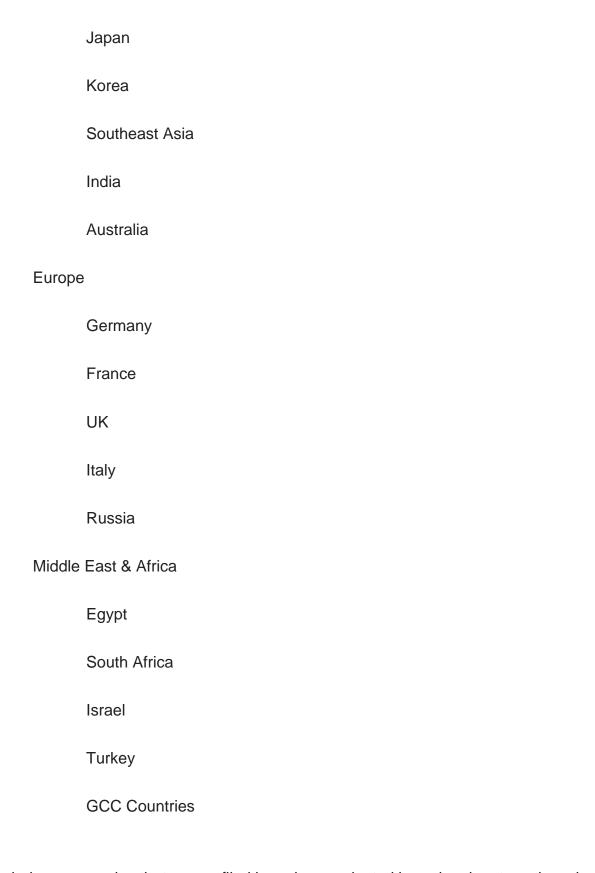
# Market Segmentation:

Masonry Saws market is split by Type and by Application. For the period 2019-2030, the growth among segments provides accurate calculations and forecasts for consumption value by Type, and by Application in terms of volume and value.



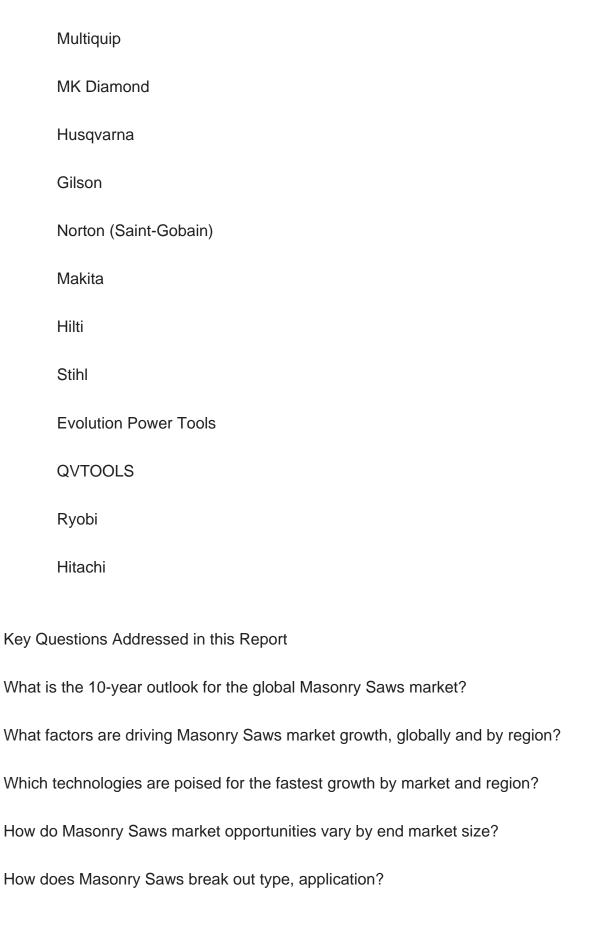
China





The below companies that are profiled have been selected based on inputs gathered from primary experts and analyzing the company's coverage, product portfolio, its market penetration.







# **Contents**

#### 1 SCOPE OF THE REPORT

- 1.1 Market Introduction
- 1.2 Years Considered
- 1.3 Research Objectives
- 1.4 Market Research Methodology
- 1.5 Research Process and Data Source
- 1.6 Economic Indicators
- 1.7 Currency Considered
- 1.8 Market Estimation Caveats

#### **2 EXECUTIVE SUMMARY**

- 2.1 World Market Overview
  - 2.1.1 Global Masonry Saws Annual Sales 2019-2030
- 2.1.2 World Current & Future Analysis for Masonry Saws by Geographic Region, 2019, 2023 & 2030
- 2.1.3 World Current & Future Analysis for Masonry Saws by Country/Region, 2019, 2023 & 2030
- 2.2 Masonry Saws Segment by Type
  - 2.2.1 Portable Masonry Saws
  - 2.2.2 Heavy-duty Masonry Saws
- 2.3 Masonry Saws Sales by Type
  - 2.3.1 Global Masonry Saws Sales Market Share by Type (2019-2024)
  - 2.3.2 Global Masonry Saws Revenue and Market Share by Type (2019-2024)
  - 2.3.3 Global Masonry Saws Sale Price by Type (2019-2024)
- 2.4 Masonry Saws Segment by Application
  - 2.4.1 Stone & Block
  - 2.4.2 Ceramics
  - 2.4.3 Others
- 2.5 Masonry Saws Sales by Application
  - 2.5.1 Global Masonry Saws Sale Market Share by Application (2019-2024)
  - 2.5.2 Global Masonry Saws Revenue and Market Share by Application (2019-2024)
  - 2.5.3 Global Masonry Saws Sale Price by Application (2019-2024)

## **3 GLOBAL MASONRY SAWS BY COMPANY**



- 3.1 Global Masonry Saws Breakdown Data by Company
  - 3.1.1 Global Masonry Saws Annual Sales by Company (2019-2024)
  - 3.1.2 Global Masonry Saws Sales Market Share by Company (2019-2024)
- 3.2 Global Masonry Saws Annual Revenue by Company (2019-2024)
- 3.2.1 Global Masonry Saws Revenue by Company (2019-2024)
- 3.2.2 Global Masonry Saws Revenue Market Share by Company (2019-2024)
- 3.3 Global Masonry Saws Sale Price by Company
- 3.4 Key Manufacturers Masonry Saws Producing Area Distribution, Sales Area, Product Type
  - 3.4.1 Key Manufacturers Masonry Saws Product Location Distribution
  - 3.4.2 Players Masonry Saws Products Offered
- 3.5 Market Concentration Rate Analysis
  - 3.5.1 Competition Landscape Analysis
  - 3.5.2 Concentration Ratio (CR3, CR5 and CR10) & (2019-2024)
- 3.6 New Products and Potential Entrants
- 3.7 Mergers & Acquisitions, Expansion

#### 4 WORLD HISTORIC REVIEW FOR MASONRY SAWS BY GEOGRAPHIC REGION

- 4.1 World Historic Masonry Saws Market Size by Geographic Region (2019-2024)
  - 4.1.1 Global Masonry Saws Annual Sales by Geographic Region (2019-2024)
- 4.1.2 Global Masonry Saws Annual Revenue by Geographic Region (2019-2024)
- 4.2 World Historic Masonry Saws Market Size by Country/Region (2019-2024)
  - 4.2.1 Global Masonry Saws Annual Sales by Country/Region (2019-2024)
- 4.2.2 Global Masonry Saws Annual Revenue by Country/Region (2019-2024)
- 4.3 Americas Masonry Saws Sales Growth
- 4.4 APAC Masonry Saws Sales Growth
- 4.5 Europe Masonry Saws Sales Growth
- 4.6 Middle East & Africa Masonry Saws Sales Growth

#### **5 AMERICAS**

- 5.1 Americas Masonry Saws Sales by Country
  - 5.1.1 Americas Masonry Saws Sales by Country (2019-2024)
  - 5.1.2 Americas Masonry Saws Revenue by Country (2019-2024)
- 5.2 Americas Masonry Saws Sales by Type
- 5.3 Americas Masonry Saws Sales by Application
- 5.4 United States
- 5.5 Canada



- 5.6 Mexico
- 5.7 Brazil

#### 6 APAC

- 6.1 APAC Masonry Saws Sales by Region
  - 6.1.1 APAC Masonry Saws Sales by Region (2019-2024)
  - 6.1.2 APAC Masonry Saws Revenue by Region (2019-2024)
- 6.2 APAC Masonry Saws Sales by Type
- 6.3 APAC Masonry Saws Sales by Application
- 6.4 China
- 6.5 Japan
- 6.6 South Korea
- 6.7 Southeast Asia
- 6.8 India
- 6.9 Australia
- 6.10 China Taiwan

#### **7 EUROPE**

- 7.1 Europe Masonry Saws by Country
  - 7.1.1 Europe Masonry Saws Sales by Country (2019-2024)
  - 7.1.2 Europe Masonry Saws Revenue by Country (2019-2024)
- 7.2 Europe Masonry Saws Sales by Type
- 7.3 Europe Masonry Saws Sales by Application
- 7.4 Germany
- 7.5 France
- 7.6 UK
- 7.7 Italy
- 7.8 Russia

#### **8 MIDDLE EAST & AFRICA**

- 8.1 Middle East & Africa Masonry Saws by Country
  - 8.1.1 Middle East & Africa Masonry Saws Sales by Country (2019-2024)
  - 8.1.2 Middle East & Africa Masonry Saws Revenue by Country (2019-2024)
- 8.2 Middle East & Africa Masonry Saws Sales by Type
- 8.3 Middle East & Africa Masonry Saws Sales by Application
- 8.4 Egypt



- 8.5 South Africa
- 8.6 Israel
- 8.7 Turkey
- 8.8 GCC Countries

# 9 MARKET DRIVERS, CHALLENGES AND TRENDS

- 9.1 Market Drivers & Growth Opportunities
- 9.2 Market Challenges & Risks
- 9.3 Industry Trends

## 10 MANUFACTURING COST STRUCTURE ANALYSIS

- 10.1 Raw Material and Suppliers
- 10.2 Manufacturing Cost Structure Analysis of Masonry Saws
- 10.3 Manufacturing Process Analysis of Masonry Saws
- 10.4 Industry Chain Structure of Masonry Saws

# 11 MARKETING, DISTRIBUTORS AND CUSTOMER

- 11.1 Sales Channel
  - 11.1.1 Direct Channels
  - 11.1.2 Indirect Channels
- 11.2 Masonry Saws Distributors
- 11.3 Masonry Saws Customer

# 12 WORLD FORECAST REVIEW FOR MASONRY SAWS BY GEOGRAPHIC REGION

- 12.1 Global Masonry Saws Market Size Forecast by Region
  - 12.1.1 Global Masonry Saws Forecast by Region (2025-2030)
- 12.1.2 Global Masonry Saws Annual Revenue Forecast by Region (2025-2030)
- 12.2 Americas Forecast by Country
- 12.3 APAC Forecast by Region
- 12.4 Europe Forecast by Country
- 12.5 Middle East & Africa Forecast by Country
- 12.6 Global Masonry Saws Forecast by Type
- 12.7 Global Masonry Saws Forecast by Application



## 13 KEY PLAYERS ANALYSIS

4	$\sim$	4	B 4	14.5			
1	٠.	1	Mι	Htt	$\cap$	1111	n
- 1	Ο.		171	aiti	ч	u	ν

- 13.1.1 Multiquip Company Information
- 13.1.2 Multiquip Masonry Saws Product Portfolios and Specifications
- 13.1.3 Multiquip Masonry Saws Sales, Revenue, Price and Gross Margin (2019-2024)
- 13.1.4 Multiquip Main Business Overview
- 13.1.5 Multiquip Latest Developments
- 13.2 MK Diamond
  - 13.2.1 MK Diamond Company Information
  - 13.2.2 MK Diamond Masonry Saws Product Portfolios and Specifications
  - 13.2.3 MK Diamond Masonry Saws Sales, Revenue, Price and Gross Margin

## (2019-2024)

- 13.2.4 MK Diamond Main Business Overview
- 13.2.5 MK Diamond Latest Developments

# 13.3 Husqvarna

- 13.3.1 Husqvarna Company Information
- 13.3.2 Husqvarna Masonry Saws Product Portfolios and Specifications
- 13.3.3 Husqvarna Masonry Saws Sales, Revenue, Price and Gross Margin (2019-2024)
  - 13.3.4 Husqvarna Main Business Overview
  - 13.3.5 Husqvarna Latest Developments
- 13.4 Gilson
  - 13.4.1 Gilson Company Information
  - 13.4.2 Gilson Masonry Saws Product Portfolios and Specifications
  - 13.4.3 Gilson Masonry Saws Sales, Revenue, Price and Gross Margin (2019-2024)
  - 13.4.4 Gilson Main Business Overview
  - 13.4.5 Gilson Latest Developments
- 13.5 Norton (Saint-Gobain)
  - 13.5.1 Norton (Saint-Gobain) Company Information
  - 13.5.2 Norton (Saint-Gobain) Masonry Saws Product Portfolios and Specifications
- 13.5.3 Norton (Saint-Gobain) Masonry Saws Sales, Revenue, Price and Gross Margin (2019-2024)
  - 13.5.4 Norton (Saint-Gobain) Main Business Overview
  - 13.5.5 Norton (Saint-Gobain) Latest Developments
- 13.6 Makita
  - 13.6.1 Makita Company Information
  - 13.6.2 Makita Masonry Saws Product Portfolios and Specifications
  - 13.6.3 Makita Masonry Saws Sales, Revenue, Price and Gross Margin (2019-2024)



- 13.6.4 Makita Main Business Overview
- 13.6.5 Makita Latest Developments
- 13.7 Hilti
  - 13.7.1 Hilti Company Information
  - 13.7.2 Hilti Masonry Saws Product Portfolios and Specifications
  - 13.7.3 Hilti Masonry Saws Sales, Revenue, Price and Gross Margin (2019-2024)
  - 13.7.4 Hilti Main Business Overview
  - 13.7.5 Hilti Latest Developments
- 13.8 Stihl
  - 13.8.1 Stihl Company Information
  - 13.8.2 Stihl Masonry Saws Product Portfolios and Specifications
  - 13.8.3 Stihl Masonry Saws Sales, Revenue, Price and Gross Margin (2019-2024)
  - 13.8.4 Stihl Main Business Overview
  - 13.8.5 Stihl Latest Developments
- 13.9 Evolution Power Tools
  - 13.9.1 Evolution Power Tools Company Information
  - 13.9.2 Evolution Power Tools Masonry Saws Product Portfolios and Specifications
- 13.9.3 Evolution Power Tools Masonry Saws Sales, Revenue, Price and Gross Margin (2019-2024)
  - 13.9.4 Evolution Power Tools Main Business Overview
  - 13.9.5 Evolution Power Tools Latest Developments
- **13.10 QVTOOLS** 
  - 13.10.1 QVTOOLS Company Information
  - 13.10.2 QVTOOLS Masonry Saws Product Portfolios and Specifications
- 13.10.3 QVTOOLS Masonry Saws Sales, Revenue, Price and Gross Margin (2019-2024)
  - 13.10.4 QVTOOLS Main Business Overview
  - 13.10.5 QVTOOLS Latest Developments
- 13.11 Ryobi
  - 13.11.1 Ryobi Company Information
  - 13.11.2 Ryobi Masonry Saws Product Portfolios and Specifications
  - 13.11.3 Ryobi Masonry Saws Sales, Revenue, Price and Gross Margin (2019-2024)
  - 13.11.4 Ryobi Main Business Overview
  - 13.11.5 Ryobi Latest Developments
- 13.12 Hitachi
- 13.12.1 Hitachi Company Information
- 13.12.2 Hitachi Masonry Saws Product Portfolios and Specifications
- 13.12.3 Hitachi Masonry Saws Sales, Revenue, Price and Gross Margin (2019-2024)
- 13.12.4 Hitachi Main Business Overview



# 13.12.5 Hitachi Latest Developments

# 14 RESEARCH FINDINGS AND CONCLUSION



# **List Of Tables**

#### LIST OF TABLES

- Table 1. Masonry Saws Annual Sales CAGR by Geographic Region (2019, 2023 &
- 2030) & (\$ millions)
- Table 2. Masonry Saws Annual Sales CAGR by Country/Region (2019, 2023 & 2030) & (\$ millions)
- Table 3. Major Players of Portable Masonry Saws
- Table 4. Major Players of Heavy-duty Masonry Saws
- Table 5. Global Masonry Saws Sales by Type (2019-2024) & (K Units)
- Table 6. Global Masonry Saws Sales Market Share by Type (2019-2024)
- Table 7. Global Masonry Saws Revenue by Type (2019-2024) & (\$ million)
- Table 8. Global Masonry Saws Revenue Market Share by Type (2019-2024)
- Table 9. Global Masonry Saws Sale Price by Type (2019-2024) & (USD/Unit)
- Table 10. Global Masonry Saws Sales by Application (2019-2024) & (K Units)
- Table 11. Global Masonry Saws Sales Market Share by Application (2019-2024)
- Table 12. Global Masonry Saws Revenue by Application (2019-2024)
- Table 13. Global Masonry Saws Revenue Market Share by Application (2019-2024)
- Table 14. Global Masonry Saws Sale Price by Application (2019-2024) & (USD/Unit)
- Table 15. Global Masonry Saws Sales by Company (2019-2024) & (K Units)
- Table 16. Global Masonry Saws Sales Market Share by Company (2019-2024)
- Table 17. Global Masonry Saws Revenue by Company (2019-2024) (\$ Millions)
- Table 18. Global Masonry Saws Revenue Market Share by Company (2019-2024)
- Table 19. Global Masonry Saws Sale Price by Company (2019-2024) & (USD/Unit)
- Table 20. Key Manufacturers Masonry Saws Producing Area Distribution and Sales Area
- Table 21. Players Masonry Saws Products Offered
- Table 22. Masonry Saws Concentration Ratio (CR3, CR5 and CR10) & (2019-2024)
- Table 23. New Products and Potential Entrants
- Table 24. Mergers & Acquisitions, Expansion
- Table 25. Global Masonry Saws Sales by Geographic Region (2019-2024) & (K Units)
- Table 26. Global Masonry Saws Sales Market Share Geographic Region (2019-2024)
- Table 27. Global Masonry Saws Revenue by Geographic Region (2019-2024) & (\$ millions)
- Table 28. Global Masonry Saws Revenue Market Share by Geographic Region (2019-2024)
- Table 29. Global Masonry Saws Sales by Country/Region (2019-2024) & (K Units)
- Table 30. Global Masonry Saws Sales Market Share by Country/Region (2019-2024)



- Table 31. Global Masonry Saws Revenue by Country/Region (2019-2024) & (\$ millions)
- Table 32. Global Masonry Saws Revenue Market Share by Country/Region (2019-2024)
- Table 33. Americas Masonry Saws Sales by Country (2019-2024) & (K Units)
- Table 34. Americas Masonry Saws Sales Market Share by Country (2019-2024)
- Table 35. Americas Masonry Saws Revenue by Country (2019-2024) & (\$ Millions)
- Table 36. Americas Masonry Saws Revenue Market Share by Country (2019-2024)
- Table 37. Americas Masonry Saws Sales by Type (2019-2024) & (K Units)
- Table 38. Americas Masonry Saws Sales by Application (2019-2024) & (K Units)
- Table 39. APAC Masonry Saws Sales by Region (2019-2024) & (K Units)
- Table 40. APAC Masonry Saws Sales Market Share by Region (2019-2024)
- Table 41. APAC Masonry Saws Revenue by Region (2019-2024) & (\$ Millions)
- Table 42. APAC Masonry Saws Revenue Market Share by Region (2019-2024)
- Table 43. APAC Masonry Saws Sales by Type (2019-2024) & (K Units)
- Table 44. APAC Masonry Saws Sales by Application (2019-2024) & (K Units)
- Table 45. Europe Masonry Saws Sales by Country (2019-2024) & (K Units)
- Table 46. Europe Masonry Saws Sales Market Share by Country (2019-2024)
- Table 47. Europe Masonry Saws Revenue by Country (2019-2024) & (\$ Millions)
- Table 48. Europe Masonry Saws Revenue Market Share by Country (2019-2024)
- Table 49. Europe Masonry Saws Sales by Type (2019-2024) & (K Units)
- Table 50. Europe Masonry Saws Sales by Application (2019-2024) & (K Units)
- Table 51. Middle East & Africa Masonry Saws Sales by Country (2019-2024) & (K Units)
- Table 52. Middle East & Africa Masonry Saws Sales Market Share by Country (2019-2024)
- Table 53. Middle East & Africa Masonry Saws Revenue by Country (2019-2024) & (\$ Millions)
- Table 54. Middle East & Africa Masonry Saws Revenue Market Share by Country (2019-2024)
- Table 55. Middle East & Africa Masonry Saws Sales by Type (2019-2024) & (K Units)
- Table 56. Middle East & Africa Masonry Saws Sales by Application (2019-2024) & (K Units)
- Table 57. Key Market Drivers & Growth Opportunities of Masonry Saws
- Table 58. Key Market Challenges & Risks of Masonry Saws
- Table 59. Key Industry Trends of Masonry Saws
- Table 60. Masonry Saws Raw Material
- Table 61. Key Suppliers of Raw Materials
- Table 62. Masonry Saws Distributors List
- Table 63. Masonry Saws Customer List



- Table 64. Global Masonry Saws Sales Forecast by Region (2025-2030) & (K Units)
- Table 65. Global Masonry Saws Revenue Forecast by Region (2025-2030) & (\$ millions)
- Table 66. Americas Masonry Saws Sales Forecast by Country (2025-2030) & (K Units)
- Table 67. Americas Masonry Saws Revenue Forecast by Country (2025-2030) & (\$ millions)
- Table 68. APAC Masonry Saws Sales Forecast by Region (2025-2030) & (K Units)
- Table 69. APAC Masonry Saws Revenue Forecast by Region (2025-2030) & (\$ millions)
- Table 70. Europe Masonry Saws Sales Forecast by Country (2025-2030) & (K Units)
- Table 71. Europe Masonry Saws Revenue Forecast by Country (2025-2030) & (\$ millions)
- Table 72. Middle East & Africa Masonry Saws Sales Forecast by Country (2025-2030) & (K Units)
- Table 73. Middle East & Africa Masonry Saws Revenue Forecast by Country (2025-2030) & (\$ millions)
- Table 74. Global Masonry Saws Sales Forecast by Type (2025-2030) & (K Units)
- Table 75. Global Masonry Saws Revenue Forecast by Type (2025-2030) & (\$ Millions)
- Table 76. Global Masonry Saws Sales Forecast by Application (2025-2030) & (K Units)
- Table 77. Global Masonry Saws Revenue Forecast by Application (2025-2030) & (\$ Millions)
- Table 78. Multiquip Basic Information, Masonry Saws Manufacturing Base, Sales Area and Its Competitors
- Table 79. Multiquip Masonry Saws Product Portfolios and Specifications
- Table 80. Multiquip Masonry Saws Sales (K Units), Revenue (\$ Million), Price (USD/Unit) and Gross Margin (2019-2024)
- Table 81. Multiquip Main Business
- Table 82. Multiquip Latest Developments
- Table 83. MK Diamond Basic Information, Masonry Saws Manufacturing Base, Sales Area and Its Competitors
- Table 84. MK Diamond Masonry Saws Product Portfolios and Specifications
- Table 85. MK Diamond Masonry Saws Sales (K Units), Revenue (\$ Million), Price (USD/Unit) and Gross Margin (2019-2024)
- Table 86. MK Diamond Main Business
- Table 87. MK Diamond Latest Developments
- Table 88. Husqvarna Basic Information, Masonry Saws Manufacturing Base, Sales Area and Its Competitors
- Table 89. Husqvarna Masonry Saws Product Portfolios and Specifications
- Table 90. Husqvarna Masonry Saws Sales (K Units), Revenue (\$ Million), Price



(USD/Unit) and Gross Margin (2019-2024)

Table 91. Husqvarna Main Business

Table 92. Husqvarna Latest Developments

Table 93. Gilson Basic Information, Masonry Saws Manufacturing Base, Sales Area and Its Competitors

Table 94. Gilson Masonry Saws Product Portfolios and Specifications

Table 95. Gilson Masonry Saws Sales (K Units), Revenue (\$ Million), Price (USD/Unit) and Gross Margin (2019-2024)

Table 96. Gilson Main Business

Table 97. Gilson Latest Developments

Table 98. Norton (Saint-Gobain) Basic Information, Masonry Saws Manufacturing Base,

Sales Area and Its Competitors

Table 99. Norton (Saint-Gobain) Masonry Saws Product Portfolios and Specifications

Table 100. Norton (Saint-Gobain) Masonry Saws Sales (K Units), Revenue (\$ Million),

Price (USD/Unit) and Gross Margin (2019-2024)

Table 101. Norton (Saint-Gobain) Main Business

Table 102. Norton (Saint-Gobain) Latest Developments

Table 103. Makita Basic Information, Masonry Saws Manufacturing Base, Sales Area and Its Competitors

Table 104. Makita Masonry Saws Product Portfolios and Specifications

Table 105. Makita Masonry Saws Sales (K Units), Revenue (\$ Million), Price (USD/Unit) and Gross Margin (2019-2024)

Table 106. Makita Main Business

Table 107. Makita Latest Developments

Table 108. Hilti Basic Information, Masonry Saws Manufacturing Base, Sales Area and Its Competitors

Table 109. Hilti Masonry Saws Product Portfolios and Specifications

Table 110. Hilti Masonry Saws Sales (K Units), Revenue (\$ Million), Price (USD/Unit) and Gross Margin (2019-2024)

Table 111. Hilti Main Business

Table 112. Hilti Latest Developments

Table 113. Stihl Basic Information, Masonry Saws Manufacturing Base, Sales Area and Its Competitors

Table 114. Stihl Masonry Saws Product Portfolios and Specifications

Table 115. Stihl Masonry Saws Sales (K Units), Revenue (\$ Million), Price (USD/Unit) and Gross Margin (2019-2024)

Table 116. Stihl Main Business

Table 117. Stihl Latest Developments

Table 118. Evolution Power Tools Basic Information, Masonry Saws Manufacturing



Base, Sales Area and Its Competitors

Table 119. Evolution Power Tools Masonry Saws Product Portfolios and Specifications

Table 120. Evolution Power Tools Masonry Saws Sales (K Units), Revenue (\$ Million),

Price (USD/Unit) and Gross Margin (2019-2024)

Table 121. Evolution Power Tools Main Business

Table 122. Evolution Power Tools Latest Developments

Table 123. QVTOOLS Basic Information, Masonry Saws Manufacturing Base, Sales Area and Its Competitors

Table 124. QVTOOLS Masonry Saws Product Portfolios and Specifications

Table 125. QVTOOLS Masonry Saws Sales (K Units), Revenue (\$ Million), Price

(USD/Unit) and Gross Margin (2019-2024)

Table 126. QVTOOLS Main Business

Table 127. QVTOOLS Latest Developments

Table 128. Ryobi Basic Information, Masonry Saws Manufacturing Base, Sales Area and Its Competitors

Table 129. Ryobi Masonry Saws Product Portfolios and Specifications

Table 130. Ryobi Masonry Saws Sales (K Units), Revenue (\$ Million), Price (USD/Unit) and Gross Margin (2019-2024)

Table 131. Ryobi Main Business

Table 132. Ryobi Latest Developments

Table 133. Hitachi Basic Information, Masonry Saws Manufacturing Base, Sales Area and Its Competitors

Table 134. Hitachi Masonry Saws Product Portfolios and Specifications

Table 135. Hitachi Masonry Saws Sales (K Units), Revenue (\$ Million), Price (USD/Unit) and Gross Margin (2019-2024)

Table 136. Hitachi Main Business

Table 137. Hitachi Latest Developments



# **List Of Figures**

#### LIST OF FIGURES

- Figure 1. Picture of Masonry Saws
- Figure 2. Masonry Saws Report Years Considered
- Figure 3. Research Objectives
- Figure 4. Research Methodology
- Figure 5. Research Process and Data Source
- Figure 6. Global Masonry Saws Sales Growth Rate 2019-2030 (K Units)
- Figure 7. Global Masonry Saws Revenue Growth Rate 2019-2030 (\$ Millions)
- Figure 8. Masonry Saws Sales by Region (2019, 2023 & 2030) & (\$ Millions)
- Figure 9. Product Picture of Portable Masonry Saws
- Figure 10. Product Picture of Heavy-duty Masonry Saws
- Figure 11. Global Masonry Saws Sales Market Share by Type in 2023
- Figure 12. Global Masonry Saws Revenue Market Share by Type (2019-2024)
- Figure 13. Masonry Saws Consumed in Stone & Block
- Figure 14. Global Masonry Saws Market: Stone & Block (2019-2024) & (K Units)
- Figure 15. Masonry Saws Consumed in Ceramics
- Figure 16. Global Masonry Saws Market: Ceramics (2019-2024) & (K Units)
- Figure 17. Masonry Saws Consumed in Others
- Figure 18. Global Masonry Saws Market: Others (2019-2024) & (K Units)
- Figure 19. Global Masonry Saws Sales Market Share by Application (2023)
- Figure 20. Global Masonry Saws Revenue Market Share by Application in 2023
- Figure 21. Masonry Saws Sales Market by Company in 2023 (K Units)
- Figure 22. Global Masonry Saws Sales Market Share by Company in 2023
- Figure 23. Masonry Saws Revenue Market by Company in 2023 (\$ Million)
- Figure 24. Global Masonry Saws Revenue Market Share by Company in 2023
- Figure 25. Global Masonry Saws Sales Market Share by Geographic Region (2019-2024)
- Figure 26. Global Masonry Saws Revenue Market Share by Geographic Region in 2023
- Figure 27. Americas Masonry Saws Sales 2019-2024 (K Units)
- Figure 28. Americas Masonry Saws Revenue 2019-2024 (\$ Millions)
- Figure 29. APAC Masonry Saws Sales 2019-2024 (K Units)
- Figure 30. APAC Masonry Saws Revenue 2019-2024 (\$ Millions)
- Figure 31. Europe Masonry Saws Sales 2019-2024 (K Units)
- Figure 32. Europe Masonry Saws Revenue 2019-2024 (\$ Millions)
- Figure 33. Middle East & Africa Masonry Saws Sales 2019-2024 (K Units)
- Figure 34. Middle East & Africa Masonry Saws Revenue 2019-2024 (\$ Millions)



- Figure 35. Americas Masonry Saws Sales Market Share by Country in 2023
- Figure 36. Americas Masonry Saws Revenue Market Share by Country in 2023
- Figure 37. Americas Masonry Saws Sales Market Share by Type (2019-2024)
- Figure 38. Americas Masonry Saws Sales Market Share by Application (2019-2024)
- Figure 39. United States Masonry Saws Revenue Growth 2019-2024 (\$ Millions)
- Figure 40. Canada Masonry Saws Revenue Growth 2019-2024 (\$ Millions)
- Figure 41. Mexico Masonry Saws Revenue Growth 2019-2024 (\$ Millions)
- Figure 42. Brazil Masonry Saws Revenue Growth 2019-2024 (\$ Millions)
- Figure 43. APAC Masonry Saws Sales Market Share by Region in 2023
- Figure 44. APAC Masonry Saws Revenue Market Share by Regions in 2023
- Figure 45. APAC Masonry Saws Sales Market Share by Type (2019-2024)
- Figure 46. APAC Masonry Saws Sales Market Share by Application (2019-2024)
- Figure 47. China Masonry Saws Revenue Growth 2019-2024 (\$ Millions)
- Figure 48. Japan Masonry Saws Revenue Growth 2019-2024 (\$ Millions)
- Figure 49. South Korea Masonry Saws Revenue Growth 2019-2024 (\$ Millions)
- Figure 50. Southeast Asia Masonry Saws Revenue Growth 2019-2024 (\$ Millions)
- Figure 51. India Masonry Saws Revenue Growth 2019-2024 (\$ Millions)
- Figure 52. Australia Masonry Saws Revenue Growth 2019-2024 (\$ Millions)
- Figure 53. China Taiwan Masonry Saws Revenue Growth 2019-2024 (\$ Millions)
- Figure 54. Europe Masonry Saws Sales Market Share by Country in 2023
- Figure 55. Europe Masonry Saws Revenue Market Share by Country in 2023
- Figure 56. Europe Masonry Saws Sales Market Share by Type (2019-2024)
- Figure 57. Europe Masonry Saws Sales Market Share by Application (2019-2024)
- Figure 58. Germany Masonry Saws Revenue Growth 2019-2024 (\$ Millions)
- Figure 59. France Masonry Saws Revenue Growth 2019-2024 (\$ Millions)
- Figure 60. UK Masonry Saws Revenue Growth 2019-2024 (\$ Millions)
- Figure 61. Italy Masonry Saws Revenue Growth 2019-2024 (\$ Millions)
- Figure 62. Russia Masonry Saws Revenue Growth 2019-2024 (\$ Millions)
- Figure 63. Middle East & Africa Masonry Saws Sales Market Share by Country in 2023
- Figure 64. Middle East & Africa Masonry Saws Revenue Market Share by Country in 2023
- Figure 65. Middle East & Africa Masonry Saws Sales Market Share by Type (2019-2024)
- Figure 66. Middle East & Africa Masonry Saws Sales Market Share by Application (2019-2024)
- Figure 67. Egypt Masonry Saws Revenue Growth 2019-2024 (\$ Millions)
- Figure 68. South Africa Masonry Saws Revenue Growth 2019-2024 (\$ Millions)
- Figure 69. Israel Masonry Saws Revenue Growth 2019-2024 (\$ Millions)
- Figure 70. Turkey Masonry Saws Revenue Growth 2019-2024 (\$ Millions)



- Figure 71. GCC Country Masonry Saws Revenue Growth 2019-2024 (\$ Millions)
- Figure 72. Manufacturing Cost Structure Analysis of Masonry Saws in 2023
- Figure 73. Manufacturing Process Analysis of Masonry Saws
- Figure 74. Industry Chain Structure of Masonry Saws
- Figure 75. Channels of Distribution
- Figure 76. Global Masonry Saws Sales Market Forecast by Region (2025-2030)
- Figure 77. Global Masonry Saws Revenue Market Share Forecast by Region (2025-2030)
- Figure 78. Global Masonry Saws Sales Market Share Forecast by Type (2025-2030)
- Figure 79. Global Masonry Saws Revenue Market Share Forecast by Type (2025-2030)
- Figure 80. Global Masonry Saws Sales Market Share Forecast by Application (2025-2030)
- Figure 81. Global Masonry Saws Revenue Market Share Forecast by Application (2025-2030)



## I would like to order

Product name: Global Masonry Saws Market Growth 2024-2030

Product link: <a href="https://marketpublishers.com/r/G67D81E1682EN.html">https://marketpublishers.com/r/G67D81E1682EN.html</a>

Price: US\$ 3,660.00 (Single User License / Electronic Delivery)

If you want to order Corporate License or Hard Copy, please, contact our Customer

Service:

info@marketpublishers.com

# **Payment**

To pay by Credit Card (Visa, MasterCard, American Express, PayPal), please, click button on product page <a href="https://marketpublishers.com/r/G67D81E1682EN.html">https://marketpublishers.com/r/G67D81E1682EN.html</a>

To pay by Wire Transfer, please, fill in your contact details in the form below:

First name:						
Last name:						
Email:						
Company:						
Address:						
City:						
Zip code:						
Country:						
Tel:						
Fax:						
Your message:						
	**All fields are required					
	Custumer signature					

Please, note that by ordering from marketpublishers.com you are agreeing to our Terms & Conditions at <a href="https://marketpublishers.com/docs/terms.html">https://marketpublishers.com/docs/terms.html</a>

To place an order via fax simply print this form, fill in the information below and fax the completed form to +44 20 7900 3970