

# Global Marine Soft-Sided Coolers Market Growth 2024-2030

https://marketpublishers.com/r/GD9DE85A525FEN.html

Date: June 2024

Pages: 86

Price: US\$ 3,660.00 (Single User License)

ID: GD9DE85A525FEN

# **Abstracts**

The report requires updating with new data and is sent in 48 hours after order is placed.

According to our LPI (LP Information) latest study, the global Marine Soft-Sided Coolers market size was valued at US\$ million in 2023. With growing demand in downstream market, the Marine Soft-Sided Coolers is forecast to a readjusted size of US\$ million by 2030 with a CAGR of % during review period.

The research report highlights the growth potential of the global Marine Soft-Sided Coolers market. Marine Soft-Sided Coolers are expected to show stable growth in the future market. However, product differentiation, reducing costs, and supply chain optimization remain crucial for the widespread adoption of Marine Soft-Sided Coolers. Market players need to invest in research and development, forge strategic partnerships, and align their offerings with evolving consumer preferences to capitalize on the immense opportunities presented by the Marine Soft-Sided Coolers market.

# Key Features:

The report on Marine Soft-Sided Coolers market reflects various aspects and provide valuable insights into the industry.

Market Size and Growth: The research report provide an overview of the current size and growth of the Marine Soft-Sided Coolers market. It may include historical data, market segmentation by Type (e.g., Small Capacity, Medium Capacity), and regional breakdowns.

Market Drivers and Challenges: The report can identify and analyse the factors driving



the growth of the Marine Soft-Sided Coolers market, such as government regulations, environmental concerns, technological advancements, and changing consumer preferences. It can also highlight the challenges faced by the industry, including infrastructure limitations, range anxiety, and high upfront costs.

Competitive Landscape: The research report provides analysis of the competitive landscape within the Marine Soft-Sided Coolers market. It includes profiles of key players, their market share, strategies, and product offerings. The report can also highlight emerging players and their potential impact on the market.

Technological Developments: The research report can delve into the latest technological developments in the Marine Soft-Sided Coolers industry. This include advancements in Marine Soft-Sided Coolers technology, Marine Soft-Sided Coolers new entrants, Marine Soft-Sided Coolers new investment, and other innovations that are shaping the future of Marine Soft-Sided Coolers.

Downstream Procumbent Preference: The report can shed light on customer procumbent behaviour and adoption trends in the Marine Soft-Sided Coolers market. It includes factors influencing customer 'purchasing decisions, preferences for Marine Soft-Sided Coolers product.

Government Policies and Incentives: The research report analyse the impact of government policies and incentives on the Marine Soft-Sided Coolers market. This may include an assessment of regulatory frameworks, subsidies, tax incentives, and other measures aimed at promoting Marine Soft-Sided Coolers market. The report also evaluates the effectiveness of these policies in driving market growth.

Environmental Impact and Sustainability: The research report assess the environmental impact and sustainability aspects of the Marine Soft-Sided Coolers market.

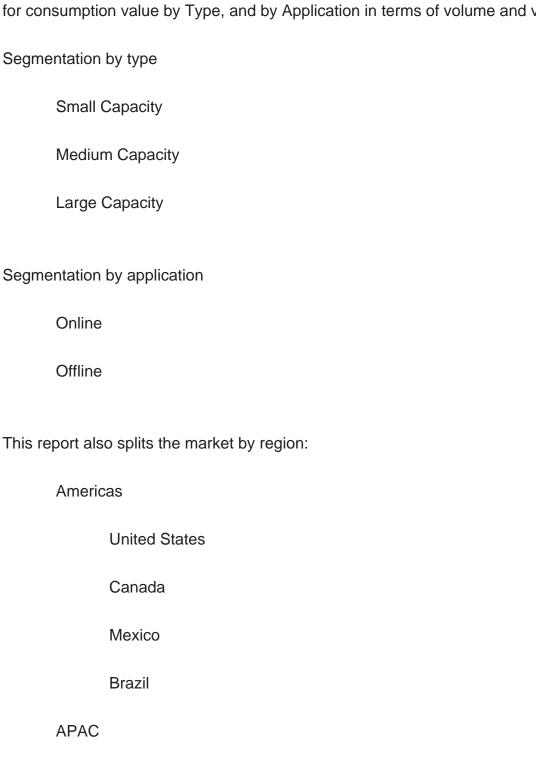
Market Forecasts and Future Outlook: Based on the analysis conducted, the research report provide market forecasts and outlook for the Marine Soft-Sided Coolers industry. This includes projections of market size, growth rates, regional trends, and predictions on technological advancements and policy developments.

Recommendations and Opportunities: The report conclude with recommendations for industry stakeholders, policymakers, and investors. It highlights potential opportunities for market players to capitalize on emerging trends, overcome challenges, and contribute to the growth and development of the Marine Soft-Sided Coolers market.



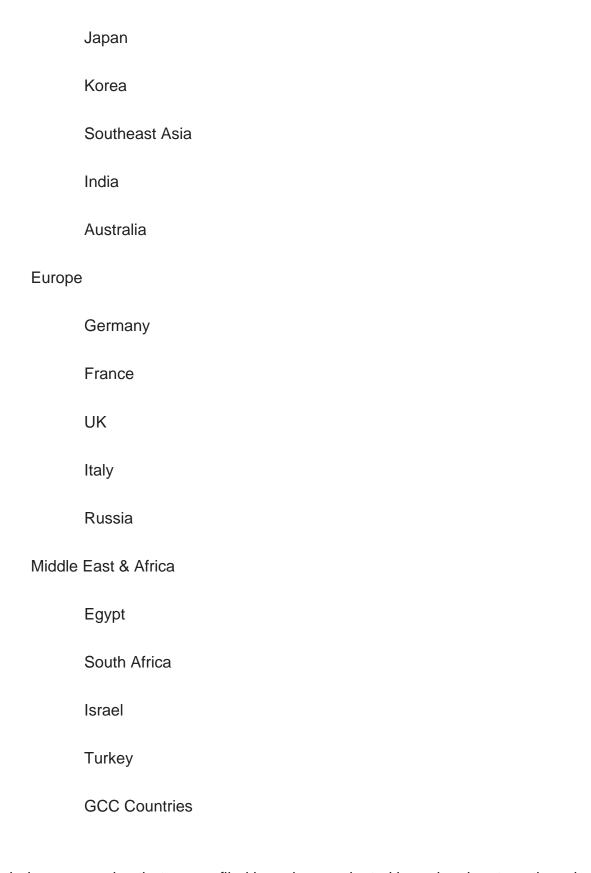
# Market Segmentation:

Marine Soft-Sided Coolers market is split by Type and by Application. For the period 2019-2030, the growth among segments provides accurate calculations and forecasts for consumption value by Type, and by Application in terms of volume and value.



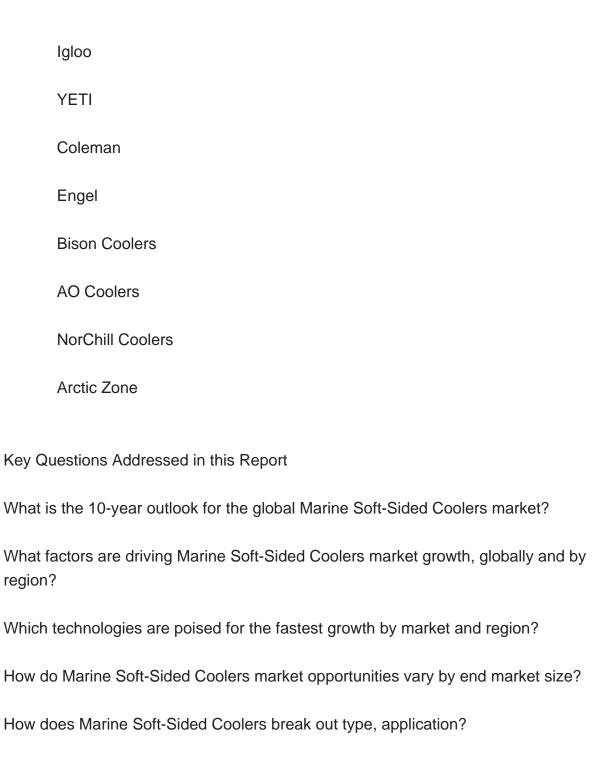
China





The below companies that are profiled have been selected based on inputs gathered from primary experts and analyzing the company's coverage, product portfolio, its market penetration.







# **Contents**

#### 1 SCOPE OF THE REPORT

- 1.1 Market Introduction
- 1.2 Years Considered
- 1.3 Research Objectives
- 1.4 Market Research Methodology
- 1.5 Research Process and Data Source
- 1.6 Economic Indicators
- 1.7 Currency Considered
- 1.8 Market Estimation Caveats

### **2 EXECUTIVE SUMMARY**

- 2.1 World Market Overview
  - 2.1.1 Global Marine Soft-Sided Coolers Annual Sales 2019-2030
- 2.1.2 World Current & Future Analysis for Marine Soft-Sided Coolers by Geographic Region, 2019, 2023 & 2030
- 2.1.3 World Current & Future Analysis for Marine Soft-Sided Coolers by Country/Region, 2019, 2023 & 2030
- 2.2 Marine Soft-Sided Coolers Segment by Type
  - 2.2.1 Small Capacity
  - 2.2.2 Medium Capacity
  - 2.2.3 Large Capacity
- 2.3 Marine Soft-Sided Coolers Sales by Type
  - 2.3.1 Global Marine Soft-Sided Coolers Sales Market Share by Type (2019-2024)
- 2.3.2 Global Marine Soft-Sided Coolers Revenue and Market Share by Type (2019-2024)
- 2.3.3 Global Marine Soft-Sided Coolers Sale Price by Type (2019-2024)
- 2.4 Marine Soft-Sided Coolers Segment by Application
  - 2.4.1 Online
  - 2.4.2 Offline
- 2.5 Marine Soft-Sided Coolers Sales by Application
- 2.5.1 Global Marine Soft-Sided Coolers Sale Market Share by Application (2019-2024)
- 2.5.2 Global Marine Soft-Sided Coolers Revenue and Market Share by Application (2019-2024)
  - 2.5.3 Global Marine Soft-Sided Coolers Sale Price by Application (2019-2024)



#### 3 GLOBAL MARINE SOFT-SIDED COOLERS BY COMPANY

- 3.1 Global Marine Soft-Sided Coolers Breakdown Data by Company
  - 3.1.1 Global Marine Soft-Sided Coolers Annual Sales by Company (2019-2024)
  - 3.1.2 Global Marine Soft-Sided Coolers Sales Market Share by Company (2019-2024)
- 3.2 Global Marine Soft-Sided Coolers Annual Revenue by Company (2019-2024)
  - 3.2.1 Global Marine Soft-Sided Coolers Revenue by Company (2019-2024)
- 3.2.2 Global Marine Soft-Sided Coolers Revenue Market Share by Company (2019-2024)
- 3.3 Global Marine Soft-Sided Coolers Sale Price by Company
- 3.4 Key Manufacturers Marine Soft-Sided Coolers Producing Area Distribution, Sales Area, Product Type
  - 3.4.1 Key Manufacturers Marine Soft-Sided Coolers Product Location Distribution
  - 3.4.2 Players Marine Soft-Sided Coolers Products Offered
- 3.5 Market Concentration Rate Analysis
  - 3.5.1 Competition Landscape Analysis
  - 3.5.2 Concentration Ratio (CR3, CR5 and CR10) & (2019-2024)
- 3.6 New Products and Potential Entrants
- 3.7 Mergers & Acquisitions, Expansion

# 4 WORLD HISTORIC REVIEW FOR MARINE SOFT-SIDED COOLERS BY GEOGRAPHIC REGION

- 4.1 World Historic Marine Soft-Sided Coolers Market Size by Geographic Region (2019-2024)
- 4.1.1 Global Marine Soft-Sided Coolers Annual Sales by Geographic Region (2019-2024)
- 4.1.2 Global Marine Soft-Sided Coolers Annual Revenue by Geographic Region (2019-2024)
- 4.2 World Historic Marine Soft-Sided Coolers Market Size by Country/Region (2019-2024)
  - 4.2.1 Global Marine Soft-Sided Coolers Annual Sales by Country/Region (2019-2024)
- 4.2.2 Global Marine Soft-Sided Coolers Annual Revenue by Country/Region (2019-2024)
- 4.3 Americas Marine Soft-Sided Coolers Sales Growth
- 4.4 APAC Marine Soft-Sided Coolers Sales Growth
- 4.5 Europe Marine Soft-Sided Coolers Sales Growth
- 4.6 Middle East & Africa Marine Soft-Sided Coolers Sales Growth



# **5 AMERICAS**

- 5.1 Americas Marine Soft-Sided Coolers Sales by Country
  - 5.1.1 Americas Marine Soft-Sided Coolers Sales by Country (2019-2024)
  - 5.1.2 Americas Marine Soft-Sided Coolers Revenue by Country (2019-2024)
- 5.2 Americas Marine Soft-Sided Coolers Sales by Type
- 5.3 Americas Marine Soft-Sided Coolers Sales by Application
- 5.4 United States
- 5.5 Canada
- 5.6 Mexico
- 5.7 Brazil

### 6 APAC

- 6.1 APAC Marine Soft-Sided Coolers Sales by Region
  - 6.1.1 APAC Marine Soft-Sided Coolers Sales by Region (2019-2024)
  - 6.1.2 APAC Marine Soft-Sided Coolers Revenue by Region (2019-2024)
- 6.2 APAC Marine Soft-Sided Coolers Sales by Type
- 6.3 APAC Marine Soft-Sided Coolers Sales by Application
- 6.4 China
- 6.5 Japan
- 6.6 South Korea
- 6.7 Southeast Asia
- 6.8 India
- 6.9 Australia
- 6.10 China Taiwan

### **7 EUROPE**

- 7.1 Europe Marine Soft-Sided Coolers by Country
  - 7.1.1 Europe Marine Soft-Sided Coolers Sales by Country (2019-2024)
  - 7.1.2 Europe Marine Soft-Sided Coolers Revenue by Country (2019-2024)
- 7.2 Europe Marine Soft-Sided Coolers Sales by Type
- 7.3 Europe Marine Soft-Sided Coolers Sales by Application
- 7.4 Germany
- 7.5 France
- 7.6 UK
- 7.7 Italy
- 7.8 Russia



#### 8 MIDDLE EAST & AFRICA

- 8.1 Middle East & Africa Marine Soft-Sided Coolers by Country
  - 8.1.1 Middle East & Africa Marine Soft-Sided Coolers Sales by Country (2019-2024)
- 8.1.2 Middle East & Africa Marine Soft-Sided Coolers Revenue by Country (2019-2024)
- 8.2 Middle East & Africa Marine Soft-Sided Coolers Sales by Type
- 8.3 Middle East & Africa Marine Soft-Sided Coolers Sales by Application
- 8.4 Egypt
- 8.5 South Africa
- 8.6 Israel
- 8.7 Turkey
- 8.8 GCC Countries

# 9 MARKET DRIVERS, CHALLENGES AND TRENDS

- 9.1 Market Drivers & Growth Opportunities
- 9.2 Market Challenges & Risks
- 9.3 Industry Trends

# 10 MANUFACTURING COST STRUCTURE ANALYSIS

- 10.1 Raw Material and Suppliers
- 10.2 Manufacturing Cost Structure Analysis of Marine Soft-Sided Coolers
- 10.3 Manufacturing Process Analysis of Marine Soft-Sided Coolers
- 10.4 Industry Chain Structure of Marine Soft-Sided Coolers

# 11 MARKETING, DISTRIBUTORS AND CUSTOMER

- 11.1 Sales Channel
  - 11.1.1 Direct Channels
  - 11.1.2 Indirect Channels
- 11.2 Marine Soft-Sided Coolers Distributors
- 11.3 Marine Soft-Sided Coolers Customer

# 12 WORLD FORECAST REVIEW FOR MARINE SOFT-SIDED COOLERS BY GEOGRAPHIC REGION



- 12.1 Global Marine Soft-Sided Coolers Market Size Forecast by Region
  - 12.1.1 Global Marine Soft-Sided Coolers Forecast by Region (2025-2030)
- 12.1.2 Global Marine Soft-Sided Coolers Annual Revenue Forecast by Region (2025-2030)
- 12.2 Americas Forecast by Country
- 12.3 APAC Forecast by Region
- 12.4 Europe Forecast by Country
- 12.5 Middle East & Africa Forecast by Country
- 12.6 Global Marine Soft-Sided Coolers Forecast by Type
- 12.7 Global Marine Soft-Sided Coolers Forecast by Application

## 13 KEY PLAYERS ANALYSIS

- 13.1 Igloo
  - 13.1.1 Igloo Company Information
  - 13.1.2 Igloo Marine Soft-Sided Coolers Product Portfolios and Specifications
- 13.1.3 Igloo Marine Soft-Sided Coolers Sales, Revenue, Price and Gross Margin (2019-2024)
  - 13.1.4 Igloo Main Business Overview
  - 13.1.5 Igloo Latest Developments
- 13.2 YETI
  - 13.2.1 YETI Company Information
  - 13.2.2 YETI Marine Soft-Sided Coolers Product Portfolios and Specifications
- 13.2.3 YETI Marine Soft-Sided Coolers Sales, Revenue, Price and Gross Margin (2019-2024)
  - 13.2.4 YETI Main Business Overview
  - 13.2.5 YETI Latest Developments
- 13.3 Coleman
  - 13.3.1 Coleman Company Information
  - 13.3.2 Coleman Marine Soft-Sided Coolers Product Portfolios and Specifications
- 13.3.3 Coleman Marine Soft-Sided Coolers Sales, Revenue, Price and Gross Margin (2019-2024)
  - 13.3.4 Coleman Main Business Overview
  - 13.3.5 Coleman Latest Developments
- 13.4 Engel
  - 13.4.1 Engel Company Information
  - 13.4.2 Engel Marine Soft-Sided Coolers Product Portfolios and Specifications
- 13.4.3 Engel Marine Soft-Sided Coolers Sales, Revenue, Price and Gross Margin (2019-2024)



- 13.4.4 Engel Main Business Overview
- 13.4.5 Engel Latest Developments
- 13.5 Bison Coolers
- 13.5.1 Bison Coolers Company Information
- 13.5.2 Bison Coolers Marine Soft-Sided Coolers Product Portfolios and Specifications
- 13.5.3 Bison Coolers Marine Soft-Sided Coolers Sales, Revenue, Price and Gross Margin (2019-2024)
  - 13.5.4 Bison Coolers Main Business Overview
  - 13.5.5 Bison Coolers Latest Developments
- 13.6 AO Coolers
  - 13.6.1 AO Coolers Company Information
  - 13.6.2 AO Coolers Marine Soft-Sided Coolers Product Portfolios and Specifications
  - 13.6.3 AO Coolers Marine Soft-Sided Coolers Sales, Revenue, Price and Gross
- Margin (2019-2024)
  - 13.6.4 AO Coolers Main Business Overview
  - 13.6.5 AO Coolers Latest Developments
- 13.7 NorChill Coolers
  - 13.7.1 NorChill Coolers Company Information
- 13.7.2 NorChill Coolers Marine Soft-Sided Coolers Product Portfolios and Specifications
- 13.7.3 NorChill Coolers Marine Soft-Sided Coolers Sales, Revenue, Price and Gross Margin (2019-2024)
  - 13.7.4 NorChill Coolers Main Business Overview
  - 13.7.5 NorChill Coolers Latest Developments
- 13.8 Arctic Zone
  - 13.8.1 Arctic Zone Company Information
  - 13.8.2 Arctic Zone Marine Soft-Sided Coolers Product Portfolios and Specifications
- 13.8.3 Arctic Zone Marine Soft-Sided Coolers Sales, Revenue, Price and Gross Margin (2019-2024)
  - 13.8.4 Arctic Zone Main Business Overview
  - 13.8.5 Arctic Zone Latest Developments

# 14 RESEARCH FINDINGS AND CONCLUSION



# **List Of Tables**

### LIST OF TABLES

- Table 1. Marine Soft-Sided Coolers Annual Sales CAGR by Geographic Region (2019, 2023 & 2030) & (\$ millions)
- Table 2. Marine Soft-Sided Coolers Annual Sales CAGR by Country/Region (2019, 2023 & 2030) & (\$ millions)
- Table 3. Major Players of Small Capacity
- Table 4. Major Players of Medium Capacity
- Table 5. Major Players of Large Capacity
- Table 6. Global Marine Soft-Sided Coolers Sales by Type (2019-2024) & (Units)
- Table 7. Global Marine Soft-Sided Coolers Sales Market Share by Type (2019-2024)
- Table 8. Global Marine Soft-Sided Coolers Revenue by Type (2019-2024) & (\$ million)
- Table 9. Global Marine Soft-Sided Coolers Revenue Market Share by Type (2019-2024)
- Table 10. Global Marine Soft-Sided Coolers Sale Price by Type (2019-2024) & (US\$/Unit)
- Table 11. Global Marine Soft-Sided Coolers Sales by Application (2019-2024) & (Units)
- Table 12. Global Marine Soft-Sided Coolers Sales Market Share by Application (2019-2024)
- Table 13. Global Marine Soft-Sided Coolers Revenue by Application (2019-2024)
- Table 14. Global Marine Soft-Sided Coolers Revenue Market Share by Application (2019-2024)
- Table 15. Global Marine Soft-Sided Coolers Sale Price by Application (2019-2024) & (US\$/Unit)
- Table 16. Global Marine Soft-Sided Coolers Sales by Company (2019-2024) & (Units)
- Table 17. Global Marine Soft-Sided Coolers Sales Market Share by Company (2019-2024)
- Table 18. Global Marine Soft-Sided Coolers Revenue by Company (2019-2024) (\$ Millions)
- Table 19. Global Marine Soft-Sided Coolers Revenue Market Share by Company (2019-2024)
- Table 20. Global Marine Soft-Sided Coolers Sale Price by Company (2019-2024) & (US\$/Unit)
- Table 21. Key Manufacturers Marine Soft-Sided Coolers Producing Area Distribution and Sales Area
- Table 22. Players Marine Soft-Sided Coolers Products Offered
- Table 23. Marine Soft-Sided Coolers Concentration Ratio (CR3, CR5 and CR10) & (2019-2024)



- Table 24. New Products and Potential Entrants
- Table 25. Mergers & Acquisitions, Expansion
- Table 26. Global Marine Soft-Sided Coolers Sales by Geographic Region (2019-2024) & (Units)
- Table 27. Global Marine Soft-Sided Coolers Sales Market Share Geographic Region (2019-2024)
- Table 28. Global Marine Soft-Sided Coolers Revenue by Geographic Region (2019-2024) & (\$ millions)
- Table 29. Global Marine Soft-Sided Coolers Revenue Market Share by Geographic Region (2019-2024)
- Table 30. Global Marine Soft-Sided Coolers Sales by Country/Region (2019-2024) & (Units)
- Table 31. Global Marine Soft-Sided Coolers Sales Market Share by Country/Region (2019-2024)
- Table 32. Global Marine Soft-Sided Coolers Revenue by Country/Region (2019-2024) & (\$ millions)
- Table 33. Global Marine Soft-Sided Coolers Revenue Market Share by Country/Region (2019-2024)
- Table 34. Americas Marine Soft-Sided Coolers Sales by Country (2019-2024) & (Units)
- Table 35. Americas Marine Soft-Sided Coolers Sales Market Share by Country (2019-2024)
- Table 36. Americas Marine Soft-Sided Coolers Revenue by Country (2019-2024) & (\$ Millions)
- Table 37. Americas Marine Soft-Sided Coolers Revenue Market Share by Country (2019-2024)
- Table 38. Americas Marine Soft-Sided Coolers Sales by Type (2019-2024) & (Units)
- Table 39. Americas Marine Soft-Sided Coolers Sales by Application (2019-2024) & (Units)
- Table 40. APAC Marine Soft-Sided Coolers Sales by Region (2019-2024) & (Units)
- Table 41. APAC Marine Soft-Sided Coolers Sales Market Share by Region (2019-2024)
- Table 42. APAC Marine Soft-Sided Coolers Revenue by Region (2019-2024) & (\$ Millions)
- Table 43. APAC Marine Soft-Sided Coolers Revenue Market Share by Region (2019-2024)
- Table 44. APAC Marine Soft-Sided Coolers Sales by Type (2019-2024) & (Units)
- Table 45. APAC Marine Soft-Sided Coolers Sales by Application (2019-2024) & (Units)
- Table 46. Europe Marine Soft-Sided Coolers Sales by Country (2019-2024) & (Units)
- Table 47. Europe Marine Soft-Sided Coolers Sales Market Share by Country (2019-2024)



Table 48. Europe Marine Soft-Sided Coolers Revenue by Country (2019-2024) & (\$ Millions)

Table 49. Europe Marine Soft-Sided Coolers Revenue Market Share by Country (2019-2024)

Table 50. Europe Marine Soft-Sided Coolers Sales by Type (2019-2024) & (Units)

Table 51. Europe Marine Soft-Sided Coolers Sales by Application (2019-2024) & (Units)

Table 52. Middle East & Africa Marine Soft-Sided Coolers Sales by Country (2019-2024) & (Units)

Table 53. Middle East & Africa Marine Soft-Sided Coolers Sales Market Share by Country (2019-2024)

Table 54. Middle East & Africa Marine Soft-Sided Coolers Revenue by Country (2019-2024) & (\$ Millions)

Table 55. Middle East & Africa Marine Soft-Sided Coolers Revenue Market Share by Country (2019-2024)

Table 56. Middle East & Africa Marine Soft-Sided Coolers Sales by Type (2019-2024) & (Units)

Table 57. Middle East & Africa Marine Soft-Sided Coolers Sales by Application (2019-2024) & (Units)

Table 58. Key Market Drivers & Growth Opportunities of Marine Soft-Sided Coolers

Table 59. Key Market Challenges & Risks of Marine Soft-Sided Coolers

Table 60. Key Industry Trends of Marine Soft-Sided Coolers

Table 61. Marine Soft-Sided Coolers Raw Material

Table 62. Key Suppliers of Raw Materials

Table 63. Marine Soft-Sided Coolers Distributors List

Table 64. Marine Soft-Sided Coolers Customer List

Table 65. Global Marine Soft-Sided Coolers Sales Forecast by Region (2025-2030) & (Units)

Table 66. Global Marine Soft-Sided Coolers Revenue Forecast by Region (2025-2030) & (\$ millions)

Table 67. Americas Marine Soft-Sided Coolers Sales Forecast by Country (2025-2030) & (Units)

Table 68. Americas Marine Soft-Sided Coolers Revenue Forecast by Country (2025-2030) & (\$ millions)

Table 69. APAC Marine Soft-Sided Coolers Sales Forecast by Region (2025-2030) & (Units)

Table 70. APAC Marine Soft-Sided Coolers Revenue Forecast by Region (2025-2030) & (\$ millions)

Table 71. Europe Marine Soft-Sided Coolers Sales Forecast by Country (2025-2030) & (Units)



Table 72. Europe Marine Soft-Sided Coolers Revenue Forecast by Country (2025-2030) & (\$ millions)

Table 73. Middle East & Africa Marine Soft-Sided Coolers Sales Forecast by Country (2025-2030) & (Units)

Table 74. Middle East & Africa Marine Soft-Sided Coolers Revenue Forecast by Country (2025-2030) & (\$ millions)

Table 75. Global Marine Soft-Sided Coolers Sales Forecast by Type (2025-2030) & (Units)

Table 76. Global Marine Soft-Sided Coolers Revenue Forecast by Type (2025-2030) & (\$ Millions)

Table 77. Global Marine Soft-Sided Coolers Sales Forecast by Application (2025-2030) & (Units)

Table 78. Global Marine Soft-Sided Coolers Revenue Forecast by Application (2025-2030) & (\$ Millions)

Table 79. Igloo Basic Information, Marine Soft-Sided Coolers Manufacturing Base, Sales Area and Its Competitors

Table 80. Igloo Marine Soft-Sided Coolers Product Portfolios and Specifications

Table 81. Igloo Marine Soft-Sided Coolers Sales (Units), Revenue (\$ Million), Price (US\$/Unit) and Gross Margin (2019-2024)

Table 82. Igloo Main Business

Table 83. Igloo Latest Developments

Table 84. YETI Basic Information, Marine Soft-Sided Coolers Manufacturing Base, Sales Area and Its Competitors

Table 85. YETI Marine Soft-Sided Coolers Product Portfolios and Specifications

Table 86. YETI Marine Soft-Sided Coolers Sales (Units), Revenue (\$ Million), Price (US\$/Unit) and Gross Margin (2019-2024)

Table 87. YETI Main Business

Table 88. YETI Latest Developments

Table 89. Coleman Basic Information, Marine Soft-Sided Coolers Manufacturing Base, Sales Area and Its Competitors

Table 90. Coleman Marine Soft-Sided Coolers Product Portfolios and Specifications

Table 91. Coleman Marine Soft-Sided Coolers Sales (Units), Revenue (\$ Million), Price (US\$/Unit) and Gross Margin (2019-2024)

Table 92. Coleman Main Business

Table 93. Coleman Latest Developments

Table 94. Engel Basic Information, Marine Soft-Sided Coolers Manufacturing Base,

Sales Area and Its Competitors

Table 95. Engel Marine Soft-Sided Coolers Product Portfolios and Specifications

Table 96. Engel Marine Soft-Sided Coolers Sales (Units), Revenue (\$ Million), Price



(US\$/Unit) and Gross Margin (2019-2024)

Table 97. Engel Main Business

Table 98. Engel Latest Developments

Table 99. Bison Coolers Basic Information, Marine Soft-Sided Coolers Manufacturing

Base, Sales Area and Its Competitors

Table 100. Bison Coolers Marine Soft-Sided Coolers Product Portfolios and

Specifications

Table 101. Bison Coolers Marine Soft-Sided Coolers Sales (Units), Revenue (\$ Million),

Price (US\$/Unit) and Gross Margin (2019-2024)

Table 102. Bison Coolers Main Business

Table 103. Bison Coolers Latest Developments

Table 104. AO Coolers Basic Information, Marine Soft-Sided Coolers Manufacturing

Base, Sales Area and Its Competitors

Table 105. AO Coolers Marine Soft-Sided Coolers Product Portfolios and Specifications

Table 106. AO Coolers Marine Soft-Sided Coolers Sales (Units), Revenue (\$ Million),

Price (US\$/Unit) and Gross Margin (2019-2024)

Table 107. AO Coolers Main Business

Table 108. AO Coolers Latest Developments

Table 109. NorChill Coolers Basic Information, Marine Soft-Sided Coolers

Manufacturing Base, Sales Area and Its Competitors

Table 110. NorChill Coolers Marine Soft-Sided Coolers Product Portfolios and Specifications

Table 111. NorChill Coolers Marine Soft-Sided Coolers Sales (Units), Revenue (\$

Million), Price (US\$/Unit) and Gross Margin (2019-2024)

Table 112. NorChill Coolers Main Business

Table 113. NorChill Coolers Latest Developments

Table 114. Arctic Zone Basic Information, Marine Soft-Sided Coolers Manufacturing

Base, Sales Area and Its Competitors

Table 115. Arctic Zone Marine Soft-Sided Coolers Product Portfolios and Specifications

Table 116. Arctic Zone Marine Soft-Sided Coolers Sales (Units), Revenue (\$ Million),

Price (US\$/Unit) and Gross Margin (2019-2024)

Table 117. Arctic Zone Main Business

Table 118. Arctic Zone Latest Developments



# **List Of Figures**

### LIST OF FIGURES

- Figure 1. Picture of Marine Soft-Sided Coolers
- Figure 2. Marine Soft-Sided Coolers Report Years Considered
- Figure 3. Research Objectives
- Figure 4. Research Methodology
- Figure 5. Research Process and Data Source
- Figure 6. Global Marine Soft-Sided Coolers Sales Growth Rate 2019-2030 (Units)
- Figure 7. Global Marine Soft-Sided Coolers Revenue Growth Rate 2019-2030 (\$ Millions)
- Figure 8. Marine Soft-Sided Coolers Sales by Region (2019, 2023 & 2030) & (\$ Millions)
- Figure 9. Product Picture of Small Capacity
- Figure 10. Product Picture of Medium Capacity
- Figure 11. Product Picture of Large Capacity
- Figure 12. Global Marine Soft-Sided Coolers Sales Market Share by Type in 2023
- Figure 13. Global Marine Soft-Sided Coolers Revenue Market Share by Type (2019-2024)
- Figure 14. Marine Soft-Sided Coolers Consumed in Online
- Figure 15. Global Marine Soft-Sided Coolers Market: Online (2019-2024) & (Units)
- Figure 16. Marine Soft-Sided Coolers Consumed in Offline
- Figure 17. Global Marine Soft-Sided Coolers Market: Offline (2019-2024) & (Units)
- Figure 18. Global Marine Soft-Sided Coolers Sales Market Share by Application (2023)
- Figure 19. Global Marine Soft-Sided Coolers Revenue Market Share by Application in 2023
- Figure 20. Marine Soft-Sided Coolers Sales Market by Company in 2023 (Units)
- Figure 21. Global Marine Soft-Sided Coolers Sales Market Share by Company in 2023
- Figure 22. Marine Soft-Sided Coolers Revenue Market by Company in 2023 (\$ Million)
- Figure 23. Global Marine Soft-Sided Coolers Revenue Market Share by Company in 2023
- Figure 24. Global Marine Soft-Sided Coolers Sales Market Share by Geographic Region (2019-2024)
- Figure 25. Global Marine Soft-Sided Coolers Revenue Market Share by Geographic Region in 2023
- Figure 26. Americas Marine Soft-Sided Coolers Sales 2019-2024 (Units)
- Figure 27. Americas Marine Soft-Sided Coolers Revenue 2019-2024 (\$ Millions)
- Figure 28. APAC Marine Soft-Sided Coolers Sales 2019-2024 (Units)
- Figure 29. APAC Marine Soft-Sided Coolers Revenue 2019-2024 (\$ Millions)



- Figure 30. Europe Marine Soft-Sided Coolers Sales 2019-2024 (Units)
- Figure 31. Europe Marine Soft-Sided Coolers Revenue 2019-2024 (\$ Millions)
- Figure 32. Middle East & Africa Marine Soft-Sided Coolers Sales 2019-2024 (Units)
- Figure 33. Middle East & Africa Marine Soft-Sided Coolers Revenue 2019-2024 (\$ Millions)
- Figure 34. Americas Marine Soft-Sided Coolers Sales Market Share by Country in 2023
- Figure 35. Americas Marine Soft-Sided Coolers Revenue Market Share by Country in 2023
- Figure 36. Americas Marine Soft-Sided Coolers Sales Market Share by Type (2019-2024)
- Figure 37. Americas Marine Soft-Sided Coolers Sales Market Share by Application (2019-2024)
- Figure 38. United States Marine Soft-Sided Coolers Revenue Growth 2019-2024 (\$ Millions)
- Figure 39. Canada Marine Soft-Sided Coolers Revenue Growth 2019-2024 (\$ Millions)
- Figure 40. Mexico Marine Soft-Sided Coolers Revenue Growth 2019-2024 (\$ Millions)
- Figure 41. Brazil Marine Soft-Sided Coolers Revenue Growth 2019-2024 (\$ Millions)
- Figure 42. APAC Marine Soft-Sided Coolers Sales Market Share by Region in 2023
- Figure 43. APAC Marine Soft-Sided Coolers Revenue Market Share by Regions in 2023
- Figure 44. APAC Marine Soft-Sided Coolers Sales Market Share by Type (2019-2024)
- Figure 45. APAC Marine Soft-Sided Coolers Sales Market Share by Application (2019-2024)
- Figure 46. China Marine Soft-Sided Coolers Revenue Growth 2019-2024 (\$ Millions)
- Figure 47. Japan Marine Soft-Sided Coolers Revenue Growth 2019-2024 (\$ Millions)
- Figure 48. South Korea Marine Soft-Sided Coolers Revenue Growth 2019-2024 (\$ Millions)
- Figure 49. Southeast Asia Marine Soft-Sided Coolers Revenue Growth 2019-2024 (\$ Millions)
- Figure 50. India Marine Soft-Sided Coolers Revenue Growth 2019-2024 (\$ Millions)
- Figure 51. Australia Marine Soft-Sided Coolers Revenue Growth 2019-2024 (\$ Millions)
- Figure 52. China Taiwan Marine Soft-Sided Coolers Revenue Growth 2019-2024 (\$ Millions)
- Figure 53. Europe Marine Soft-Sided Coolers Sales Market Share by Country in 2023
- Figure 54. Europe Marine Soft-Sided Coolers Revenue Market Share by Country in 2023
- Figure 55. Europe Marine Soft-Sided Coolers Sales Market Share by Type (2019-2024)
- Figure 56. Europe Marine Soft-Sided Coolers Sales Market Share by Application (2019-2024)
- Figure 57. Germany Marine Soft-Sided Coolers Revenue Growth 2019-2024 (\$ Millions)



- Figure 58. France Marine Soft-Sided Coolers Revenue Growth 2019-2024 (\$ Millions)
- Figure 59. UK Marine Soft-Sided Coolers Revenue Growth 2019-2024 (\$ Millions)
- Figure 60. Italy Marine Soft-Sided Coolers Revenue Growth 2019-2024 (\$ Millions)
- Figure 61. Russia Marine Soft-Sided Coolers Revenue Growth 2019-2024 (\$ Millions)
- Figure 62. Middle East & Africa Marine Soft-Sided Coolers Sales Market Share by Country in 2023
- Figure 63. Middle East & Africa Marine Soft-Sided Coolers Revenue Market Share by Country in 2023
- Figure 64. Middle East & Africa Marine Soft-Sided Coolers Sales Market Share by Type (2019-2024)
- Figure 65. Middle East & Africa Marine Soft-Sided Coolers Sales Market Share by Application (2019-2024)
- Figure 66. Egypt Marine Soft-Sided Coolers Revenue Growth 2019-2024 (\$ Millions)
- Figure 67. South Africa Marine Soft-Sided Coolers Revenue Growth 2019-2024 (\$ Millions)
- Figure 68. Israel Marine Soft-Sided Coolers Revenue Growth 2019-2024 (\$ Millions)
- Figure 69. Turkey Marine Soft-Sided Coolers Revenue Growth 2019-2024 (\$ Millions)
- Figure 70. GCC Country Marine Soft-Sided Coolers Revenue Growth 2019-2024 (\$ Millions)
- Figure 71. Manufacturing Cost Structure Analysis of Marine Soft-Sided Coolers in 2023
- Figure 72. Manufacturing Process Analysis of Marine Soft-Sided Coolers
- Figure 73. Industry Chain Structure of Marine Soft-Sided Coolers
- Figure 74. Channels of Distribution
- Figure 75. Global Marine Soft-Sided Coolers Sales Market Forecast by Region (2025-2030)
- Figure 76. Global Marine Soft-Sided Coolers Revenue Market Share Forecast by Region (2025-2030)
- Figure 77. Global Marine Soft-Sided Coolers Sales Market Share Forecast by Type (2025-2030)
- Figure 78. Global Marine Soft-Sided Coolers Revenue Market Share Forecast by Type (2025-2030)
- Figure 79. Global Marine Soft-Sided Coolers Sales Market Share Forecast by Application (2025-2030)
- Figure 80. Global Marine Soft-Sided Coolers Revenue Market Share Forecast by Application (2025-2030)



# I would like to order

Product name: Global Marine Soft-Sided Coolers Market Growth 2024-2030

Product link: <a href="https://marketpublishers.com/r/GD9DE85A525FEN.html">https://marketpublishers.com/r/GD9DE85A525FEN.html</a>

Price: US\$ 3,660.00 (Single User License / Electronic Delivery)

If you want to order Corporate License or Hard Copy, please, contact our Customer

Service:

info@marketpublishers.com

# **Payment**

To pay by Credit Card (Visa, MasterCard, American Express, PayPal), please, click button on product page <a href="https://marketpublishers.com/r/GD9DE85A525FEN.html">https://marketpublishers.com/r/GD9DE85A525FEN.html</a>

To pay by Wire Transfer, please, fill in your contact details in the form below:

First name:	
Last name:	
Email:	
Company:	
Address:	
City:	
Zip code:	
Country:	
Tel:	
Fax:	
Your message:	
	**All fields are required
	Custumer signature

Please, note that by ordering from marketpublishers.com you are agreeing to our Terms & Conditions at <a href="https://marketpublishers.com/docs/terms.html">https://marketpublishers.com/docs/terms.html</a>

To place an order via fax simply print this form, fill in the information below and fax the completed form to +44 20 7900 3970