

Global Marine Grade Plywood Market Growth 2024-2030

https://marketpublishers.com/r/G2E88E0A904CEN.html

Date: July 2024

Pages: 127

Price: US\$ 3,660.00 (Single User License)

ID: G2E88E0A904CEN

Abstracts

The report requires updating with new data and is sent in 48 hours after order is placed.

Marine-grade plywood is a type of plywood specifically designed and manufactured for use in marine applications and environments. It is engineered to withstand exposure to moisture, water, and humidity without degrading or losing its structural integrity. Marine-grade plywood typically uses a waterproof adhesive in its construction, such as phenolic or melamine, which makes it highly resistant to delamination and rotting. Additionally, the wood veneers used in marine-grade plywood are often of higher quality and selected for their strength and durability. This type of plywood is commonly used in boat building, docks, and other marine structures where exposure to water is a concern.

The global Marine Grade Plywood market size is projected to grow from US\$ 835 million in 2024 to US\$ 1022 million in 2030; it is expected to grow at a CAGR of 3.4% from 2024 to 2030.

LP Information, Inc. (LPI) 'newest research report, the "Marine Grade Plywood Industry Forecast" looks at past sales and reviews total world Marine Grade Plywood sales in 2023, providing a comprehensive analysis by region and market sector of projected Marine Grade Plywood sales for 2024 through 2030. With Marine Grade Plywood sales broken down by region, market sector and sub-sector, this report provides a detailed analysis in US\$ millions of the world Marine Grade Plywood industry.

This Insight Report provides a comprehensive analysis of the global Marine Grade Plywood landscape and highlights key trends related to product segmentation, company formation, revenue, and market share, latest development, and M&A activity. This report also analyzes the strategies of leading global companies with a focus on Marine Grade



Plywood portfolios and capabilities, market entry strategies, market positions, and geographic footprints, to better understand these firms' unique position in an accelerating global Marine Grade Plywood market.

This Insight Report evaluates the key market trends, drivers, and affecting factors shaping the global outlook for Marine Grade Plywood and breaks down the forecast by Type, by Application, geography, and market size to highlight emerging pockets of opportunity. With a transparent methodology based on hundreds of bottom-up qualitative and quantitative market inputs, this study forecast offers a highly nuanced view of the current state and future trajectory in the global Marine Grade Plywood.

United States market for Marine Grade Plywood is estimated to increase from US\$ million in 2023 to US\$ million by 2030, at a CAGR of % from 2024 through 2030.

China market for Marine Grade Plywood is estimated to increase from US\$ million in 2023 to US\$ million by 2030, at a CAGR of % from 2024 through 2030.

Europe market for Marine Grade Plywood is estimated to increase from US\$ million in 2023 to US\$ million by 2030, at a CAGR of % from 2024 through 2030.

Global key Marine Grade Plywood players cover UPM Plywood, Potlatch Corporation, SVEZA, Roseburg, Greenply Industries, etc. In terms of revenue, the global two largest companies occupied for a share nearly

% in 2023.

This report presents a comprehensive overview, market shares, and growth opportunities of Marine Grade Plywood market by product type, application, key manufacturers and key regions and countries.

Segmentation by Type:


AA Grade

AB Grade

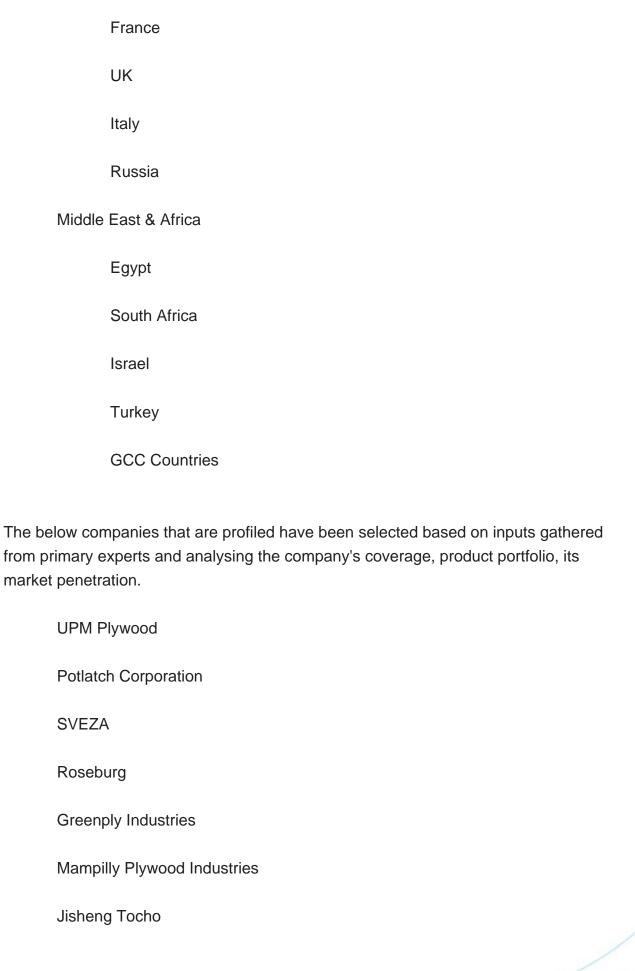
BB Grade

Others

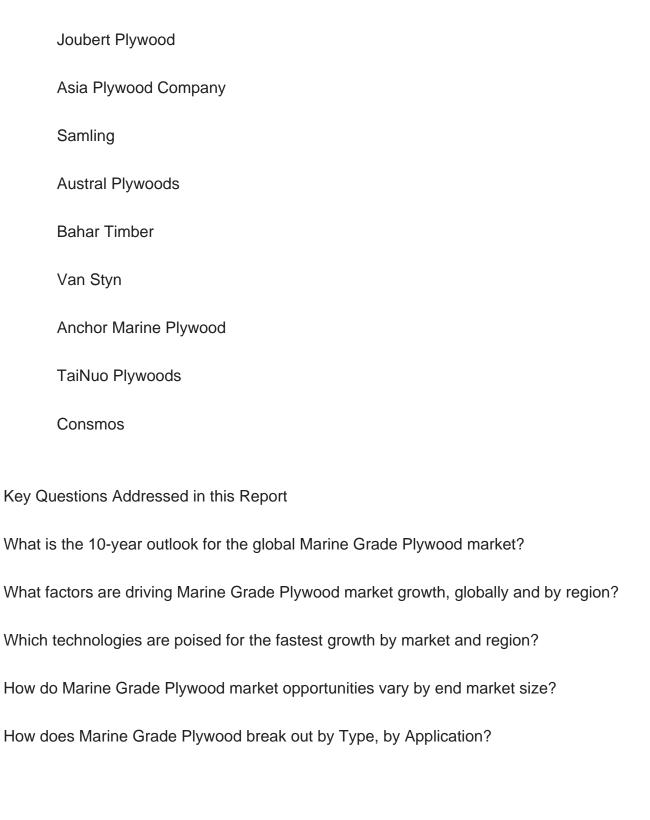














Contents

1 SCOPE OF THE REPORT

- 1.1 Market Introduction
- 1.2 Years Considered
- 1.3 Research Objectives
- 1.4 Market Research Methodology
- 1.5 Research Process and Data Source
- 1.6 Economic Indicators
- 1.7 Currency Considered
- 1.8 Market Estimation Caveats

2 EXECUTIVE SUMMARY

- 2.1 World Market Overview
- 2.1.1 Global Marine Grade Plywood Annual Sales 2019-2030
- 2.1.2 World Current & Future Analysis for Marine Grade Plywood by Geographic Region, 2019, 2023 & 2030
- 2.1.3 World Current & Future Analysis for Marine Grade Plywood by Country/Region, 2019, 2023 & 2030
- 2.2 Marine Grade Plywood Segment by Type
 - 2.2.1 AA Grade
 - 2.2.2 AB Grade
 - 2.2.3 BB Grade
 - 2.2.4 Others
- 2.3 Marine Grade Plywood Sales by Type
 - 2.3.1 Global Marine Grade Plywood Sales Market Share by Type (2019-2024)
 - 2.3.2 Global Marine Grade Plywood Revenue and Market Share by Type (2019-2024)
 - 2.3.3 Global Marine Grade Plywood Sale Price by Type (2019-2024)
- 2.4 Marine Grade Plywood Segment by Application
 - 2.4.1 Marine Application
 - 2.4.2 Non-Marine Application
- 2.5 Marine Grade Plywood Sales by Application
 - 2.5.1 Global Marine Grade Plywood Sale Market Share by Application (2019-2024)
- 2.5.2 Global Marine Grade Plywood Revenue and Market Share by Application (2019-2024)
 - 2.5.3 Global Marine Grade Plywood Sale Price by Application (2019-2024)



3 GLOBAL BY COMPANY

- 3.1 Global Marine Grade Plywood Breakdown Data by Company
 - 3.1.1 Global Marine Grade Plywood Annual Sales by Company (2019-2024)
 - 3.1.2 Global Marine Grade Plywood Sales Market Share by Company (2019-2024)
- 3.2 Global Marine Grade Plywood Annual Revenue by Company (2019-2024)
 - 3.2.1 Global Marine Grade Plywood Revenue by Company (2019-2024)
- 3.2.2 Global Marine Grade Plywood Revenue Market Share by Company (2019-2024)
- 3.3 Global Marine Grade Plywood Sale Price by Company
- 3.4 Key Manufacturers Marine Grade Plywood Producing Area Distribution, Sales Area, Product Type
 - 3.4.1 Key Manufacturers Marine Grade Plywood Product Location Distribution
 - 3.4.2 Players Marine Grade Plywood Products Offered
- 3.5 Market Concentration Rate Analysis
 - 3.5.1 Competition Landscape Analysis
 - 3.5.2 Concentration Ratio (CR3, CR5 and CR10) & (2019-2024)
- 3.6 New Products and Potential Entrants
- 3.7 Market M&A Activity & Strategy

4 WORLD HISTORIC REVIEW FOR MARINE GRADE PLYWOOD BY GEOGRAPHIC REGION

- 4.1 World Historic Marine Grade Plywood Market Size by Geographic Region (2019-2024)
 - 4.1.1 Global Marine Grade Plywood Annual Sales by Geographic Region (2019-2024)
- 4.1.2 Global Marine Grade Plywood Annual Revenue by Geographic Region (2019-2024)
- 4.2 World Historic Marine Grade Plywood Market Size by Country/Region (2019-2024)
 - 4.2.1 Global Marine Grade Plywood Annual Sales by Country/Region (2019-2024)
- 4.2.2 Global Marine Grade Plywood Annual Revenue by Country/Region (2019-2024)
- 4.3 Americas Marine Grade Plywood Sales Growth
- 4.4 APAC Marine Grade Plywood Sales Growth
- 4.5 Europe Marine Grade Plywood Sales Growth
- 4.6 Middle East & Africa Marine Grade Plywood Sales Growth

5 AMERICAS

- 5.1 Americas Marine Grade Plywood Sales by Country
 - 5.1.1 Americas Marine Grade Plywood Sales by Country (2019-2024)



- 5.1.2 Americas Marine Grade Plywood Revenue by Country (2019-2024)
- 5.2 Americas Marine Grade Plywood Sales by Type (2019-2024)
- 5.3 Americas Marine Grade Plywood Sales by Application (2019-2024)
- 5.4 United States
- 5.5 Canada
- 5.6 Mexico
- 5.7 Brazil

6 APAC

- 6.1 APAC Marine Grade Plywood Sales by Region
- 6.1.1 APAC Marine Grade Plywood Sales by Region (2019-2024)
- 6.1.2 APAC Marine Grade Plywood Revenue by Region (2019-2024)
- 6.2 APAC Marine Grade Plywood Sales by Type (2019-2024)
- 6.3 APAC Marine Grade Plywood Sales by Application (2019-2024)
- 6.4 China
- 6.5 Japan
- 6.6 South Korea
- 6.7 Southeast Asia
- 6.8 India
- 6.9 Australia
- 6.10 China Taiwan

7 EUROPE

- 7.1 Europe Marine Grade Plywood by Country
 - 7.1.1 Europe Marine Grade Plywood Sales by Country (2019-2024)
 - 7.1.2 Europe Marine Grade Plywood Revenue by Country (2019-2024)
- 7.2 Europe Marine Grade Plywood Sales by Type (2019-2024)
- 7.3 Europe Marine Grade Plywood Sales by Application (2019-2024)
- 7.4 Germany
- 7.5 France
- 7.6 UK
- 7.7 Italy
- 7.8 Russia

8 MIDDLE EAST & AFRICA

8.1 Middle East & Africa Marine Grade Plywood by Country



- 8.1.1 Middle East & Africa Marine Grade Plywood Sales by Country (2019-2024)
- 8.1.2 Middle East & Africa Marine Grade Plywood Revenue by Country (2019-2024)
- 8.2 Middle East & Africa Marine Grade Plywood Sales by Type (2019-2024)
- 8.3 Middle East & Africa Marine Grade Plywood Sales by Application (2019-2024)
- 8.4 Egypt
- 8.5 South Africa
- 8.6 Israel
- 8.7 Turkey
- 8.8 GCC Countries

9 MARKET DRIVERS, CHALLENGES AND TRENDS

- 9.1 Market Drivers & Growth Opportunities
- 9.2 Market Challenges & Risks
- 9.3 Industry Trends

10 MANUFACTURING COST STRUCTURE ANALYSIS

- 10.1 Raw Material and Suppliers
- 10.2 Manufacturing Cost Structure Analysis of Marine Grade Plywood
- 10.3 Manufacturing Process Analysis of Marine Grade Plywood
- 10.4 Industry Chain Structure of Marine Grade Plywood

11 MARKETING, DISTRIBUTORS AND CUSTOMER

- 11.1 Sales Channel
 - 11.1.1 Direct Channels
 - 11.1.2 Indirect Channels
- 11.2 Marine Grade Plywood Distributors
- 11.3 Marine Grade Plywood Customer

12 WORLD FORECAST REVIEW FOR MARINE GRADE PLYWOOD BY GEOGRAPHIC REGION

- 12.1 Global Marine Grade Plywood Market Size Forecast by Region
 - 12.1.1 Global Marine Grade Plywood Forecast by Region (2025-2030)
- 12.1.2 Global Marine Grade Plywood Annual Revenue Forecast by Region (2025-2030)
- 12.2 Americas Forecast by Country (2025-2030)



- 12.3 APAC Forecast by Region (2025-2030)
- 12.4 Europe Forecast by Country (2025-2030)
- 12.5 Middle East & Africa Forecast by Country (2025-2030)
- 12.6 Global Marine Grade Plywood Forecast by Type (2025-2030)
- 12.7 Global Marine Grade Plywood Forecast by Application (2025-2030)

13 KEY PLAYERS ANALYSIS

- 13.1 UPM Plywood
 - 13.1.1 UPM Plywood Company Information
 - 13.1.2 UPM Plywood Marine Grade Plywood Product Portfolios and Specifications
- 13.1.3 UPM Plywood Marine Grade Plywood Sales, Revenue, Price and Gross Margin (2019-2024)
 - 13.1.4 UPM Plywood Main Business Overview
 - 13.1.5 UPM Plywood Latest Developments
- 13.2 Potlatch Corporation
 - 13.2.1 Potlatch Corporation Company Information
- 13.2.2 Potlatch Corporation Marine Grade Plywood Product Portfolios and Specifications
- 13.2.3 Potlatch Corporation Marine Grade Plywood Sales, Revenue, Price and Gross Margin (2019-2024)
 - 13.2.4 Potlatch Corporation Main Business Overview
 - 13.2.5 Potlatch Corporation Latest Developments
- 13.3 SVEZA
 - 13.3.1 SVEZA Company Information
 - 13.3.2 SVEZA Marine Grade Plywood Product Portfolios and Specifications
- 13.3.3 SVEZA Marine Grade Plywood Sales, Revenue, Price and Gross Margin (2019-2024)
 - 13.3.4 SVEZA Main Business Overview
 - 13.3.5 SVEZA Latest Developments
- 13.4 Roseburg
 - 13.4.1 Roseburg Company Information
 - 13.4.2 Roseburg Marine Grade Plywood Product Portfolios and Specifications
- 13.4.3 Roseburg Marine Grade Plywood Sales, Revenue, Price and Gross Margin (2019-2024)
 - 13.4.4 Roseburg Main Business Overview
 - 13.4.5 Roseburg Latest Developments
- 13.5 Greenply Industries
 - 13.5.1 Greenply Industries Company Information



- 13.5.2 Greenply Industries Marine Grade Plywood Product Portfolios and Specifications
- 13.5.3 Greenply Industries Marine Grade Plywood Sales, Revenue, Price and Gross Margin (2019-2024)
 - 13.5.4 Greenply Industries Main Business Overview
 - 13.5.5 Greenply Industries Latest Developments
- 13.6 Mampilly Plywood Industries
 - 13.6.1 Mampilly Plywood Industries Company Information
- 13.6.2 Mampilly Plywood Industries Marine Grade Plywood Product Portfolios and Specifications
- 13.6.3 Mampilly Plywood Industries Marine Grade Plywood Sales, Revenue, Price and Gross Margin (2019-2024)
 - 13.6.4 Mampilly Plywood Industries Main Business Overview
 - 13.6.5 Mampilly Plywood Industries Latest Developments
- 13.7 Jisheng Tocho
 - 13.7.1 Jisheng Tocho Company Information
 - 13.7.2 Jisheng Tocho Marine Grade Plywood Product Portfolios and Specifications
- 13.7.3 Jisheng Tocho Marine Grade Plywood Sales, Revenue, Price and Gross Margin (2019-2024)
 - 13.7.4 Jisheng Tocho Main Business Overview
 - 13.7.5 Jisheng Tocho Latest Developments
- 13.8 Joubert Plywood
 - 13.8.1 Joubert Plywood Company Information
 - 13.8.2 Joubert Plywood Marine Grade Plywood Product Portfolios and Specifications
- 13.8.3 Joubert Plywood Marine Grade Plywood Sales, Revenue, Price and Gross Margin (2019-2024)
 - 13.8.4 Joubert Plywood Main Business Overview
 - 13.8.5 Joubert Plywood Latest Developments
- 13.9 Asia Plywood Company
 - 13.9.1 Asia Plywood Company Company Information
- 13.9.2 Asia Plywood Company Marine Grade Plywood Product Portfolios and Specifications
- 13.9.3 Asia Plywood Company Marine Grade Plywood Sales, Revenue, Price and Gross Margin (2019-2024)
 - 13.9.4 Asia Plywood Company Main Business Overview
 - 13.9.5 Asia Plywood Company Latest Developments
- 13.10 Samling
- 13.10.1 Samling Company Information
- 13.10.2 Samling Marine Grade Plywood Product Portfolios and Specifications



- 13.10.3 Samling Marine Grade Plywood Sales, Revenue, Price and Gross Margin (2019-2024)
 - 13.10.4 Samling Main Business Overview
 - 13.10.5 Samling Latest Developments
- 13.11 Austral Plywoods
 - 13.11.1 Austral Plywoods Company Information
 - 13.11.2 Austral Plywoods Marine Grade Plywood Product Portfolios and Specifications
- 13.11.3 Austral Plywoods Marine Grade Plywood Sales, Revenue, Price and Gross Margin (2019-2024)
 - 13.11.4 Austral Plywoods Main Business Overview
 - 13.11.5 Austral Plywoods Latest Developments
- 13.12 Bahar Timber
- 13.12.1 Bahar Timber Company Information
- 13.12.2 Bahar Timber Marine Grade Plywood Product Portfolios and Specifications
- 13.12.3 Bahar Timber Marine Grade Plywood Sales, Revenue, Price and Gross Margin (2019-2024)
 - 13.12.4 Bahar Timber Main Business Overview
 - 13.12.5 Bahar Timber Latest Developments
- 13.13 Van Styn
 - 13.13.1 Van Styn Company Information
 - 13.13.2 Van Styn Marine Grade Plywood Product Portfolios and Specifications
- 13.13.3 Van Styn Marine Grade Plywood Sales, Revenue, Price and Gross Margin (2019-2024)
 - 13.13.4 Van Styn Main Business Overview
 - 13.13.5 Van Styn Latest Developments
- 13.14 Anchor Marine Plywood
 - 13.14.1 Anchor Marine Plywood Company Information
- 13.14.2 Anchor Marine Plywood Marine Grade Plywood Product Portfolios and Specifications
- 13.14.3 Anchor Marine Plywood Marine Grade Plywood Sales, Revenue, Price and Gross Margin (2019-2024)
 - 13.14.4 Anchor Marine Plywood Main Business Overview
 - 13.14.5 Anchor Marine Plywood Latest Developments
- 13.15 TaiNuo Plywoods
 - 13.15.1 TaiNuo Plywoods Company Information
 - 13.15.2 TaiNuo Plywoods Marine Grade Plywood Product Portfolios and Specifications
- 13.15.3 TaiNuo Plywoods Marine Grade Plywood Sales, Revenue, Price and Gross Margin (2019-2024)
 - 13.15.4 TaiNuo Plywoods Main Business Overview



- 13.15.5 TaiNuo Plywoods Latest Developments
- 13.16 Consmos
 - 13.16.1 Consmos Company Information
 - 13.16.2 Consmos Marine Grade Plywood Product Portfolios and Specifications
- 13.16.3 Consmos Marine Grade Plywood Sales, Revenue, Price and Gross Margin (2019-2024)
 - 13.16.4 Consmos Main Business Overview
 - 13.16.5 Consmos Latest Developments

14 RESEARCH FINDINGS AND CONCLUSION



List Of Tables

LIST OF TABLES

- Table 1. Marine Grade Plywood Annual Sales CAGR by Geographic Region (2019,
- 2023 & 2030) & (\$ millions)
- Table 2. Marine Grade Plywood Annual Sales CAGR by Country/Region (2019, 2023 &
- 2030) & (\$ millions)
- Table 3. Major Players of AA Grade
- Table 4. Major Players of AB Grade
- Table 5. Major Players of BB Grade
- Table 6. Major Players of Others
- Table 7. Global Marine Grade Plywood Sales by Type (2019-2024) & (K Sqm)
- Table 8. Global Marine Grade Plywood Sales Market Share by Type (2019-2024)
- Table 9. Global Marine Grade Plywood Revenue by Type (2019-2024) & (\$ million)
- Table 10. Global Marine Grade Plywood Revenue Market Share by Type (2019-2024)
- Table 11. Global Marine Grade Plywood Sale Price by Type (2019-2024) & (US\$/Sq m)
- Table 12. Global Marine Grade Plywood Sale by Application (2019-2024) & (K Sqm)
- Table 13. Global Marine Grade Plywood Sale Market Share by Application (2019-2024)
- Table 14. Global Marine Grade Plywood Revenue by Application (2019-2024) & (\$ million)
- Table 15. Global Marine Grade Plywood Revenue Market Share by Application (2019-2024)
- Table 16. Global Marine Grade Plywood Sale Price by Application (2019-2024) & (US\$/Sq m)
- Table 17. Global Marine Grade Plywood Sales by Company (2019-2024) & (K Sqm)
- Table 18. Global Marine Grade Plywood Sales Market Share by Company (2019-2024)
- Table 19. Global Marine Grade Plywood Revenue by Company (2019-2024) & (\$ millions)
- Table 20. Global Marine Grade Plywood Revenue Market Share by Company (2019-2024)
- Table 21. Global Marine Grade Plywood Sale Price by Company (2019-2024) & (US\$/Sq m)
- Table 22. Key Manufacturers Marine Grade Plywood Producing Area Distribution and Sales Area
- Table 23. Players Marine Grade Plywood Products Offered
- Table 24. Marine Grade Plywood Concentration Ratio (CR3, CR5 and CR10) & (2019-2024)
- Table 25. New Products and Potential Entrants



- Table 26. Market M&A Activity & Strategy
- Table 27. Global Marine Grade Plywood Sales by Geographic Region (2019-2024) & (K Sqm)
- Table 28. Global Marine Grade Plywood Sales Market Share Geographic Region (2019-2024)
- Table 29. Global Marine Grade Plywood Revenue by Geographic Region (2019-2024) & (\$ millions)
- Table 30. Global Marine Grade Plywood Revenue Market Share by Geographic Region (2019-2024)
- Table 31. Global Marine Grade Plywood Sales by Country/Region (2019-2024) & (K Sqm)
- Table 32. Global Marine Grade Plywood Sales Market Share by Country/Region (2019-2024)
- Table 33. Global Marine Grade Plywood Revenue by Country/Region (2019-2024) & (\$ millions)
- Table 34. Global Marine Grade Plywood Revenue Market Share by Country/Region (2019-2024)
- Table 35. Americas Marine Grade Plywood Sales by Country (2019-2024) & (K Sqm)
- Table 36. Americas Marine Grade Plywood Sales Market Share by Country (2019-2024)
- Table 37. Americas Marine Grade Plywood Revenue by Country (2019-2024) & (\$ millions)
- Table 38. Americas Marine Grade Plywood Sales by Type (2019-2024) & (K Sqm)
- Table 39. Americas Marine Grade Plywood Sales by Application (2019-2024) & (K Sqm)
- Table 40. APAC Marine Grade Plywood Sales by Region (2019-2024) & (K Sqm)
- Table 41. APAC Marine Grade Plywood Sales Market Share by Region (2019-2024)
- Table 42. APAC Marine Grade Plywood Revenue by Region (2019-2024) & (\$ millions)
- Table 43. APAC Marine Grade Plywood Sales by Type (2019-2024) & (K Sqm)
- Table 44. APAC Marine Grade Plywood Sales by Application (2019-2024) & (K Sqm)
- Table 45. Europe Marine Grade Plywood Sales by Country (2019-2024) & (K Sqm)
- Table 46. Europe Marine Grade Plywood Revenue by Country (2019-2024) & (\$ millions)
- Table 47. Europe Marine Grade Plywood Sales by Type (2019-2024) & (K Sqm)
- Table 48. Europe Marine Grade Plywood Sales by Application (2019-2024) & (K Sqm)
- Table 49. Middle East & Africa Marine Grade Plywood Sales by Country (2019-2024) & (K Sqm)
- Table 50. Middle East & Africa Marine Grade Plywood Revenue Market Share by Country (2019-2024)
- Table 51. Middle East & Africa Marine Grade Plywood Sales by Type (2019-2024) & (K Sqm)



- Table 52. Middle East & Africa Marine Grade Plywood Sales by Application (2019-2024) & (K Sqm)
- Table 53. Key Market Drivers & Growth Opportunities of Marine Grade Plywood
- Table 54. Key Market Challenges & Risks of Marine Grade Plywood
- Table 55. Key Industry Trends of Marine Grade Plywood
- Table 56. Marine Grade Plywood Raw Material
- Table 57. Key Suppliers of Raw Materials
- Table 58. Marine Grade Plywood Distributors List
- Table 59. Marine Grade Plywood Customer List
- Table 60. Global Marine Grade Plywood Sales Forecast by Region (2025-2030) & (K Sqm)
- Table 61. Global Marine Grade Plywood Revenue Forecast by Region (2025-2030) & (\$ millions)
- Table 62. Americas Marine Grade Plywood Sales Forecast by Country (2025-2030) & (K Sqm)
- Table 63. Americas Marine Grade Plywood Annual Revenue Forecast by Country (2025-2030) & (\$ millions)
- Table 64. APAC Marine Grade Plywood Sales Forecast by Region (2025-2030) & (K Sqm)
- Table 65. APAC Marine Grade Plywood Annual Revenue Forecast by Region (2025-2030) & (\$ millions)
- Table 66. Europe Marine Grade Plywood Sales Forecast by Country (2025-2030) & (K Sqm)
- Table 67. Europe Marine Grade Plywood Revenue Forecast by Country (2025-2030) & (\$ millions)
- Table 68. Middle East & Africa Marine Grade Plywood Sales Forecast by Country (2025-2030) & (K Sqm)
- Table 69. Middle East & Africa Marine Grade Plywood Revenue Forecast by Country (2025-2030) & (\$ millions)
- Table 70. Global Marine Grade Plywood Sales Forecast by Type (2025-2030) & (K Sqm)
- Table 71. Global Marine Grade Plywood Revenue Forecast by Type (2025-2030) & (\$ millions)
- Table 72. Global Marine Grade Plywood Sales Forecast by Application (2025-2030) & (K Sqm)
- Table 73. Global Marine Grade Plywood Revenue Forecast by Application (2025-2030) & (\$ millions)
- Table 74. UPM Plywood Basic Information, Marine Grade Plywood Manufacturing Base, Sales Area and Its Competitors



Table 75. UPM Plywood Marine Grade Plywood Product Portfolios and Specifications

Table 76. UPM Plywood Marine Grade Plywood Sales (K Sqm), Revenue (\$ Million),

Price (US\$/Sq m) and Gross Margin (2019-2024)

Table 77. UPM Plywood Main Business

Table 78. UPM Plywood Latest Developments

Table 79. Potlatch Corporation Basic Information, Marine Grade Plywood Manufacturing

Base, Sales Area and Its Competitors

Table 80. Potlatch Corporation Marine Grade Plywood Product Portfolios and

Specifications

Table 81. Potlatch Corporation Marine Grade Plywood Sales (K Sqm), Revenue (\$

Million), Price (US\$/Sq m) and Gross Margin (2019-2024)

Table 82. Potlatch Corporation Main Business

Table 83. Potlatch Corporation Latest Developments

Table 84. SVEZA Basic Information, Marine Grade Plywood Manufacturing Base, Sales

Area and Its Competitors

Table 85. SVEZA Marine Grade Plywood Product Portfolios and Specifications

Table 86. SVEZA Marine Grade Plywood Sales (K Sqm), Revenue (\$ Million), Price

(US\$/Sq m) and Gross Margin (2019-2024)

Table 87. SVEZA Main Business

Table 88. SVEZA Latest Developments

Table 89. Roseburg Basic Information, Marine Grade Plywood Manufacturing Base,

Sales Area and Its Competitors

Table 90. Roseburg Marine Grade Plywood Product Portfolios and Specifications

Table 91. Roseburg Marine Grade Plywood Sales (K Sqm), Revenue (\$ Million), Price

(US\$/Sq m) and Gross Margin (2019-2024)

Table 92. Roseburg Main Business

Table 93. Roseburg Latest Developments

Table 94. Greenply Industries Basic Information, Marine Grade Plywood Manufacturing

Base, Sales Area and Its Competitors

Table 95. Greenply Industries Marine Grade Plywood Product Portfolios and

Specifications

Table 96. Greenply Industries Marine Grade Plywood Sales (K Sqm), Revenue (\$

Million), Price (US\$/Sq m) and Gross Margin (2019-2024)

Table 97. Greenply Industries Main Business

Table 98. Greenply Industries Latest Developments

Table 99. Mampilly Plywood Industries Basic Information, Marine Grade Plywood

Manufacturing Base, Sales Area and Its Competitors

Table 100. Mampilly Plywood Industries Marine Grade Plywood Product Portfolios and

Specifications



Table 101. Mampilly Plywood Industries Marine Grade Plywood Sales (K Sqm),

Revenue (\$ Million), Price (US\$/Sq m) and Gross Margin (2019-2024)

Table 102. Mampilly Plywood Industries Main Business

Table 103. Mampilly Plywood Industries Latest Developments

Table 104. Jisheng Tocho Basic Information, Marine Grade Plywood Manufacturing

Base, Sales Area and Its Competitors

Table 105. Jisheng Tocho Marine Grade Plywood Product Portfolios and Specifications

Table 106. Jisheng Tocho Marine Grade Plywood Sales (K Sqm), Revenue (\$ Million),

Price (US\$/Sq m) and Gross Margin (2019-2024)

Table 107. Jisheng Tocho Main Business

Table 108. Jisheng Tocho Latest Developments

Table 109. Joubert Plywood Basic Information, Marine Grade Plywood Manufacturing

Base, Sales Area and Its Competitors

Table 110. Joubert Plywood Marine Grade Plywood Product Portfolios and

Specifications

Table 111. Joubert Plywood Marine Grade Plywood Sales (K Sqm), Revenue (\$

Million), Price (US\$/Sq m) and Gross Margin (2019-2024)

Table 112. Joubert Plywood Main Business

Table 113. Joubert Plywood Latest Developments

Table 114. Asia Plywood Company Basic Information, Marine Grade Plywood

Manufacturing Base, Sales Area and Its Competitors

Table 115. Asia Plywood Company Marine Grade Plywood Product Portfolios and Specifications

Table 116. Asia Plywood Company Marine Grade Plywood Sales (K Sqm), Revenue (\$

Million), Price (US\$/Sq m) and Gross Margin (2019-2024)

Table 117. Asia Plywood Company Main Business

Table 118. Asia Plywood Company Latest Developments

Table 119. Samling Basic Information, Marine Grade Plywood Manufacturing Base,

Sales Area and Its Competitors

Table 120. Samling Marine Grade Plywood Product Portfolios and Specifications

Table 121. Samling Marine Grade Plywood Sales (K Sqm), Revenue (\$ Million), Price

(US\$/Sq m) and Gross Margin (2019-2024)

Table 122. Samling Main Business

Table 123. Samling Latest Developments

Table 124. Austral Plywoods Basic Information, Marine Grade Plywood Manufacturing

Base, Sales Area and Its Competitors

Table 125. Austral Plywoods Marine Grade Plywood Product Portfolios and

Specifications

Table 126. Austral Plywoods Marine Grade Plywood Sales (K Sqm), Revenue (\$



Million), Price (US\$/Sq m) and Gross Margin (2019-2024)

Table 127. Austral Plywoods Main Business

Table 128. Austral Plywoods Latest Developments

Table 129. Bahar Timber Basic Information, Marine Grade Plywood Manufacturing

Base, Sales Area and Its Competitors

Table 130. Bahar Timber Marine Grade Plywood Product Portfolios and Specifications

Table 131. Bahar Timber Marine Grade Plywood Sales (K Sqm), Revenue (\$ Million),

Price (US\$/Sq m) and Gross Margin (2019-2024)

Table 132. Bahar Timber Main Business

Table 133. Bahar Timber Latest Developments

Table 134. Van Styn Basic Information, Marine Grade Plywood Manufacturing Base,

Sales Area and Its Competitors

Table 135. Van Styn Marine Grade Plywood Product Portfolios and Specifications

Table 136. Van Styn Marine Grade Plywood Sales (K Sqm), Revenue (\$ Million), Price

(US\$/Sq m) and Gross Margin (2019-2024)

Table 137. Van Styn Main Business

Table 138. Van Styn Latest Developments

Table 139. Anchor Marine Plywood Basic Information, Marine Grade Plywood

Manufacturing Base, Sales Area and Its Competitors

Table 140. Anchor Marine Plywood Marine Grade Plywood Product Portfolios and

Specifications

Table 141. Anchor Marine Plywood Marine Grade Plywood Sales (K Sqm), Revenue (\$

Million), Price (US\$/Sq m) and Gross Margin (2019-2024)

Table 142. Anchor Marine Plywood Main Business

Table 143. Anchor Marine Plywood Latest Developments

Table 144. TaiNuo Plywoods Basic Information, Marine Grade Plywood Manufacturing

Base, Sales Area and Its Competitors

Table 145. TaiNuo Plywoods Marine Grade Plywood Product Portfolios and

Specifications

Table 146. TaiNuo Plywoods Marine Grade Plywood Sales (K Sqm), Revenue (\$

Million), Price (US\$/Sq m) and Gross Margin (2019-2024)

Table 147. TaiNuo Plywoods Main Business

Table 148. TaiNuo Plywoods Latest Developments

Table 149. Consmos Basic Information, Marine Grade Plywood Manufacturing Base,

Sales Area and Its Competitors

Table 150. Consmos Marine Grade Plywood Product Portfolios and Specifications

Table 151. Consmos Marine Grade Plywood Sales (K Sqm), Revenue (\$ Million), Price

(US\$/Sq m) and Gross Margin (2019-2024)

Table 152. Consmos Main Business



Table 153. Consmos Latest Developments



List Of Figures

LIST OF FIGURES

- Figure 1. Picture of Marine Grade Plywood
- Figure 2. Marine Grade Plywood Report Years Considered
- Figure 3. Research Objectives
- Figure 4. Research Methodology
- Figure 5. Research Process and Data Source
- Figure 6. Global Marine Grade Plywood Sales Growth Rate 2019-2030 (K Sqm)
- Figure 7. Global Marine Grade Plywood Revenue Growth Rate 2019-2030 (\$ millions)
- Figure 8. Marine Grade Plywood Sales by Geographic Region (2019, 2023 & 2030) & (\$ millions)
- Figure 9. Marine Grade Plywood Sales Market Share by Country/Region (2023)
- Figure 10. Marine Grade Plywood Sales Market Share by Country/Region (2019, 2023 & 2030)
- Figure 11. Product Picture of AA Grade
- Figure 12. Product Picture of AB Grade
- Figure 13. Product Picture of BB Grade
- Figure 14. Product Picture of Others
- Figure 15. Global Marine Grade Plywood Sales Market Share by Type in 2023
- Figure 16. Global Marine Grade Plywood Revenue Market Share by Type (2019-2024)
- Figure 17. Marine Grade Plywood Consumed in Marine Application
- Figure 18. Global Marine Grade Plywood Market: Marine Application (2019-2024) & (K Sqm)
- Figure 19. Marine Grade Plywood Consumed in Non-Marine Application
- Figure 20. Global Marine Grade Plywood Market: Non-Marine Application (2019-2024) & (K Sqm)
- Figure 21. Global Marine Grade Plywood Sale Market Share by Application (2023)
- Figure 22. Global Marine Grade Plywood Revenue Market Share by Application in 2023
- Figure 23. Marine Grade Plywood Sales by Company in 2023 (K Sqm)
- Figure 24. Global Marine Grade Plywood Sales Market Share by Company in 2023
- Figure 25. Marine Grade Plywood Revenue by Company in 2023 (\$ millions)
- Figure 26. Global Marine Grade Plywood Revenue Market Share by Company in 2023
- Figure 27. Global Marine Grade Plywood Sales Market Share by Geographic Region (2019-2024)
- Figure 28. Global Marine Grade Plywood Revenue Market Share by Geographic Region in 2023
- Figure 29. Americas Marine Grade Plywood Sales 2019-2024 (K Sqm)



- Figure 30. Americas Marine Grade Plywood Revenue 2019-2024 (\$ millions)
- Figure 31. APAC Marine Grade Plywood Sales 2019-2024 (K Sqm)
- Figure 32. APAC Marine Grade Plywood Revenue 2019-2024 (\$ millions)
- Figure 33. Europe Marine Grade Plywood Sales 2019-2024 (K Sqm)
- Figure 34. Europe Marine Grade Plywood Revenue 2019-2024 (\$ millions)
- Figure 35. Middle East & Africa Marine Grade Plywood Sales 2019-2024 (K Sqm)
- Figure 36. Middle East & Africa Marine Grade Plywood Revenue 2019-2024 (\$ millions)
- Figure 37. Americas Marine Grade Plywood Sales Market Share by Country in 2023
- Figure 38. Americas Marine Grade Plywood Revenue Market Share by Country (2019-2024)
- Figure 39. Americas Marine Grade Plywood Sales Market Share by Type (2019-2024)
- Figure 40. Americas Marine Grade Plywood Sales Market Share by Application (2019-2024)
- Figure 41. United States Marine Grade Plywood Revenue Growth 2019-2024 (\$ millions)
- Figure 42. Canada Marine Grade Plywood Revenue Growth 2019-2024 (\$ millions)
- Figure 43. Mexico Marine Grade Plywood Revenue Growth 2019-2024 (\$ millions)
- Figure 44. Brazil Marine Grade Plywood Revenue Growth 2019-2024 (\$ millions)
- Figure 45. APAC Marine Grade Plywood Sales Market Share by Region in 2023
- Figure 46. APAC Marine Grade Plywood Revenue Market Share by Region (2019-2024)
- Figure 47. APAC Marine Grade Plywood Sales Market Share by Type (2019-2024)
- Figure 48. APAC Marine Grade Plywood Sales Market Share by Application (2019-2024)
- Figure 49. China Marine Grade Plywood Revenue Growth 2019-2024 (\$ millions)
- Figure 50. Japan Marine Grade Plywood Revenue Growth 2019-2024 (\$ millions)
- Figure 51. South Korea Marine Grade Plywood Revenue Growth 2019-2024 (\$ millions)
- Figure 52. Southeast Asia Marine Grade Plywood Revenue Growth 2019-2024 (\$ millions)
- Figure 53. India Marine Grade Plywood Revenue Growth 2019-2024 (\$ millions)
- Figure 54. Australia Marine Grade Plywood Revenue Growth 2019-2024 (\$ millions)
- Figure 55. China Taiwan Marine Grade Plywood Revenue Growth 2019-2024 (\$ millions)
- Figure 56. Europe Marine Grade Plywood Sales Market Share by Country in 2023
- Figure 57. Europe Marine Grade Plywood Revenue Market Share by Country (2019-2024)
- Figure 58. Europe Marine Grade Plywood Sales Market Share by Type (2019-2024)
- Figure 59. Europe Marine Grade Plywood Sales Market Share by Application (2019-2024)



- Figure 60. Germany Marine Grade Plywood Revenue Growth 2019-2024 (\$ millions)
- Figure 61. France Marine Grade Plywood Revenue Growth 2019-2024 (\$ millions)
- Figure 62. UK Marine Grade Plywood Revenue Growth 2019-2024 (\$ millions)
- Figure 63. Italy Marine Grade Plywood Revenue Growth 2019-2024 (\$ millions)
- Figure 64. Russia Marine Grade Plywood Revenue Growth 2019-2024 (\$ millions)
- Figure 65. Middle East & Africa Marine Grade Plywood Sales Market Share by Country (2019-2024)
- Figure 66. Middle East & Africa Marine Grade Plywood Sales Market Share by Type (2019-2024)
- Figure 67. Middle East & Africa Marine Grade Plywood Sales Market Share by Application (2019-2024)
- Figure 68. Egypt Marine Grade Plywood Revenue Growth 2019-2024 (\$ millions)
- Figure 69. South Africa Marine Grade Plywood Revenue Growth 2019-2024 (\$ millions)
- Figure 70. Israel Marine Grade Plywood Revenue Growth 2019-2024 (\$ millions)
- Figure 71. Turkey Marine Grade Plywood Revenue Growth 2019-2024 (\$ millions)
- Figure 72. GCC Countries Marine Grade Plywood Revenue Growth 2019-2024 (\$ millions)
- Figure 73. Manufacturing Cost Structure Analysis of Marine Grade Plywood in 2023
- Figure 74. Manufacturing Process Analysis of Marine Grade Plywood
- Figure 75. Industry Chain Structure of Marine Grade Plywood
- Figure 76. Channels of Distribution
- Figure 77. Global Marine Grade Plywood Sales Market Forecast by Region (2025-2030)
- Figure 78. Global Marine Grade Plywood Revenue Market Share Forecast by Region (2025-2030)
- Figure 79. Global Marine Grade Plywood Sales Market Share Forecast by Type (2025-2030)
- Figure 80. Global Marine Grade Plywood Revenue Market Share Forecast by Type (2025-2030)
- Figure 81. Global Marine Grade Plywood Sales Market Share Forecast by Application (2025-2030)
- Figure 82. Global Marine Grade Plywood Revenue Market Share Forecast by Application (2025-2030)



I would like to order

Product name: Global Marine Grade Plywood Market Growth 2024-2030 Product link: https://marketpublishers.com/r/G2E88E0A904CEN.html

Price: US\$ 3,660.00 (Single User License / Electronic Delivery)

If you want to order Corporate License or Hard Copy, please, contact our Customer

Service:

info@marketpublishers.com

Payment

To pay by Credit Card (Visa, MasterCard, American Express, PayPal), please, click button on product page https://marketpublishers.com/r/G2E88E0A904CEN.html

To pay by Wire Transfer, please, fill in your contact details in the form below:

First name:		
Last name:		
Email:		
Company:		
Address:		
City:		
Zip code:		
Country:		
Tel:		
Fax:		
Your message:		
	**All fields are required	
	Custumer signature	

Please, note that by ordering from marketpublishers.com you are agreeing to our Terms & Conditions at https://marketpublishers.com/docs/terms.html

To place an order via fax simply print this form, fill in the information below and fax the completed form to +44 20 7900 3970