

Global Marine Faucets And Sinks Market Growth 2023-2029

https://marketpublishers.com/r/G52395FDE242EN.html

Date: December 2023

Pages: 115

Price: US\$ 3,660.00 (Single User License)

ID: G52395FDE242EN

Abstracts

The report requires updating with new data and is sent in 48 hours after order is placed.

According to our LPI (LP Information) latest study, the global Marine Faucets And Sinks market size was valued at US\$ million in 2022. With growing demand in downstream market, the Marine Faucets And Sinks is forecast to a readjusted size of US\$ million by 2029 with a CAGR of % during review period.

The research report highlights the growth potential of the global Marine Faucets And Sinks market. Marine Faucets And Sinks are expected to show stable growth in the future market. However, product differentiation, reducing costs, and supply chain optimization remain crucial for the widespread adoption of Marine Faucets And Sinks. Market players need to invest in research and development, forge strategic partnerships, and align their offerings with evolving consumer preferences to capitalize on the immense opportunities presented by the Marine Faucets And Sinks market.

Key Features:

The report on Marine Faucets And Sinks market reflects various aspects and provide valuable insights into the industry.

Market Size and Growth: The research report provide an overview of the current size and growth of the Marine Faucets And Sinks market. It may include historical data, market segmentation by Type (e.g., Dedicated To The Kitchen, Bathrooms For Exclusive Use), and regional breakdowns.

Market Drivers and Challenges: The report can identify and analyse the factors driving



the growth of the Marine Faucets And Sinks market, such as government regulations, environmental concerns, technological advancements, and changing consumer preferences. It can also highlight the challenges faced by the industry, including infrastructure limitations, range anxiety, and high upfront costs.

Competitive Landscape: The research report provides analysis of the competitive landscape within the Marine Faucets And Sinks market. It includes profiles of key players, their market share, strategies, and product offerings. The report can also highlight emerging players and their potential impact on the market.

Technological Developments: The research report can delve into the latest technological developments in the Marine Faucets And Sinks industry. This include advancements in Marine Faucets And Sinks technology, Marine Faucets And Sinks new entrants, Marine Faucets And Sinks new investment, and other innovations that are shaping the future of Marine Faucets And Sinks.

Downstream Procumbent Preference: The report can shed light on customer procumbent behaviour and adoption trends in the Marine Faucets And Sinks market. It includes factors influencing customer 'purchasing decisions, preferences for Marine Faucets And Sinks product.

Government Policies and Incentives: The research report analyse the impact of government policies and incentives on the Marine Faucets And Sinks market. This may include an assessment of regulatory frameworks, subsidies, tax incentives, and other measures aimed at promoting Marine Faucets And Sinks market. The report also evaluates the effectiveness of these policies in driving market growth.

Environmental Impact and Sustainability: The research report assess the environmental impact and sustainability aspects of the Marine Faucets And Sinks market.

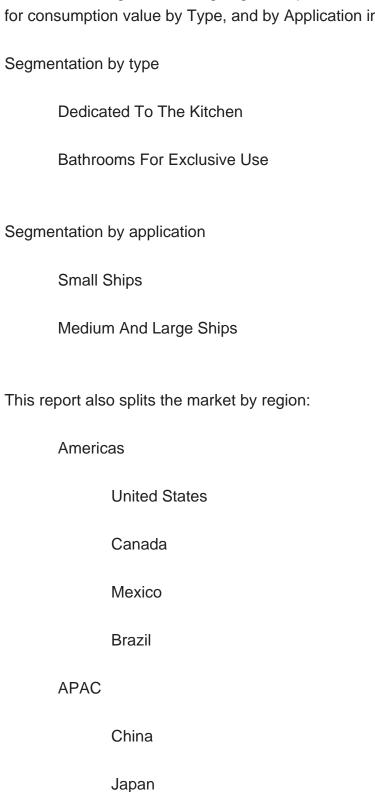
Market Forecasts and Future Outlook: Based on the analysis conducted, the research report provide market forecasts and outlook for the Marine Faucets And Sinks industry. This includes projections of market size, growth rates, regional trends, and predictions on technological advancements and policy developments.

Recommendations and Opportunities: The report conclude with recommendations for industry stakeholders, policymakers, and investors. It highlights potential opportunities for market players to capitalize on emerging trends, overcome challenges, and contribute to the growth and development of the Marine Faucets And Sinks market.

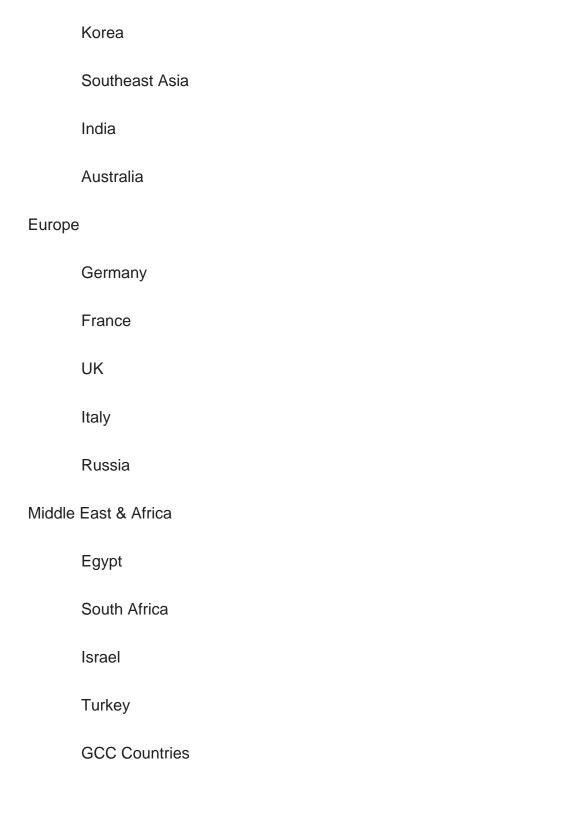


Market Segmentation:

Marine Faucets And Sinks market is split by Type and by Application. For the period 2018-2029, the growth among segments provides accurate calculations and forecasts for consumption value by Type, and by Application in terms of volume and value.



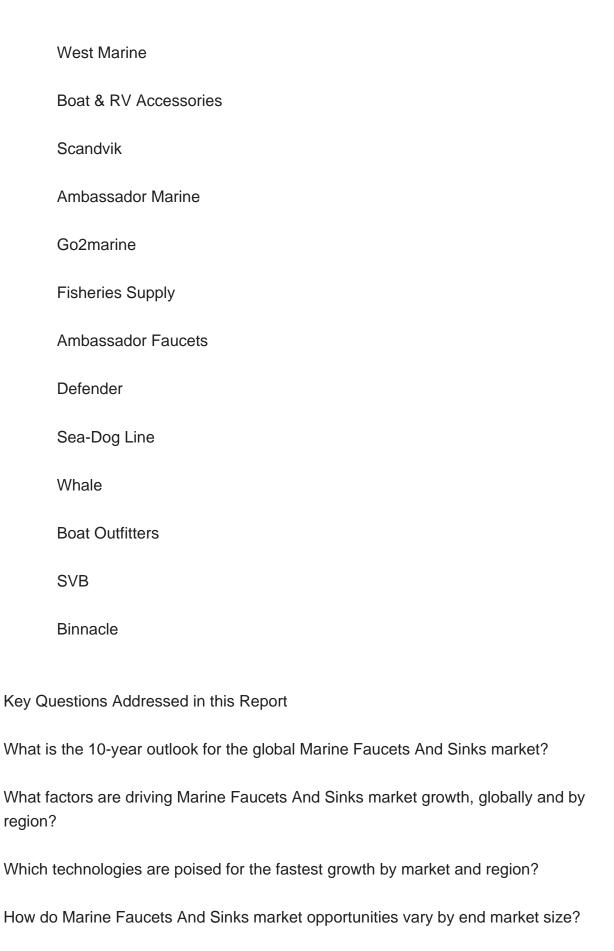




The below companies that are profiled have been selected based on inputs gathered from primary experts and analyzing the company's coverage, product portfolio, its market penetration.

KENT Marine Equipment





How does Marine Faucets And Sinks break out type, application?



Contents

1 SCOPE OF THE REPORT

- 1.1 Market Introduction
- 1.2 Years Considered
- 1.3 Research Objectives
- 1.4 Market Research Methodology
- 1.5 Research Process and Data Source
- 1.6 Economic Indicators
- 1.7 Currency Considered
- 1.8 Market Estimation Caveats

2 EXECUTIVE SUMMARY

- 2.1 World Market Overview
 - 2.1.1 Global Marine Faucets And Sinks Annual Sales 2018-2029
- 2.1.2 World Current & Future Analysis for Marine Faucets And Sinks by Geographic Region, 2018, 2022 & 2029
- 2.1.3 World Current & Future Analysis for Marine Faucets And Sinks by Country/Region, 2018, 2022 & 2029
- 2.2 Marine Faucets And Sinks Segment by Type
 - 2.2.1 Dedicated To The Kitchen
 - 2.2.2 Bathrooms For Exclusive Use
- 2.3 Marine Faucets And Sinks Sales by Type
 - 2.3.1 Global Marine Faucets And Sinks Sales Market Share by Type (2018-2023)
- 2.3.2 Global Marine Faucets And Sinks Revenue and Market Share by Type (2018-2023)
- 2.3.3 Global Marine Faucets And Sinks Sale Price by Type (2018-2023)
- 2.4 Marine Faucets And Sinks Segment by Application
 - 2.4.1 Small Ships
 - 2.4.2 Medium And Large Ships
- 2.5 Marine Faucets And Sinks Sales by Application
- 2.5.1 Global Marine Faucets And Sinks Sale Market Share by Application (2018-2023)
- 2.5.2 Global Marine Faucets And Sinks Revenue and Market Share by Application (2018-2023)
- 2.5.3 Global Marine Faucets And Sinks Sale Price by Application (2018-2023)

3 GLOBAL MARINE FAUCETS AND SINKS BY COMPANY



- 3.1 Global Marine Faucets And Sinks Breakdown Data by Company
 - 3.1.1 Global Marine Faucets And Sinks Annual Sales by Company (2018-2023)
- 3.1.2 Global Marine Faucets And Sinks Sales Market Share by Company (2018-2023)
- 3.2 Global Marine Faucets And Sinks Annual Revenue by Company (2018-2023)
 - 3.2.1 Global Marine Faucets And Sinks Revenue by Company (2018-2023)
- 3.2.2 Global Marine Faucets And Sinks Revenue Market Share by Company (2018-2023)
- 3.3 Global Marine Faucets And Sinks Sale Price by Company
- 3.4 Key Manufacturers Marine Faucets And Sinks Producing Area Distribution, Sales Area, Product Type
 - 3.4.1 Key Manufacturers Marine Faucets And Sinks Product Location Distribution
 - 3.4.2 Players Marine Faucets And Sinks Products Offered
- 3.5 Market Concentration Rate Analysis
 - 3.5.1 Competition Landscape Analysis
 - 3.5.2 Concentration Ratio (CR3, CR5 and CR10) & (2018-2023)
- 3.6 New Products and Potential Entrants
- 3.7 Mergers & Acquisitions, Expansion

4 WORLD HISTORIC REVIEW FOR MARINE FAUCETS AND SINKS BY GEOGRAPHIC REGION

- 4.1 World Historic Marine Faucets And Sinks Market Size by Geographic Region (2018-2023)
- 4.1.1 Global Marine Faucets And Sinks Annual Sales by Geographic Region (2018-2023)
- 4.1.2 Global Marine Faucets And Sinks Annual Revenue by Geographic Region (2018-2023)
- 4.2 World Historic Marine Faucets And Sinks Market Size by Country/Region (2018-2023)
- 4.2.1 Global Marine Faucets And Sinks Annual Sales by Country/Region (2018-2023)
- 4.2.2 Global Marine Faucets And Sinks Annual Revenue by Country/Region (2018-2023)
- 4.3 Americas Marine Faucets And Sinks Sales Growth
- 4.4 APAC Marine Faucets And Sinks Sales Growth
- 4.5 Europe Marine Faucets And Sinks Sales Growth
- 4.6 Middle East & Africa Marine Faucets And Sinks Sales Growth

5 AMERICAS



- 5.1 Americas Marine Faucets And Sinks Sales by Country
 - 5.1.1 Americas Marine Faucets And Sinks Sales by Country (2018-2023)
 - 5.1.2 Americas Marine Faucets And Sinks Revenue by Country (2018-2023)
- 5.2 Americas Marine Faucets And Sinks Sales by Type
- 5.3 Americas Marine Faucets And Sinks Sales by Application
- 5.4 United States
- 5.5 Canada
- 5.6 Mexico
- 5.7 Brazil

6 APAC

- 6.1 APAC Marine Faucets And Sinks Sales by Region
 - 6.1.1 APAC Marine Faucets And Sinks Sales by Region (2018-2023)
 - 6.1.2 APAC Marine Faucets And Sinks Revenue by Region (2018-2023)
- 6.2 APAC Marine Faucets And Sinks Sales by Type
- 6.3 APAC Marine Faucets And Sinks Sales by Application
- 6.4 China
- 6.5 Japan
- 6.6 South Korea
- 6.7 Southeast Asia
- 6.8 India
- 6.9 Australia
- 6.10 China Taiwan

7 EUROPE

- 7.1 Europe Marine Faucets And Sinks by Country
 - 7.1.1 Europe Marine Faucets And Sinks Sales by Country (2018-2023)
 - 7.1.2 Europe Marine Faucets And Sinks Revenue by Country (2018-2023)
- 7.2 Europe Marine Faucets And Sinks Sales by Type
- 7.3 Europe Marine Faucets And Sinks Sales by Application
- 7.4 Germany
- 7.5 France
- 7.6 UK
- 7.7 Italy
- 7.8 Russia



8 MIDDLE EAST & AFRICA

- 8.1 Middle East & Africa Marine Faucets And Sinks by Country
 - 8.1.1 Middle East & Africa Marine Faucets And Sinks Sales by Country (2018-2023)
- 8.1.2 Middle East & Africa Marine Faucets And Sinks Revenue by Country (2018-2023)
- 8.2 Middle East & Africa Marine Faucets And Sinks Sales by Type
- 8.3 Middle East & Africa Marine Faucets And Sinks Sales by Application
- 8.4 Egypt
- 8.5 South Africa
- 8.6 Israel
- 8.7 Turkey
- 8.8 GCC Countries

9 MARKET DRIVERS, CHALLENGES AND TRENDS

- 9.1 Market Drivers & Growth Opportunities
- 9.2 Market Challenges & Risks
- 9.3 Industry Trends

10 MANUFACTURING COST STRUCTURE ANALYSIS

- 10.1 Raw Material and Suppliers
- 10.2 Manufacturing Cost Structure Analysis of Marine Faucets And Sinks
- 10.3 Manufacturing Process Analysis of Marine Faucets And Sinks
- 10.4 Industry Chain Structure of Marine Faucets And Sinks

11 MARKETING, DISTRIBUTORS AND CUSTOMER

- 11.1 Sales Channel
 - 11.1.1 Direct Channels
 - 11.1.2 Indirect Channels
- 11.2 Marine Faucets And Sinks Distributors
- 11.3 Marine Faucets And Sinks Customer

12 WORLD FORECAST REVIEW FOR MARINE FAUCETS AND SINKS BY GEOGRAPHIC REGION

12.1 Global Marine Faucets And Sinks Market Size Forecast by Region



- 12.1.1 Global Marine Faucets And Sinks Forecast by Region (2024-2029)
- 12.1.2 Global Marine Faucets And Sinks Annual Revenue Forecast by Region (2024-2029)
- 12.2 Americas Forecast by Country
- 12.3 APAC Forecast by Region
- 12.4 Europe Forecast by Country
- 12.5 Middle East & Africa Forecast by Country
- 12.6 Global Marine Faucets And Sinks Forecast by Type
- 12.7 Global Marine Faucets And Sinks Forecast by Application

13 KEY PLAYERS ANALYSIS

- 13.1 KENT Marine Equipment
 - 13.1.1 KENT Marine Equipment Company Information
- 13.1.2 KENT Marine Equipment Marine Faucets And Sinks Product Portfolios and Specifications
- 13.1.3 KENT Marine Equipment Marine Faucets And Sinks Sales, Revenue, Price and Gross Margin (2018-2023)
 - 13.1.4 KENT Marine Equipment Main Business Overview
 - 13.1.5 KENT Marine Equipment Latest Developments
- 13.2 West Marine
 - 13.2.1 West Marine Company Information
 - 13.2.2 West Marine Marine Faucets And Sinks Product Portfolios and Specifications
- 13.2.3 West Marine Marine Faucets And Sinks Sales, Revenue, Price and Gross Margin (2018-2023)
 - 13.2.4 West Marine Main Business Overview
 - 13.2.5 West Marine Latest Developments
- 13.3 Boat & RV Accessories
 - 13.3.1 Boat & RV Accessories Company Information
- 13.3.2 Boat & RV Accessories Marine Faucets And Sinks Product Portfolios and Specifications
- 13.3.3 Boat & RV Accessories Marine Faucets And Sinks Sales, Revenue, Price and Gross Margin (2018-2023)
 - 13.3.4 Boat & RV Accessories Main Business Overview
 - 13.3.5 Boat & RV Accessories Latest Developments
- 13.4 Scandvik
 - 13.4.1 Scandvik Company Information
- 13.4.2 Scandvik Marine Faucets And Sinks Product Portfolios and Specifications
- 13.4.3 Scandvik Marine Faucets And Sinks Sales, Revenue, Price and Gross Margin



(2018-2023)

- 13.4.4 Scandvik Main Business Overview
- 13.4.5 Scandvik Latest Developments
- 13.5 Ambassador Marine
 - 13.5.1 Ambassador Marine Company Information
- 13.5.2 Ambassador Marine Marine Faucets And Sinks Product Portfolios and Specifications
- 13.5.3 Ambassador Marine Marine Faucets And Sinks Sales, Revenue, Price and Gross Margin (2018-2023)
 - 13.5.4 Ambassador Marine Main Business Overview
 - 13.5.5 Ambassador Marine Latest Developments
- 13.6 Go2marine
- 13.6.1 Go2marine Company Information
- 13.6.2 Go2marine Marine Faucets And Sinks Product Portfolios and Specifications
- 13.6.3 Go2marine Marine Faucets And Sinks Sales, Revenue, Price and Gross Margin (2018-2023)
 - 13.6.4 Go2marine Main Business Overview
 - 13.6.5 Go2marine Latest Developments
- 13.7 Fisheries Supply
 - 13.7.1 Fisheries Supply Company Information
- 13.7.2 Fisheries Supply Marine Faucets And Sinks Product Portfolios and Specifications
- 13.7.3 Fisheries Supply Marine Faucets And Sinks Sales, Revenue, Price and Gross Margin (2018-2023)
 - 13.7.4 Fisheries Supply Main Business Overview
 - 13.7.5 Fisheries Supply Latest Developments
- 13.8 Ambassador Faucets
- 13.8.1 Ambassador Faucets Company Information
- 13.8.2 Ambassador Faucets Marine Faucets And Sinks Product Portfolios and Specifications
- 13.8.3 Ambassador Faucets Marine Faucets And Sinks Sales, Revenue, Price and Gross Margin (2018-2023)
 - 13.8.4 Ambassador Faucets Main Business Overview
 - 13.8.5 Ambassador Faucets Latest Developments
- 13.9 Defender
 - 13.9.1 Defender Company Information
 - 13.9.2 Defender Marine Faucets And Sinks Product Portfolios and Specifications
- 13.9.3 Defender Marine Faucets And Sinks Sales, Revenue, Price and Gross Margin (2018-2023)



- 13.9.4 Defender Main Business Overview
- 13.9.5 Defender Latest Developments
- 13.10 Sea-Dog Line
- 13.10.1 Sea-Dog Line Company Information
- 13.10.2 Sea-Dog Line Marine Faucets And Sinks Product Portfolios and Specifications
- 13.10.3 Sea-Dog Line Marine Faucets And Sinks Sales, Revenue, Price and Gross Margin (2018-2023)
 - 13.10.4 Sea-Dog Line Main Business Overview
 - 13.10.5 Sea-Dog Line Latest Developments
- 13.11 Whale
 - 13.11.1 Whale Company Information
 - 13.11.2 Whale Marine Faucets And Sinks Product Portfolios and Specifications
- 13.11.3 Whale Marine Faucets And Sinks Sales, Revenue, Price and Gross Margin (2018-2023)
 - 13.11.4 Whale Main Business Overview
 - 13.11.5 Whale Latest Developments
- 13.12 Boat Outfitters
 - 13.12.1 Boat Outfitters Company Information
 - 13.12.2 Boat Outfitters Marine Faucets And Sinks Product Portfolios and

Specifications

- 13.12.3 Boat Outfitters Marine Faucets And Sinks Sales, Revenue, Price and Gross Margin (2018-2023)
 - 13.12.4 Boat Outfitters Main Business Overview
 - 13.12.5 Boat Outfitters Latest Developments
- 13.13 SVB
 - 13.13.1 SVB Company Information
 - 13.13.2 SVB Marine Faucets And Sinks Product Portfolios and Specifications
- 13.13.3 SVB Marine Faucets And Sinks Sales, Revenue, Price and Gross Margin (2018-2023)
 - 13.13.4 SVB Main Business Overview
 - 13.13.5 SVB Latest Developments
- 13.14 Binnacle
- 13.14.1 Binnacle Company Information
- 13.14.2 Binnacle Marine Faucets And Sinks Product Portfolios and Specifications
- 13.14.3 Binnacle Marine Faucets And Sinks Sales, Revenue, Price and Gross Margin (2018-2023)
 - 13.14.4 Binnacle Main Business Overview
 - 13.14.5 Binnacle Latest Developments



14 RESEARCH FINDINGS AND CONCLUSION



List Of Tables

LIST OF TABLES

- Table 1. Marine Faucets And Sinks Annual Sales CAGR by Geographic Region (2018, 2022 & 2029) & (\$ millions)
- Table 2. Marine Faucets And Sinks Annual Sales CAGR by Country/Region (2018, 2022 & 2029) & (\$ millions)
- Table 3. Major Players of Dedicated To The Kitchen
- Table 4. Major Players of Bathrooms For Exclusive Use
- Table 5. Global Marine Faucets And Sinks Sales by Type (2018-2023) & (K Units)
- Table 6. Global Marine Faucets And Sinks Sales Market Share by Type (2018-2023)
- Table 7. Global Marine Faucets And Sinks Revenue by Type (2018-2023) & (\$ million)
- Table 8. Global Marine Faucets And Sinks Revenue Market Share by Type (2018-2023)
- Table 9. Global Marine Faucets And Sinks Sale Price by Type (2018-2023) & (US\$/Unit)
- Table 10. Global Marine Faucets And Sinks Sales by Application (2018-2023) & (K Units)
- Table 11. Global Marine Faucets And Sinks Sales Market Share by Application (2018-2023)
- Table 12. Global Marine Faucets And Sinks Revenue by Application (2018-2023)
- Table 13. Global Marine Faucets And Sinks Revenue Market Share by Application (2018-2023)
- Table 14. Global Marine Faucets And Sinks Sale Price by Application (2018-2023) & (US\$/Unit)
- Table 15. Global Marine Faucets And Sinks Sales by Company (2018-2023) & (K Units)
- Table 16. Global Marine Faucets And Sinks Sales Market Share by Company (2018-2023)
- Table 17. Global Marine Faucets And Sinks Revenue by Company (2018-2023) (\$ Millions)
- Table 18. Global Marine Faucets And Sinks Revenue Market Share by Company (2018-2023)
- Table 19. Global Marine Faucets And Sinks Sale Price by Company (2018-2023) & (US\$/Unit)
- Table 20. Key Manufacturers Marine Faucets And Sinks Producing Area Distribution and Sales Area
- Table 21. Players Marine Faucets And Sinks Products Offered
- Table 22. Marine Faucets And Sinks Concentration Ratio (CR3, CR5 and CR10) & (2018-2023)



- Table 23. New Products and Potential Entrants
- Table 24. Mergers & Acquisitions, Expansion
- Table 25. Global Marine Faucets And Sinks Sales by Geographic Region (2018-2023) & (K Units)
- Table 26. Global Marine Faucets And Sinks Sales Market Share Geographic Region (2018-2023)
- Table 27. Global Marine Faucets And Sinks Revenue by Geographic Region (2018-2023) & (\$ millions)
- Table 28. Global Marine Faucets And Sinks Revenue Market Share by Geographic Region (2018-2023)
- Table 29. Global Marine Faucets And Sinks Sales by Country/Region (2018-2023) & (K Units)
- Table 30. Global Marine Faucets And Sinks Sales Market Share by Country/Region (2018-2023)
- Table 31. Global Marine Faucets And Sinks Revenue by Country/Region (2018-2023) & (\$ millions)
- Table 32. Global Marine Faucets And Sinks Revenue Market Share by Country/Region (2018-2023)
- Table 33. Americas Marine Faucets And Sinks Sales by Country (2018-2023) & (K Units)
- Table 34. Americas Marine Faucets And Sinks Sales Market Share by Country (2018-2023)
- Table 35. Americas Marine Faucets And Sinks Revenue by Country (2018-2023) & (\$ Millions)
- Table 36. Americas Marine Faucets And Sinks Revenue Market Share by Country (2018-2023)
- Table 37. Americas Marine Faucets And Sinks Sales by Type (2018-2023) & (K Units)
- Table 38. Americas Marine Faucets And Sinks Sales by Application (2018-2023) & (K Units)
- Table 39. APAC Marine Faucets And Sinks Sales by Region (2018-2023) & (K Units)
- Table 40. APAC Marine Faucets And Sinks Sales Market Share by Region (2018-2023)
- Table 41. APAC Marine Faucets And Sinks Revenue by Region (2018-2023) & (\$ Millions)
- Table 42. APAC Marine Faucets And Sinks Revenue Market Share by Region (2018-2023)
- Table 43. APAC Marine Faucets And Sinks Sales by Type (2018-2023) & (K Units)
- Table 44. APAC Marine Faucets And Sinks Sales by Application (2018-2023) & (K Units)
- Table 45. Europe Marine Faucets And Sinks Sales by Country (2018-2023) & (K Units)



- Table 46. Europe Marine Faucets And Sinks Sales Market Share by Country (2018-2023)
- Table 47. Europe Marine Faucets And Sinks Revenue by Country (2018-2023) & (\$ Millions)
- Table 48. Europe Marine Faucets And Sinks Revenue Market Share by Country (2018-2023)
- Table 49. Europe Marine Faucets And Sinks Sales by Type (2018-2023) & (K Units)
- Table 50. Europe Marine Faucets And Sinks Sales by Application (2018-2023) & (K Units)
- Table 51. Middle East & Africa Marine Faucets And Sinks Sales by Country (2018-2023) & (K Units)
- Table 52. Middle East & Africa Marine Faucets And Sinks Sales Market Share by Country (2018-2023)
- Table 53. Middle East & Africa Marine Faucets And Sinks Revenue by Country (2018-2023) & (\$ Millions)
- Table 54. Middle East & Africa Marine Faucets And Sinks Revenue Market Share by Country (2018-2023)
- Table 55. Middle East & Africa Marine Faucets And Sinks Sales by Type (2018-2023) & (K Units)
- Table 56. Middle East & Africa Marine Faucets And Sinks Sales by Application (2018-2023) & (K Units)
- Table 57. Key Market Drivers & Growth Opportunities of Marine Faucets And Sinks
- Table 58. Key Market Challenges & Risks of Marine Faucets And Sinks
- Table 59. Key Industry Trends of Marine Faucets And Sinks
- Table 60. Marine Faucets And Sinks Raw Material
- Table 61. Key Suppliers of Raw Materials
- Table 62. Marine Faucets And Sinks Distributors List
- Table 63. Marine Faucets And Sinks Customer List
- Table 64. Global Marine Faucets And Sinks Sales Forecast by Region (2024-2029) & (K Units)
- Table 65. Global Marine Faucets And Sinks Revenue Forecast by Region (2024-2029) & (\$ millions)
- Table 66. Americas Marine Faucets And Sinks Sales Forecast by Country (2024-2029) & (K Units)
- Table 67. Americas Marine Faucets And Sinks Revenue Forecast by Country (2024-2029) & (\$ millions)
- Table 68. APAC Marine Faucets And Sinks Sales Forecast by Region (2024-2029) & (K Units)
- Table 69. APAC Marine Faucets And Sinks Revenue Forecast by Region (2024-2029)



& (\$ millions)

Table 70. Europe Marine Faucets And Sinks Sales Forecast by Country (2024-2029) & (K Units)

Table 71. Europe Marine Faucets And Sinks Revenue Forecast by Country (2024-2029) & (\$ millions)

Table 72. Middle East & Africa Marine Faucets And Sinks Sales Forecast by Country (2024-2029) & (K Units)

Table 73. Middle East & Africa Marine Faucets And Sinks Revenue Forecast by Country (2024-2029) & (\$ millions)

Table 74. Global Marine Faucets And Sinks Sales Forecast by Type (2024-2029) & (K Units)

Table 75. Global Marine Faucets And Sinks Revenue Forecast by Type (2024-2029) & (\$ Millions)

Table 76. Global Marine Faucets And Sinks Sales Forecast by Application (2024-2029) & (K Units)

Table 77. Global Marine Faucets And Sinks Revenue Forecast by Application (2024-2029) & (\$ Millions)

Table 78. KENT Marine Equipment Basic Information, Marine Faucets And Sinks Manufacturing Base, Sales Area and Its Competitors

Table 79. KENT Marine Equipment Marine Faucets And Sinks Product Portfolios and Specifications

Table 80. KENT Marine Equipment Marine Faucets And Sinks Sales (K Units), Revenue (\$ Million), Price (US\$/Unit) and Gross Margin (2018-2023)

Table 81. KENT Marine Equipment Main Business

Table 82. KENT Marine Equipment Latest Developments

Table 83. West Marine Basic Information, Marine Faucets And Sinks Manufacturing Base, Sales Area and Its Competitors

Table 84. West Marine Marine Faucets And Sinks Product Portfolios and Specifications

Table 85. West Marine Marine Faucets And Sinks Sales (K Units), Revenue (\$ Million),

Price (US\$/Unit) and Gross Margin (2018-2023)

Table 86. West Marine Main Business

Table 87. West Marine Latest Developments

Table 88. Boat & RV Accessories Basic Information, Marine Faucets And Sinks Manufacturing Base, Sales Area and Its Competitors

Table 89. Boat & RV Accessories Marine Faucets And Sinks Product Portfolios and Specifications

Table 90. Boat & RV Accessories Marine Faucets And Sinks Sales (K Units), Revenue (\$ Million), Price (US\$/Unit) and Gross Margin (2018-2023)

Table 91. Boat & RV Accessories Main Business



Table 92. Boat & RV Accessories Latest Developments

Table 93. Scandvik Basic Information, Marine Faucets And Sinks Manufacturing Base, Sales Area and Its Competitors

Table 94. Scandvik Marine Faucets And Sinks Product Portfolios and Specifications

Table 95. Scandvik Marine Faucets And Sinks Sales (K Units), Revenue (\$ Million),

Price (US\$/Unit) and Gross Margin (2018-2023)

Table 96. Scandvik Main Business

Table 97. Scandvik Latest Developments

Table 98. Ambassador Marine Basic Information, Marine Faucets And Sinks

Manufacturing Base, Sales Area and Its Competitors

Table 99. Ambassador Marine Marine Faucets And Sinks Product Portfolios and Specifications

Table 100. Ambassador Marine Marine Faucets And Sinks Sales (K Units), Revenue (\$ Million), Price (US\$/Unit) and Gross Margin (2018-2023)

Table 101. Ambassador Marine Main Business

Table 102. Ambassador Marine Latest Developments

Table 103. Go2marine Basic Information, Marine Faucets And Sinks Manufacturing

Base, Sales Area and Its Competitors

Table 104. Go2marine Marine Faucets And Sinks Product Portfolios and Specifications

Table 105. Go2marine Marine Faucets And Sinks Sales (K Units), Revenue (\$ Million),

Price (US\$/Unit) and Gross Margin (2018-2023)

Table 106. Go2marine Main Business

Table 107. Go2marine Latest Developments

Table 108. Fisheries Supply Basic Information, Marine Faucets And Sinks

Manufacturing Base, Sales Area and Its Competitors

Table 109. Fisheries Supply Marine Faucets And Sinks Product Portfolios and Specifications

Table 110. Fisheries Supply Marine Faucets And Sinks Sales (K Units), Revenue (\$

Million), Price (US\$/Unit) and Gross Margin (2018-2023)

Table 111. Fisheries Supply Main Business

Table 112. Fisheries Supply Latest Developments

Table 113. Ambassador Faucets Basic Information, Marine Faucets And Sinks

Manufacturing Base, Sales Area and Its Competitors

Table 114. Ambassador Faucets Marine Faucets And Sinks Product Portfolios and Specifications

Table 115. Ambassador Faucets Marine Faucets And Sinks Sales (K Units), Revenue

(\$ Million), Price (US\$/Unit) and Gross Margin (2018-2023)

Table 116. Ambassador Faucets Main Business

Table 117. Ambassador Faucets Latest Developments



Table 118. Defender Basic Information, Marine Faucets And Sinks Manufacturing Base, Sales Area and Its Competitors

Table 119. Defender Marine Faucets And Sinks Product Portfolios and Specifications

Table 120. Defender Marine Faucets And Sinks Sales (K Units), Revenue (\$ Million),

Price (US\$/Unit) and Gross Margin (2018-2023)

Table 121. Defender Main Business

Table 122. Defender Latest Developments

Table 123. Sea-Dog Line Basic Information, Marine Faucets And Sinks Manufacturing

Base, Sales Area and Its Competitors

Table 124. Sea-Dog Line Marine Faucets And Sinks Product Portfolios and Specifications

Table 125. Sea-Dog Line Marine Faucets And Sinks Sales (K Units), Revenue (\$

Million), Price (US\$/Unit) and Gross Margin (2018-2023)

Table 126. Sea-Dog Line Main Business

Table 127. Sea-Dog Line Latest Developments

Table 128. Whale Basic Information, Marine Faucets And Sinks Manufacturing Base,

Sales Area and Its Competitors

Table 129. Whale Marine Faucets And Sinks Product Portfolios and Specifications

Table 130. Whale Marine Faucets And Sinks Sales (K Units), Revenue (\$ Million), Price (US\$/Unit) and Gross Margin (2018-2023)

Table 131. Whale Main Business

Table 132. Whale Latest Developments

Table 133. Boat Outfitters Basic Information, Marine Faucets And Sinks Manufacturing

Base, Sales Area and Its Competitors

Table 134. Boat Outfitters Marine Faucets And Sinks Product Portfolios and Specifications

Table 135. Boat Outfitters Marine Faucets And Sinks Sales (K Units), Revenue (\$

Million), Price (US\$/Unit) and Gross Margin (2018-2023)

Table 136. Boat Outfitters Main Business

Table 137. Boat Outfitters Latest Developments

Table 138. SVB Basic Information, Marine Faucets And Sinks Manufacturing Base,

Sales Area and Its Competitors

Table 139. SVB Marine Faucets And Sinks Product Portfolios and Specifications

Table 140. SVB Marine Faucets And Sinks Sales (K Units), Revenue (\$ Million), Price

(US\$/Unit) and Gross Margin (2018-2023)

Table 141. SVB Main Business

Table 142. SVB Latest Developments

Table 143. Binnacle Basic Information, Marine Faucets And Sinks Manufacturing Base,

Sales Area and Its Competitors



Table 144. Binnacle Marine Faucets And Sinks Product Portfolios and Specifications

Table 145. Binnacle Marine Faucets And Sinks Sales (K Units), Revenue (\$ Million),

Price (US\$/Unit) and Gross Margin (2018-2023)

Table 146. Binnacle Main Business

Table 147. Binnacle Latest Developments



List Of Figures

LIST OF FIGURES

- Figure 1. Picture of Marine Faucets And Sinks
- Figure 2. Marine Faucets And Sinks Report Years Considered
- Figure 3. Research Objectives
- Figure 4. Research Methodology
- Figure 5. Research Process and Data Source
- Figure 6. Global Marine Faucets And Sinks Sales Growth Rate 2018-2029 (K Units)
- Figure 7. Global Marine Faucets And Sinks Revenue Growth Rate 2018-2029 (\$ Millions)
- Figure 8. Marine Faucets And Sinks Sales by Region (2018, 2022 & 2029) & (\$ Millions)
- Figure 9. Product Picture of Dedicated To The Kitchen
- Figure 10. Product Picture of Bathrooms For Exclusive Use
- Figure 11. Global Marine Faucets And Sinks Sales Market Share by Type in 2022
- Figure 12. Global Marine Faucets And Sinks Revenue Market Share by Type (2018-2023)
- Figure 13. Marine Faucets And Sinks Consumed in Small Ships
- Figure 14. Global Marine Faucets And Sinks Market: Small Ships (2018-2023) & (K Units)
- Figure 15. Marine Faucets And Sinks Consumed in Medium And Large Ships
- Figure 16. Global Marine Faucets And Sinks Market: Medium And Large Ships (2018-2023) & (K Units)
- Figure 17. Global Marine Faucets And Sinks Sales Market Share by Application (2022)
- Figure 18. Global Marine Faucets And Sinks Revenue Market Share by Application in 2022
- Figure 19. Marine Faucets And Sinks Sales Market by Company in 2022 (K Units)
- Figure 20. Global Marine Faucets And Sinks Sales Market Share by Company in 2022
- Figure 21. Marine Faucets And Sinks Revenue Market by Company in 2022 (\$ Million)
- Figure 22. Global Marine Faucets And Sinks Revenue Market Share by Company in 2022
- Figure 23. Global Marine Faucets And Sinks Sales Market Share by Geographic Region (2018-2023)
- Figure 24. Global Marine Faucets And Sinks Revenue Market Share by Geographic Region in 2022
- Figure 25. Americas Marine Faucets And Sinks Sales 2018-2023 (K Units)
- Figure 26. Americas Marine Faucets And Sinks Revenue 2018-2023 (\$ Millions)
- Figure 27. APAC Marine Faucets And Sinks Sales 2018-2023 (K Units)



- Figure 28. APAC Marine Faucets And Sinks Revenue 2018-2023 (\$ Millions)
- Figure 29. Europe Marine Faucets And Sinks Sales 2018-2023 (K Units)
- Figure 30. Europe Marine Faucets And Sinks Revenue 2018-2023 (\$ Millions)
- Figure 31. Middle East & Africa Marine Faucets And Sinks Sales 2018-2023 (K Units)
- Figure 32. Middle East & Africa Marine Faucets And Sinks Revenue 2018-2023 (\$ Millions)
- Figure 33. Americas Marine Faucets And Sinks Sales Market Share by Country in 2022
- Figure 34. Americas Marine Faucets And Sinks Revenue Market Share by Country in 2022
- Figure 35. Americas Marine Faucets And Sinks Sales Market Share by Type (2018-2023)
- Figure 36. Americas Marine Faucets And Sinks Sales Market Share by Application (2018-2023)
- Figure 37. United States Marine Faucets And Sinks Revenue Growth 2018-2023 (\$ Millions)
- Figure 38. Canada Marine Faucets And Sinks Revenue Growth 2018-2023 (\$ Millions)
- Figure 39. Mexico Marine Faucets And Sinks Revenue Growth 2018-2023 (\$ Millions)
- Figure 40. Brazil Marine Faucets And Sinks Revenue Growth 2018-2023 (\$ Millions)
- Figure 41. APAC Marine Faucets And Sinks Sales Market Share by Region in 2022
- Figure 42. APAC Marine Faucets And Sinks Revenue Market Share by Regions in 2022
- Figure 43. APAC Marine Faucets And Sinks Sales Market Share by Type (2018-2023)
- Figure 44. APAC Marine Faucets And Sinks Sales Market Share by Application (2018-2023)
- Figure 45. China Marine Faucets And Sinks Revenue Growth 2018-2023 (\$ Millions)
- Figure 46. Japan Marine Faucets And Sinks Revenue Growth 2018-2023 (\$ Millions)
- Figure 47. South Korea Marine Faucets And Sinks Revenue Growth 2018-2023 (\$ Millions)
- Figure 48. Southeast Asia Marine Faucets And Sinks Revenue Growth 2018-2023 (\$ Millions)
- Figure 49. India Marine Faucets And Sinks Revenue Growth 2018-2023 (\$ Millions)
- Figure 50. Australia Marine Faucets And Sinks Revenue Growth 2018-2023 (\$ Millions)
- Figure 51. China Taiwan Marine Faucets And Sinks Revenue Growth 2018-2023 (\$ Millions)
- Figure 52. Europe Marine Faucets And Sinks Sales Market Share by Country in 2022
- Figure 53. Europe Marine Faucets And Sinks Revenue Market Share by Country in 2022
- Figure 54. Europe Marine Faucets And Sinks Sales Market Share by Type (2018-2023)
- Figure 55. Europe Marine Faucets And Sinks Sales Market Share by Application (2018-2023)



- Figure 56. Germany Marine Faucets And Sinks Revenue Growth 2018-2023 (\$ Millions)
- Figure 57. France Marine Faucets And Sinks Revenue Growth 2018-2023 (\$ Millions)
- Figure 58. UK Marine Faucets And Sinks Revenue Growth 2018-2023 (\$ Millions)
- Figure 59. Italy Marine Faucets And Sinks Revenue Growth 2018-2023 (\$ Millions)
- Figure 60. Russia Marine Faucets And Sinks Revenue Growth 2018-2023 (\$ Millions)
- Figure 61. Middle East & Africa Marine Faucets And Sinks Sales Market Share by Country in 2022
- Figure 62. Middle East & Africa Marine Faucets And Sinks Revenue Market Share by Country in 2022
- Figure 63. Middle East & Africa Marine Faucets And Sinks Sales Market Share by Type (2018-2023)
- Figure 64. Middle East & Africa Marine Faucets And Sinks Sales Market Share by Application (2018-2023)
- Figure 65. Egypt Marine Faucets And Sinks Revenue Growth 2018-2023 (\$ Millions)
- Figure 66. South Africa Marine Faucets And Sinks Revenue Growth 2018-2023 (\$ Millions)
- Figure 67. Israel Marine Faucets And Sinks Revenue Growth 2018-2023 (\$ Millions)
- Figure 68. Turkey Marine Faucets And Sinks Revenue Growth 2018-2023 (\$ Millions)
- Figure 69. GCC Country Marine Faucets And Sinks Revenue Growth 2018-2023 (\$ Millions)
- Figure 70. Manufacturing Cost Structure Analysis of Marine Faucets And Sinks in 2022
- Figure 71. Manufacturing Process Analysis of Marine Faucets And Sinks
- Figure 72. Industry Chain Structure of Marine Faucets And Sinks
- Figure 73. Channels of Distribution
- Figure 74. Global Marine Faucets And Sinks Sales Market Forecast by Region (2024-2029)
- Figure 75. Global Marine Faucets And Sinks Revenue Market Share Forecast by Region (2024-2029)
- Figure 76. Global Marine Faucets And Sinks Sales Market Share Forecast by Type (2024-2029)
- Figure 77. Global Marine Faucets And Sinks Revenue Market Share Forecast by Type (2024-2029)
- Figure 78. Global Marine Faucets And Sinks Sales Market Share Forecast by Application (2024-2029)
- Figure 79. Global Marine Faucets And Sinks Revenue Market Share Forecast by Application (2024-2029)



I would like to order

Product name: Global Marine Faucets And Sinks Market Growth 2023-2029

Product link: https://marketpublishers.com/r/G52395FDE242EN.html

Price: US\$ 3,660.00 (Single User License / Electronic Delivery)

If you want to order Corporate License or Hard Copy, please, contact our Customer

Service:

info@marketpublishers.com

Payment

To pay by Credit Card (Visa, MasterCard, American Express, PayPal), please, click button on product page https://marketpublishers.com/r/G52395FDE242EN.html

To pay by Wire Transfer, please, fill in your contact details in the form below:

First name:	
Last name:	
Email:	
Company:	
Address:	
City:	
Zip code:	
Country:	
Tel:	
Fax:	
Your message:	
	**All fields are required
	Custumer signature

Please, note that by ordering from marketpublishers.com you are agreeing to our Terms & Conditions at https://marketpublishers.com/docs/terms.html

To place an order via fax simply print this form, fill in the information below and fax the completed form to +44 20 7900 3970