

Global Marine Doors and Windows Market Growth 2024-2030

https://marketpublishers.com/r/G2C8FAC79526EN.html

Date: June 2024

Pages: 137

Price: US\$ 3,660.00 (Single User License)

ID: G2C8FAC79526EN

Abstracts

The report requires updating with new data and is sent in 48 hours after order is placed.

According to our LPI (LP Information) latest study, the global Marine Doors and Windows market size was valued at US\$ million in 2023. With growing demand in downstream market, the Marine Doors and Windows is forecast to a readjusted size of US\$ million by 2030 with a CAGR of % during review period.

The research report highlights the growth potential of the global Marine Doors and Windows market. Marine Doors and Windows are expected to show stable growth in the future market. However, product differentiation, reducing costs, and supply chain optimization remain crucial for the widespread adoption of Marine Doors and Windows. Market players need to invest in research and development, forge strategic partnerships, and align their offerings with evolving consumer preferences to capitalize on the immense opportunities presented by the Marine Doors and Windows market.

Key Features:

The report on Marine Doors and Windows market reflects various aspects and provide valuable insights into the industry.

Market Size and Growth: The research report provide an overview of the current size and growth of the Marine Doors and Windows market. It may include historical data, market segmentation by Type (e.g., Doors, Windows), and regional breakdowns.

Market Drivers and Challenges: The report can identify and analyse the factors driving the growth of the Marine Doors and Windows market, such as government regulations,



environmental concerns, technological advancements, and changing consumer preferences. It can also highlight the challenges faced by the industry, including infrastructure limitations, range anxiety, and high upfront costs.

Competitive Landscape: The research report provides analysis of the competitive landscape within the Marine Doors and Windows market. It includes profiles of key players, their market share, strategies, and product offerings. The report can also highlight emerging players and their potential impact on the market.

Technological Developments: The research report can delve into the latest technological developments in the Marine Doors and Windows industry. This include advancements in Marine Doors and Windows technology, Marine Doors and Windows new entrants, Marine Doors and Windows new investment, and other innovations that are shaping the future of Marine Doors and Windows.

Downstream Procumbent Preference: The report can shed light on customer procumbent behaviour and adoption trends in the Marine Doors and Windows market. It includes factors influencing customer 'purchasing decisions, preferences for Marine Doors and Windows product.

Government Policies and Incentives: The research report analyse the impact of government policies and incentives on the Marine Doors and Windows market. This may include an assessment of regulatory frameworks, subsidies, tax incentives, and other measures aimed at promoting Marine Doors and Windows market. The report also evaluates the effectiveness of these policies in driving market growth.

Environmental Impact and Sustainability: The research report assess the environmental impact and sustainability aspects of the Marine Doors and Windows market.

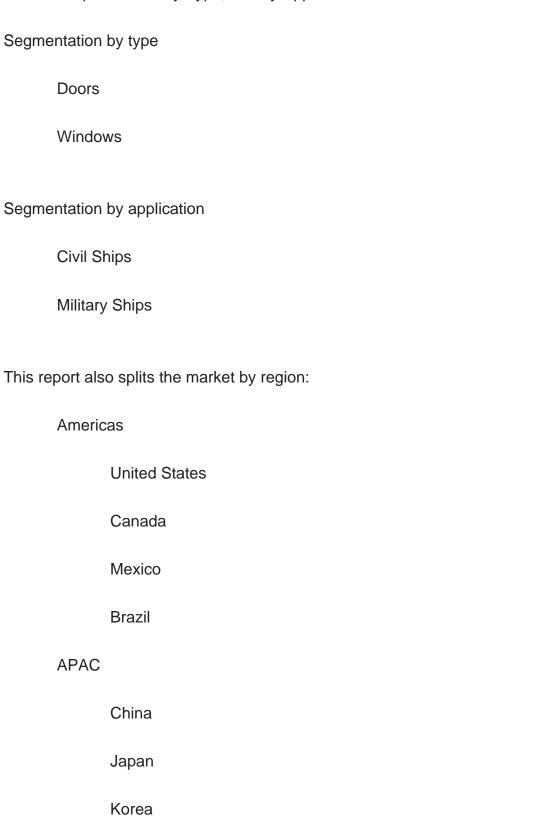
Market Forecasts and Future Outlook: Based on the analysis conducted, the research report provide market forecasts and outlook for the Marine Doors and Windows industry. This includes projections of market size, growth rates, regional trends, and predictions on technological advancements and policy developments.

Recommendations and Opportunities: The report conclude with recommendations for industry stakeholders, policymakers, and investors. It highlights potential opportunities for market players to capitalize on emerging trends, overcome challenges, and contribute to the growth and development of the Marine Doors and Windows market.




Market Segmentation:

Marine Doors and Windows market is split by Type and by Application. For the period 2019-2030, the growth among segments provides accurate calculations and forecasts for consumption value by Type, and by Application in terms of volume and value.





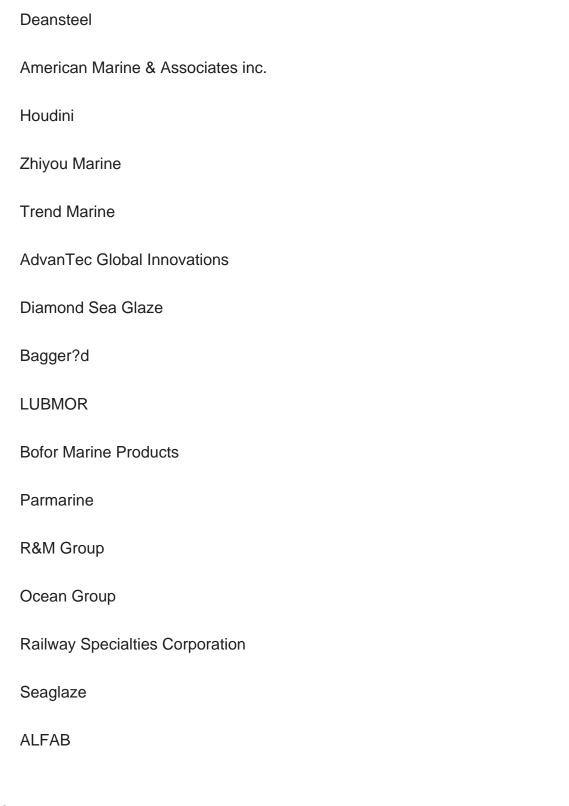


The below companies that are profiled have been selected based on inputs gathered from primary experts and analyzing the company's coverage, product portfolio, its market penetration.

MML Marine

IMS





Key Questions Addressed in this Report

What is the 10-year outlook for the global Marine Doors and Windows market?

What factors are driving Marine Doors and Windows market growth, globally and by



region?

Which technologies are poised for the fastest growth by market and region?

How do Marine Doors and Windows market opportunities vary by end market size?

How does Marine Doors and Windows break out type, application?



Contents

1 SCOPE OF THE REPORT

- 1.1 Market Introduction
- 1.2 Years Considered
- 1.3 Research Objectives
- 1.4 Market Research Methodology
- 1.5 Research Process and Data Source
- 1.6 Economic Indicators
- 1.7 Currency Considered
- 1.8 Market Estimation Caveats

2 EXECUTIVE SUMMARY

- 2.1 World Market Overview
 - 2.1.1 Global Marine Doors and Windows Annual Sales 2019-2030
- 2.1.2 World Current & Future Analysis for Marine Doors and Windows by Geographic Region, 2019, 2023 & 2030
- 2.1.3 World Current & Future Analysis for Marine Doors and Windows by Country/Region, 2019, 2023 & 2030
- 2.2 Marine Doors and Windows Segment by Type
 - 2.2.1 Doors
 - 2.2.2 Windows
- 2.3 Marine Doors and Windows Sales by Type
 - 2.3.1 Global Marine Doors and Windows Sales Market Share by Type (2019-2024)
- 2.3.2 Global Marine Doors and Windows Revenue and Market Share by Type (2019-2024)
- 2.3.3 Global Marine Doors and Windows Sale Price by Type (2019-2024)
- 2.4 Marine Doors and Windows Segment by Application
 - 2.4.1 Civil Ships
 - 2.4.2 Military Ships
- 2.5 Marine Doors and Windows Sales by Application
- 2.5.1 Global Marine Doors and Windows Sale Market Share by Application (2019-2024)
- 2.5.2 Global Marine Doors and Windows Revenue and Market Share by Application (2019-2024)
 - 2.5.3 Global Marine Doors and Windows Sale Price by Application (2019-2024)



3 GLOBAL MARINE DOORS AND WINDOWS BY COMPANY

- 3.1 Global Marine Doors and Windows Breakdown Data by Company
 - 3.1.1 Global Marine Doors and Windows Annual Sales by Company (2019-2024)
- 3.1.2 Global Marine Doors and Windows Sales Market Share by Company (2019-2024)
- 3.2 Global Marine Doors and Windows Annual Revenue by Company (2019-2024)
- 3.2.1 Global Marine Doors and Windows Revenue by Company (2019-2024)
- 3.2.2 Global Marine Doors and Windows Revenue Market Share by Company (2019-2024)
- 3.3 Global Marine Doors and Windows Sale Price by Company
- 3.4 Key Manufacturers Marine Doors and Windows Producing Area Distribution, Sales Area, Product Type
- 3.4.1 Key Manufacturers Marine Doors and Windows Product Location Distribution
- 3.4.2 Players Marine Doors and Windows Products Offered
- 3.5 Market Concentration Rate Analysis
 - 3.5.1 Competition Landscape Analysis
 - 3.5.2 Concentration Ratio (CR3, CR5 and CR10) & (2019-2024)
- 3.6 New Products and Potential Entrants
- 3.7 Mergers & Acquisitions, Expansion

4 WORLD HISTORIC REVIEW FOR MARINE DOORS AND WINDOWS BY GEOGRAPHIC REGION

- 4.1 World Historic Marine Doors and Windows Market Size by Geographic Region (2019-2024)
- 4.1.1 Global Marine Doors and Windows Annual Sales by Geographic Region (2019-2024)
- 4.1.2 Global Marine Doors and Windows Annual Revenue by Geographic Region (2019-2024)
- 4.2 World Historic Marine Doors and Windows Market Size by Country/Region (2019-2024)
 - 4.2.1 Global Marine Doors and Windows Annual Sales by Country/Region (2019-2024)
- 4.2.2 Global Marine Doors and Windows Annual Revenue by Country/Region (2019-2024)
- 4.3 Americas Marine Doors and Windows Sales Growth
- 4.4 APAC Marine Doors and Windows Sales Growth
- 4.5 Europe Marine Doors and Windows Sales Growth
- 4.6 Middle East & Africa Marine Doors and Windows Sales Growth



5 AMERICAS

- 5.1 Americas Marine Doors and Windows Sales by Country
 - 5.1.1 Americas Marine Doors and Windows Sales by Country (2019-2024)
 - 5.1.2 Americas Marine Doors and Windows Revenue by Country (2019-2024)
- 5.2 Americas Marine Doors and Windows Sales by Type
- 5.3 Americas Marine Doors and Windows Sales by Application
- 5.4 United States
- 5.5 Canada
- 5.6 Mexico
- 5.7 Brazil

6 APAC

- 6.1 APAC Marine Doors and Windows Sales by Region
 - 6.1.1 APAC Marine Doors and Windows Sales by Region (2019-2024)
 - 6.1.2 APAC Marine Doors and Windows Revenue by Region (2019-2024)
- 6.2 APAC Marine Doors and Windows Sales by Type
- 6.3 APAC Marine Doors and Windows Sales by Application
- 6.4 China
- 6.5 Japan
- 6.6 South Korea
- 6.7 Southeast Asia
- 6.8 India
- 6.9 Australia
- 6.10 China Taiwan

7 EUROPE

- 7.1 Europe Marine Doors and Windows by Country
 - 7.1.1 Europe Marine Doors and Windows Sales by Country (2019-2024)
 - 7.1.2 Europe Marine Doors and Windows Revenue by Country (2019-2024)
- 7.2 Europe Marine Doors and Windows Sales by Type
- 7.3 Europe Marine Doors and Windows Sales by Application
- 7.4 Germany
- 7.5 France
- 7.6 UK
- 7.7 Italy



7.8 Russia

8 MIDDLE EAST & AFRICA

- 8.1 Middle East & Africa Marine Doors and Windows by Country
 - 8.1.1 Middle East & Africa Marine Doors and Windows Sales by Country (2019-2024)
- 8.1.2 Middle East & Africa Marine Doors and Windows Revenue by Country (2019-2024)
- 8.2 Middle East & Africa Marine Doors and Windows Sales by Type
- 8.3 Middle East & Africa Marine Doors and Windows Sales by Application
- 8.4 Egypt
- 8.5 South Africa
- 8.6 Israel
- 8.7 Turkey
- 8.8 GCC Countries

9 MARKET DRIVERS, CHALLENGES AND TRENDS

- 9.1 Market Drivers & Growth Opportunities
- 9.2 Market Challenges & Risks
- 9.3 Industry Trends

10 MANUFACTURING COST STRUCTURE ANALYSIS

- 10.1 Raw Material and Suppliers
- 10.2 Manufacturing Cost Structure Analysis of Marine Doors and Windows
- 10.3 Manufacturing Process Analysis of Marine Doors and Windows
- 10.4 Industry Chain Structure of Marine Doors and Windows

11 MARKETING, DISTRIBUTORS AND CUSTOMER

- 11.1 Sales Channel
 - 11.1.1 Direct Channels
 - 11.1.2 Indirect Channels
- 11.2 Marine Doors and Windows Distributors
- 11.3 Marine Doors and Windows Customer

12 WORLD FORECAST REVIEW FOR MARINE DOORS AND WINDOWS BY GEOGRAPHIC REGION



- 12.1 Global Marine Doors and Windows Market Size Forecast by Region
 - 12.1.1 Global Marine Doors and Windows Forecast by Region (2025-2030)
- 12.1.2 Global Marine Doors and Windows Annual Revenue Forecast by Region (2025-2030)
- 12.2 Americas Forecast by Country
- 12.3 APAC Forecast by Region
- 12.4 Europe Forecast by Country
- 12.5 Middle East & Africa Forecast by Country
- 12.6 Global Marine Doors and Windows Forecast by Type
- 12.7 Global Marine Doors and Windows Forecast by Application

13 KEY PLAYERS ANALYSIS

- 13.1 MML Marine
 - 13.1.1 MML Marine Company Information
- 13.1.2 MML Marine Marine Doors and Windows Product Portfolios and Specifications
- 13.1.3 MML Marine Marine Doors and Windows Sales, Revenue, Price and Gross Margin (2019-2024)
 - 13.1.4 MML Marine Main Business Overview
 - 13.1.5 MML Marine Latest Developments
- 13.2 IMS
 - 13.2.1 IMS Company Information
 - 13.2.2 IMS Marine Doors and Windows Product Portfolios and Specifications
- 13.2.3 IMS Marine Doors and Windows Sales, Revenue, Price and Gross Margin (2019-2024)
 - 13.2.4 IMS Main Business Overview
 - 13.2.5 IMS Latest Developments
- 13.3 Deansteel
 - 13.3.1 Deansteel Company Information
 - 13.3.2 Deansteel Marine Doors and Windows Product Portfolios and Specifications
- 13.3.3 Deansteel Marine Doors and Windows Sales, Revenue, Price and Gross Margin (2019-2024)
 - 13.3.4 Deansteel Main Business Overview
 - 13.3.5 Deansteel Latest Developments
- 13.4 American Marine & Associates inc.
 - 13.4.1 American Marine & Associates inc. Company Information
- 13.4.2 American Marine & Associates inc. Marine Doors and Windows Product Portfolios and Specifications



- 13.4.3 American Marine & Associates inc. Marine Doors and Windows Sales,
- Revenue, Price and Gross Margin (2019-2024)
 - 13.4.4 American Marine & Associates inc. Main Business Overview
 - 13.4.5 American Marine & Associates inc. Latest Developments
- 13.5 Houdini
 - 13.5.1 Houdini Company Information
 - 13.5.2 Houdini Marine Doors and Windows Product Portfolios and Specifications
- 13.5.3 Houdini Marine Doors and Windows Sales, Revenue, Price and Gross Margin (2019-2024)
 - 13.5.4 Houdini Main Business Overview
 - 13.5.5 Houdini Latest Developments
- 13.6 Zhiyou Marine
 - 13.6.1 Zhiyou Marine Company Information
- 13.6.2 Zhiyou Marine Marine Doors and Windows Product Portfolios and Specifications
- 13.6.3 Zhiyou Marine Marine Doors and Windows Sales, Revenue, Price and Gross Margin (2019-2024)
 - 13.6.4 Zhiyou Marine Main Business Overview
 - 13.6.5 Zhiyou Marine Latest Developments
- 13.7 Trend Marine
 - 13.7.1 Trend Marine Company Information
- 13.7.2 Trend Marine Marine Doors and Windows Product Portfolios and Specifications
- 13.7.3 Trend Marine Marine Doors and Windows Sales, Revenue, Price and Gross Margin (2019-2024)
 - 13.7.4 Trend Marine Main Business Overview
 - 13.7.5 Trend Marine Latest Developments
- 13.8 AdvanTec Global Innovations
 - 13.8.1 AdvanTec Global Innovations Company Information
- 13.8.2 AdvanTec Global Innovations Marine Doors and Windows Product Portfolios and Specifications
- 13.8.3 AdvanTec Global Innovations Marine Doors and Windows Sales, Revenue, Price and Gross Margin (2019-2024)
 - 13.8.4 AdvanTec Global Innovations Main Business Overview
 - 13.8.5 AdvanTec Global Innovations Latest Developments
- 13.9 Diamond Sea Glaze
 - 13.9.1 Diamond Sea Glaze Company Information
- 13.9.2 Diamond Sea Glaze Marine Doors and Windows Product Portfolios and Specifications
 - 13.9.3 Diamond Sea Glaze Marine Doors and Windows Sales, Revenue, Price and



Gross Margin (2019-2024)

- 13.9.4 Diamond Sea Glaze Main Business Overview
- 13.9.5 Diamond Sea Glaze Latest Developments
- 13.10 Bagger?d
 - 13.10.1 Bagger?d Company Information
 - 13.10.2 Bagger?d Marine Doors and Windows Product Portfolios and Specifications
- 13.10.3 Bagger?d Marine Doors and Windows Sales, Revenue, Price and Gross

Margin (2019-2024)

- 13.10.4 Bagger?d Main Business Overview
- 13.10.5 Bagger?d Latest Developments
- **13.11 LUBMOR**
 - 13.11.1 LUBMOR Company Information
- 13.11.2 LUBMOR Marine Doors and Windows Product Portfolios and Specifications
- 13.11.3 LUBMOR Marine Doors and Windows Sales, Revenue, Price and Gross Margin (2019-2024)
 - 13.11.4 LUBMOR Main Business Overview
 - 13.11.5 LUBMOR Latest Developments
- 13.12 Bofor Marine Products
 - 13.12.1 Bofor Marine Products Company Information
- 13.12.2 Bofor Marine Products Marine Doors and Windows Product Portfolios and Specifications
- 13.12.3 Bofor Marine Products Marine Doors and Windows Sales, Revenue, Price and Gross Margin (2019-2024)
 - 13.12.4 Bofor Marine Products Main Business Overview
 - 13.12.5 Bofor Marine Products Latest Developments
- 13.13 Parmarine
 - 13.13.1 Parmarine Company Information
- 13.13.2 Parmarine Marine Doors and Windows Product Portfolios and Specifications
- 13.13.3 Parmarine Marine Doors and Windows Sales, Revenue, Price and Gross Margin (2019-2024)
 - 13.13.4 Parmarine Main Business Overview
 - 13.13.5 Parmarine Latest Developments
- 13.14 R&M Group
 - 13.14.1 R&M Group Company Information
 - 13.14.2 R&M Group Marine Doors and Windows Product Portfolios and Specifications
- 13.14.3 R&M Group Marine Doors and Windows Sales, Revenue, Price and Gross Margin (2019-2024)
 - 13.14.4 R&M Group Main Business Overview
 - 13.14.5 R&M Group Latest Developments



- 13.15 Ocean Group
 - 13.15.1 Ocean Group Company Information
- 13.15.2 Ocean Group Marine Doors and Windows Product Portfolios and Specifications
- 13.15.3 Ocean Group Marine Doors and Windows Sales, Revenue, Price and Gross Margin (2019-2024)
 - 13.15.4 Ocean Group Main Business Overview
 - 13.15.5 Ocean Group Latest Developments
- 13.16 Railway Specialties Corporation
 - 13.16.1 Railway Specialties Corporation Company Information
- 13.16.2 Railway Specialties Corporation Marine Doors and Windows Product

Portfolios and Specifications

- 13.16.3 Railway Specialties Corporation Marine Doors and Windows Sales, Revenue, Price and Gross Margin (2019-2024)
- 13.16.4 Railway Specialties Corporation Main Business Overview
- 13.16.5 Railway Specialties Corporation Latest Developments
- 13.17 Seaglaze
 - 13.17.1 Seaglaze Company Information
 - 13.17.2 Seaglaze Marine Doors and Windows Product Portfolios and Specifications
- 13.17.3 Seaglaze Marine Doors and Windows Sales, Revenue, Price and Gross Margin (2019-2024)
 - 13.17.4 Seaglaze Main Business Overview
 - 13.17.5 Seaglaze Latest Developments
- 13.18 ALFAB
 - 13.18.1 ALFAB Company Information
 - 13.18.2 ALFAB Marine Doors and Windows Product Portfolios and Specifications
- 13.18.3 ALFAB Marine Doors and Windows Sales, Revenue, Price and Gross Margin (2019-2024)
 - 13.18.4 ALFAB Main Business Overview
 - 13.18.5 ALFAB Latest Developments

14 RESEARCH FINDINGS AND CONCLUSION



List Of Tables

LIST OF TABLES

- Table 1. Marine Doors and Windows Annual Sales CAGR by Geographic Region (2019, 2023 & 2030) & (\$ millions)
- Table 2. Marine Doors and Windows Annual Sales CAGR by Country/Region (2019, 2023 & 2030) & (\$ millions)
- Table 3. Major Players of Doors
- Table 4. Major Players of Windows
- Table 5. Global Marine Doors and Windows Sales by Type (2019-2024) & (K Units)
- Table 6. Global Marine Doors and Windows Sales Market Share by Type (2019-2024)
- Table 7. Global Marine Doors and Windows Revenue by Type (2019-2024) & (\$ million)
- Table 8. Global Marine Doors and Windows Revenue Market Share by Type (2019-2024)
- Table 9. Global Marine Doors and Windows Sale Price by Type (2019-2024) & (US\$/Unit)
- Table 10. Global Marine Doors and Windows Sales by Application (2019-2024) & (K Units)
- Table 11. Global Marine Doors and Windows Sales Market Share by Application (2019-2024)
- Table 12. Global Marine Doors and Windows Revenue by Application (2019-2024)
- Table 13. Global Marine Doors and Windows Revenue Market Share by Application (2019-2024)
- Table 14. Global Marine Doors and Windows Sale Price by Application (2019-2024) & (US\$/Unit)
- Table 15. Global Marine Doors and Windows Sales by Company (2019-2024) & (K Units)
- Table 16. Global Marine Doors and Windows Sales Market Share by Company (2019-2024)
- Table 17. Global Marine Doors and Windows Revenue by Company (2019-2024) (\$ Millions)
- Table 18. Global Marine Doors and Windows Revenue Market Share by Company (2019-2024)
- Table 19. Global Marine Doors and Windows Sale Price by Company (2019-2024) & (US\$/Unit)
- Table 20. Key Manufacturers Marine Doors and Windows Producing Area Distribution and Sales Area
- Table 21. Players Marine Doors and Windows Products Offered



- Table 22. Marine Doors and Windows Concentration Ratio (CR3, CR5 and CR10) & (2019-2024)
- Table 23. New Products and Potential Entrants
- Table 24. Mergers & Acquisitions, Expansion
- Table 25. Global Marine Doors and Windows Sales by Geographic Region (2019-2024) & (K Units)
- Table 26. Global Marine Doors and Windows Sales Market Share Geographic Region (2019-2024)
- Table 27. Global Marine Doors and Windows Revenue by Geographic Region (2019-2024) & (\$ millions)
- Table 28. Global Marine Doors and Windows Revenue Market Share by Geographic Region (2019-2024)
- Table 29. Global Marine Doors and Windows Sales by Country/Region (2019-2024) & (K Units)
- Table 30. Global Marine Doors and Windows Sales Market Share by Country/Region (2019-2024)
- Table 31. Global Marine Doors and Windows Revenue by Country/Region (2019-2024) & (\$ millions)
- Table 32. Global Marine Doors and Windows Revenue Market Share by Country/Region (2019-2024)
- Table 33. Americas Marine Doors and Windows Sales by Country (2019-2024) & (K Units)
- Table 34. Americas Marine Doors and Windows Sales Market Share by Country (2019-2024)
- Table 35. Americas Marine Doors and Windows Revenue by Country (2019-2024) & (\$ Millions)
- Table 36. Americas Marine Doors and Windows Revenue Market Share by Country (2019-2024)
- Table 37. Americas Marine Doors and Windows Sales by Type (2019-2024) & (K Units)
- Table 38. Americas Marine Doors and Windows Sales by Application (2019-2024) & (K Units)
- Table 39. APAC Marine Doors and Windows Sales by Region (2019-2024) & (K Units)
- Table 40. APAC Marine Doors and Windows Sales Market Share by Region (2019-2024)
- Table 41. APAC Marine Doors and Windows Revenue by Region (2019-2024) & (\$ Millions)
- Table 42. APAC Marine Doors and Windows Revenue Market Share by Region (2019-2024)
- Table 43. APAC Marine Doors and Windows Sales by Type (2019-2024) & (K Units)



- Table 44. APAC Marine Doors and Windows Sales by Application (2019-2024) & (K Units)
- Table 45. Europe Marine Doors and Windows Sales by Country (2019-2024) & (K Units)
- Table 46. Europe Marine Doors and Windows Sales Market Share by Country (2019-2024)
- Table 47. Europe Marine Doors and Windows Revenue by Country (2019-2024) & (\$ Millions)
- Table 48. Europe Marine Doors and Windows Revenue Market Share by Country (2019-2024)
- Table 49. Europe Marine Doors and Windows Sales by Type (2019-2024) & (K Units)
- Table 50. Europe Marine Doors and Windows Sales by Application (2019-2024) & (K Units)
- Table 51. Middle East & Africa Marine Doors and Windows Sales by Country (2019-2024) & (K Units)
- Table 52. Middle East & Africa Marine Doors and Windows Sales Market Share by Country (2019-2024)
- Table 53. Middle East & Africa Marine Doors and Windows Revenue by Country (2019-2024) & (\$ Millions)
- Table 54. Middle East & Africa Marine Doors and Windows Revenue Market Share by Country (2019-2024)
- Table 55. Middle East & Africa Marine Doors and Windows Sales by Type (2019-2024) & (K Units)
- Table 56. Middle East & Africa Marine Doors and Windows Sales by Application (2019-2024) & (K Units)
- Table 57. Key Market Drivers & Growth Opportunities of Marine Doors and Windows
- Table 58. Key Market Challenges & Risks of Marine Doors and Windows
- Table 59. Key Industry Trends of Marine Doors and Windows
- Table 60. Marine Doors and Windows Raw Material
- Table 61. Key Suppliers of Raw Materials
- Table 62. Marine Doors and Windows Distributors List
- Table 63. Marine Doors and Windows Customer List
- Table 64. Global Marine Doors and Windows Sales Forecast by Region (2025-2030) & (K Units)
- Table 65. Global Marine Doors and Windows Revenue Forecast by Region (2025-2030) & (\$ millions)
- Table 66. Americas Marine Doors and Windows Sales Forecast by Country (2025-2030) & (K Units)
- Table 67. Americas Marine Doors and Windows Revenue Forecast by Country (2025-2030) & (\$ millions)



Table 68. APAC Marine Doors and Windows Sales Forecast by Region (2025-2030) & (K Units)

Table 69. APAC Marine Doors and Windows Revenue Forecast by Region (2025-2030) & (\$ millions)

Table 70. Europe Marine Doors and Windows Sales Forecast by Country (2025-2030) & (K Units)

Table 71. Europe Marine Doors and Windows Revenue Forecast by Country (2025-2030) & (\$ millions)

Table 72. Middle East & Africa Marine Doors and Windows Sales Forecast by Country (2025-2030) & (K Units)

Table 73. Middle East & Africa Marine Doors and Windows Revenue Forecast by Country (2025-2030) & (\$ millions)

Table 74. Global Marine Doors and Windows Sales Forecast by Type (2025-2030) & (K Units)

Table 75. Global Marine Doors and Windows Revenue Forecast by Type (2025-2030) & (\$ Millions)

Table 76. Global Marine Doors and Windows Sales Forecast by Application (2025-2030) & (K Units)

Table 77. Global Marine Doors and Windows Revenue Forecast by Application (2025-2030) & (\$ Millions)

Table 78. MML Marine Basic Information, Marine Doors and Windows Manufacturing Base, Sales Area and Its Competitors

Table 79. MML Marine Marine Doors and Windows Product Portfolios and Specifications

Table 80. MML Marine Marine Doors and Windows Sales (K Units), Revenue (\$ Million), Price (US\$/Unit) and Gross Margin (2019-2024)

Table 81. MML Marine Main Business

Table 82. MML Marine Latest Developments

Table 83. IMS Basic Information, Marine Doors and Windows Manufacturing Base,

Sales Area and Its Competitors

Table 84. IMS Marine Doors and Windows Product Portfolios and Specifications

Table 85. IMS Marine Doors and Windows Sales (K Units), Revenue (\$ Million), Price (US\$/Unit) and Gross Margin (2019-2024)

Table 86. IMS Main Business

Table 87. IMS Latest Developments

Table 88. Deansteel Basic Information, Marine Doors and Windows Manufacturing

Base, Sales Area and Its Competitors

Table 89. Deansteel Marine Doors and Windows Product Portfolios and Specifications

Table 90. Deansteel Marine Doors and Windows Sales (K Units), Revenue (\$ Million),



Price (US\$/Unit) and Gross Margin (2019-2024)

Table 91. Deansteel Main Business

Table 92. Deansteel Latest Developments

Table 93. American Marine & Associates inc. Basic Information, Marine Doors and

Windows Manufacturing Base, Sales Area and Its Competitors

Table 94. American Marine & Associates inc. Marine Doors and Windows Product Portfolios and Specifications

Table 95. American Marine & Associates inc. Marine Doors and Windows Sales (K

Units), Revenue (\$ Million), Price (US\$/Unit) and Gross Margin (2019-2024)

Table 96. American Marine & Associates inc. Main Business

Table 97. American Marine & Associates inc. Latest Developments

Table 98. Houdini Basic Information, Marine Doors and Windows Manufacturing Base,

Sales Area and Its Competitors

Table 99. Houdini Marine Doors and Windows Product Portfolios and Specifications

Table 100. Houdini Marine Doors and Windows Sales (K Units), Revenue (\$ Million),

Price (US\$/Unit) and Gross Margin (2019-2024)

Table 101. Houdini Main Business

Table 102. Houdini Latest Developments

Table 103. Zhiyou Marine Basic Information, Marine Doors and Windows Manufacturing

Base, Sales Area and Its Competitors

Table 104. Zhiyou Marine Marine Doors and Windows Product Portfolios and Specifications

Table 105. Zhiyou Marine Marine Doors and Windows Sales (K Units), Revenue (\$

Million), Price (US\$/Unit) and Gross Margin (2019-2024)

Table 106. Zhiyou Marine Main Business

Table 107. Zhiyou Marine Latest Developments

Table 108. Trend Marine Basic Information, Marine Doors and Windows Manufacturing

Base, Sales Area and Its Competitors

Table 109. Trend Marine Marine Doors and Windows Product Portfolios and

Specifications

Table 110. Trend Marine Marine Doors and Windows Sales (K Units), Revenue (\$

Million), Price (US\$/Unit) and Gross Margin (2019-2024)

Table 111. Trend Marine Main Business

Table 112. Trend Marine Latest Developments

Table 113. AdvanTec Global Innovations Basic Information, Marine Doors and Windows

Manufacturing Base, Sales Area and Its Competitors

Table 114. AdvanTec Global Innovations Marine Doors and Windows Product Portfolios and Specifications

Table 115. AdvanTec Global Innovations Marine Doors and Windows Sales (K Units),



Revenue (\$ Million), Price (US\$/Unit) and Gross Margin (2019-2024)

Table 116. AdvanTec Global Innovations Main Business

Table 117. AdvanTec Global Innovations Latest Developments

Table 118. Diamond Sea Glaze Basic Information, Marine Doors and Windows

Manufacturing Base, Sales Area and Its Competitors

Table 119. Diamond Sea Glaze Marine Doors and Windows Product Portfolios and Specifications

Table 120. Diamond Sea Glaze Marine Doors and Windows Sales (K Units), Revenue

(\$ Million), Price (US\$/Unit) and Gross Margin (2019-2024)

Table 121. Diamond Sea Glaze Main Business

Table 122. Diamond Sea Glaze Latest Developments

Table 123. Bagger?d Basic Information, Marine Doors and Windows Manufacturing

Base, Sales Area and Its Competitors

Table 124. Bagger?d Marine Doors and Windows Product Portfolios and Specifications

Table 125. Bagger?d Marine Doors and Windows Sales (K Units), Revenue (\$ Million),

Price (US\$/Unit) and Gross Margin (2019-2024)

Table 126. Bagger?d Main Business

Table 127. Bagger?d Latest Developments

Table 128. LUBMOR Basic Information, Marine Doors and Windows Manufacturing

Base, Sales Area and Its Competitors

Table 129. LUBMOR Marine Doors and Windows Product Portfolios and Specifications

Table 130. LUBMOR Marine Doors and Windows Sales (K Units), Revenue (\$ Million),

Price (US\$/Unit) and Gross Margin (2019-2024)

Table 131. LUBMOR Main Business

Table 132. LUBMOR Latest Developments

Table 133. Bofor Marine Products Basic Information, Marine Doors and Windows

Manufacturing Base, Sales Area and Its Competitors

Table 134. Bofor Marine Products Marine Doors and Windows Product Portfolios and Specifications

Table 135. Bofor Marine Products Marine Doors and Windows Sales (K Units),

Revenue (\$ Million), Price (US\$/Unit) and Gross Margin (2019-2024)

Table 136. Bofor Marine Products Main Business

Table 137. Bofor Marine Products Latest Developments

Table 138. Parmarine Basic Information, Marine Doors and Windows Manufacturing

Base, Sales Area and Its Competitors

Table 139. Parmarine Marine Doors and Windows Product Portfolios and Specifications

Table 140. Parmarine Marine Doors and Windows Sales (K Units), Revenue (\$ Million),

Price (US\$/Unit) and Gross Margin (2019-2024)

Table 141. Parmarine Main Business



Table 142. Parmarine Latest Developments

Table 143. R&M Group Basic Information, Marine Doors and Windows Manufacturing

Base, Sales Area and Its Competitors

Table 144. R&M Group Marine Doors and Windows Product Portfolios and Specifications

Table 145. R&M Group Marine Doors and Windows Sales (K Units), Revenue (\$

Million), Price (US\$/Unit) and Gross Margin (2019-2024)

Table 146. R&M Group Main Business

Table 147. R&M Group Latest Developments

Table 148. Ocean Group Basic Information, Marine Doors and Windows Manufacturing

Base, Sales Area and Its Competitors

Table 149. Ocean Group Marine Doors and Windows Product Portfolios and

Specifications

Table 150. Ocean Group Marine Doors and Windows Sales (K Units), Revenue (\$

Million), Price (US\$/Unit) and Gross Margin (2019-2024)

Table 151. Ocean Group Main Business

Table 152. Ocean Group Latest Developments

Table 153. Railway Specialties Corporation Basic Information, Marine Doors and

Windows Manufacturing Base, Sales Area and Its Competitors

Table 154. Railway Specialties Corporation Marine Doors and Windows Product

Portfolios and Specifications

Table 155. Railway Specialties Corporation Marine Doors and Windows Sales (K Units),

Revenue (\$ Million), Price (US\$/Unit) and Gross Margin (2019-2024)

Table 156. Railway Specialties Corporation Main Business

Table 157. Railway Specialties Corporation Latest Developments

Table 158. Seaglaze Basic Information, Marine Doors and Windows Manufacturing

Base, Sales Area and Its Competitors

Table 159. Seaglaze Marine Doors and Windows Product Portfolios and Specifications

Table 160. Seaglaze Marine Doors and Windows Sales (K Units), Revenue (\$ Million),

Price (US\$/Unit) and Gross Margin (2019-2024)

Table 161. Seaglaze Main Business

Table 162. Seaglaze Latest Developments

Table 163. ALFAB Basic Information, Marine Doors and Windows Manufacturing Base,

Sales Area and Its Competitors

Table 164. ALFAB Marine Doors and Windows Product Portfolios and Specifications

Table 165. ALFAB Marine Doors and Windows Sales (K Units), Revenue (\$ Million),

Price (US\$/Unit) and Gross Margin (2019-2024)

Table 166. ALFAB Main Business

Table 167. ALFAB Latest Developments







List Of Figures

LIST OF FIGURES

- Figure 1. Picture of Marine Doors and Windows
- Figure 2. Marine Doors and Windows Report Years Considered
- Figure 3. Research Objectives
- Figure 4. Research Methodology
- Figure 5. Research Process and Data Source
- Figure 6. Global Marine Doors and Windows Sales Growth Rate 2019-2030 (K Units)
- Figure 7. Global Marine Doors and Windows Revenue Growth Rate 2019-2030 (\$ Millions)
- Figure 8. Marine Doors and Windows Sales by Region (2019, 2023 & 2030) & (\$ Millions)
- Figure 9. Product Picture of Doors
- Figure 10. Product Picture of Windows
- Figure 11. Global Marine Doors and Windows Sales Market Share by Type in 2023
- Figure 12. Global Marine Doors and Windows Revenue Market Share by Type (2019-2024)
- Figure 13. Marine Doors and Windows Consumed in Civil Ships
- Figure 14. Global Marine Doors and Windows Market: Civil Ships (2019-2024) & (K Units)
- Figure 15. Marine Doors and Windows Consumed in Military Ships
- Figure 16. Global Marine Doors and Windows Market: Military Ships (2019-2024) & (K Units)
- Figure 17. Global Marine Doors and Windows Sales Market Share by Application (2023)
- Figure 18. Global Marine Doors and Windows Revenue Market Share by Application in 2023
- Figure 19. Marine Doors and Windows Sales Market by Company in 2023 (K Units)
- Figure 20. Global Marine Doors and Windows Sales Market Share by Company in 2023
- Figure 21. Marine Doors and Windows Revenue Market by Company in 2023 (\$ Million)
- Figure 22. Global Marine Doors and Windows Revenue Market Share by Company in 2023
- Figure 23. Global Marine Doors and Windows Sales Market Share by Geographic Region (2019-2024)
- Figure 24. Global Marine Doors and Windows Revenue Market Share by Geographic Region in 2023
- Figure 25. Americas Marine Doors and Windows Sales 2019-2024 (K Units)
- Figure 26. Americas Marine Doors and Windows Revenue 2019-2024 (\$ Millions)



- Figure 27. APAC Marine Doors and Windows Sales 2019-2024 (K Units)
- Figure 28. APAC Marine Doors and Windows Revenue 2019-2024 (\$ Millions)
- Figure 29. Europe Marine Doors and Windows Sales 2019-2024 (K Units)
- Figure 30. Europe Marine Doors and Windows Revenue 2019-2024 (\$ Millions)
- Figure 31. Middle East & Africa Marine Doors and Windows Sales 2019-2024 (K Units)
- Figure 32. Middle East & Africa Marine Doors and Windows Revenue 2019-2024 (\$ Millions)
- Figure 33. Americas Marine Doors and Windows Sales Market Share by Country in 2023
- Figure 34. Americas Marine Doors and Windows Revenue Market Share by Country in 2023
- Figure 35. Americas Marine Doors and Windows Sales Market Share by Type (2019-2024)
- Figure 36. Americas Marine Doors and Windows Sales Market Share by Application (2019-2024)
- Figure 37. United States Marine Doors and Windows Revenue Growth 2019-2024 (\$ Millions)
- Figure 38. Canada Marine Doors and Windows Revenue Growth 2019-2024 (\$ Millions)
- Figure 39. Mexico Marine Doors and Windows Revenue Growth 2019-2024 (\$ Millions)
- Figure 40. Brazil Marine Doors and Windows Revenue Growth 2019-2024 (\$ Millions)
- Figure 41. APAC Marine Doors and Windows Sales Market Share by Region in 2023
- Figure 42. APAC Marine Doors and Windows Revenue Market Share by Regions in 2023
- Figure 43. APAC Marine Doors and Windows Sales Market Share by Type (2019-2024)
- Figure 44. APAC Marine Doors and Windows Sales Market Share by Application (2019-2024)
- Figure 45. China Marine Doors and Windows Revenue Growth 2019-2024 (\$ Millions)
- Figure 46. Japan Marine Doors and Windows Revenue Growth 2019-2024 (\$ Millions)
- Figure 47. South Korea Marine Doors and Windows Revenue Growth 2019-2024 (\$ Millions)
- Figure 48. Southeast Asia Marine Doors and Windows Revenue Growth 2019-2024 (\$ Millions)
- Figure 49. India Marine Doors and Windows Revenue Growth 2019-2024 (\$ Millions)
- Figure 50. Australia Marine Doors and Windows Revenue Growth 2019-2024 (\$ Millions)
- Figure 51. China Taiwan Marine Doors and Windows Revenue Growth 2019-2024 (\$ Millions)
- Figure 52. Europe Marine Doors and Windows Sales Market Share by Country in 2023
- Figure 53. Europe Marine Doors and Windows Revenue Market Share by Country in



2023

- Figure 54. Europe Marine Doors and Windows Sales Market Share by Type (2019-2024)
- Figure 55. Europe Marine Doors and Windows Sales Market Share by Application (2019-2024)
- Figure 56. Germany Marine Doors and Windows Revenue Growth 2019-2024 (\$ Millions)
- Figure 57. France Marine Doors and Windows Revenue Growth 2019-2024 (\$ Millions)
- Figure 58. UK Marine Doors and Windows Revenue Growth 2019-2024 (\$ Millions)
- Figure 59. Italy Marine Doors and Windows Revenue Growth 2019-2024 (\$ Millions)
- Figure 60. Russia Marine Doors and Windows Revenue Growth 2019-2024 (\$ Millions)
- Figure 61. Middle East & Africa Marine Doors and Windows Sales Market Share by Country in 2023
- Figure 62. Middle East & Africa Marine Doors and Windows Revenue Market Share by Country in 2023
- Figure 63. Middle East & Africa Marine Doors and Windows Sales Market Share by Type (2019-2024)
- Figure 64. Middle East & Africa Marine Doors and Windows Sales Market Share by Application (2019-2024)
- Figure 65. Egypt Marine Doors and Windows Revenue Growth 2019-2024 (\$ Millions)
- Figure 66. South Africa Marine Doors and Windows Revenue Growth 2019-2024 (\$ Millions)
- Figure 67. Israel Marine Doors and Windows Revenue Growth 2019-2024 (\$ Millions)
- Figure 68. Turkey Marine Doors and Windows Revenue Growth 2019-2024 (\$ Millions)
- Figure 69. GCC Country Marine Doors and Windows Revenue Growth 2019-2024 (\$ Millions)
- Figure 70. Manufacturing Cost Structure Analysis of Marine Doors and Windows in 2023
- Figure 71. Manufacturing Process Analysis of Marine Doors and Windows
- Figure 72. Industry Chain Structure of Marine Doors and Windows
- Figure 73. Channels of Distribution
- Figure 74. Global Marine Doors and Windows Sales Market Forecast by Region (2025-2030)
- Figure 75. Global Marine Doors and Windows Revenue Market Share Forecast by Region (2025-2030)
- Figure 76. Global Marine Doors and Windows Sales Market Share Forecast by Type (2025-2030)
- Figure 77. Global Marine Doors and Windows Revenue Market Share Forecast by Type (2025-2030)



Figure 78. Global Marine Doors and Windows Sales Market Share Forecast by Application (2025-2030)

Figure 79. Global Marine Doors and Windows Revenue Market Share Forecast by Application (2025-2030)



I would like to order

Product name: Global Marine Doors and Windows Market Growth 2024-2030

Product link: https://marketpublishers.com/r/G2C8FAC79526EN.html

Price: US\$ 3,660.00 (Single User License / Electronic Delivery)

If you want to order Corporate License or Hard Copy, please, contact our Customer

Service:

info@marketpublishers.com

Payment

First name: Last name:

To pay by Credit Card (Visa, MasterCard, American Express, PayPal), please, click button on product page https://marketpublishers.com/r/G2C8FAC79526EN.html

To pay by Wire Transfer, please, fill in your contact details in the form below:

Email:	
Company:	
Address:	
City:	
Zip code:	
Country:	
Tel:	
Fax:	
Your message:	
	**All fields are required
	Custumer signature

& Conditions at https://marketpublishers.com/docs/terms.html

and fax the completed form to +44 20 7900 3970

To place an order via fax simply print this form, fill in the information below

Please, note that by ordering from marketpublishers.com you are agreeing to our Terms