

# Global Magnesium Silico Fluoride Market Growth 2024-2030

https://marketpublishers.com/r/G3FB7D814525EN.html

Date: June 2024

Pages: 112

Price: US\$ 3,660.00 (Single User License)

ID: G3FB7D814525EN

#### **Abstracts**

The report requires updating with new data and is sent in 48 hours after order is placed.

According to our LPI (LP Information) latest study, the global Magnesium Silico Fluoride market size was valued at US\$ million in 2023. With growing demand in downstream market, the Magnesium Silico Fluoride is forecast to a readjusted size of US\$ million by 2030 with a CAGR of % during review period.

The research report highlights the growth potential of the global Magnesium Silico Fluoride market. Magnesium Silico Fluoride are expected to show stable growth in the future market. However, product differentiation, reducing costs, and supply chain optimization remain crucial for the widespread adoption of Magnesium Silico Fluoride. Market players need to invest in research and development, forge strategic partnerships, and align their offerings with evolving consumer preferences to capitalize on the immense opportunities presented by the Magnesium Silico Fluoride market.

#### Key Features:

The report on Magnesium Silico Fluoride market reflects various aspects and provide valuable insights into the industry.

Market Size and Growth: The research report provide an overview of the current size and growth of the Magnesium Silico Fluoride market. It may include historical data, market segmentation by Type (e.g., Purity 95%, Purity 99% & Above), and regional breakdowns.

Market Drivers and Challenges: The report can identify and analyse the factors driving



the growth of the Magnesium Silico Fluoride market, such as government regulations, environmental concerns, technological advancements, and changing consumer preferences. It can also highlight the challenges faced by the industry, including infrastructure limitations, range anxiety, and high upfront costs.

Competitive Landscape: The research report provides analysis of the competitive landscape within the Magnesium Silico Fluoride market. It includes profiles of key players, their market share, strategies, and product offerings. The report can also highlight emerging players and their potential impact on the market.

Technological Developments: The research report can delve into the latest technological developments in the Magnesium Silico Fluoride industry. This include advancements in Magnesium Silico Fluoride technology, Magnesium Silico Fluoride new entrants, Magnesium Silico Fluoride new investment, and other innovations that are shaping the future of Magnesium Silico Fluoride.

Downstream Procumbent Preference: The report can shed light on customer procumbent behaviour and adoption trends in the Magnesium Silico Fluoride market. It includes factors influencing customer ' purchasing decisions, preferences for Magnesium Silico Fluoride product.

Government Policies and Incentives: The research report analyse the impact of government policies and incentives on the Magnesium Silico Fluoride market. This may include an assessment of regulatory frameworks, subsidies, tax incentives, and other measures aimed at promoting Magnesium Silico Fluoride market. The report also evaluates the effectiveness of these policies in driving market growth.

Environmental Impact and Sustainability: The research report assess the environmental impact and sustainability aspects of the Magnesium Silico Fluoride market.

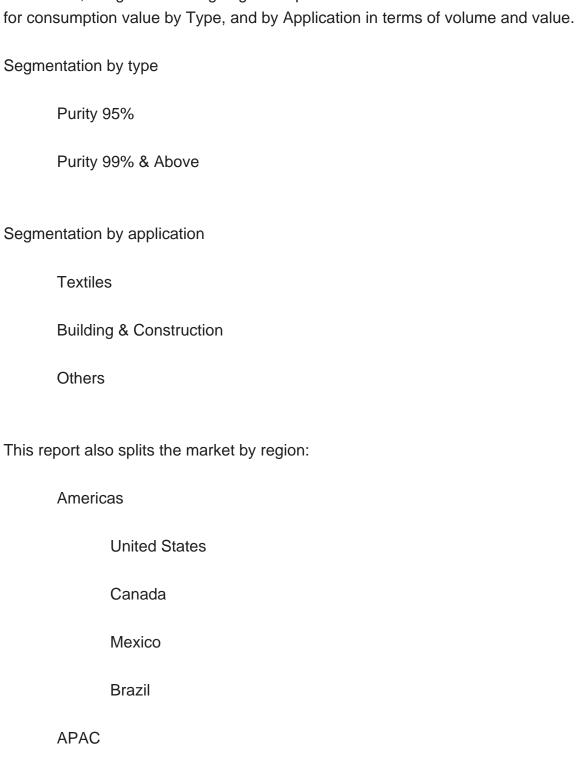
Market Forecasts and Future Outlook: Based on the analysis conducted, the research report provide market forecasts and outlook for the Magnesium Silico Fluoride industry. This includes projections of market size, growth rates, regional trends, and predictions on technological advancements and policy developments.

Recommendations and Opportunities: The report conclude with recommendations for industry stakeholders, policymakers, and investors. It highlights potential opportunities for market players to capitalize on emerging trends, overcome challenges, and contribute to the growth and development of the Magnesium Silico Fluoride market.



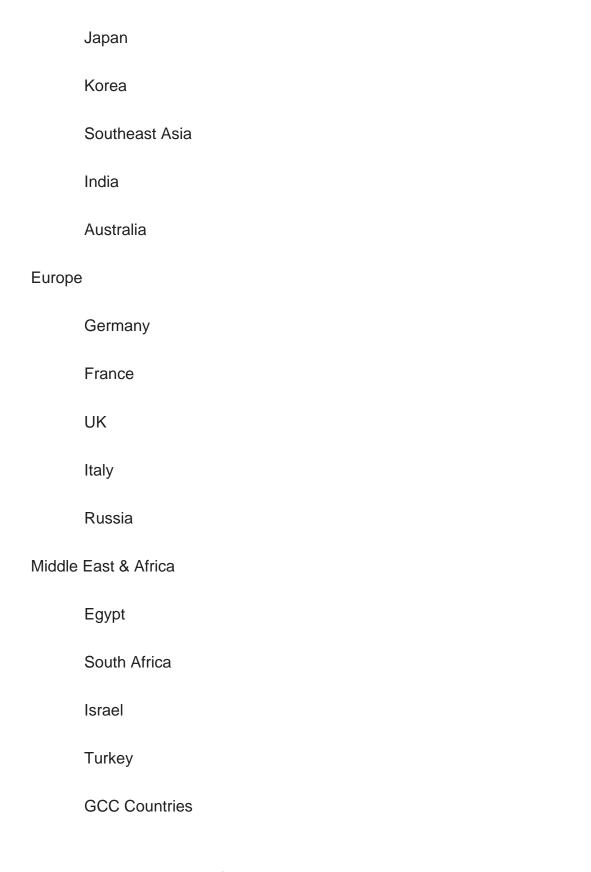
#### Market Segmentation:

Magnesium Silico Fluoride market is split by Type and by Application. For the period 2019-2030, the growth among segments provides accurate calculations and forecasts for consumption value by Type, and by Application in terms of volume and value.



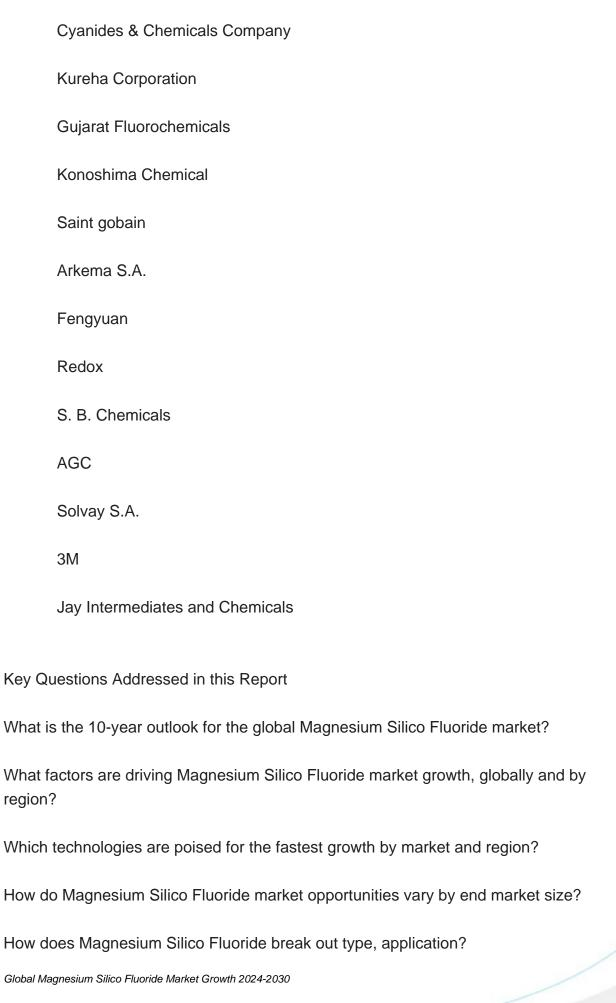
China





The below companies that are profiled have been selected based on inputs gathered from primary experts and analyzing the company's coverage, product portfolio, its market penetration.







#### **Contents**

#### 1 SCOPE OF THE REPORT

- 1.1 Market Introduction
- 1.2 Years Considered
- 1.3 Research Objectives
- 1.4 Market Research Methodology
- 1.5 Research Process and Data Source
- 1.6 Economic Indicators
- 1.7 Currency Considered
- 1.8 Market Estimation Caveats

#### **2 EXECUTIVE SUMMARY**

- 2.1 World Market Overview
  - 2.1.1 Global Magnesium Silico Fluoride Annual Sales 2019-2030
- 2.1.2 World Current & Future Analysis for Magnesium Silico Fluoride by Geographic Region, 2019, 2023 & 2030
- 2.1.3 World Current & Future Analysis for Magnesium Silico Fluoride by Country/Region, 2019, 2023 & 2030
- 2.2 Magnesium Silico Fluoride Segment by Type
  - 2.2.1 Purity 95%
  - 2.2.2 Purity 99% & Above
- 2.3 Magnesium Silico Fluoride Sales by Type
  - 2.3.1 Global Magnesium Silico Fluoride Sales Market Share by Type (2019-2024)
- 2.3.2 Global Magnesium Silico Fluoride Revenue and Market Share by Type (2019-2024)
- 2.3.3 Global Magnesium Silico Fluoride Sale Price by Type (2019-2024)
- 2.4 Magnesium Silico Fluoride Segment by Application
  - 2.4.1 Textiles
  - 2.4.2 Building & Construction
  - 2.4.3 Others
- 2.5 Magnesium Silico Fluoride Sales by Application
  - 2.5.1 Global Magnesium Silico Fluoride Sale Market Share by Application (2019-2024)
- 2.5.2 Global Magnesium Silico Fluoride Revenue and Market Share by Application (2019-2024)
  - 2.5.3 Global Magnesium Silico Fluoride Sale Price by Application (2019-2024)



#### 3 GLOBAL MAGNESIUM SILICO FLUORIDE BY COMPANY

- 3.1 Global Magnesium Silico Fluoride Breakdown Data by Company
  - 3.1.1 Global Magnesium Silico Fluoride Annual Sales by Company (2019-2024)
  - 3.1.2 Global Magnesium Silico Fluoride Sales Market Share by Company (2019-2024)
- 3.2 Global Magnesium Silico Fluoride Annual Revenue by Company (2019-2024)
  - 3.2.1 Global Magnesium Silico Fluoride Revenue by Company (2019-2024)
- 3.2.2 Global Magnesium Silico Fluoride Revenue Market Share by Company (2019-2024)
- 3.3 Global Magnesium Silico Fluoride Sale Price by Company
- 3.4 Key Manufacturers Magnesium Silico Fluoride Producing Area Distribution, Sales Area, Product Type
  - 3.4.1 Key Manufacturers Magnesium Silico Fluoride Product Location Distribution
  - 3.4.2 Players Magnesium Silico Fluoride Products Offered
- 3.5 Market Concentration Rate Analysis
  - 3.5.1 Competition Landscape Analysis
  - 3.5.2 Concentration Ratio (CR3, CR5 and CR10) & (2019-2024)
- 3.6 New Products and Potential Entrants
- 3.7 Mergers & Acquisitions, Expansion

# 4 WORLD HISTORIC REVIEW FOR MAGNESIUM SILICO FLUORIDE BY GEOGRAPHIC REGION

- 4.1 World Historic Magnesium Silico Fluoride Market Size by Geographic Region (2019-2024)
- 4.1.1 Global Magnesium Silico Fluoride Annual Sales by Geographic Region (2019-2024)
- 4.1.2 Global Magnesium Silico Fluoride Annual Revenue by Geographic Region (2019-2024)
- 4.2 World Historic Magnesium Silico Fluoride Market Size by Country/Region (2019-2024)
  - 4.2.1 Global Magnesium Silico Fluoride Annual Sales by Country/Region (2019-2024)
- 4.2.2 Global Magnesium Silico Fluoride Annual Revenue by Country/Region (2019-2024)
- 4.3 Americas Magnesium Silico Fluoride Sales Growth
- 4.4 APAC Magnesium Silico Fluoride Sales Growth
- 4.5 Europe Magnesium Silico Fluoride Sales Growth
- 4.6 Middle East & Africa Magnesium Silico Fluoride Sales Growth



#### **5 AMERICAS**

- 5.1 Americas Magnesium Silico Fluoride Sales by Country
  - 5.1.1 Americas Magnesium Silico Fluoride Sales by Country (2019-2024)
  - 5.1.2 Americas Magnesium Silico Fluoride Revenue by Country (2019-2024)
- 5.2 Americas Magnesium Silico Fluoride Sales by Type
- 5.3 Americas Magnesium Silico Fluoride Sales by Application
- 5.4 United States
- 5.5 Canada
- 5.6 Mexico
- 5.7 Brazil

#### 6 APAC

- 6.1 APAC Magnesium Silico Fluoride Sales by Region
  - 6.1.1 APAC Magnesium Silico Fluoride Sales by Region (2019-2024)
  - 6.1.2 APAC Magnesium Silico Fluoride Revenue by Region (2019-2024)
- 6.2 APAC Magnesium Silico Fluoride Sales by Type
- 6.3 APAC Magnesium Silico Fluoride Sales by Application
- 6.4 China
- 6.5 Japan
- 6.6 South Korea
- 6.7 Southeast Asia
- 6.8 India
- 6.9 Australia
- 6.10 China Taiwan

#### **7 EUROPE**

- 7.1 Europe Magnesium Silico Fluoride by Country
- 7.1.1 Europe Magnesium Silico Fluoride Sales by Country (2019-2024)
- 7.1.2 Europe Magnesium Silico Fluoride Revenue by Country (2019-2024)
- 7.2 Europe Magnesium Silico Fluoride Sales by Type
- 7.3 Europe Magnesium Silico Fluoride Sales by Application
- 7.4 Germany
- 7.5 France
- 7.6 UK
- 7.7 Italy
- 7.8 Russia



#### **8 MIDDLE EAST & AFRICA**

- 8.1 Middle East & Africa Magnesium Silico Fluoride by Country
  - 8.1.1 Middle East & Africa Magnesium Silico Fluoride Sales by Country (2019-2024)
- 8.1.2 Middle East & Africa Magnesium Silico Fluoride Revenue by Country (2019-2024)
- 8.2 Middle East & Africa Magnesium Silico Fluoride Sales by Type
- 8.3 Middle East & Africa Magnesium Silico Fluoride Sales by Application
- 8.4 Egypt
- 8.5 South Africa
- 8.6 Israel
- 8.7 Turkey
- 8.8 GCC Countries

#### 9 MARKET DRIVERS, CHALLENGES AND TRENDS

- 9.1 Market Drivers & Growth Opportunities
- 9.2 Market Challenges & Risks
- 9.3 Industry Trends

#### 10 MANUFACTURING COST STRUCTURE ANALYSIS

- 10.1 Raw Material and Suppliers
- 10.2 Manufacturing Cost Structure Analysis of Magnesium Silico Fluoride
- 10.3 Manufacturing Process Analysis of Magnesium Silico Fluoride
- 10.4 Industry Chain Structure of Magnesium Silico Fluoride

#### 11 MARKETING, DISTRIBUTORS AND CUSTOMER

- 11.1 Sales Channel
  - 11.1.1 Direct Channels
  - 11.1.2 Indirect Channels
- 11.2 Magnesium Silico Fluoride Distributors
- 11.3 Magnesium Silico Fluoride Customer

## 12 WORLD FORECAST REVIEW FOR MAGNESIUM SILICO FLUORIDE BY GEOGRAPHIC REGION



- 12.1 Global Magnesium Silico Fluoride Market Size Forecast by Region
  - 12.1.1 Global Magnesium Silico Fluoride Forecast by Region (2025-2030)
- 12.1.2 Global Magnesium Silico Fluoride Annual Revenue Forecast by Region (2025-2030)
- 12.2 Americas Forecast by Country
- 12.3 APAC Forecast by Region
- 12.4 Europe Forecast by Country
- 12.5 Middle East & Africa Forecast by Country
- 12.6 Global Magnesium Silico Fluoride Forecast by Type
- 12.7 Global Magnesium Silico Fluoride Forecast by Application

#### 13 KEY PLAYERS ANALYSIS

- 13.1 Cyanides & Chemicals Company
  - 13.1.1 Cyanides & Chemicals Company Company Information
- 13.1.2 Cyanides & Chemicals Company Magnesium Silico Fluoride Product Portfolios and Specifications
- 13.1.3 Cyanides & Chemicals Company Magnesium Silico Fluoride Sales, Revenue, Price and Gross Margin (2019-2024)
- 13.1.4 Cyanides & Chemicals Company Main Business Overview
- 13.1.5 Cyanides & Chemicals Company Latest Developments
- 13.2 Kureha Corporation
  - 13.2.1 Kureha Corporation Company Information
- 13.2.2 Kureha Corporation Magnesium Silico Fluoride Product Portfolios and Specifications
- 13.2.3 Kureha Corporation Magnesium Silico Fluoride Sales, Revenue, Price and Gross Margin (2019-2024)
- 13.2.4 Kureha Corporation Main Business Overview
- 13.2.5 Kureha Corporation Latest Developments
- 13.3 Gujarat Fluorochemicals
  - 13.3.1 Gujarat Fluorochemicals Company Information
- 13.3.2 Gujarat Fluorochemicals Magnesium Silico Fluoride Product Portfolios and Specifications
- 13.3.3 Gujarat Fluorochemicals Magnesium Silico Fluoride Sales, Revenue, Price and Gross Margin (2019-2024)
  - 13.3.4 Gujarat Fluorochemicals Main Business Overview
  - 13.3.5 Gujarat Fluorochemicals Latest Developments
- 13.4 Konoshima Chemical
- 13.4.1 Konoshima Chemical Company Information



- 13.4.2 Konoshima Chemical Magnesium Silico Fluoride Product Portfolios and Specifications
- 13.4.3 Konoshima Chemical Magnesium Silico Fluoride Sales, Revenue, Price and Gross Margin (2019-2024)
  - 13.4.4 Konoshima Chemical Main Business Overview
  - 13.4.5 Konoshima Chemical Latest Developments
- 13.5 Saint gobain
  - 13.5.1 Saint gobain Company Information
  - 13.5.2 Saint gobain Magnesium Silico Fluoride Product Portfolios and Specifications
- 13.5.3 Saint gobain Magnesium Silico Fluoride Sales, Revenue, Price and Gross Margin (2019-2024)
  - 13.5.4 Saint gobain Main Business Overview
  - 13.5.5 Saint gobain Latest Developments
- 13.6 Arkema S.A.
  - 13.6.1 Arkema S.A. Company Information
  - 13.6.2 Arkema S.A. Magnesium Silico Fluoride Product Portfolios and Specifications
- 13.6.3 Arkema S.A. Magnesium Silico Fluoride Sales, Revenue, Price and Gross Margin (2019-2024)
  - 13.6.4 Arkema S.A. Main Business Overview
  - 13.6.5 Arkema S.A. Latest Developments
- 13.7 Fengyuan
  - 13.7.1 Fengyuan Company Information
  - 13.7.2 Fengyuan Magnesium Silico Fluoride Product Portfolios and Specifications
- 13.7.3 Fengyuan Magnesium Silico Fluoride Sales, Revenue, Price and Gross Margin (2019-2024)
  - 13.7.4 Fengyuan Main Business Overview
  - 13.7.5 Fengyuan Latest Developments
- 13.8 Redox
  - 13.8.1 Redox Company Information
  - 13.8.2 Redox Magnesium Silico Fluoride Product Portfolios and Specifications
- 13.8.3 Redox Magnesium Silico Fluoride Sales, Revenue, Price and Gross Margin (2019-2024)
  - 13.8.4 Redox Main Business Overview
  - 13.8.5 Redox Latest Developments
- 13.9 S. B. Chemicals
  - 13.9.1 S. B. Chemicals Company Information
- 13.9.2 S. B. Chemicals Magnesium Silico Fluoride Product Portfolios and Specifications
  - 13.9.3 S. B. Chemicals Magnesium Silico Fluoride Sales, Revenue, Price and Gross



#### Margin (2019-2024)

- 13.9.4 S. B. Chemicals Main Business Overview
- 13.9.5 S. B. Chemicals Latest Developments
- 13.10 AGC
  - 13.10.1 AGC Company Information
  - 13.10.2 AGC Magnesium Silico Fluoride Product Portfolios and Specifications
- 13.10.3 AGC Magnesium Silico Fluoride Sales, Revenue, Price and Gross Margin (2019-2024)
  - 13.10.4 AGC Main Business Overview
  - 13.10.5 AGC Latest Developments
- 13.11 Solvay S.A.
  - 13.11.1 Solvay S.A. Company Information
- 13.11.2 Solvay S.A. Magnesium Silico Fluoride Product Portfolios and Specifications
- 13.11.3 Solvay S.A. Magnesium Silico Fluoride Sales, Revenue, Price and Gross Margin (2019-2024)
  - 13.11.4 Solvay S.A. Main Business Overview
  - 13.11.5 Solvay S.A. Latest Developments
- 13.12 3M
- 13.12.1 3M Company Information
- 13.12.2 3M Magnesium Silico Fluoride Product Portfolios and Specifications
- 13.12.3 3M Magnesium Silico Fluoride Sales, Revenue, Price and Gross Margin (2019-2024)
  - 13.12.4 3M Main Business Overview
  - 13.12.5 3M Latest Developments
- 13.13 Jay Intermediates and Chemicals
  - 13.13.1 Jay Intermediates and Chemicals Company Information
- 13.13.2 Jay Intermediates and Chemicals Magnesium Silico Fluoride Product

#### Portfolios and Specifications

- 13.13.3 Jay Intermediates and Chemicals Magnesium Silico Fluoride Sales, Revenue, Price and Gross Margin (2019-2024)
  - 13.13.4 Jay Intermediates and Chemicals Main Business Overview
  - 13.13.5 Jay Intermediates and Chemicals Latest Developments

#### 14 RESEARCH FINDINGS AND CONCLUSION



#### **List Of Tables**

#### LIST OF TABLES

- Table 1. Magnesium Silico Fluoride Annual Sales CAGR by Geographic Region (2019, 2023 & 2030) & (\$ millions)
- Table 2. Magnesium Silico Fluoride Annual Sales CAGR by Country/Region (2019, 2023 & 2030) & (\$ millions)
- Table 3. Major Players of Purity 95%
- Table 4. Major Players of Purity 99% & Above
- Table 5. Global Magnesium Silico Fluoride Sales by Type (2019-2024) & (K MT)
- Table 6. Global Magnesium Silico Fluoride Sales Market Share by Type (2019-2024)
- Table 7. Global Magnesium Silico Fluoride Revenue by Type (2019-2024) & (\$ million)
- Table 8. Global Magnesium Silico Fluoride Revenue Market Share by Type (2019-2024)
- Table 9. Global Magnesium Silico Fluoride Sale Price by Type (2019-2024) & (USD/MT)
- Table 10. Global Magnesium Silico Fluoride Sales by Application (2019-2024) & (K MT)
- Table 11. Global Magnesium Silico Fluoride Sales Market Share by Application (2019-2024)
- Table 12. Global Magnesium Silico Fluoride Revenue by Application (2019-2024)
- Table 13. Global Magnesium Silico Fluoride Revenue Market Share by Application (2019-2024)
- Table 14. Global Magnesium Silico Fluoride Sale Price by Application (2019-2024) & (USD/MT)
- Table 15. Global Magnesium Silico Fluoride Sales by Company (2019-2024) & (K MT)
- Table 16. Global Magnesium Silico Fluoride Sales Market Share by Company (2019-2024)
- Table 17. Global Magnesium Silico Fluoride Revenue by Company (2019-2024) (\$ Millions)
- Table 18. Global Magnesium Silico Fluoride Revenue Market Share by Company (2019-2024)
- Table 19. Global Magnesium Silico Fluoride Sale Price by Company (2019-2024) & (USD/MT)
- Table 20. Key Manufacturers Magnesium Silico Fluoride Producing Area Distribution and Sales Area
- Table 21. Players Magnesium Silico Fluoride Products Offered
- Table 22. Magnesium Silico Fluoride Concentration Ratio (CR3, CR5 and CR10) & (2019-2024)
- Table 23. New Products and Potential Entrants
- Table 24. Mergers & Acquisitions, Expansion



- Table 25. Global Magnesium Silico Fluoride Sales by Geographic Region (2019-2024) & (K MT)
- Table 26. Global Magnesium Silico Fluoride Sales Market Share Geographic Region (2019-2024)
- Table 27. Global Magnesium Silico Fluoride Revenue by Geographic Region (2019-2024) & (\$ millions)
- Table 28. Global Magnesium Silico Fluoride Revenue Market Share by Geographic Region (2019-2024)
- Table 29. Global Magnesium Silico Fluoride Sales by Country/Region (2019-2024) & (K MT)
- Table 30. Global Magnesium Silico Fluoride Sales Market Share by Country/Region (2019-2024)
- Table 31. Global Magnesium Silico Fluoride Revenue by Country/Region (2019-2024) & (\$ millions)
- Table 32. Global Magnesium Silico Fluoride Revenue Market Share by Country/Region (2019-2024)
- Table 33. Americas Magnesium Silico Fluoride Sales by Country (2019-2024) & (K MT)
- Table 34. Americas Magnesium Silico Fluoride Sales Market Share by Country (2019-2024)
- Table 35. Americas Magnesium Silico Fluoride Revenue by Country (2019-2024) & (\$ Millions)
- Table 36. Americas Magnesium Silico Fluoride Revenue Market Share by Country (2019-2024)
- Table 37. Americas Magnesium Silico Fluoride Sales by Type (2019-2024) & (K MT)
- Table 38. Americas Magnesium Silico Fluoride Sales by Application (2019-2024) & (K MT)
- Table 39. APAC Magnesium Silico Fluoride Sales by Region (2019-2024) & (K MT)
- Table 40. APAC Magnesium Silico Fluoride Sales Market Share by Region (2019-2024)
- Table 41. APAC Magnesium Silico Fluoride Revenue by Region (2019-2024) & (\$ Millions)
- Table 42. APAC Magnesium Silico Fluoride Revenue Market Share by Region (2019-2024)
- Table 43. APAC Magnesium Silico Fluoride Sales by Type (2019-2024) & (K MT)
- Table 44. APAC Magnesium Silico Fluoride Sales by Application (2019-2024) & (K MT)
- Table 45. Europe Magnesium Silico Fluoride Sales by Country (2019-2024) & (K MT)
- Table 46. Europe Magnesium Silico Fluoride Sales Market Share by Country (2019-2024)
- Table 47. Europe Magnesium Silico Fluoride Revenue by Country (2019-2024) & (\$ Millions)



- Table 48. Europe Magnesium Silico Fluoride Revenue Market Share by Country (2019-2024)
- Table 49. Europe Magnesium Silico Fluoride Sales by Type (2019-2024) & (K MT)
- Table 50. Europe Magnesium Silico Fluoride Sales by Application (2019-2024) & (K MT)
- Table 51. Middle East & Africa Magnesium Silico Fluoride Sales by Country (2019-2024) & (K MT)
- Table 52. Middle East & Africa Magnesium Silico Fluoride Sales Market Share by Country (2019-2024)
- Table 53. Middle East & Africa Magnesium Silico Fluoride Revenue by Country (2019-2024) & (\$ Millions)
- Table 54. Middle East & Africa Magnesium Silico Fluoride Revenue Market Share by Country (2019-2024)
- Table 55. Middle East & Africa Magnesium Silico Fluoride Sales by Type (2019-2024) & (K MT)
- Table 56. Middle East & Africa Magnesium Silico Fluoride Sales by Application (2019-2024) & (K MT)
- Table 57. Key Market Drivers & Growth Opportunities of Magnesium Silico Fluoride
- Table 58. Key Market Challenges & Risks of Magnesium Silico Fluoride
- Table 59. Key Industry Trends of Magnesium Silico Fluoride
- Table 60. Magnesium Silico Fluoride Raw Material
- Table 61. Key Suppliers of Raw Materials
- Table 62. Magnesium Silico Fluoride Distributors List
- Table 63. Magnesium Silico Fluoride Customer List
- Table 64. Global Magnesium Silico Fluoride Sales Forecast by Region (2025-2030) & (K MT)
- Table 65. Global Magnesium Silico Fluoride Revenue Forecast by Region (2025-2030) & (\$ millions)
- Table 66. Americas Magnesium Silico Fluoride Sales Forecast by Country (2025-2030) & (K MT)
- Table 67. Americas Magnesium Silico Fluoride Revenue Forecast by Country (2025-2030) & (\$ millions)
- Table 68. APAC Magnesium Silico Fluoride Sales Forecast by Region (2025-2030) & (K MT)
- Table 69. APAC Magnesium Silico Fluoride Revenue Forecast by Region (2025-2030) & (\$ millions)
- Table 70. Europe Magnesium Silico Fluoride Sales Forecast by Country (2025-2030) & (K MT)
- Table 71. Europe Magnesium Silico Fluoride Revenue Forecast by Country (2025-2030) & (\$ millions)



Table 72. Middle East & Africa Magnesium Silico Fluoride Sales Forecast by Country (2025-2030) & (K MT)

Table 73. Middle East & Africa Magnesium Silico Fluoride Revenue Forecast by Country (2025-2030) & (\$ millions)

Table 74. Global Magnesium Silico Fluoride Sales Forecast by Type (2025-2030) & (K MT)

Table 75. Global Magnesium Silico Fluoride Revenue Forecast by Type (2025-2030) & (\$ Millions)

Table 76. Global Magnesium Silico Fluoride Sales Forecast by Application (2025-2030) & (K MT)

Table 77. Global Magnesium Silico Fluoride Revenue Forecast by Application (2025-2030) & (\$ Millions)

Table 78. Cyanides & Chemicals Company Basic Information, Magnesium Silico Fluoride Manufacturing Base, Sales Area and Its Competitors

Table 79. Cyanides & Chemicals Company Magnesium Silico Fluoride Product Portfolios and Specifications

Table 80. Cyanides & Chemicals Company Magnesium Silico Fluoride Sales (K MT),

Revenue (\$ Million), Price (USD/MT) and Gross Margin (2019-2024)

Table 81. Cyanides & Chemicals Company Main Business

Table 82. Cyanides & Chemicals Company Latest Developments

Table 83. Kureha Corporation Basic Information, Magnesium Silico Fluoride

Manufacturing Base, Sales Area and Its Competitors

Table 84. Kureha Corporation Magnesium Silico Fluoride Product Portfolios and Specifications

Table 85. Kureha Corporation Magnesium Silico Fluoride Sales (K MT), Revenue (\$ Million), Price (USD/MT) and Gross Margin (2019-2024)

Table 86. Kureha Corporation Main Business

Table 87. Kureha Corporation Latest Developments

Table 88. Gujarat Fluorochemicals Basic Information, Magnesium Silico Fluoride Manufacturing Base, Sales Area and Its Competitors

Table 89. Gujarat Fluorochemicals Magnesium Silico Fluoride Product Portfolios and Specifications

Table 90. Gujarat Fluorochemicals Magnesium Silico Fluoride Sales (K MT), Revenue (\$ Million), Price (USD/MT) and Gross Margin (2019-2024)

Table 91. Gujarat Fluorochemicals Main Business

Table 92. Gujarat Fluorochemicals Latest Developments

Table 93. Konoshima Chemical Basic Information, Magnesium Silico Fluoride Manufacturing Base, Sales Area and Its Competitors

Table 94. Konoshima Chemical Magnesium Silico Fluoride Product Portfolios and



#### **Specifications**

Table 95. Konoshima Chemical Magnesium Silico Fluoride Sales (K MT), Revenue (\$ Million), Price (USD/MT) and Gross Margin (2019-2024)

Table 96. Konoshima Chemical Main Business

Table 97. Konoshima Chemical Latest Developments

Table 98. Saint gobain Basic Information, Magnesium Silico Fluoride Manufacturing

Base, Sales Area and Its Competitors

Table 99. Saint gobain Magnesium Silico Fluoride Product Portfolios and Specifications

Table 100. Saint gobain Magnesium Silico Fluoride Sales (K MT), Revenue (\$ Million),

Price (USD/MT) and Gross Margin (2019-2024)

Table 101. Saint gobain Main Business

Table 102. Saint gobain Latest Developments

Table 103. Arkema S.A. Basic Information, Magnesium Silico Fluoride Manufacturing

Base, Sales Area and Its Competitors

Table 104. Arkema S.A. Magnesium Silico Fluoride Product Portfolios and

**Specifications** 

Table 105. Arkema S.A. Magnesium Silico Fluoride Sales (K MT), Revenue (\$ Million),

Price (USD/MT) and Gross Margin (2019-2024)

Table 106. Arkema S.A. Main Business

Table 107. Arkema S.A. Latest Developments

Table 108. Fengyuan Basic Information, Magnesium Silico Fluoride Manufacturing

Base, Sales Area and Its Competitors

Table 109. Fengyuan Magnesium Silico Fluoride Product Portfolios and Specifications

Table 110. Fengyuan Magnesium Silico Fluoride Sales (K MT), Revenue (\$ Million),

Price (USD/MT) and Gross Margin (2019-2024)

Table 111. Fengyuan Main Business

Table 112. Fengyuan Latest Developments

Table 113. Redox Basic Information, Magnesium Silico Fluoride Manufacturing Base,

Sales Area and Its Competitors

Table 114. Redox Magnesium Silico Fluoride Product Portfolios and Specifications

Table 115. Redox Magnesium Silico Fluoride Sales (K MT), Revenue (\$ Million), Price

(USD/MT) and Gross Margin (2019-2024)

Table 116. Redox Main Business

Table 117. Redox Latest Developments

Table 118. S. B. Chemicals Basic Information, Magnesium Silico Fluoride

Manufacturing Base, Sales Area and Its Competitors

Table 119. S. B. Chemicals Magnesium Silico Fluoride Product Portfolios and Specifications

Table 120. S. B. Chemicals Magnesium Silico Fluoride Sales (K MT), Revenue (\$



Million), Price (USD/MT) and Gross Margin (2019-2024)

Table 121. S. B. Chemicals Main Business

Table 122. S. B. Chemicals Latest Developments

Table 123. AGC Basic Information, Magnesium Silico Fluoride Manufacturing Base,

Sales Area and Its Competitors

Table 124. AGC Magnesium Silico Fluoride Product Portfolios and Specifications

Table 125. AGC Magnesium Silico Fluoride Sales (K MT), Revenue (\$ Million), Price

(USD/MT) and Gross Margin (2019-2024)

Table 126. AGC Main Business

Table 127. AGC Latest Developments

Table 128. Solvay S.A. Basic Information, Magnesium Silico Fluoride Manufacturing

Base, Sales Area and Its Competitors

Table 129. Solvay S.A. Magnesium Silico Fluoride Product Portfolios and Specifications

Table 130. Solvay S.A. Magnesium Silico Fluoride Sales (K MT), Revenue (\$ Million),

Price (USD/MT) and Gross Margin (2019-2024)

Table 131. Solvay S.A. Main Business

Table 132. Solvay S.A. Latest Developments

Table 133. 3M Basic Information, Magnesium Silico Fluoride Manufacturing Base, Sales Area and Its Competitors

Table 134. 3M Magnesium Silico Fluoride Product Portfolios and Specifications

Table 135, 3M Magnesium Silico Fluoride Sales (K MT), Revenue (\$ Million), Price

(USD/MT) and Gross Margin (2019-2024)

Table 136. 3M Main Business

Table 137. 3M Latest Developments

Table 138. Jay Intermediates and Chemicals Basic Information, Magnesium Silico

Fluoride Manufacturing Base, Sales Area and Its Competitors

Table 139. Jay Intermediates and Chemicals Magnesium Silico Fluoride Product

Portfolios and Specifications

Table 140. Jay Intermediates and Chemicals Magnesium Silico Fluoride Sales (K MT),

Revenue (\$ Million), Price (USD/MT) and Gross Margin (2019-2024)

Table 141. Jay Intermediates and Chemicals Main Business

Table 142. Jay Intermediates and Chemicals Latest Developments



### **List Of Figures**

#### LIST OF FIGURES

- Figure 1. Picture of Magnesium Silico Fluoride
- Figure 2. Magnesium Silico Fluoride Report Years Considered
- Figure 3. Research Objectives
- Figure 4. Research Methodology
- Figure 5. Research Process and Data Source
- Figure 6. Global Magnesium Silico Fluoride Sales Growth Rate 2019-2030 (K MT)
- Figure 7. Global Magnesium Silico Fluoride Revenue Growth Rate 2019-2030 (\$ Millions)
- Figure 8. Magnesium Silico Fluoride Sales by Region (2019, 2023 & 2030) & (\$ Millions)
- Figure 9. Product Picture of Purity 95%
- Figure 10. Product Picture of Purity 99% & Above
- Figure 11. Global Magnesium Silico Fluoride Sales Market Share by Type in 2023
- Figure 12. Global Magnesium Silico Fluoride Revenue Market Share by Type (2019-2024)
- Figure 13. Magnesium Silico Fluoride Consumed in Textiles
- Figure 14. Global Magnesium Silico Fluoride Market: Textiles (2019-2024) & (K MT)
- Figure 15. Magnesium Silico Fluoride Consumed in Building & Construction
- Figure 16. Global Magnesium Silico Fluoride Market: Building & Construction (2019-2024) & (K MT)
- Figure 17. Magnesium Silico Fluoride Consumed in Others
- Figure 18. Global Magnesium Silico Fluoride Market: Others (2019-2024) & (K MT)
- Figure 19. Global Magnesium Silico Fluoride Sales Market Share by Application (2023)
- Figure 20. Global Magnesium Silico Fluoride Revenue Market Share by Application in 2023
- Figure 21. Magnesium Silico Fluoride Sales Market by Company in 2023 (K MT)
- Figure 22. Global Magnesium Silico Fluoride Sales Market Share by Company in 2023
- Figure 23. Magnesium Silico Fluoride Revenue Market by Company in 2023 (\$ Million)
- Figure 24. Global Magnesium Silico Fluoride Revenue Market Share by Company in 2023
- Figure 25. Global Magnesium Silico Fluoride Sales Market Share by Geographic Region (2019-2024)
- Figure 26. Global Magnesium Silico Fluoride Revenue Market Share by Geographic Region in 2023
- Figure 27. Americas Magnesium Silico Fluoride Sales 2019-2024 (K MT)
- Figure 28. Americas Magnesium Silico Fluoride Revenue 2019-2024 (\$ Millions)



- Figure 29. APAC Magnesium Silico Fluoride Sales 2019-2024 (K MT)
- Figure 30. APAC Magnesium Silico Fluoride Revenue 2019-2024 (\$ Millions)
- Figure 31. Europe Magnesium Silico Fluoride Sales 2019-2024 (K MT)
- Figure 32. Europe Magnesium Silico Fluoride Revenue 2019-2024 (\$ Millions)
- Figure 33. Middle East & Africa Magnesium Silico Fluoride Sales 2019-2024 (K MT)
- Figure 34. Middle East & Africa Magnesium Silico Fluoride Revenue 2019-2024 (\$ Millions)
- Figure 35. Americas Magnesium Silico Fluoride Sales Market Share by Country in 2023
- Figure 36. Americas Magnesium Silico Fluoride Revenue Market Share by Country in 2023
- Figure 37. Americas Magnesium Silico Fluoride Sales Market Share by Type (2019-2024)
- Figure 38. Americas Magnesium Silico Fluoride Sales Market Share by Application (2019-2024)
- Figure 39. United States Magnesium Silico Fluoride Revenue Growth 2019-2024 (\$ Millions)
- Figure 40. Canada Magnesium Silico Fluoride Revenue Growth 2019-2024 (\$ Millions)
- Figure 41. Mexico Magnesium Silico Fluoride Revenue Growth 2019-2024 (\$ Millions)
- Figure 42. Brazil Magnesium Silico Fluoride Revenue Growth 2019-2024 (\$ Millions)
- Figure 43. APAC Magnesium Silico Fluoride Sales Market Share by Region in 2023
- Figure 44. APAC Magnesium Silico Fluoride Revenue Market Share by Regions in 2023
- Figure 45. APAC Magnesium Silico Fluoride Sales Market Share by Type (2019-2024)
- Figure 46. APAC Magnesium Silico Fluoride Sales Market Share by Application (2019-2024)
- Figure 47. China Magnesium Silico Fluoride Revenue Growth 2019-2024 (\$ Millions)
- Figure 48. Japan Magnesium Silico Fluoride Revenue Growth 2019-2024 (\$ Millions)
- Figure 49. South Korea Magnesium Silico Fluoride Revenue Growth 2019-2024 (\$ Millions)
- Figure 50. Southeast Asia Magnesium Silico Fluoride Revenue Growth 2019-2024 (\$ Millions)
- Figure 51. India Magnesium Silico Fluoride Revenue Growth 2019-2024 (\$ Millions)
- Figure 52. Australia Magnesium Silico Fluoride Revenue Growth 2019-2024 (\$ Millions)
- Figure 53. China Taiwan Magnesium Silico Fluoride Revenue Growth 2019-2024 (\$ Millions)
- Figure 54. Europe Magnesium Silico Fluoride Sales Market Share by Country in 2023
- Figure 55. Europe Magnesium Silico Fluoride Revenue Market Share by Country in 2023
- Figure 56. Europe Magnesium Silico Fluoride Sales Market Share by Type (2019-2024)
- Figure 57. Europe Magnesium Silico Fluoride Sales Market Share by Application



(2019-2024)

Figure 58. Germany Magnesium Silico Fluoride Revenue Growth 2019-2024 (\$ Millions)

Figure 59. France Magnesium Silico Fluoride Revenue Growth 2019-2024 (\$ Millions)

Figure 60. UK Magnesium Silico Fluoride Revenue Growth 2019-2024 (\$ Millions)

Figure 61. Italy Magnesium Silico Fluoride Revenue Growth 2019-2024 (\$ Millions)

Figure 62. Russia Magnesium Silico Fluoride Revenue Growth 2019-2024 (\$ Millions)

Figure 63. Middle East & Africa Magnesium Silico Fluoride Sales Market Share by Country in 2023

Figure 64. Middle East & Africa Magnesium Silico Fluoride Revenue Market Share by Country in 2023

Figure 65. Middle East & Africa Magnesium Silico Fluoride Sales Market Share by Type (2019-2024)

Figure 66. Middle East & Africa Magnesium Silico Fluoride Sales Market Share by Application (2019-2024)

Figure 67. Egypt Magnesium Silico Fluoride Revenue Growth 2019-2024 (\$ Millions)

Figure 68. South Africa Magnesium Silico Fluoride Revenue Growth 2019-2024 (\$ Millions)

Figure 69. Israel Magnesium Silico Fluoride Revenue Growth 2019-2024 (\$ Millions)

Figure 70. Turkey Magnesium Silico Fluoride Revenue Growth 2019-2024 (\$ Millions)

Figure 71. GCC Country Magnesium Silico Fluoride Revenue Growth 2019-2024 (\$ Millions)

Figure 72. Manufacturing Cost Structure Analysis of Magnesium Silico Fluoride in 2023

Figure 73. Manufacturing Process Analysis of Magnesium Silico Fluoride

Figure 74. Industry Chain Structure of Magnesium Silico Fluoride

Figure 75. Channels of Distribution

Figure 76. Global Magnesium Silico Fluoride Sales Market Forecast by Region (2025-2030)

Figure 77. Global Magnesium Silico Fluoride Revenue Market Share Forecast by Region (2025-2030)

Figure 78. Global Magnesium Silico Fluoride Sales Market Share Forecast by Type (2025-2030)

Figure 79. Global Magnesium Silico Fluoride Revenue Market Share Forecast by Type (2025-2030)

Figure 80. Global Magnesium Silico Fluoride Sales Market Share Forecast by Application (2025-2030)

Figure 81. Global Magnesium Silico Fluoride Revenue Market Share Forecast by Application (2025-2030)



#### I would like to order

Product name: Global Magnesium Silico Fluoride Market Growth 2024-2030

Product link: https://marketpublishers.com/r/G3FB7D814525EN.html

Price: US\$ 3,660.00 (Single User License / Electronic Delivery)

If you want to order Corporate License or Hard Copy, please, contact our Customer

Service:

info@marketpublishers.com

### **Payment**

To pay by Credit Card (Visa, MasterCard, American Express, PayPal), please, click button on product page <a href="https://marketpublishers.com/r/G3FB7D814525EN.html">https://marketpublishers.com/r/G3FB7D814525EN.html</a>

To pay by Wire Transfer, please, fill in your contact details in the form below:

First name:		
Last name:		
Email:		
Company:		
Address:		
City:		
Zip code:		
Country:		
Tel:		
Fax:		
Your message:		
	**All fields are required	
	Custumer signature	

Please, note that by ordering from marketpublishers.com you are agreeing to our Terms & Conditions at <a href="https://marketpublishers.com/docs/terms.html">https://marketpublishers.com/docs/terms.html</a>

To place an order via fax simply print this form, fill in the information below and fax the completed form to +44 20 7900 3970