

Global Lithium Battery Vacuum Mixer Market Growth 2023-2029

https://marketpublishers.com/r/G39938C854B1EN.html

Date: November 2023

Pages: 105

Price: US\$ 3,660.00 (Single User License)

ID: G39938C854B1EN

Abstracts

The report requires updating with new data and is sent in 48 hours after order is placed.

According to our LPI (LP Information) latest study, the global Lithium Battery Vacuum Mixer market size was valued at US\$ million in 2022. With growing demand in downstream market, the Lithium Battery Vacuum Mixer is forecast to a readjusted size of US\$ million by 2029 with a CAGR of % during review period.

The research report highlights the growth potential of the global Lithium Battery Vacuum Mixer market. Lithium Battery Vacuum Mixer are expected to show stable growth in the future market. However, product differentiation, reducing costs, and supply chain optimization remain crucial for the widespread adoption of Lithium Battery Vacuum Mixer. Market players need to invest in research and development, forge strategic partnerships, and align their offerings with evolving consumer preferences to capitalize on the immense opportunities presented by the Lithium Battery Vacuum Mixer market.

The increasing number of products launched by market players is expected to drive the growth of the global market over the forecast period.

Key Features:

The report on Lithium Battery Vacuum Mixer market reflects various aspects and provide valuable insights into the industry.

Market Size and Growth: The research report provide an overview of the current size and growth of the Lithium Battery Vacuum Mixer market. It may include historical data, market segmentation by Type (e.g., Vertical, Horizontal), and regional breakdowns.



Market Drivers and Challenges: The report can identify and analyse the factors driving the growth of the Lithium Battery Vacuum Mixer market, such as government regulations, environmental concerns, technological advancements, and changing consumer preferences. It can also highlight the challenges faced by the industry, including infrastructure limitations, range anxiety, and high upfront costs.

Competitive Landscape: The research report provides analysis of the competitive landscape within the Lithium Battery Vacuum Mixer market. It includes profiles of key players, their market share, strategies, and product offerings. The report can also highlight emerging players and their potential impact on the market.

Technological Developments: The research report can delve into the latest technological developments in the Lithium Battery Vacuum Mixer industry. This include advancements in Lithium Battery Vacuum Mixer technology, Lithium Battery Vacuum Mixer new investment, and other innovations that are shaping the future of Lithium Battery Vacuum Mixer.

Downstream Procumbent Preference: The report can shed light on customer procumbent behaviour and adoption trends in the Lithium Battery Vacuum Mixer market. It includes factors influencing customer ' purchasing decisions, preferences for Lithium Battery Vacuum Mixer product.

Government Policies and Incentives: The research report analyse the impact of government policies and incentives on the Lithium Battery Vacuum Mixer market. This may include an assessment of regulatory frameworks, subsidies, tax incentives, and other measures aimed at promoting Lithium Battery Vacuum Mixer market. The report also evaluates the effectiveness of these policies in driving market growth.

Environmental Impact and Sustainability: The research report assess the environmental impact and sustainability aspects of the Lithium Battery Vacuum Mixer market.

Market Forecasts and Future Outlook: Based on the analysis conducted, the research report provide market forecasts and outlook for the Lithium Battery Vacuum Mixer industry. This includes projections of market size, growth rates, regional trends, and predictions on technological advancements and policy developments.

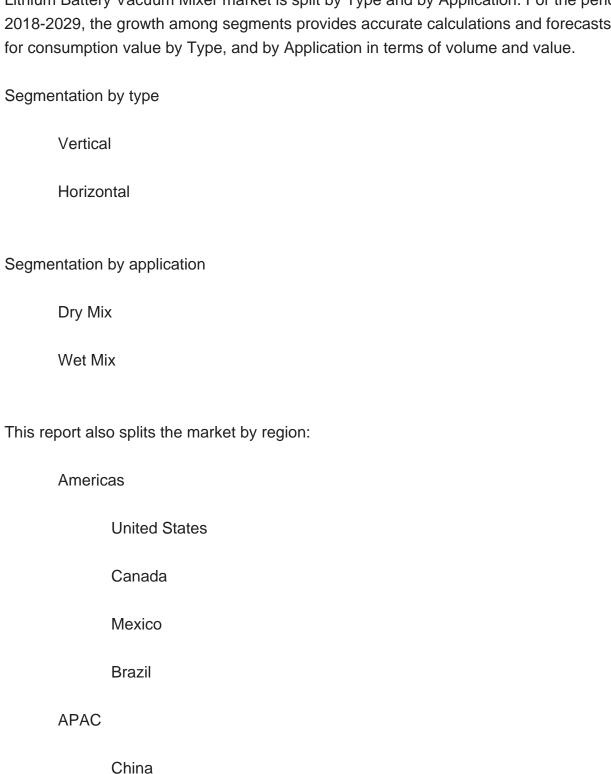
Recommendations and Opportunities: The report conclude with recommendations for industry stakeholders, policymakers, and investors. It highlights potential opportunities



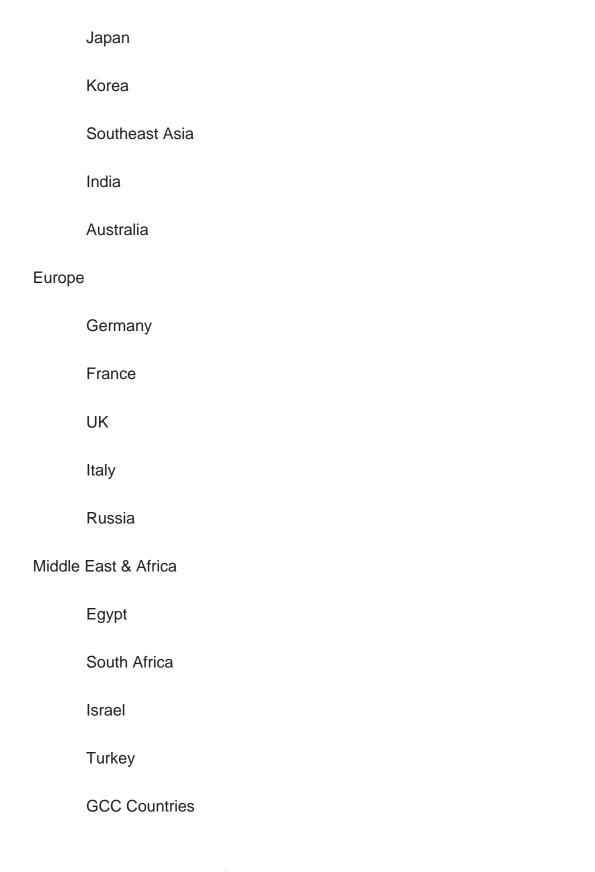
for market players to capitalize on emerging trends, overcome challenges, and contribute to the growth and development of the Lithium Battery Vacuum Mixer market.

Market Segmentation:

Lithium Battery Vacuum Mixer market is split by Type and by Application. For the period 2018-2029, the growth among segments provides accurate calculations and forecasts

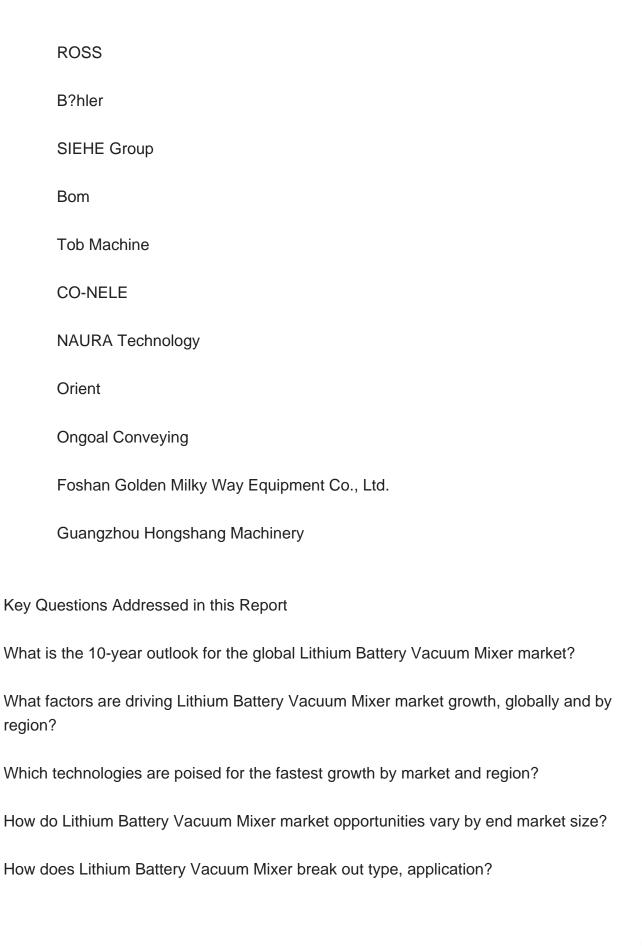






The below companies that are profiled have been selected based on inputs gathered from primary experts and analyzing the company's coverage, product portfolio, its market penetration.







Contents

1 SCOPE OF THE REPORT

- 1.1 Market Introduction
- 1.2 Years Considered
- 1.3 Research Objectives
- 1.4 Market Research Methodology
- 1.5 Research Process and Data Source
- 1.6 Economic Indicators
- 1.7 Currency Considered
- 1.8 Market Estimation Caveats

2 EXECUTIVE SUMMARY

- 2.1 World Market Overview
- 2.1.1 Global Lithium Battery Vacuum Mixer Annual Sales 2018-2029
- 2.1.2 World Current & Future Analysis for Lithium Battery Vacuum Mixer by Geographic Region, 2018, 2022 & 2029
- 2.1.3 World Current & Future Analysis for Lithium Battery Vacuum Mixer by Country/Region, 2018, 2022 & 2029
- 2.2 Lithium Battery Vacuum Mixer Segment by Type
 - 2.2.1 Vertical
 - 2.2.2 Horizontal
- 2.3 Lithium Battery Vacuum Mixer Sales by Type
 - 2.3.1 Global Lithium Battery Vacuum Mixer Sales Market Share by Type (2018-2023)
- 2.3.2 Global Lithium Battery Vacuum Mixer Revenue and Market Share by Type (2018-2023)
- 2.3.3 Global Lithium Battery Vacuum Mixer Sale Price by Type (2018-2023)
- 2.4 Lithium Battery Vacuum Mixer Segment by Application
 - 2.4.1 Dry Mix
 - 2.4.2 Wet Mix
- 2.5 Lithium Battery Vacuum Mixer Sales by Application
- 2.5.1 Global Lithium Battery Vacuum Mixer Sale Market Share by Application (2018-2023)
- 2.5.2 Global Lithium Battery Vacuum Mixer Revenue and Market Share by Application (2018-2023)
- 2.5.3 Global Lithium Battery Vacuum Mixer Sale Price by Application (2018-2023)



3 GLOBAL LITHIUM BATTERY VACUUM MIXER BY COMPANY

- 3.1 Global Lithium Battery Vacuum Mixer Breakdown Data by Company
 - 3.1.1 Global Lithium Battery Vacuum Mixer Annual Sales by Company (2018-2023)
- 3.1.2 Global Lithium Battery Vacuum Mixer Sales Market Share by Company (2018-2023)
- 3.2 Global Lithium Battery Vacuum Mixer Annual Revenue by Company (2018-2023)
 - 3.2.1 Global Lithium Battery Vacuum Mixer Revenue by Company (2018-2023)
- 3.2.2 Global Lithium Battery Vacuum Mixer Revenue Market Share by Company (2018-2023)
- 3.3 Global Lithium Battery Vacuum Mixer Sale Price by Company
- 3.4 Key Manufacturers Lithium Battery Vacuum Mixer Producing Area Distribution, Sales Area, Product Type
- 3.4.1 Key Manufacturers Lithium Battery Vacuum Mixer Product Location Distribution
- 3.4.2 Players Lithium Battery Vacuum Mixer Products Offered
- 3.5 Market Concentration Rate Analysis
 - 3.5.1 Competition Landscape Analysis
 - 3.5.2 Concentration Ratio (CR3, CR5 and CR10) & (2018-2023)
- 3.6 New Products and Potential Entrants
- 3.7 Mergers & Acquisitions, Expansion

4 WORLD HISTORIC REVIEW FOR LITHIUM BATTERY VACUUM MIXER BY GEOGRAPHIC REGION

- 4.1 World Historic Lithium Battery Vacuum Mixer Market Size by Geographic Region (2018-2023)
- 4.1.1 Global Lithium Battery Vacuum Mixer Annual Sales by Geographic Region (2018-2023)
- 4.1.2 Global Lithium Battery Vacuum Mixer Annual Revenue by Geographic Region (2018-2023)
- 4.2 World Historic Lithium Battery Vacuum Mixer Market Size by Country/Region (2018-2023)
- 4.2.1 Global Lithium Battery Vacuum Mixer Annual Sales by Country/Region (2018-2023)
- 4.2.2 Global Lithium Battery Vacuum Mixer Annual Revenue by Country/Region (2018-2023)
- 4.3 Americas Lithium Battery Vacuum Mixer Sales Growth
- 4.4 APAC Lithium Battery Vacuum Mixer Sales Growth
- 4.5 Europe Lithium Battery Vacuum Mixer Sales Growth



4.6 Middle East & Africa Lithium Battery Vacuum Mixer Sales Growth

5 AMERICAS

- 5.1 Americas Lithium Battery Vacuum Mixer Sales by Country
 - 5.1.1 Americas Lithium Battery Vacuum Mixer Sales by Country (2018-2023)
- 5.1.2 Americas Lithium Battery Vacuum Mixer Revenue by Country (2018-2023)
- 5.2 Americas Lithium Battery Vacuum Mixer Sales by Type
- 5.3 Americas Lithium Battery Vacuum Mixer Sales by Application
- 5.4 United States
- 5.5 Canada
- 5.6 Mexico
- 5.7 Brazil

6 APAC

- 6.1 APAC Lithium Battery Vacuum Mixer Sales by Region
 - 6.1.1 APAC Lithium Battery Vacuum Mixer Sales by Region (2018-2023)
 - 6.1.2 APAC Lithium Battery Vacuum Mixer Revenue by Region (2018-2023)
- 6.2 APAC Lithium Battery Vacuum Mixer Sales by Type
- 6.3 APAC Lithium Battery Vacuum Mixer Sales by Application
- 6.4 China
- 6.5 Japan
- 6.6 South Korea
- 6.7 Southeast Asia
- 6.8 India
- 6.9 Australia
- 6.10 China Taiwan

7 EUROPE

- 7.1 Europe Lithium Battery Vacuum Mixer by Country
 - 7.1.1 Europe Lithium Battery Vacuum Mixer Sales by Country (2018-2023)
 - 7.1.2 Europe Lithium Battery Vacuum Mixer Revenue by Country (2018-2023)
- 7.2 Europe Lithium Battery Vacuum Mixer Sales by Type
- 7.3 Europe Lithium Battery Vacuum Mixer Sales by Application
- 7.4 Germany
- 7.5 France
- 7.6 UK



- 7.7 Italy
- 7.8 Russia

8 MIDDLE EAST & AFRICA

- 8.1 Middle East & Africa Lithium Battery Vacuum Mixer by Country
- 8.1.1 Middle East & Africa Lithium Battery Vacuum Mixer Sales by Country (2018-2023)
- 8.1.2 Middle East & Africa Lithium Battery Vacuum Mixer Revenue by Country (2018-2023)
- 8.2 Middle East & Africa Lithium Battery Vacuum Mixer Sales by Type
- 8.3 Middle East & Africa Lithium Battery Vacuum Mixer Sales by Application
- 8.4 Egypt
- 8.5 South Africa
- 8.6 Israel
- 8.7 Turkey
- 8.8 GCC Countries

9 MARKET DRIVERS, CHALLENGES AND TRENDS

- 9.1 Market Drivers & Growth Opportunities
- 9.2 Market Challenges & Risks
- 9.3 Industry Trends

10 MANUFACTURING COST STRUCTURE ANALYSIS

- 10.1 Raw Material and Suppliers
- 10.2 Manufacturing Cost Structure Analysis of Lithium Battery Vacuum Mixer
- 10.3 Manufacturing Process Analysis of Lithium Battery Vacuum Mixer
- 10.4 Industry Chain Structure of Lithium Battery Vacuum Mixer

11 MARKETING, DISTRIBUTORS AND CUSTOMER

- 11.1 Sales Channel
 - 11.1.1 Direct Channels
 - 11.1.2 Indirect Channels
- 11.2 Lithium Battery Vacuum Mixer Distributors
- 11.3 Lithium Battery Vacuum Mixer Customer



12 WORLD FORECAST REVIEW FOR LITHIUM BATTERY VACUUM MIXER BY GEOGRAPHIC REGION

- 12.1 Global Lithium Battery Vacuum Mixer Market Size Forecast by Region
 - 12.1.1 Global Lithium Battery Vacuum Mixer Forecast by Region (2024-2029)
- 12.1.2 Global Lithium Battery Vacuum Mixer Annual Revenue Forecast by Region (2024-2029)
- 12.2 Americas Forecast by Country
- 12.3 APAC Forecast by Region
- 12.4 Europe Forecast by Country
- 12.5 Middle East & Africa Forecast by Country
- 12.6 Global Lithium Battery Vacuum Mixer Forecast by Type
- 12.7 Global Lithium Battery Vacuum Mixer Forecast by Application

13 KEY PLAYERS ANALYSIS

- 13.1 ROSS
 - 13.1.1 ROSS Company Information
 - 13.1.2 ROSS Lithium Battery Vacuum Mixer Product Portfolios and Specifications
- 13.1.3 ROSS Lithium Battery Vacuum Mixer Sales, Revenue, Price and Gross Margin (2018-2023)
 - 13.1.4 ROSS Main Business Overview
 - 13.1.5 ROSS Latest Developments
- 13.2 B?hler
 - 13.2.1 B?hler Company Information
 - 13.2.2 B?hler Lithium Battery Vacuum Mixer Product Portfolios and Specifications
- 13.2.3 B?hler Lithium Battery Vacuum Mixer Sales, Revenue, Price and Gross Margin (2018-2023)
 - 13.2.4 B?hler Main Business Overview
 - 13.2.5 B?hler Latest Developments
- 13.3 SIEHE Group
 - 13.3.1 SIEHE Group Company Information
- 13.3.2 SIEHE Group Lithium Battery Vacuum Mixer Product Portfolios and Specifications
- 13.3.3 SIEHE Group Lithium Battery Vacuum Mixer Sales, Revenue, Price and Gross Margin (2018-2023)
 - 13.3.4 SIEHE Group Main Business Overview
 - 13.3.5 SIEHE Group Latest Developments
- 13.4 Bom



- 13.4.1 Bom Company Information
- 13.4.2 Bom Lithium Battery Vacuum Mixer Product Portfolios and Specifications
- 13.4.3 Bom Lithium Battery Vacuum Mixer Sales, Revenue, Price and Gross Margin (2018-2023)
 - 13.4.4 Bom Main Business Overview
 - 13.4.5 Bom Latest Developments
- 13.5 Tob Machine
 - 13.5.1 Tob Machine Company Information
- 13.5.2 Tob Machine Lithium Battery Vacuum Mixer Product Portfolios and Specifications
- 13.5.3 Tob Machine Lithium Battery Vacuum Mixer Sales, Revenue, Price and Gross Margin (2018-2023)
 - 13.5.4 Tob Machine Main Business Overview
 - 13.5.5 Tob Machine Latest Developments
- 13.6 CO-NELE
 - 13.6.1 CO-NELE Company Information
 - 13.6.2 CO-NELE Lithium Battery Vacuum Mixer Product Portfolios and Specifications
- 13.6.3 CO-NELE Lithium Battery Vacuum Mixer Sales, Revenue, Price and Gross Margin (2018-2023)
 - 13.6.4 CO-NELE Main Business Overview
 - 13.6.5 CO-NELE Latest Developments
- 13.7 NAURA Technology
 - 13.7.1 NAURA Technology Company Information
- 13.7.2 NAURA Technology Lithium Battery Vacuum Mixer Product Portfolios and Specifications
- 13.7.3 NAURA Technology Lithium Battery Vacuum Mixer Sales, Revenue, Price and Gross Margin (2018-2023)
 - 13.7.4 NAURA Technology Main Business Overview
 - 13.7.5 NAURA Technology Latest Developments
- 13.8 Orient
 - 13.8.1 Orient Company Information
 - 13.8.2 Orient Lithium Battery Vacuum Mixer Product Portfolios and Specifications
- 13.8.3 Orient Lithium Battery Vacuum Mixer Sales, Revenue, Price and Gross Margin (2018-2023)
 - 13.8.4 Orient Main Business Overview
 - 13.8.5 Orient Latest Developments
- 13.9 Ongoal Conveying
 - 13.9.1 Ongoal Conveying Company Information
 - 13.9.2 Ongoal Conveying Lithium Battery Vacuum Mixer Product Portfolios and



Specifications

- 13.9.3 Ongoal Conveying Lithium Battery Vacuum Mixer Sales, Revenue, Price and Gross Margin (2018-2023)
 - 13.9.4 Ongoal Conveying Main Business Overview
 - 13.9.5 Ongoal Conveying Latest Developments
- 13.10 Foshan Golden Milky Way Equipment Co., Ltd.
 - 13.10.1 Foshan Golden Milky Way Equipment Co., Ltd. Company Information
- 13.10.2 Foshan Golden Milky Way Equipment Co., Ltd. Lithium Battery Vacuum Mixer Product Portfolios and Specifications
- 13.10.3 Foshan Golden Milky Way Equipment Co., Ltd. Lithium Battery Vacuum Mixer Sales, Revenue, Price and Gross Margin (2018-2023)
 - 13.10.4 Foshan Golden Milky Way Equipment Co., Ltd. Main Business Overview
 - 13.10.5 Foshan Golden Milky Way Equipment Co., Ltd. Latest Developments
- 13.11 Guangzhou Hongshang Machinery
 - 13.11.1 Guangzhou Hongshang Machinery Company Information
- 13.11.2 Guangzhou Hongshang Machinery Lithium Battery Vacuum Mixer Product Portfolios and Specifications
- 13.11.3 Guangzhou Hongshang Machinery Lithium Battery Vacuum Mixer Sales, Revenue, Price and Gross Margin (2018-2023)
- 13.11.4 Guangzhou Hongshang Machinery Main Business Overview
- 13.11.5 Guangzhou Hongshang Machinery Latest Developments

14 RESEARCH FINDINGS AND CONCLUSION



List Of Tables

LIST OF TABLES

- Table 1. Lithium Battery Vacuum Mixer Annual Sales CAGR by Geographic Region (2018, 2022 & 2029) & (\$ millions)
- Table 2. Lithium Battery Vacuum Mixer Annual Sales CAGR by Country/Region (2018, 2022 & 2029) & (\$ millions)
- Table 3. Major Players of Vertical
- Table 4. Major Players of Horizontal
- Table 5. Global Lithium Battery Vacuum Mixer Sales by Type (2018-2023) & (K Units)
- Table 6. Global Lithium Battery Vacuum Mixer Sales Market Share by Type (2018-2023)
- Table 7. Global Lithium Battery Vacuum Mixer Revenue by Type (2018-2023) & (\$million)
- Table 8. Global Lithium Battery Vacuum Mixer Revenue Market Share by Type (2018-2023)
- Table 9. Global Lithium Battery Vacuum Mixer Sale Price by Type (2018-2023) & (US\$/Unit)
- Table 10. Global Lithium Battery Vacuum Mixer Sales by Application (2018-2023) & (K Units)
- Table 11. Global Lithium Battery Vacuum Mixer Sales Market Share by Application (2018-2023)
- Table 12. Global Lithium Battery Vacuum Mixer Revenue by Application (2018-2023)
- Table 13. Global Lithium Battery Vacuum Mixer Revenue Market Share by Application (2018-2023)
- Table 14. Global Lithium Battery Vacuum Mixer Sale Price by Application (2018-2023) & (US\$/Unit)
- Table 15. Global Lithium Battery Vacuum Mixer Sales by Company (2018-2023) & (K Units)
- Table 16. Global Lithium Battery Vacuum Mixer Sales Market Share by Company (2018-2023)
- Table 17. Global Lithium Battery Vacuum Mixer Revenue by Company (2018-2023) (\$ Millions)
- Table 18. Global Lithium Battery Vacuum Mixer Revenue Market Share by Company (2018-2023)
- Table 19. Global Lithium Battery Vacuum Mixer Sale Price by Company (2018-2023) & (US\$/Unit)
- Table 20. Key Manufacturers Lithium Battery Vacuum Mixer Producing Area Distribution



- and Sales Area
- Table 21. Players Lithium Battery Vacuum Mixer Products Offered
- Table 22. Lithium Battery Vacuum Mixer Concentration Ratio (CR3, CR5 and CR10) & (2018-2023)
- Table 23. New Products and Potential Entrants
- Table 24. Mergers & Acquisitions, Expansion
- Table 25. Global Lithium Battery Vacuum Mixer Sales by Geographic Region (2018-2023) & (K Units)
- Table 26. Global Lithium Battery Vacuum Mixer Sales Market Share Geographic Region (2018-2023)
- Table 27. Global Lithium Battery Vacuum Mixer Revenue by Geographic Region (2018-2023) & (\$ millions)
- Table 28. Global Lithium Battery Vacuum Mixer Revenue Market Share by Geographic Region (2018-2023)
- Table 29. Global Lithium Battery Vacuum Mixer Sales by Country/Region (2018-2023) & (K Units)
- Table 30. Global Lithium Battery Vacuum Mixer Sales Market Share by Country/Region (2018-2023)
- Table 31. Global Lithium Battery Vacuum Mixer Revenue by Country/Region (2018-2023) & (\$ millions)
- Table 32. Global Lithium Battery Vacuum Mixer Revenue Market Share by Country/Region (2018-2023)
- Table 33. Americas Lithium Battery Vacuum Mixer Sales by Country (2018-2023) & (K Units)
- Table 34. Americas Lithium Battery Vacuum Mixer Sales Market Share by Country (2018-2023)
- Table 35. Americas Lithium Battery Vacuum Mixer Revenue by Country (2018-2023) & (\$ Millions)
- Table 36. Americas Lithium Battery Vacuum Mixer Revenue Market Share by Country (2018-2023)
- Table 37. Americas Lithium Battery Vacuum Mixer Sales by Type (2018-2023) & (K Units)
- Table 38. Americas Lithium Battery Vacuum Mixer Sales by Application (2018-2023) & (K Units)
- Table 39. APAC Lithium Battery Vacuum Mixer Sales by Region (2018-2023) & (K Units)
- Table 40. APAC Lithium Battery Vacuum Mixer Sales Market Share by Region (2018-2023)
- Table 41. APAC Lithium Battery Vacuum Mixer Revenue by Region (2018-2023) & (\$



Millions)

- Table 42. APAC Lithium Battery Vacuum Mixer Revenue Market Share by Region (2018-2023)
- Table 43. APAC Lithium Battery Vacuum Mixer Sales by Type (2018-2023) & (K Units)
- Table 44. APAC Lithium Battery Vacuum Mixer Sales by Application (2018-2023) & (K Units)
- Table 45. Europe Lithium Battery Vacuum Mixer Sales by Country (2018-2023) & (K Units)
- Table 46. Europe Lithium Battery Vacuum Mixer Sales Market Share by Country (2018-2023)
- Table 47. Europe Lithium Battery Vacuum Mixer Revenue by Country (2018-2023) & (\$ Millions)
- Table 48. Europe Lithium Battery Vacuum Mixer Revenue Market Share by Country (2018-2023)
- Table 49. Europe Lithium Battery Vacuum Mixer Sales by Type (2018-2023) & (K Units)
- Table 50. Europe Lithium Battery Vacuum Mixer Sales by Application (2018-2023) & (K Units)
- Table 51. Middle East & Africa Lithium Battery Vacuum Mixer Sales by Country (2018-2023) & (K Units)
- Table 52. Middle East & Africa Lithium Battery Vacuum Mixer Sales Market Share by Country (2018-2023)
- Table 53. Middle East & Africa Lithium Battery Vacuum Mixer Revenue by Country (2018-2023) & (\$ Millions)
- Table 54. Middle East & Africa Lithium Battery Vacuum Mixer Revenue Market Share by Country (2018-2023)
- Table 55. Middle East & Africa Lithium Battery Vacuum Mixer Sales by Type (2018-2023) & (K Units)
- Table 56. Middle East & Africa Lithium Battery Vacuum Mixer Sales by Application (2018-2023) & (K Units)
- Table 57. Key Market Drivers & Growth Opportunities of Lithium Battery Vacuum Mixer
- Table 58. Key Market Challenges & Risks of Lithium Battery Vacuum Mixer
- Table 59. Key Industry Trends of Lithium Battery Vacuum Mixer
- Table 60. Lithium Battery Vacuum Mixer Raw Material
- Table 61. Key Suppliers of Raw Materials
- Table 62. Lithium Battery Vacuum Mixer Distributors List
- Table 63. Lithium Battery Vacuum Mixer Customer List
- Table 64. Global Lithium Battery Vacuum Mixer Sales Forecast by Region (2024-2029) & (K Units)
- Table 65. Global Lithium Battery Vacuum Mixer Revenue Forecast by Region



(2024-2029) & (\$ millions)

Table 66. Americas Lithium Battery Vacuum Mixer Sales Forecast by Country (2024-2029) & (K Units)

Table 67. Americas Lithium Battery Vacuum Mixer Revenue Forecast by Country (2024-2029) & (\$ millions)

Table 68. APAC Lithium Battery Vacuum Mixer Sales Forecast by Region (2024-2029) & (K Units)

Table 69. APAC Lithium Battery Vacuum Mixer Revenue Forecast by Region (2024-2029) & (\$ millions)

Table 70. Europe Lithium Battery Vacuum Mixer Sales Forecast by Country (2024-2029) & (K Units)

Table 71. Europe Lithium Battery Vacuum Mixer Revenue Forecast by Country (2024-2029) & (\$ millions)

Table 72. Middle East & Africa Lithium Battery Vacuum Mixer Sales Forecast by Country (2024-2029) & (K Units)

Table 73. Middle East & Africa Lithium Battery Vacuum Mixer Revenue Forecast by Country (2024-2029) & (\$ millions)

Table 74. Global Lithium Battery Vacuum Mixer Sales Forecast by Type (2024-2029) & (K Units)

Table 75. Global Lithium Battery Vacuum Mixer Revenue Forecast by Type (2024-2029) & (\$ Millions)

Table 76. Global Lithium Battery Vacuum Mixer Sales Forecast by Application (2024-2029) & (K Units)

Table 77. Global Lithium Battery Vacuum Mixer Revenue Forecast by Application (2024-2029) & (\$ Millions)

Table 78. ROSS Basic Information, Lithium Battery Vacuum Mixer Manufacturing Base, Sales Area and Its Competitors

Table 79. ROSS Lithium Battery Vacuum Mixer Product Portfolios and Specifications

Table 80. ROSS Lithium Battery Vacuum Mixer Sales (K Units), Revenue (\$ Million),

Price (US\$/Unit) and Gross Margin (2018-2023)

Table 81. ROSS Main Business

Table 82. ROSS Latest Developments

Table 83. B?hler Basic Information, Lithium Battery Vacuum Mixer Manufacturing Base, Sales Area and Its Competitors

Table 84. B?hler Lithium Battery Vacuum Mixer Product Portfolios and Specifications

Table 85. B?hler Lithium Battery Vacuum Mixer Sales (K Units), Revenue (\$ Million),

Price (US\$/Unit) and Gross Margin (2018-2023)

Table 86. B?hler Main Business

Table 87. B?hler Latest Developments



Table 88. SIEHE Group Basic Information, Lithium Battery Vacuum Mixer

Manufacturing Base, Sales Area and Its Competitors

Table 89. SIEHE Group Lithium Battery Vacuum Mixer Product Portfolios and Specifications

Table 90. SIEHE Group Lithium Battery Vacuum Mixer Sales (K Units), Revenue (\$ Million), Price (US\$/Unit) and Gross Margin (2018-2023)

Table 91. SIEHE Group Main Business

Table 92. SIEHE Group Latest Developments

Table 93. Bom Basic Information, Lithium Battery Vacuum Mixer Manufacturing Base,

Sales Area and Its Competitors

Table 94. Bom Lithium Battery Vacuum Mixer Product Portfolios and Specifications

Table 95. Bom Lithium Battery Vacuum Mixer Sales (K Units), Revenue (\$ Million),

Price (US\$/Unit) and Gross Margin (2018-2023)

Table 96. Bom Main Business

Table 97. Bom Latest Developments

Table 98. Tob Machine Basic Information, Lithium Battery Vacuum Mixer Manufacturing

Base, Sales Area and Its Competitors

Table 99. Tob Machine Lithium Battery Vacuum Mixer Product Portfolios and Specifications

Table 100. Tob Machine Lithium Battery Vacuum Mixer Sales (K Units), Revenue (\$ Million), Price (US\$/Unit) and Gross Margin (2018-2023)

Table 101. Tob Machine Main Business

Table 102. Tob Machine Latest Developments

Table 103. CO-NELE Basic Information, Lithium Battery Vacuum Mixer Manufacturing

Base, Sales Area and Its Competitors

Table 104. CO-NELE Lithium Battery Vacuum Mixer Product Portfolios and Specifications

Table 105. CO-NELE Lithium Battery Vacuum Mixer Sales (K Units), Revenue (\$

Million), Price (US\$/Unit) and Gross Margin (2018-2023)

Table 106. CO-NELE Main Business

Table 107. CO-NELE Latest Developments

Table 108. NAURA Technology Basic Information, Lithium Battery Vacuum Mixer

Manufacturing Base, Sales Area and Its Competitors

Table 109. NAURA Technology Lithium Battery Vacuum Mixer Product Portfolios and Specifications

Table 110. NAURA Technology Lithium Battery Vacuum Mixer Sales (K Units),

Revenue (\$ Million), Price (US\$/Unit) and Gross Margin (2018-2023)

Table 111. NAURA Technology Main Business

Table 112. NAURA Technology Latest Developments



Table 113. Orient Basic Information, Lithium Battery Vacuum Mixer Manufacturing Base, Sales Area and Its Competitors

Table 114. Orient Lithium Battery Vacuum Mixer Product Portfolios and Specifications

Table 115. Orient Lithium Battery Vacuum Mixer Sales (K Units), Revenue (\$ Million),

Price (US\$/Unit) and Gross Margin (2018-2023)

Table 116. Orient Main Business

Table 117. Orient Latest Developments

Table 118. Ongoal Conveying Basic Information, Lithium Battery Vacuum Mixer Manufacturing Base, Sales Area and Its Competitors

Table 119. Ongoal Conveying Lithium Battery Vacuum Mixer Product Portfolios and Specifications

Table 120. Ongoal Conveying Lithium Battery Vacuum Mixer Sales (K Units), Revenue (\$ Million), Price (US\$/Unit) and Gross Margin (2018-2023)

Table 121. Ongoal Conveying Main Business

Table 122. Ongoal Conveying Latest Developments

Table 123. Foshan Golden Milky Way Equipment Co., Ltd. Basic Information, Lithium

Battery Vacuum Mixer Manufacturing Base, Sales Area and Its Competitors

Table 124. Foshan Golden Milky Way Equipment Co., Ltd. Lithium Battery Vacuum Mixer Product Portfolios and Specifications

Table 125. Foshan Golden Milky Way Equipment Co., Ltd. Lithium Battery Vacuum Mixer Sales (K Units), Revenue (\$ Million), Price (US\$/Unit) and Gross Margin (2018-2023)

Table 126. Foshan Golden Milky Way Equipment Co., Ltd. Main Business

Table 127. Foshan Golden Milky Way Equipment Co., Ltd. Latest Developments

Table 128. Guangzhou Hongshang Machinery Basic Information, Lithium Battery

Vacuum Mixer Manufacturing Base, Sales Area and Its Competitors

Table 129. Guangzhou Hongshang Machinery Lithium Battery Vacuum Mixer Product Portfolios and Specifications

Table 130. Guangzhou Hongshang Machinery Lithium Battery Vacuum Mixer Sales (K Units), Revenue (\$ Million), Price (US\$/Unit) and Gross Margin (2018-2023)

Table 131. Guangzhou Hongshang Machinery Main Business

Table 132. Guangzhou Hongshang Machinery Latest Developments



List Of Figures

LIST OF FIGURES

- Figure 1. Picture of Lithium Battery Vacuum Mixer
- Figure 2. Lithium Battery Vacuum Mixer Report Years Considered
- Figure 3. Research Objectives
- Figure 4. Research Methodology
- Figure 5. Research Process and Data Source
- Figure 6. Global Lithium Battery Vacuum Mixer Sales Growth Rate 2018-2029 (K Units)
- Figure 7. Global Lithium Battery Vacuum Mixer Revenue Growth Rate 2018-2029 (\$ Millions)
- Figure 8. Lithium Battery Vacuum Mixer Sales by Region (2018, 2022 & 2029) & (\$ Millions)
- Figure 9. Product Picture of Vertical
- Figure 10. Product Picture of Horizontal
- Figure 11. Global Lithium Battery Vacuum Mixer Sales Market Share by Type in 2022
- Figure 12. Global Lithium Battery Vacuum Mixer Revenue Market Share by Type (2018-2023)
- Figure 13. Lithium Battery Vacuum Mixer Consumed in Dry Mix
- Figure 14. Global Lithium Battery Vacuum Mixer Market: Dry Mix (2018-2023) & (K Units)
- Figure 15. Lithium Battery Vacuum Mixer Consumed in Wet Mix
- Figure 16. Global Lithium Battery Vacuum Mixer Market: Wet Mix (2018-2023) & (K Units)
- Figure 17. Global Lithium Battery Vacuum Mixer Sales Market Share by Application (2022)
- Figure 18. Global Lithium Battery Vacuum Mixer Revenue Market Share by Application in 2022
- Figure 19. Lithium Battery Vacuum Mixer Sales Market by Company in 2022 (K Units)
- Figure 20. Global Lithium Battery Vacuum Mixer Sales Market Share by Company in 2022
- Figure 21. Lithium Battery Vacuum Mixer Revenue Market by Company in 2022 (\$ Million)
- Figure 22. Global Lithium Battery Vacuum Mixer Revenue Market Share by Company in 2022
- Figure 23. Global Lithium Battery Vacuum Mixer Sales Market Share by Geographic Region (2018-2023)
- Figure 24. Global Lithium Battery Vacuum Mixer Revenue Market Share by Geographic



- Region in 2022
- Figure 25. Americas Lithium Battery Vacuum Mixer Sales 2018-2023 (K Units)
- Figure 26. Americas Lithium Battery Vacuum Mixer Revenue 2018-2023 (\$ Millions)
- Figure 27. APAC Lithium Battery Vacuum Mixer Sales 2018-2023 (K Units)
- Figure 28. APAC Lithium Battery Vacuum Mixer Revenue 2018-2023 (\$ Millions)
- Figure 29. Europe Lithium Battery Vacuum Mixer Sales 2018-2023 (K Units)
- Figure 30. Europe Lithium Battery Vacuum Mixer Revenue 2018-2023 (\$ Millions)
- Figure 31. Middle East & Africa Lithium Battery Vacuum Mixer Sales 2018-2023 (K Units)
- Figure 32. Middle East & Africa Lithium Battery Vacuum Mixer Revenue 2018-2023 (\$ Millions)
- Figure 33. Americas Lithium Battery Vacuum Mixer Sales Market Share by Country in 2022
- Figure 34. Americas Lithium Battery Vacuum Mixer Revenue Market Share by Country in 2022
- Figure 35. Americas Lithium Battery Vacuum Mixer Sales Market Share by Type (2018-2023)
- Figure 36. Americas Lithium Battery Vacuum Mixer Sales Market Share by Application (2018-2023)
- Figure 37. United States Lithium Battery Vacuum Mixer Revenue Growth 2018-2023 (\$ Millions)
- Figure 38. Canada Lithium Battery Vacuum Mixer Revenue Growth 2018-2023 (\$ Millions)
- Figure 39. Mexico Lithium Battery Vacuum Mixer Revenue Growth 2018-2023 (\$ Millions)
- Figure 40. Brazil Lithium Battery Vacuum Mixer Revenue Growth 2018-2023 (\$ Millions)
- Figure 41. APAC Lithium Battery Vacuum Mixer Sales Market Share by Region in 2022
- Figure 42. APAC Lithium Battery Vacuum Mixer Revenue Market Share by Regions in 2022
- Figure 43. APAC Lithium Battery Vacuum Mixer Sales Market Share by Type (2018-2023)
- Figure 44. APAC Lithium Battery Vacuum Mixer Sales Market Share by Application (2018-2023)
- Figure 45. China Lithium Battery Vacuum Mixer Revenue Growth 2018-2023 (\$ Millions)
- Figure 46. Japan Lithium Battery Vacuum Mixer Revenue Growth 2018-2023 (\$ Millions)
- Figure 47. South Korea Lithium Battery Vacuum Mixer Revenue Growth 2018-2023 (\$ Millions)
- Figure 48. Southeast Asia Lithium Battery Vacuum Mixer Revenue Growth 2018-2023



(\$ Millions)

- Figure 49. India Lithium Battery Vacuum Mixer Revenue Growth 2018-2023 (\$ Millions)
- Figure 50. Australia Lithium Battery Vacuum Mixer Revenue Growth 2018-2023 (\$ Millions)
- Figure 51. China Taiwan Lithium Battery Vacuum Mixer Revenue Growth 2018-2023 (\$ Millions)
- Figure 52. Europe Lithium Battery Vacuum Mixer Sales Market Share by Country in 2022
- Figure 53. Europe Lithium Battery Vacuum Mixer Revenue Market Share by Country in 2022
- Figure 54. Europe Lithium Battery Vacuum Mixer Sales Market Share by Type (2018-2023)
- Figure 55. Europe Lithium Battery Vacuum Mixer Sales Market Share by Application (2018-2023)
- Figure 56. Germany Lithium Battery Vacuum Mixer Revenue Growth 2018-2023 (\$ Millions)
- Figure 57. France Lithium Battery Vacuum Mixer Revenue Growth 2018-2023 (\$ Millions)
- Figure 58. UK Lithium Battery Vacuum Mixer Revenue Growth 2018-2023 (\$ Millions)
- Figure 59. Italy Lithium Battery Vacuum Mixer Revenue Growth 2018-2023 (\$ Millions)
- Figure 60. Russia Lithium Battery Vacuum Mixer Revenue Growth 2018-2023 (\$ Millions)
- Figure 61. Middle East & Africa Lithium Battery Vacuum Mixer Sales Market Share by Country in 2022
- Figure 62. Middle East & Africa Lithium Battery Vacuum Mixer Revenue Market Share by Country in 2022
- Figure 63. Middle East & Africa Lithium Battery Vacuum Mixer Sales Market Share by Type (2018-2023)
- Figure 64. Middle East & Africa Lithium Battery Vacuum Mixer Sales Market Share by Application (2018-2023)
- Figure 65. Egypt Lithium Battery Vacuum Mixer Revenue Growth 2018-2023 (\$ Millions)
- Figure 66. South Africa Lithium Battery Vacuum Mixer Revenue Growth 2018-2023 (\$ Millions)
- Figure 67. Israel Lithium Battery Vacuum Mixer Revenue Growth 2018-2023 (\$ Millions)
- Figure 68. Turkey Lithium Battery Vacuum Mixer Revenue Growth 2018-2023 (\$ Millions)
- Figure 69. GCC Country Lithium Battery Vacuum Mixer Revenue Growth 2018-2023 (\$ Millions)
- Figure 70. Manufacturing Cost Structure Analysis of Lithium Battery Vacuum Mixer in



2022

Figure 71. Manufacturing Process Analysis of Lithium Battery Vacuum Mixer

Figure 72. Industry Chain Structure of Lithium Battery Vacuum Mixer

Figure 73. Channels of Distribution

Figure 74. Global Lithium Battery Vacuum Mixer Sales Market Forecast by Region (2024-2029)

Figure 75. Global Lithium Battery Vacuum Mixer Revenue Market Share Forecast by Region (2024-2029)

Figure 76. Global Lithium Battery Vacuum Mixer Sales Market Share Forecast by Type (2024-2029)

Figure 77. Global Lithium Battery Vacuum Mixer Revenue Market Share Forecast by Type (2024-2029)

Figure 78. Global Lithium Battery Vacuum Mixer Sales Market Share Forecast by Application (2024-2029)

Figure 79. Global Lithium Battery Vacuum Mixer Revenue Market Share Forecast by Application (2024-2029)



I would like to order

Product name: Global Lithium Battery Vacuum Mixer Market Growth 2023-2029

Product link: https://marketpublishers.com/r/G39938C854B1EN.html

Price: US\$ 3,660.00 (Single User License / Electronic Delivery)

If you want to order Corporate License or Hard Copy, please, contact our Customer

Service:

info@marketpublishers.com

Payment

First name:

To pay by Credit Card (Visa, MasterCard, American Express, PayPal), please, click button on product page https://marketpublishers.com/r/G39938C854B1EN.html

To pay by Wire Transfer, please, fill in your contact details in the form below:

Last name:	
Email:	
Company:	
Address:	
City:	
Zip code:	
Country:	
Tel:	
Fax:	
Your message:	
	**All fields are required
	Custumer signature

To place an order via fax simply print this form, fill in the information below and fax the completed form to +44 20 7900 3970

& Conditions at https://marketpublishers.com/docs/terms.html

Please, note that by ordering from marketpublishers.com you are agreeing to our Terms