

Global Lithium Battery Manufacturing and Assembly Equipment Market Growth 2024-2030

https://marketpublishers.com/r/G461DF736B3EEN.html

Date: October 2024

Pages: 153

Price: US\$ 3,660.00 (Single User License)

ID: G461DF736B3EEN

Abstracts

The report requires updating with new data and is sent in 48 hours after order is placed.

According to our LPI (LP Information) latest study, the global Lithium Battery Manufacturing and Assembly Equipment market size was valued at US\$ 1735.9 million in 2023. With growing demand in downstream market, the Lithium Battery Manufacturing and Assembly Equipment is forecast to a readjusted size of US\$ 2243.8 million by 2030 with a CAGR of 3.7% during review period.

The research report highlights the growth potential of the global Lithium Battery Manufacturing and Assembly Equipment market. Lithium Battery Manufacturing and Assembly Equipment are expected to show stable growth in the future market. However, product differentiation, reducing costs, and supply chain optimization remain crucial for the widespread adoption of Lithium Battery Manufacturing and Assembly Equipment. Market players need to invest in research and development, forge strategic partnerships, and align their offerings with evolving consumer preferences to capitalize on the immense opportunities presented by the Lithium Battery Manufacturing and Assembly Equipment market.

China's policy on lithium-ion batteries mainly focuses on lithium-ion batteries. In 2015, in order to strengthen the management of lithium-ion battery industry and improve the development level of the industry, China formulated the Standard of Lithium-ion Battery Industry. the global sales of new energy vehicles reached 10.8 million units in 2022, with a year-on-year increase of 61.6%. In 2022, China new energy vehicle sales reached 6.8 million units, and the global share increased to 63.6%. In Q4 2022, sales penetration rate of China's new energy vehicle reached 27%, while the global average penetration rate was only 15%. Europe penetration was 19%, and North America



penetration rate was only 6%. Lithium batteries will fully benefit from the high growth of downstream demand. According to the Ministry of Industry and Information Technology, China's lithium-ion battery production reached 750 GWh in 2022, up more than 130 percent year on year. Among them, the output of lithium energy storage battery exceeded 100 GWh, and the total output value of the industry exceeded 1.2 trillion yuan. The industrial application of lithium battery was also growing rapidly. In 2022, the loading capacity of new energy vehicle power battery was about 295 GWh, and the new energy vehicle power battery was about 295 GWh. According to our research, in 2022, the overall global lithium-ion battery shipments were 957GWh, a year-on-year increase of 70%. Global vehicle power battery (EV LIB) shipments were 684GWh, a year-on-year increase of 84%; Energy storage battery (ESS LIB) shipments were 159.3GWh, a year-on-year increase of 140%.

Key Features:

The report on Lithium Battery Manufacturing and Assembly Equipment market reflects various aspects and provide valuable insights into the industry.

Market Size and Growth: The research report provide an overview of the current size and growth of the Lithium Battery Manufacturing and Assembly Equipment market. It may include historical data, market segmentation by Type (e.g., Pretreatment, Cell Assembly), and regional breakdowns.

Market Drivers and Challenges: The report can identify and analyse the factors driving the growth of the Lithium Battery Manufacturing and Assembly Equipment market, such as government regulations, environmental concerns, technological advancements, and changing consumer preferences. It can also highlight the challenges faced by the industry, including infrastructure limitations, range anxiety, and high upfront costs.

Competitive Landscape: The research report provides analysis of the competitive landscape within the Lithium Battery Manufacturing and Assembly Equipment market. It includes profiles of key players, their market share, strategies, and product offerings. The report can also highlight emerging players and their potential impact on the market.

Technological Developments: The research report can delve into the latest technological developments in the Lithium Battery Manufacturing and Assembly Equipment industry. This include advancements in Lithium Battery Manufacturing and Assembly Equipment technology, Lithium Battery Manufacturing and Assembly Equipment new entrants, Lithium Battery Manufacturing and Assembly Equipment new



investment, and other innovations that are shaping the future of Lithium Battery Manufacturing and Assembly Equipment.

Downstream Procumbent Preference: The report can shed light on customer procumbent behaviour and adoption trends in the Lithium Battery Manufacturing and Assembly Equipment market. It includes factors influencing customer 'purchasing decisions, preferences for Lithium Battery Manufacturing and Assembly Equipment product.

Government Policies and Incentives: The research report analyse the impact of government policies and incentives on the Lithium Battery Manufacturing and Assembly Equipment market. This may include an assessment of regulatory frameworks, subsidies, tax incentives, and other measures aimed at promoting Lithium Battery Manufacturing and Assembly Equipment market. The report also evaluates the effectiveness of these policies in driving market growth.

Environmental Impact and Sustainability: The research report assess the environmental impact and sustainability aspects of the Lithium Battery Manufacturing and Assembly Equipment market.

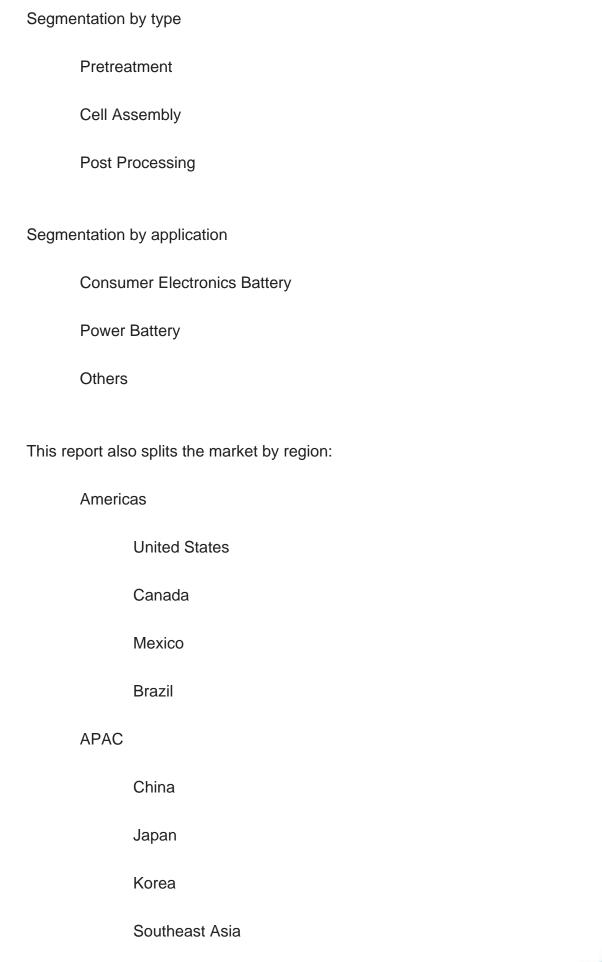
Market Forecasts and Future Outlook: Based on the analysis conducted, the research report provide market forecasts and outlook for the Lithium Battery Manufacturing and Assembly Equipment industry. This includes projections of market size, growth rates, regional trends, and predictions on technological advancements and policy developments.

Recommendations and Opportunities: The report conclude with recommendations for industry stakeholders, policymakers, and investors. It highlights potential opportunities for market players to capitalize on emerging trends, overcome challenges, and contribute to the growth and development of the Lithium Battery Manufacturing and Assembly Equipment market.

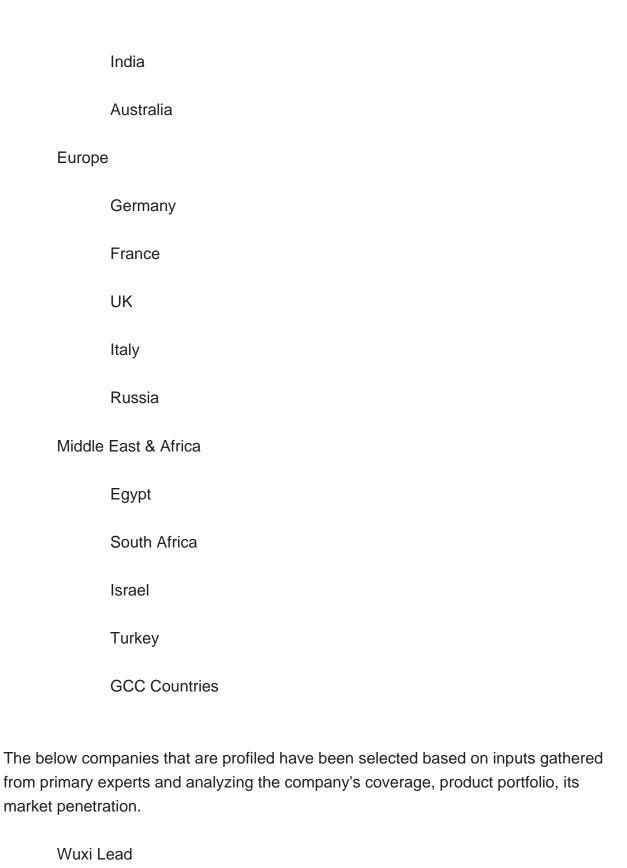
Market Segmentation:

Lithium Battery Manufacturing and Assembly Equipment market is split by Type and by Application. For the period 2019-2030, the growth among segments provides accurate calculations and forecasts for consumption value by Type, and by Application in terms of volume and value.





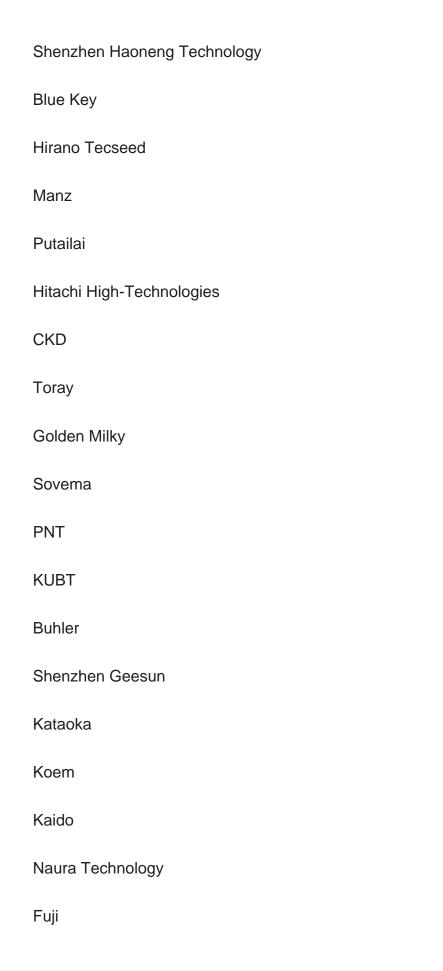




Yinghe Technology

CHR







Guangzhou Kinte		
Nishimura Mfg		
CIS		
Techland		
Asada		
Breyer		
Nagano Automation		
Ingecal		
Key Questions Addressed in this Report		
What is the 10-year outlook for the global Lithium Battery Manufacturing and Assembly Equipment market?		
What factors are driving Lithium Battery Manufacturing and Assembly Equipment market growth, globally and by region?		
Which technologies are poised for the fastest growth by market and region?		
How do Lithium Battery Manufacturing and Assembly Equipment market opportunities vary by end market size?		
How does Lithium Battery Manufacturing and Assembly Equipment break out type, application?		



Contents

1 SCOPE OF THE REPORT

- 1.1 Market Introduction
- 1.2 Years Considered
- 1.3 Research Objectives
- 1.4 Market Research Methodology
- 1.5 Research Process and Data Source
- 1.6 Economic Indicators
- 1.7 Currency Considered
- 1.8 Market Estimation Caveats

2 EXECUTIVE SUMMARY

- 2.1 World Market Overview
- 2.1.1 Global Lithium Battery Manufacturing and Assembly Equipment Annual Sales 2019-2030
- 2.1.2 World Current & Future Analysis for Lithium Battery Manufacturing and Assembly Equipment by Geographic Region, 2019, 2023 & 2030
- 2.1.3 World Current & Future Analysis for Lithium Battery Manufacturing and Assembly Equipment by Country/Region, 2019, 2023 & 2030
- 2.2 Lithium Battery Manufacturing and Assembly Equipment Segment by Type
 - 2.2.1 Pretreatment
 - 2.2.2 Cell Assembly
 - 2.2.3 Post Processing
- 2.3 Lithium Battery Manufacturing and Assembly Equipment Sales by Type
- 2.3.1 Global Lithium Battery Manufacturing and Assembly Equipment Sales Market Share by Type (2019-2024)
- 2.3.2 Global Lithium Battery Manufacturing and Assembly Equipment Revenue and Market Share by Type (2019-2024)
- 2.3.3 Global Lithium Battery Manufacturing and Assembly Equipment Sale Price by Type (2019-2024)
- 2.4 Lithium Battery Manufacturing and Assembly Equipment Segment by Application
 - 2.4.1 Consumer Electronics Battery
 - 2.4.2 Power Battery
 - 2.4.3 Others
- 2.5 Lithium Battery Manufacturing and Assembly Equipment Sales by Application
- 2.5.1 Global Lithium Battery Manufacturing and Assembly Equipment Sale Market



Share by Application (2019-2024)

- 2.5.2 Global Lithium Battery Manufacturing and Assembly Equipment Revenue and Market Share by Application (2019-2024)
- 2.5.3 Global Lithium Battery Manufacturing and Assembly Equipment Sale Price by Application (2019-2024)

3 GLOBAL LITHIUM BATTERY MANUFACTURING AND ASSEMBLY EQUIPMENT BY COMPANY

- 3.1 Global Lithium Battery Manufacturing and Assembly Equipment Breakdown Data by Company
- 3.1.1 Global Lithium Battery Manufacturing and Assembly Equipment Annual Sales by Company (2019-2024)
- 3.1.2 Global Lithium Battery Manufacturing and Assembly Equipment Sales Market Share by Company (2019-2024)
- 3.2 Global Lithium Battery Manufacturing and Assembly Equipment Annual Revenue by Company (2019-2024)
- 3.2.1 Global Lithium Battery Manufacturing and Assembly Equipment Revenue by Company (2019-2024)
- 3.2.2 Global Lithium Battery Manufacturing and Assembly Equipment Revenue Market Share by Company (2019-2024)
- 3.3 Global Lithium Battery Manufacturing and Assembly Equipment Sale Price by Company
- 3.4 Key Manufacturers Lithium Battery Manufacturing and Assembly Equipment Producing Area Distribution, Sales Area, Product Type
- 3.4.1 Key Manufacturers Lithium Battery Manufacturing and Assembly Equipment Product Location Distribution
- 3.4.2 Players Lithium Battery Manufacturing and Assembly Equipment Products Offered
- 3.5 Market Concentration Rate Analysis
 - 3.5.1 Competition Landscape Analysis
- 3.5.2 Concentration Ratio (CR3, CR5 and CR10) & (2019-2024)
- 3.6 New Products and Potential Entrants
- 3.7 Mergers & Acquisitions, Expansion

4 WORLD HISTORIC REVIEW FOR LITHIUM BATTERY MANUFACTURING AND ASSEMBLY EQUIPMENT BY GEOGRAPHIC REGION

4.1 World Historic Lithium Battery Manufacturing and Assembly Equipment Market Size



- by Geographic Region (2019-2024)
- 4.1.1 Global Lithium Battery Manufacturing and Assembly Equipment Annual Sales by Geographic Region (2019-2024)
- 4.1.2 Global Lithium Battery Manufacturing and Assembly Equipment Annual Revenue by Geographic Region (2019-2024)
- 4.2 World Historic Lithium Battery Manufacturing and Assembly Equipment Market Size by Country/Region (2019-2024)
- 4.2.1 Global Lithium Battery Manufacturing and Assembly Equipment Annual Sales by Country/Region (2019-2024)
- 4.2.2 Global Lithium Battery Manufacturing and Assembly Equipment Annual Revenue by Country/Region (2019-2024)
- 4.3 Americas Lithium Battery Manufacturing and Assembly Equipment Sales Growth
- 4.4 APAC Lithium Battery Manufacturing and Assembly Equipment Sales Growth
- 4.5 Europe Lithium Battery Manufacturing and Assembly Equipment Sales Growth
- 4.6 Middle East & Africa Lithium Battery Manufacturing and Assembly Equipment Sales Growth

5 AMERICAS

- 5.1 Americas Lithium Battery Manufacturing and Assembly Equipment Sales by Country
- 5.1.1 Americas Lithium Battery Manufacturing and Assembly Equipment Sales by Country (2019-2024)
- 5.1.2 Americas Lithium Battery Manufacturing and Assembly Equipment Revenue by Country (2019-2024)
- 5.2 Americas Lithium Battery Manufacturing and Assembly Equipment Sales by Type
- 5.3 Americas Lithium Battery Manufacturing and Assembly Equipment Sales by Application
- 5.4 United States
- 5.5 Canada
- 5.6 Mexico
- 5.7 Brazil

6 APAC

- 6.1 APAC Lithium Battery Manufacturing and Assembly Equipment Sales by Region
- 6.1.1 APAC Lithium Battery Manufacturing and Assembly Equipment Sales by Region (2019-2024)
- 6.1.2 APAC Lithium Battery Manufacturing and Assembly Equipment Revenue by Region (2019-2024)



- 6.2 APAC Lithium Battery Manufacturing and Assembly Equipment Sales by Type
- 6.3 APAC Lithium Battery Manufacturing and Assembly Equipment Sales by Application
- 6.4 China
- 6.5 Japan
- 6.6 South Korea
- 6.7 Southeast Asia
- 6.8 India
- 6.9 Australia
- 6.10 China Taiwan

7 EUROPE

- 7.1 Europe Lithium Battery Manufacturing and Assembly Equipment by Country
- 7.1.1 Europe Lithium Battery Manufacturing and Assembly Equipment Sales by Country (2019-2024)
- 7.1.2 Europe Lithium Battery Manufacturing and Assembly Equipment Revenue by Country (2019-2024)
- 7.2 Europe Lithium Battery Manufacturing and Assembly Equipment Sales by Type
- 7.3 Europe Lithium Battery Manufacturing and Assembly Equipment Sales by Application
- 7.4 Germany
- 7.5 France
- 7.6 UK
- 7.7 Italy
- 7.8 Russia

8 MIDDLE EAST & AFRICA

- 8.1 Middle East & Africa Lithium Battery Manufacturing and Assembly Equipment by Country
- 8.1.1 Middle East & Africa Lithium Battery Manufacturing and Assembly Equipment Sales by Country (2019-2024)
- 8.1.2 Middle East & Africa Lithium Battery Manufacturing and Assembly Equipment Revenue by Country (2019-2024)
- 8.2 Middle East & Africa Lithium Battery Manufacturing and Assembly Equipment Sales by Type
- 8.3 Middle East & Africa Lithium Battery Manufacturing and Assembly Equipment Sales by Application
- 8.4 Egypt



- 8.5 South Africa
- 8.6 Israel
- 8.7 Turkey
- 8.8 GCC Countries

9 MARKET DRIVERS, CHALLENGES AND TRENDS

- 9.1 Market Drivers & Growth Opportunities
- 9.2 Market Challenges & Risks
- 9.3 Industry Trends

10 MANUFACTURING COST STRUCTURE ANALYSIS

- 10.1 Raw Material and Suppliers
- 10.2 Manufacturing Cost Structure Analysis of Lithium Battery Manufacturing and Assembly Equipment
- 10.3 Manufacturing Process Analysis of Lithium Battery Manufacturing and Assembly Equipment
- 10.4 Industry Chain Structure of Lithium Battery Manufacturing and Assembly Equipment

11 MARKETING, DISTRIBUTORS AND CUSTOMER

- 11.1 Sales Channel
 - 11.1.1 Direct Channels
 - 11.1.2 Indirect Channels
- 11.2 Lithium Battery Manufacturing and Assembly Equipment Distributors
- 11.3 Lithium Battery Manufacturing and Assembly Equipment Customer

12 WORLD FORECAST REVIEW FOR LITHIUM BATTERY MANUFACTURING AND ASSEMBLY EQUIPMENT BY GEOGRAPHIC REGION

- 12.1 Global Lithium Battery Manufacturing and Assembly Equipment Market Size Forecast by Region
- 12.1.1 Global Lithium Battery Manufacturing and Assembly Equipment Forecast by Region (2025-2030)
- 12.1.2 Global Lithium Battery Manufacturing and Assembly Equipment Annual Revenue Forecast by Region (2025-2030)
- 12.2 Americas Forecast by Country



- 12.3 APAC Forecast by Region
- 12.4 Europe Forecast by Country
- 12.5 Middle East & Africa Forecast by Country
- 12.6 Global Lithium Battery Manufacturing and Assembly Equipment Forecast by Type
- 12.7 Global Lithium Battery Manufacturing and Assembly Equipment Forecast by Application

13 KEY PLAYERS ANALYSIS

- 13.1 Wuxi Lead
 - 13.1.1 Wuxi Lead Company Information
- 13.1.2 Wuxi Lead Lithium Battery Manufacturing and Assembly Equipment Product Portfolios and Specifications
- 13.1.3 Wuxi Lead Lithium Battery Manufacturing and Assembly Equipment Sales, Revenue, Price and Gross Margin (2019-2024)
 - 13.1.4 Wuxi Lead Main Business Overview
 - 13.1.5 Wuxi Lead Latest Developments
- 13.2 Yinghe Technology
 - 13.2.1 Yinghe Technology Company Information
- 13.2.2 Yinghe Technology Lithium Battery Manufacturing and Assembly Equipment Product Portfolios and Specifications
- 13.2.3 Yinghe Technology Lithium Battery Manufacturing and Assembly Equipment Sales, Revenue, Price and Gross Margin (2019-2024)
 - 13.2.4 Yinghe Technology Main Business Overview
- 13.2.5 Yinghe Technology Latest Developments
- 13.3 CHR
 - 13.3.1 CHR Company Information
- 13.3.2 CHR Lithium Battery Manufacturing and Assembly Equipment Product Portfolios and Specifications
- 13.3.3 CHR Lithium Battery Manufacturing and Assembly Equipment Sales, Revenue, Price and Gross Margin (2019-2024)
 - 13.3.4 CHR Main Business Overview
 - 13.3.5 CHR Latest Developments
- 13.4 Shenzhen Haoneng Technology
 - 13.4.1 Shenzhen Haoneng Technology Company Information
- 13.4.2 Shenzhen Haoneng Technology Lithium Battery Manufacturing and Assembly Equipment Product Portfolios and Specifications
- 13.4.3 Shenzhen Haoneng Technology Lithium Battery Manufacturing and Assembly Equipment Sales, Revenue, Price and Gross Margin (2019-2024)



- 13.4.4 Shenzhen Haoneng Technology Main Business Overview
- 13.4.5 Shenzhen Haoneng Technology Latest Developments
- 13.5 Blue Key
 - 13.5.1 Blue Key Company Information
- 13.5.2 Blue Key Lithium Battery Manufacturing and Assembly Equipment Product Portfolios and Specifications
- 13.5.3 Blue Key Lithium Battery Manufacturing and Assembly Equipment Sales,

Revenue, Price and Gross Margin (2019-2024)

- 13.5.4 Blue Key Main Business Overview
- 13.5.5 Blue Key Latest Developments
- 13.6 Hirano Tecseed
 - 13.6.1 Hirano Tecseed Company Information
- 13.6.2 Hirano Tecseed Lithium Battery Manufacturing and Assembly Equipment

Product Portfolios and Specifications

13.6.3 Hirano Tecseed Lithium Battery Manufacturing and Assembly Equipment Sales,

Revenue, Price and Gross Margin (2019-2024)

- 13.6.4 Hirano Tecseed Main Business Overview
- 13.6.5 Hirano Tecseed Latest Developments
- 13.7 Manz
- 13.7.1 Manz Company Information
- 13.7.2 Manz Lithium Battery Manufacturing and Assembly Equipment Product

Portfolios and Specifications

13.7.3 Manz Lithium Battery Manufacturing and Assembly Equipment Sales, Revenue,

Price and Gross Margin (2019-2024)

- 13.7.4 Manz Main Business Overview
- 13.7.5 Manz Latest Developments
- 13.8 Putailai
 - 13.8.1 Putailai Company Information
- 13.8.2 Putailai Lithium Battery Manufacturing and Assembly Equipment Product

Portfolios and Specifications

13.8.3 Putailai Lithium Battery Manufacturing and Assembly Equipment Sales,

Revenue, Price and Gross Margin (2019-2024)

- 13.8.4 Putailai Main Business Overview
- 13.8.5 Putailai Latest Developments
- 13.9 Hitachi High-Technologies
 - 13.9.1 Hitachi High-Technologies Company Information
 - 13.9.2 Hitachi High-Technologies Lithium Battery Manufacturing and Assembly

Equipment Product Portfolios and Specifications

13.9.3 Hitachi High-Technologies Lithium Battery Manufacturing and Assembly



Equipment Sales, Revenue, Price and Gross Margin (2019-2024)

13.9.4 Hitachi High-Technologies Main Business Overview

13.9.5 Hitachi High-Technologies Latest Developments

13.10 CKD

13.10.1 CKD Company Information

13.10.2 CKD Lithium Battery Manufacturing and Assembly Equipment Product

Portfolios and Specifications

13.10.3 CKD Lithium Battery Manufacturing and Assembly Equipment Sales,

Revenue, Price and Gross Margin (2019-2024)

13.10.4 CKD Main Business Overview

13.10.5 CKD Latest Developments

13.11 Toray

13.11.1 Toray Company Information

13.11.2 Toray Lithium Battery Manufacturing and Assembly Equipment Product

Portfolios and Specifications

13.11.3 Toray Lithium Battery Manufacturing and Assembly Equipment Sales,

Revenue, Price and Gross Margin (2019-2024)

13.11.4 Toray Main Business Overview

13.11.5 Toray Latest Developments

13.12 Golden Milky

13.12.1 Golden Milky Company Information

13.12.2 Golden Milky Lithium Battery Manufacturing and Assembly Equipment Product

Portfolios and Specifications

13.12.3 Golden Milky Lithium Battery Manufacturing and Assembly Equipment Sales,

Revenue, Price and Gross Margin (2019-2024)

13.12.4 Golden Milky Main Business Overview

13.12.5 Golden Milky Latest Developments

13.13 Sovema

13.13.1 Sovema Company Information

13.13.2 Sovema Lithium Battery Manufacturing and Assembly Equipment Product

Portfolios and Specifications

13.13.3 Sovema Lithium Battery Manufacturing and Assembly Equipment Sales,

Revenue, Price and Gross Margin (2019-2024)

13.13.4 Sovema Main Business Overview

13.13.5 Sovema Latest Developments

13.14 PNT

13.14.1 PNT Company Information

13.14.2 PNT Lithium Battery Manufacturing and Assembly Equipment Product

Portfolios and Specifications



13.14.3 PNT Lithium Battery Manufacturing and Assembly Equipment Sales, Revenue, Price and Gross Margin (2019-2024)

13.14.4 PNT Main Business Overview

13.14.5 PNT Latest Developments

13.15 KUBT

13.15.1 KUBT Company Information

13.15.2 KUBT Lithium Battery Manufacturing and Assembly Equipment Product Portfolios and Specifications

13.15.3 KUBT Lithium Battery Manufacturing and Assembly Equipment Sales,

Revenue, Price and Gross Margin (2019-2024)

13.15.4 KUBT Main Business Overview

13.15.5 KUBT Latest Developments

13.16 Buhler

13.16.1 Buhler Company Information

13.16.2 Buhler Lithium Battery Manufacturing and Assembly Equipment Product Portfolios and Specifications

13.16.3 Buhler Lithium Battery Manufacturing and Assembly Equipment Sales,

Revenue, Price and Gross Margin (2019-2024)

13.16.4 Buhler Main Business Overview

13.16.5 Buhler Latest Developments

13.17 Shenzhen Geesun

13.17.1 Shenzhen Geesun Company Information

13.17.2 Shenzhen Geesun Lithium Battery Manufacturing and Assembly Equipment Product Portfolios and Specifications

13.17.3 Shenzhen Geesun Lithium Battery Manufacturing and Assembly Equipment Sales, Revenue, Price and Gross Margin (2019-2024)

13.17.4 Shenzhen Geesun Main Business Overview

13.17.5 Shenzhen Geesun Latest Developments

13.18 Kataoka

13.18.1 Kataoka Company Information

13.18.2 Kataoka Lithium Battery Manufacturing and Assembly Equipment Product Portfolios and Specifications

13.18.3 Kataoka Lithium Battery Manufacturing and Assembly Equipment Sales,

Revenue, Price and Gross Margin (2019-2024)

13.18.4 Kataoka Main Business Overview

13.18.5 Kataoka Latest Developments

13.19 Koem

13.19.1 Koem Company Information

13.19.2 Koem Lithium Battery Manufacturing and Assembly Equipment Product



Portfolios and Specifications

13.19.3 Koem Lithium Battery Manufacturing and Assembly Equipment Sales,

Revenue, Price and Gross Margin (2019-2024)

13.19.4 Koem Main Business Overview

13.19.5 Koem Latest Developments

13.20 Kaido

13.20.1 Kaido Company Information

13.20.2 Kaido Lithium Battery Manufacturing and Assembly Equipment Product

Portfolios and Specifications

13.20.3 Kaido Lithium Battery Manufacturing and Assembly Equipment Sales,

Revenue, Price and Gross Margin (2019-2024)

13.20.4 Kaido Main Business Overview

13.20.5 Kaido Latest Developments

13.21 Naura Technology

13.21.1 Naura Technology Company Information

13.21.2 Naura Technology Lithium Battery Manufacturing and Assembly Equipment

Product Portfolios and Specifications

13.21.3 Naura Technology Lithium Battery Manufacturing and Assembly Equipment

Sales, Revenue, Price and Gross Margin (2019-2024)

13.21.4 Naura Technology Main Business Overview

13.21.5 Naura Technology Latest Developments

13.22 Fuji

13.22.1 Fuji Company Information

13.22.2 Fuji Lithium Battery Manufacturing and Assembly Equipment Product

Portfolios and Specifications

13.22.3 Fuji Lithium Battery Manufacturing and Assembly Equipment Sales, Revenue,

Price and Gross Margin (2019-2024)

13.22.4 Fuji Main Business Overview

13.22.5 Fuji Latest Developments

13.23 Guangzhou Kinte

13.23.1 Guangzhou Kinte Company Information

13.23.2 Guangzhou Kinte Lithium Battery Manufacturing and Assembly Equipment

Product Portfolios and Specifications

13.23.3 Guangzhou Kinte Lithium Battery Manufacturing and Assembly Equipment

Sales, Revenue, Price and Gross Margin (2019-2024)

13.23.4 Guangzhou Kinte Main Business Overview

13.23.5 Guangzhou Kinte Latest Developments

13.24 Nishimura Mfg

13.24.1 Nishimura Mfg Company Information



13.24.2 Nishimura Mfg Lithium Battery Manufacturing and Assembly Equipment Product Portfolios and Specifications

13.24.3 Nishimura Mfg Lithium Battery Manufacturing and Assembly Equipment Sales,

Revenue, Price and Gross Margin (2019-2024)

13.24.4 Nishimura Mfg Main Business Overview

13.24.5 Nishimura Mfg Latest Developments

13.25 CIS

13.25.1 CIS Company Information

13.25.2 CIS Lithium Battery Manufacturing and Assembly Equipment Product

Portfolios and Specifications

13.25.3 CIS Lithium Battery Manufacturing and Assembly Equipment Sales, Revenue,

Price and Gross Margin (2019-2024)

13.25.4 CIS Main Business Overview

13.25.5 CIS Latest Developments

13.26 Techland

13.26.1 Techland Company Information

13.26.2 Techland Lithium Battery Manufacturing and Assembly Equipment Product

Portfolios and Specifications

13.26.3 Techland Lithium Battery Manufacturing and Assembly Equipment Sales,

Revenue, Price and Gross Margin (2019-2024)

13.26.4 Techland Main Business Overview

13.26.5 Techland Latest Developments

13.27 Asada

13.27.1 Asada Company Information

13.27.2 Asada Lithium Battery Manufacturing and Assembly Equipment Product

Portfolios and Specifications

13.27.3 Asada Lithium Battery Manufacturing and Assembly Equipment Sales,

Revenue, Price and Gross Margin (2019-2024)

13.27.4 Asada Main Business Overview

13.27.5 Asada Latest Developments

13.28 Breyer

13.28.1 Breyer Company Information

13.28.2 Breyer Lithium Battery Manufacturing and Assembly Equipment Product

Portfolios and Specifications

13.28.3 Breyer Lithium Battery Manufacturing and Assembly Equipment Sales,

Revenue, Price and Gross Margin (2019-2024)

13.28.4 Breyer Main Business Overview

13.28.5 Breyer Latest Developments

13.29 Nagano Automation



- 13.29.1 Nagano Automation Company Information
- 13.29.2 Nagano Automation Lithium Battery Manufacturing and Assembly Equipment Product Portfolios and Specifications
- 13.29.3 Nagano Automation Lithium Battery Manufacturing and Assembly Equipment Sales, Revenue, Price and Gross Margin (2019-2024)
 - 13.29.4 Nagano Automation Main Business Overview
 - 13.29.5 Nagano Automation Latest Developments
- 13.30 Ingecal
 - 13.30.1 Ingecal Company Information
- 13.30.2 Ingecal Lithium Battery Manufacturing and Assembly Equipment Product Portfolios and Specifications
- 13.30.3 Ingecal Lithium Battery Manufacturing and Assembly Equipment Sales,
- Revenue, Price and Gross Margin (2019-2024)
 - 13.30.4 Ingecal Main Business Overview
 - 13.30.5 Ingecal Latest Developments

14 RESEARCH FINDINGS AND CONCLUSION



List Of Tables

LIST OF TABLES

Table 1. Lithium Battery Manufacturing and Assembly Equipment Annual Sales CAGR by Geographic Region (2019, 2023 & 2030) & (\$ millions)

Table 2. Lithium Battery Manufacturing and Assembly Equipment Annual Sales CAGR by Country/Region (2019, 2023 & 2030) & (\$ millions)

Table 3. Major Players of Pretreatment

Table 4. Major Players of Cell Assembly

Table 5. Major Players of Post Processing

Table 6. Global Lithium Battery Manufacturing and Assembly Equipment Sales by Type (2019-2024) & (Units)

Table 7. Global Lithium Battery Manufacturing and Assembly Equipment Sales Market Share by Type (2019-2024)

Table 8. Global Lithium Battery Manufacturing and Assembly Equipment Revenue by Type (2019-2024) & (\$ million)

Table 9. Global Lithium Battery Manufacturing and Assembly Equipment Revenue Market Share by Type (2019-2024)

Table 10. Global Lithium Battery Manufacturing and Assembly Equipment Sale Price by Type (2019-2024) & (US\$/Unit)

Table 11. Global Lithium Battery Manufacturing and Assembly Equipment Sales by Application (2019-2024) & (Units)

Table 12. Global Lithium Battery Manufacturing and Assembly Equipment Sales Market Share by Application (2019-2024)

Table 13. Global Lithium Battery Manufacturing and Assembly Equipment Revenue by Application (2019-2024)

Table 14. Global Lithium Battery Manufacturing and Assembly Equipment Revenue Market Share by Application (2019-2024)

Table 15. Global Lithium Battery Manufacturing and Assembly Equipment Sale Price by Application (2019-2024) & (US\$/Unit)

Table 16. Global Lithium Battery Manufacturing and Assembly Equipment Sales by Company (2019-2024) & (Units)

Table 17. Global Lithium Battery Manufacturing and Assembly Equipment Sales Market Share by Company (2019-2024)

Table 18. Global Lithium Battery Manufacturing and Assembly Equipment Revenue by Company (2019-2024) (\$ Millions)

Table 19. Global Lithium Battery Manufacturing and Assembly Equipment Revenue Market Share by Company (2019-2024)



- Table 20. Global Lithium Battery Manufacturing and Assembly Equipment Sale Price by Company (2019-2024) & (US\$/Unit)
- Table 21. Key Manufacturers Lithium Battery Manufacturing and Assembly Equipment Producing Area Distribution and Sales Area
- Table 22. Players Lithium Battery Manufacturing and Assembly Equipment Products Offered
- Table 23. Lithium Battery Manufacturing and Assembly Equipment Concentration Ratio (CR3, CR5 and CR10) & (2019-2024)
- Table 24. New Products and Potential Entrants
- Table 25. Mergers & Acquisitions, Expansion
- Table 26. Global Lithium Battery Manufacturing and Assembly Equipment Sales by Geographic Region (2019-2024) & (Units)
- Table 27. Global Lithium Battery Manufacturing and Assembly Equipment Sales Market Share Geographic Region (2019-2024)
- Table 28. Global Lithium Battery Manufacturing and Assembly Equipment Revenue by Geographic Region (2019-2024) & (\$ millions)
- Table 29. Global Lithium Battery Manufacturing and Assembly Equipment Revenue Market Share by Geographic Region (2019-2024)
- Table 30. Global Lithium Battery Manufacturing and Assembly Equipment Sales by Country/Region (2019-2024) & (Units)
- Table 31. Global Lithium Battery Manufacturing and Assembly Equipment Sales Market Share by Country/Region (2019-2024)
- Table 32. Global Lithium Battery Manufacturing and Assembly Equipment Revenue by Country/Region (2019-2024) & (\$ millions)
- Table 33. Global Lithium Battery Manufacturing and Assembly Equipment Revenue Market Share by Country/Region (2019-2024)
- Table 34. Americas Lithium Battery Manufacturing and Assembly Equipment Sales by Country (2019-2024) & (Units)
- Table 35. Americas Lithium Battery Manufacturing and Assembly Equipment Sales Market Share by Country (2019-2024)
- Table 36. Americas Lithium Battery Manufacturing and Assembly Equipment Revenue by Country (2019-2024) & (\$ Millions)
- Table 37. Americas Lithium Battery Manufacturing and Assembly Equipment Revenue Market Share by Country (2019-2024)
- Table 38. Americas Lithium Battery Manufacturing and Assembly Equipment Sales by Type (2019-2024) & (Units)
- Table 39. Americas Lithium Battery Manufacturing and Assembly Equipment Sales by Application (2019-2024) & (Units)
- Table 40. APAC Lithium Battery Manufacturing and Assembly Equipment Sales by



Region (2019-2024) & (Units)

Table 41. APAC Lithium Battery Manufacturing and Assembly Equipment Sales Market Share by Region (2019-2024)

Table 42. APAC Lithium Battery Manufacturing and Assembly Equipment Revenue by Region (2019-2024) & (\$ Millions)

Table 43. APAC Lithium Battery Manufacturing and Assembly Equipment Revenue Market Share by Region (2019-2024)

Table 44. APAC Lithium Battery Manufacturing and Assembly Equipment Sales by Type (2019-2024) & (Units)

Table 45. APAC Lithium Battery Manufacturing and Assembly Equipment Sales by Application (2019-2024) & (Units)

Table 46. Europe Lithium Battery Manufacturing and Assembly Equipment Sales by Country (2019-2024) & (Units)

Table 47. Europe Lithium Battery Manufacturing and Assembly Equipment Sales Market Share by Country (2019-2024)

Table 48. Europe Lithium Battery Manufacturing and Assembly Equipment Revenue by Country (2019-2024) & (\$ Millions)

Table 49. Europe Lithium Battery Manufacturing and Assembly Equipment Revenue Market Share by Country (2019-2024)

Table 50. Europe Lithium Battery Manufacturing and Assembly Equipment Sales by Type (2019-2024) & (Units)

Table 51. Europe Lithium Battery Manufacturing and Assembly Equipment Sales by Application (2019-2024) & (Units)

Table 52. Middle East & Africa Lithium Battery Manufacturing and Assembly Equipment Sales by Country (2019-2024) & (Units)

Table 53. Middle East & Africa Lithium Battery Manufacturing and Assembly Equipment Sales Market Share by Country (2019-2024)

Table 54. Middle East & Africa Lithium Battery Manufacturing and Assembly Equipment Revenue by Country (2019-2024) & (\$ Millions)

Table 55. Middle East & Africa Lithium Battery Manufacturing and Assembly Equipment Revenue Market Share by Country (2019-2024)

Table 56. Middle East & Africa Lithium Battery Manufacturing and Assembly Equipment Sales by Type (2019-2024) & (Units)

Table 57. Middle East & Africa Lithium Battery Manufacturing and Assembly Equipment Sales by Application (2019-2024) & (Units)

Table 58. Key Market Drivers & Growth Opportunities of Lithium Battery Manufacturing and Assembly Equipment

Table 59. Key Market Challenges & Risks of Lithium Battery Manufacturing and Assembly Equipment



- Table 60. Key Industry Trends of Lithium Battery Manufacturing and Assembly Equipment
- Table 61. Lithium Battery Manufacturing and Assembly Equipment Raw Material
- Table 62. Key Suppliers of Raw Materials
- Table 63. Lithium Battery Manufacturing and Assembly Equipment Distributors List
- Table 64. Lithium Battery Manufacturing and Assembly Equipment Customer List
- Table 65. Global Lithium Battery Manufacturing and Assembly Equipment Sales Forecast by Region (2025-2030) & (Units)
- Table 66. Global Lithium Battery Manufacturing and Assembly Equipment Revenue Forecast by Region (2025-2030) & (\$ millions)
- Table 67. Americas Lithium Battery Manufacturing and Assembly Equipment Sales Forecast by Country (2025-2030) & (Units)
- Table 68. Americas Lithium Battery Manufacturing and Assembly Equipment Revenue Forecast by Country (2025-2030) & (\$ millions)
- Table 69. APAC Lithium Battery Manufacturing and Assembly Equipment Sales Forecast by Region (2025-2030) & (Units)
- Table 70. APAC Lithium Battery Manufacturing and Assembly Equipment Revenue Forecast by Region (2025-2030) & (\$ millions)
- Table 71. Europe Lithium Battery Manufacturing and Assembly Equipment Sales Forecast by Country (2025-2030) & (Units)
- Table 72. Europe Lithium Battery Manufacturing and Assembly Equipment Revenue Forecast by Country (2025-2030) & (\$ millions)
- Table 73. Middle East & Africa Lithium Battery Manufacturing and Assembly Equipment Sales Forecast by Country (2025-2030) & (Units)
- Table 74. Middle East & Africa Lithium Battery Manufacturing and Assembly Equipment Revenue Forecast by Country (2025-2030) & (\$ millions)
- Table 75. Global Lithium Battery Manufacturing and Assembly Equipment Sales Forecast by Type (2025-2030) & (Units)
- Table 76. Global Lithium Battery Manufacturing and Assembly Equipment Revenue Forecast by Type (2025-2030) & (\$ Millions)
- Table 77. Global Lithium Battery Manufacturing and Assembly Equipment Sales Forecast by Application (2025-2030) & (Units)
- Table 78. Global Lithium Battery Manufacturing and Assembly Equipment Revenue Forecast by Application (2025-2030) & (\$ Millions)
- Table 79. Wuxi Lead Basic Information, Lithium Battery Manufacturing and Assembly Equipment Manufacturing Base, Sales Area and Its Competitors
- Table 80. Wuxi Lead Lithium Battery Manufacturing and Assembly Equipment Product Portfolios and Specifications
- Table 81. Wuxi Lead Lithium Battery Manufacturing and Assembly Equipment Sales



(Units), Revenue (\$ Million), Price (US\$/Unit) and Gross Margin (2019-2024)

Table 82. Wuxi Lead Main Business

Table 83. Wuxi Lead Latest Developments

Table 84. Yinghe Technology Basic Information, Lithium Battery Manufacturing and

Assembly Equipment Manufacturing Base, Sales Area and Its Competitors

Table 85. Yinghe Technology Lithium Battery Manufacturing and Assembly Equipment Product Portfolios and Specifications

Table 86. Yinghe Technology Lithium Battery Manufacturing and Assembly Equipment

Sales (Units), Revenue (\$ Million), Price (US\$/Unit) and Gross Margin (2019-2024)

Table 87. Yinghe Technology Main Business

Table 88. Yinghe Technology Latest Developments

Table 89. CHR Basic Information, Lithium Battery Manufacturing and Assembly

Equipment Manufacturing Base, Sales Area and Its Competitors

Table 90. CHR Lithium Battery Manufacturing and Assembly Equipment Product Portfolios and Specifications

Table 91. CHR Lithium Battery Manufacturing and Assembly Equipment Sales (Units),

Revenue (\$ Million), Price (US\$/Unit) and Gross Margin (2019-2024)

Table 92. CHR Main Business

Table 93. CHR Latest Developments

Table 94. Shenzhen Haoneng Technology Basic Information, Lithium Battery

Manufacturing and Assembly Equipment Manufacturing Base, Sales Area and Its Competitors

Table 95. Shenzhen Haoneng Technology Lithium Battery Manufacturing and Assembly Equipment Product Portfolios and Specifications

Table 96. Shenzhen Haoneng Technology Lithium Battery Manufacturing and Assembly Equipment Sales (Units), Revenue (\$ Million), Price (US\$/Unit) and Gross Margin (2019-2024)

Table 97. Shenzhen Haoneng Technology Main Business

Table 98. Shenzhen Haoneng Technology Latest Developments

Table 99. Blue Key Basic Information, Lithium Battery Manufacturing and Assembly

Equipment Manufacturing Base, Sales Area and Its Competitors

Table 100. Blue Key Lithium Battery Manufacturing and Assembly Equipment Product Portfolios and Specifications

Table 101. Blue Key Lithium Battery Manufacturing and Assembly Equipment Sales (Units), Revenue (\$ Million), Price (US\$/Unit) and Gross Margin (2019-2024)

Table 102. Blue Key Main Business

Table 103. Blue Key Latest Developments

Table 104. Hirano Tecseed Basic Information, Lithium Battery Manufacturing and Assembly Equipment Manufacturing Base, Sales Area and Its Competitors



Table 105. Hirano Tecseed Lithium Battery Manufacturing and Assembly Equipment Product Portfolios and Specifications

Table 106. Hirano Tecseed Lithium Battery Manufacturing and Assembly Equipment

Sales (Units), Revenue (\$ Million), Price (US\$/Unit) and Gross Margin (2019-2024)

Table 107. Hirano Tecseed Main Business

Table 108. Hirano Tecseed Latest Developments

Table 109. Manz Basic Information, Lithium Battery Manufacturing and Assembly

Equipment Manufacturing Base, Sales Area and Its Competitors

Table 110. Manz Lithium Battery Manufacturing and Assembly Equipment Product Portfolios and Specifications

Table 111. Manz Lithium Battery Manufacturing and Assembly Equipment Sales (Units),

Revenue (\$ Million), Price (US\$/Unit) and Gross Margin (2019-2024)

Table 112. Manz Main Business

Table 113. Manz Latest Developments

Table 114. Putailai Basic Information, Lithium Battery Manufacturing and Assembly

Equipment Manufacturing Base, Sales Area and Its Competitors

Table 115. Putailai Lithium Battery Manufacturing and Assembly Equipment Product Portfolios and Specifications

Table 116. Putailai Lithium Battery Manufacturing and Assembly Equipment Sales (Units), Revenue (\$ Million), Price (US\$/Unit) and Gross Margin (2019-2024)

Table 117. Putailai Main Business

Table 118. Putailai Latest Developments

Table 119. Hitachi High-Technologies Basic Information, Lithium Battery Manufacturing

and Assembly Equipment Manufacturing Base, Sales Area and Its Competitors

Table 120. Hitachi High-Technologies Lithium Battery Manufacturing and Assembly

Equipment Product Portfolios and Specifications

Table 121. Hitachi High-Technologies Lithium Battery Manufacturing and Assembly

Equipment Sales (Units), Revenue (\$ Million), Price (US\$/Unit) and Gross Margin

(2019-2024)

Table 122. Hitachi High-Technologies Main Business

Table 123. Hitachi High-Technologies Latest Developments

Table 124. CKD Basic Information, Lithium Battery Manufacturing and Assembly

Equipment Manufacturing Base, Sales Area and Its Competitors

Table 125. CKD Lithium Battery Manufacturing and Assembly Equipment Product

Portfolios and Specifications

Table 126. CKD Lithium Battery Manufacturing and Assembly Equipment Sales (Units),

Revenue (\$ Million), Price (US\$/Unit) and Gross Margin (2019-2024)

Table 127. CKD Main Business

Table 128. CKD Latest Developments



Table 129. Toray Basic Information, Lithium Battery Manufacturing and Assembly Equipment Manufacturing Base, Sales Area and Its Competitors

Table 130. Toray Lithium Battery Manufacturing and Assembly Equipment Product Portfolios and Specifications

Table 131. Toray Lithium Battery Manufacturing and Assembly Equipment Sales (Units), Revenue (\$ Million), Price (US\$/Unit) and Gross Margin (2019-2024)

Table 132. Toray Main Business

Table 133. Toray Latest Developments

Table 134. Golden Milky Basic Information, Lithium Battery Manufacturing and Assembly Equipment Manufacturing Base, Sales Area and Its Competitors

Table 135. Golden Milky Lithium Battery Manufacturing and Assembly Equipment Product Portfolios and Specifications

Table 136. Golden Milky Lithium Battery Manufacturing and Assembly Equipment Sales (Units), Revenue (\$ Million), Price (US\$/Unit) and Gross Margin (2019-2024)

Table 137. Golden Milky Main Business

Table 138. Golden Milky Latest Developments

Table 139. Sovema Basic Information, Lithium Battery Manufacturing and Assembly Equipment Manufacturing Base, Sales Area and Its Competitors

Table 140. Sovema Lithium Battery Manufacturing and Assembly Equipment Product Portfolios and Specifications

Table 141. Sovema Lithium Battery Manufacturing and Assembly Equipment Sales (Units), Revenue (\$ Million), Price (US\$/Unit) and Gross Margin (2019-2024)

Table 142. Sovema Main Business

Table 143. Sovema Latest Developments

Table 144. PNT Basic Information, Lithium Battery Manufacturing and Assembly Equipment Manufacturing Base, Sales Area and Its Competitors

Table 145. PNT Lithium Battery Manufacturing and Assembly Equipment Product Portfolios and Specifications

Table 146. PNT Lithium Battery Manufacturing and Assembly Equipment Sales (Units), Revenue (\$ Million), Price (US\$/Unit) and Gross Margin (2019-2024)

Table 147. PNT Main Business

Table 148. PNT Latest Developments

Table 149. KUBT Basic Information, Lithium Battery Manufacturing and Assembly Equipment Manufacturing Base, Sales Area and Its Competitors

Table 150. KUBT Lithium Battery Manufacturing and Assembly Equipment Product Portfolios and Specifications

Table 151. KUBT Lithium Battery Manufacturing and Assembly Equipment Sales (Units), Revenue (\$ Million), Price (US\$/Unit) and Gross Margin (2019-2024) Table 152. KUBT Main Business



Table 153. KUBT Latest Developments

Table 154. Buhler Basic Information, Lithium Battery Manufacturing and Assembly Equipment Manufacturing Base, Sales Area and Its Competitors

Table 155. Buhler Lithium Battery Manufacturing and Assembly Equipment Product Portfolios and Specifications

Table 156. Buhler Lithium Battery Manufacturing and Assembly Equipment Sales (Units), Revenue (\$ Million), Price (US\$/Unit) and Gross Margin (2019-2024)

Table 157. Buhler Main Business

Table 158. Buhler Latest Developments

Table 159. Shenzhen Geesun Basic Information, Lithium Battery Manufacturing and Assembly Equipment Manufacturing Base, Sales Area and Its Competitors

Table 160. Shenzhen Geesun Lithium Battery Manufacturing and Assembly Equipment Product Portfolios and Specifications

Table 161. Shenzhen Geesun Lithium Battery Manufacturing and Assembly Equipment Sales (Units), Revenue (\$ Million), Price (US\$/Unit) and Gross Margin (2019-2024)

Table 162. Shenzhen Geesun Main Business

Table 163. Shenzhen Geesun Latest Developments

Table 164. Kataoka Basic Information, Lithium Battery Manufacturing and Assembly Equipment Manufacturing Base, Sales Area and Its Competitors

Table 165. Kataoka Lithium Battery Manufacturing and Assembly Equipment Product Portfolios and Specifications

Table 166. Kataoka Lithium Battery Manufacturing and Assembly Equipment Sales (Units), Revenue (\$ Million), Price (US\$/Unit) and Gross Margin (2019-2024)

Table 167. Kataoka Main Business

Table 168. Kataoka Latest Developments

Table 169. Koem Basic Information, Lithium Battery Manufacturing and Assembly Equipment Manufacturing Base, Sales Area and Its Competitors

Table 170. Koem Lithium Battery Manufacturing and Assembly Equipment Product Portfolios and Specifications

Table 171. Koem Lithium Battery Manufacturing and Assembly Equipment Sales (Units), Revenue (\$ Million), Price (US\$/Unit) and Gross Margin (2019-2024)

Table 172. Koem Main Business

Table 173. Koem Latest Developments

Table 174. Kaido Basic Information, Lithium Battery Manufacturing and Assembly Equipment Manufacturing Base, Sales Area and Its Competitors

Table 175. Kaido Lithium Battery Manufacturing and Assembly Equipment Product Portfolios and Specifications

Table 176. Kaido Lithium Battery Manufacturing and Assembly Equipment Sales (Units), Revenue (\$ Million), Price (US\$/Unit) and Gross Margin (2019-2024)



Table 177. Kaido Main Business

Table 178. Kaido Latest Developments

Table 179. Naura Technology Basic Information, Lithium Battery Manufacturing and

Assembly Equipment Manufacturing Base, Sales Area and Its Competitors

Table 180. Naura Technology Lithium Battery Manufacturing and Assembly Equipment Product Portfolios and Specifications

Table 181. Naura Technology Lithium Battery Manufacturing and Assembly Equipment

Sales (Units), Revenue (\$ Million), Price (US\$/Unit) and Gross Margin (2019-2024)

Table 182. Naura Technology Main Business

Table 183. Naura Technology Latest Developments

Table 184. Fuji Basic Information, Lithium Battery Manufacturing and Assembly

Equipment Manufacturing Base, Sales Area and Its Competitors

Table 185. Fuji Lithium Battery Manufacturing and Assembly Equipment Product Portfolios and Specifications

Table 186. Fuji Lithium Battery Manufacturing and Assembly Equipment Sales (Units),

Revenue (\$ Million), Price (US\$/Unit) and Gross Margin (2019-2024)

Table 187. Fuji Main Business

Table 188. Fuji Latest Developments

Table 189. Guangzhou Kinte Basic Information, Lithium Battery Manufacturing and

Assembly Equipment Manufacturing Base, Sales Area and Its Competitors

Table 190. Guangzhou Kinte Lithium Battery Manufacturing and Assembly Equipment Product Portfolios and Specifications

Table 191. Guangzhou Kinte Lithium Battery Manufacturing and Assembly Equipment

Sales (Units), Revenue (\$ Million), Price (US\$/Unit) and Gross Margin (2019-2024)

Table 192. Guangzhou Kinte Main Business

Table 193. Guangzhou Kinte Latest Developments

Table 194. Nishimura Mfg Basic Information, Lithium Battery Manufacturing and

Assembly Equipment Manufacturing Base, Sales Area and Its Competitors

Table 195. Nishimura Mfg Lithium Battery Manufacturing and Assembly Equipment Product Portfolios and Specifications

Table 196. Nishimura Mfg Lithium Battery Manufacturing and Assembly Equipment

Sales (Units), Revenue (\$ Million), Price (US\$/Unit) and Gross Margin (2019-2024)

Table 197. Nishimura Mfg Main Business

Table 198. Nishimura Mfg Latest Developments

Table 199. CIS Basic Information, Lithium Battery Manufacturing and Assembly

Equipment Manufacturing Base, Sales Area and Its Competitors

Table 200. CIS Lithium Battery Manufacturing and Assembly Equipment Product Portfolios and Specifications

Table 201. CIS Lithium Battery Manufacturing and Assembly Equipment Sales (Units),



Revenue (\$ Million), Price (US\$/Unit) and Gross Margin (2019-2024)

Table 202. CIS Main Business

Table 203. CIS Latest Developments

Table 204. Techland Basic Information, Lithium Battery Manufacturing and Assembly

Equipment Manufacturing Base, Sales Area and Its Competitors

Table 205. Techland Lithium Battery Manufacturing and Assembly Equipment Product Portfolios and Specifications

Table 206. Techland Lithium Battery Manufacturing and Assembly Equipment Sales (Units), Revenue (\$ Million), Price (US\$/Unit) and Gross Margin (2019-2024)

Table 207. Techland Main Business

Table 208. Techland Latest Developments

Table 209. Asada Basic Information, Lithium Battery Manufacturing and Assembly

Equipment Manufacturing Base, Sales Area and Its Competitors

Table 210. Asada Lithium Battery Manufacturing and Assembly Equipment Product Portfolios and Specifications

Table 211. Asada Lithium Battery Manufacturing and Assembly Equipment Sales (Units), Revenue (\$ Million), Price (US\$/Unit) and Gross Margin (2019-2024)

Table 212. Asada Main Business

Table 213. Asada Latest Developments

Table 214. Breyer Basic Information, Lithium Battery Manufacturing and Assembly Equipment Manufacturing Base, Sales Area and Its Competitors

Table 215. Breyer Lithium Battery Manufacturing and Assembly Equipment Product Portfolios and Specifications

Table 216. Breyer Lithium Battery Manufacturing and Assembly Equipment Sales (Units), Revenue (\$ Million), Price (US\$/Unit) and Gross Margin (2019-2024)

Table 217. Breyer Main Business

Table 218. Breyer Latest Developments

Table 219. Nagano Automation Basic Information, Lithium Battery Manufacturing and

Assembly Equipment Manufacturing Base, Sales Area and Its Competitors

Table 220. Nagano Automation Lithium Battery Manufacturing and Assembly

Equipment Product Portfolios and Specifications

Table 221. Nagano Automation Lithium Battery Manufacturing and Assembly Equipment Sales (Units), Revenue (\$ Million), Price (US\$/Unit) and Gross Margin (2019-2024)

Table 222. Nagano Automation Main Business

Table 223. Nagano Automation Latest Developments

Table 224. Ingecal Basic Information, Lithium Battery Manufacturing and Assembly

Equipment Manufacturing Base, Sales Area and Its Competitors

Table 225. Ingecal Lithium Battery Manufacturing and Assembly Equipment Product



Portfolios and Specifications

Table 226. Ingecal Lithium Battery Manufacturing and Assembly Equipment Sales (Units), Revenue (\$ Million), Price (US\$/Unit) and Gross Margin (2019-2024)

Table 227. Ingecal Main Business

Table 228. Ingecal Latest Developments



List Of Figures

LIST OF FIGURES

Figure 1. Picture of Lithium Battery Manufacturing and Assembly Equipment

Figure 2. Lithium Battery Manufacturing and Assembly Equipment Report Years

Considered

Figure 3. Research Objectives

Figure 4. Research Methodology

Figure 5. Research Process and Data Source

Figure 6. Global Lithium Battery Manufacturing and Assembly Equipment Sales Growth

Rate 2019-2030 (Units)

Figure 7. Global Lithium Battery Manufacturing and Assembly Equipment Revenue

Growth Rate 2019-2030 (\$ Millions)

Figure 8. Lithium Battery Manufacturing and Assembly Equipment Sales by Region

(2019, 2023 & 2030) & (\$ Millions)

Figure 9. Product Picture of Pretreatment

Figure 10. Product Picture of Cell Assembly

Figure 11. Product Picture of Post Processing

Figure 12. Global Lithium Battery Manufacturing and Assembly Equipment Sales Market

Share by Type in 2023

Figure 13. Global Lithium Battery Manufacturing and Assembly Equipment Revenue

Market Share by Type (2019-2024)

Figure 14. Lithium Battery Manufacturing and Assembly Equipment Consumed in

Consumer Electronics Battery

Figure 15. Global Lithium Battery Manufacturing and Assembly Equipment Market:

Consumer Electronics Battery (2019-2024) & (Units)

Figure 16. Lithium Battery Manufacturing and Assembly Equipment Consumed in Power

Battery

Figure 17. Global Lithium Battery Manufacturing and Assembly Equipment Market:

Power Battery (2019-2024) & (Units)

Figure 18. Lithium Battery Manufacturing and Assembly Equipment Consumed in

Others

Figure 19. Global Lithium Battery Manufacturing and Assembly Equipment Market:

Others (2019-2024) & (Units)

Figure 20. Global Lithium Battery Manufacturing and Assembly Equipment Sales Market

Share by Application (2023)

Figure 21. Global Lithium Battery Manufacturing and Assembly Equipment Revenue

Market Share by Application in 2023



Figure 22. Lithium Battery Manufacturing and Assembly Equipment Sales Market by Company in 2023 (Units)

Figure 23. Global Lithium Battery Manufacturing and Assembly Equipment Sales Market Share by Company in 2023

Figure 24. Lithium Battery Manufacturing and Assembly Equipment Revenue Market by Company in 2023 (\$ Million)

Figure 25. Global Lithium Battery Manufacturing and Assembly Equipment Revenue Market Share by Company in 2023

Figure 26. Global Lithium Battery Manufacturing and Assembly Equipment Sales Market Share by Geographic Region (2019-2024)

Figure 27. Global Lithium Battery Manufacturing and Assembly Equipment Revenue Market Share by Geographic Region in 2023

Figure 28. Americas Lithium Battery Manufacturing and Assembly Equipment Sales 2019-2024 (Units)

Figure 29. Americas Lithium Battery Manufacturing and Assembly Equipment Revenue 2019-2024 (\$ Millions)

Figure 30. APAC Lithium Battery Manufacturing and Assembly Equipment Sales 2019-2024 (Units)

Figure 31. APAC Lithium Battery Manufacturing and Assembly Equipment Revenue 2019-2024 (\$ Millions)

Figure 32. Europe Lithium Battery Manufacturing and Assembly Equipment Sales 2019-2024 (Units)

Figure 33. Europe Lithium Battery Manufacturing and Assembly Equipment Revenue 2019-2024 (\$ Millions)

Figure 34. Middle East & Africa Lithium Battery Manufacturing and Assembly Equipment Sales 2019-2024 (Units)

Figure 35. Middle East & Africa Lithium Battery Manufacturing and Assembly Equipment Revenue 2019-2024 (\$ Millions)

Figure 36. Americas Lithium Battery Manufacturing and Assembly Equipment Sales Market Share by Country in 2023

Figure 37. Americas Lithium Battery Manufacturing and Assembly Equipment Revenue Market Share by Country in 2023

Figure 38. Americas Lithium Battery Manufacturing and Assembly Equipment Sales Market Share by Type (2019-2024)

Figure 39. Americas Lithium Battery Manufacturing and Assembly Equipment Sales Market Share by Application (2019-2024)

Figure 40. United States Lithium Battery Manufacturing and Assembly Equipment Revenue Growth 2019-2024 (\$ Millions)

Figure 41. Canada Lithium Battery Manufacturing and Assembly Equipment Revenue



Growth 2019-2024 (\$ Millions)

Figure 42. Mexico Lithium Battery Manufacturing and Assembly Equipment Revenue Growth 2019-2024 (\$ Millions)

Figure 43. Brazil Lithium Battery Manufacturing and Assembly Equipment Revenue Growth 2019-2024 (\$ Millions)

Figure 44. APAC Lithium Battery Manufacturing and Assembly Equipment Sales Market Share by Region in 2023

Figure 45. APAC Lithium Battery Manufacturing and Assembly Equipment Revenue Market Share by Regions in 2023

Figure 46. APAC Lithium Battery Manufacturing and Assembly Equipment Sales Market Share by Type (2019-2024)

Figure 47. APAC Lithium Battery Manufacturing and Assembly Equipment Sales Market Share by Application (2019-2024)

Figure 48. China Lithium Battery Manufacturing and Assembly Equipment Revenue Growth 2019-2024 (\$ Millions)

Figure 49. Japan Lithium Battery Manufacturing and Assembly Equipment Revenue Growth 2019-2024 (\$ Millions)

Figure 50. South Korea Lithium Battery Manufacturing and Assembly Equipment Revenue Growth 2019-2024 (\$ Millions)

Figure 51. Southeast Asia Lithium Battery Manufacturing and Assembly Equipment Revenue Growth 2019-2024 (\$ Millions)

Figure 52. India Lithium Battery Manufacturing and Assembly Equipment Revenue Growth 2019-2024 (\$ Millions)

Figure 53. Australia Lithium Battery Manufacturing and Assembly Equipment Revenue Growth 2019-2024 (\$ Millions)

Figure 54. China Taiwan Lithium Battery Manufacturing and Assembly Equipment Revenue Growth 2019-2024 (\$ Millions)

Figure 55. Europe Lithium Battery Manufacturing and Assembly Equipment Sales Market Share by Country in 2023

Figure 56. Europe Lithium Battery Manufacturing and Assembly Equipment Revenue Market Share by Country in 2023

Figure 57. Europe Lithium Battery Manufacturing and Assembly Equipment Sales Market Share by Type (2019-2024)

Figure 58. Europe Lithium Battery Manufacturing and Assembly Equipment Sales Market Share by Application (2019-2024)

Figure 59. Germany Lithium Battery Manufacturing and Assembly Equipment Revenue Growth 2019-2024 (\$ Millions)

Figure 60. France Lithium Battery Manufacturing and Assembly Equipment Revenue Growth 2019-2024 (\$ Millions)



Figure 61. UK Lithium Battery Manufacturing and Assembly Equipment Revenue Growth 2019-2024 (\$ Millions)

Figure 62. Italy Lithium Battery Manufacturing and Assembly Equipment Revenue Growth 2019-2024 (\$ Millions)

Figure 63. Russia Lithium Battery Manufacturing and



I would like to order

Product name: Global Lithium Battery Manufacturing and Assembly Equipment Market Growth

2024-2030

Product link: https://marketpublishers.com/r/G461DF736B3EEN.html

Price: US\$ 3,660.00 (Single User License / Electronic Delivery)

If you want to order Corporate License or Hard Copy, please, contact our Customer

Service:

info@marketpublishers.com

Payment

First name:

To pay by Credit Card (Visa, MasterCard, American Express, PayPal), please, click button on product page https://marketpublishers.com/r/G461DF736B3EEN.html

To pay by Wire Transfer, please, fill in your contact details in the form below:

Last name:	
Email:	
Company:	
Address:	
City:	
Zip code:	
Country:	
Tel:	
Fax:	
Your message:	
	**All fields are required
	Custumer signature

Please, note that by ordering from marketpublishers.com you are agreeing to our Terms & Conditions at https://marketpublishers.com/docs/terms.html

To place an order via fax simply print this form, fill in the information below and fax the completed form to +44 20 7900 3970



