

Global Liquid Adhesive Bandage Market Growth 2024-2030

https://marketpublishers.com/r/GB9EFAB1E094EN.html

Date: January 2024

Pages: 101

Price: US\$ 3,660.00 (Single User License)

ID: GB9EFAB1E094EN

Abstracts

The report requires updating with new data and is sent in 48 hours after order is placed.

According to our LPI (LP Information) latest study, the global Liquid Adhesive Bandage market size was valued at US\$ 233.8 million in 2023. With growing demand in downstream market, the Liquid Adhesive Bandage is forecast to a readjusted size of US\$ 359.2 million by 2030 with a CAGR of 6.3% during review period.

The research report highlights the growth potential of the global Liquid Adhesive Bandage market. Liquid Adhesive Bandage are expected to show stable growth in the future market. However, product differentiation, reducing costs, and supply chain optimization remain crucial for the widespread adoption of Liquid Adhesive Bandage. Market players need to invest in research and development, forge strategic partnerships, and align their offerings with evolving consumer preferences to capitalize on the immense opportunities presented by the Liquid Adhesive Bandage market.

Key Features:

The report on Liquid Adhesive Bandage market reflects various aspects and provide valuable insights into the industry.

Market Size and Growth: The research report provide an overview of the current size and growth of the Liquid Adhesive Bandage market. It may include historical data, market segmentation by Type (e.g., For Acute Wound, For Chronic Wound), and regional breakdowns.

Market Drivers and Challenges: The report can identify and analyse the factors driving



the growth of the Liquid Adhesive Bandage market, such as government regulations, environmental concerns, technological advancements, and changing consumer preferences. It can also highlight the challenges faced by the industry, including infrastructure limitations, range anxiety, and high upfront costs.

Competitive Landscape: The research report provides analysis of the competitive landscape within the Liquid Adhesive Bandage market. It includes profiles of key players, their market share, strategies, and product offerings. The report can also highlight emerging players and their potential impact on the market.

Technological Developments: The research report can delve into the latest technological developments in the Liquid Adhesive Bandage industry. This include advancements in Liquid Adhesive Bandage technology, Liquid Adhesive Bandage new entrants, Liquid Adhesive Bandage new investment, and other innovations that are shaping the future of Liquid Adhesive Bandage.

Downstream Procumbent Preference: The report can shed light on customer procumbent behaviour and adoption trends in the Liquid Adhesive Bandage market. It includes factors influencing customer 'purchasing decisions, preferences for Liquid Adhesive Bandage product.

Government Policies and Incentives: The research report analyse the impact of government policies and incentives on the Liquid Adhesive Bandage market. This may include an assessment of regulatory frameworks, subsidies, tax incentives, and other measures aimed at promoting Liquid Adhesive Bandage market. The report also evaluates the effectiveness of these policies in driving market growth.

Environmental Impact and Sustainability: The research report assess the environmental impact and sustainability aspects of the Liquid Adhesive Bandage market.

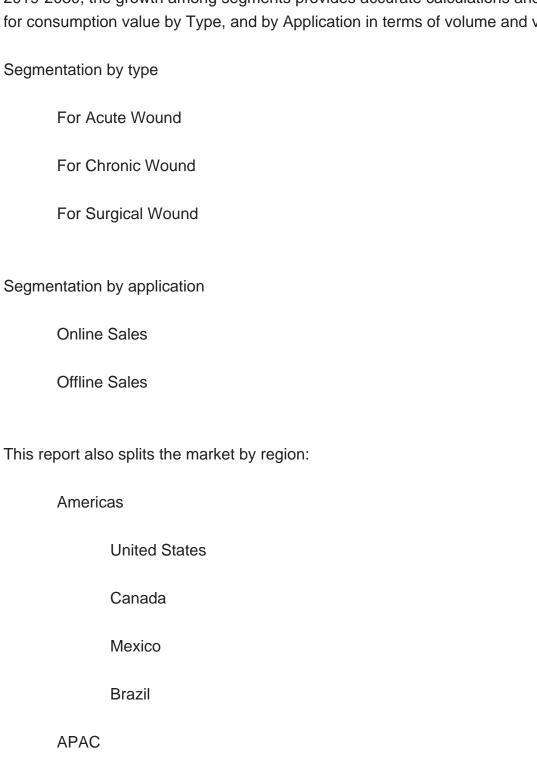
Market Forecasts and Future Outlook: Based on the analysis conducted, the research report provide market forecasts and outlook for the Liquid Adhesive Bandage industry. This includes projections of market size, growth rates, regional trends, and predictions on technological advancements and policy developments.

Recommendations and Opportunities: The report conclude with recommendations for industry stakeholders, policymakers, and investors. It highlights potential opportunities for market players to capitalize on emerging trends, overcome challenges, and contribute to the growth and development of the Liquid Adhesive Bandage market.



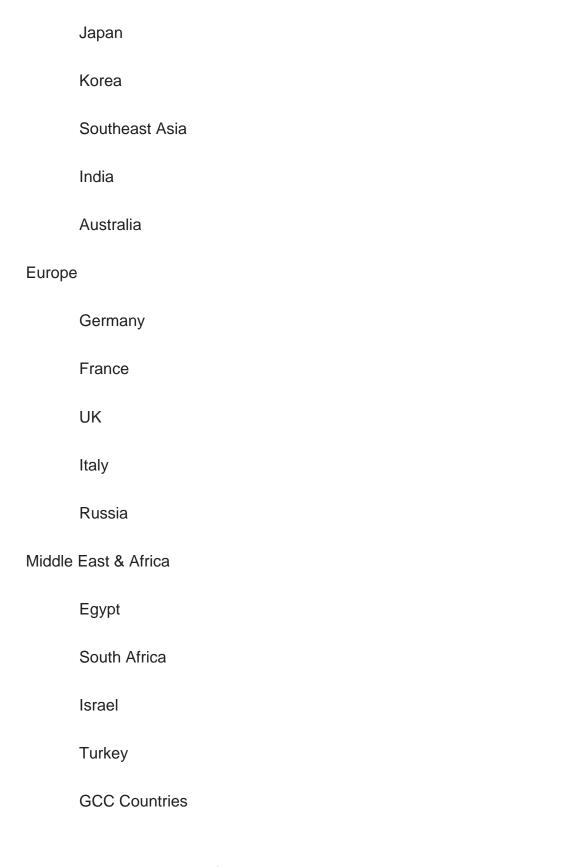
Market Segmentation:

Liquid Adhesive Bandage market is split by Type and by Application. For the period 2019-2030, the growth among segments provides accurate calculations and forecasts for consumption value by Type, and by Application in terms of volume and value.



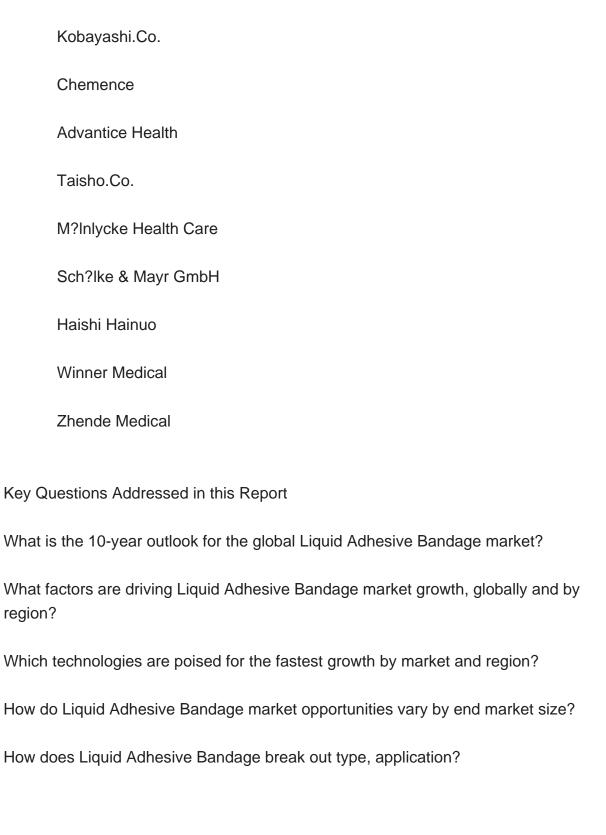
China





The below companies that are profiled have been selected based on inputs gathered from primary experts and analyzing the company's coverage, product portfolio, its market penetration.







Contents

1 SCOPE OF THE REPORT

- 1.1 Market Introduction
- 1.2 Years Considered
- 1.3 Research Objectives
- 1.4 Market Research Methodology
- 1.5 Research Process and Data Source
- 1.6 Economic Indicators
- 1.7 Currency Considered
- 1.8 Market Estimation Caveats

2 EXECUTIVE SUMMARY

- 2.1 World Market Overview
 - 2.1.1 Global Liquid Adhesive Bandage Annual Sales 2019-2030
- 2.1.2 World Current & Future Analysis for Liquid Adhesive Bandage by Geographic Region, 2019, 2023 & 2030
- 2.1.3 World Current & Future Analysis for Liquid Adhesive Bandage by Country/Region, 2019, 2023 & 2030
- 2.2 Liquid Adhesive Bandage Segment by Type
 - 2.2.1 For Acute Wound
 - 2.2.2 For Chronic Wound
 - 2.2.3 For Surgical Wound
- 2.3 Liquid Adhesive Bandage Sales by Type
 - 2.3.1 Global Liquid Adhesive Bandage Sales Market Share by Type (2019-2024)
- 2.3.2 Global Liquid Adhesive Bandage Revenue and Market Share by Type (2019-2024)
 - 2.3.3 Global Liquid Adhesive Bandage Sale Price by Type (2019-2024)
- 2.4 Liquid Adhesive Bandage Segment by Application
 - 2.4.1 Online Sales
 - 2.4.2 Offline Sales
- 2.5 Liquid Adhesive Bandage Sales by Application
 - 2.5.1 Global Liquid Adhesive Bandage Sale Market Share by Application (2019-2024)
- 2.5.2 Global Liquid Adhesive Bandage Revenue and Market Share by Application (2019-2024)
 - 2.5.3 Global Liquid Adhesive Bandage Sale Price by Application (2019-2024)



3 GLOBAL LIQUID ADHESIVE BANDAGE BY COMPANY

- 3.1 Global Liquid Adhesive Bandage Breakdown Data by Company
 - 3.1.1 Global Liquid Adhesive Bandage Annual Sales by Company (2019-2024)
 - 3.1.2 Global Liquid Adhesive Bandage Sales Market Share by Company (2019-2024)
- 3.2 Global Liquid Adhesive Bandage Annual Revenue by Company (2019-2024)
 - 3.2.1 Global Liquid Adhesive Bandage Revenue by Company (2019-2024)
- 3.2.2 Global Liquid Adhesive Bandage Revenue Market Share by Company (2019-2024)
- 3.3 Global Liquid Adhesive Bandage Sale Price by Company
- 3.4 Key Manufacturers Liquid Adhesive Bandage Producing Area Distribution, Sales Area, Product Type
 - 3.4.1 Key Manufacturers Liquid Adhesive Bandage Product Location Distribution
 - 3.4.2 Players Liquid Adhesive Bandage Products Offered
- 3.5 Market Concentration Rate Analysis
 - 3.5.1 Competition Landscape Analysis
 - 3.5.2 Concentration Ratio (CR3, CR5 and CR10) & (2019-2024)
- 3.6 New Products and Potential Entrants
- 3.7 Mergers & Acquisitions, Expansion

4 WORLD HISTORIC REVIEW FOR LIQUID ADHESIVE BANDAGE BY GEOGRAPHIC REGION

- 4.1 World Historic Liquid Adhesive Bandage Market Size by Geographic Region (2019-2024)
- 4.1.1 Global Liquid Adhesive Bandage Annual Sales by Geographic Region (2019-2024)
- 4.1.2 Global Liquid Adhesive Bandage Annual Revenue by Geographic Region (2019-2024)
- 4.2 World Historic Liquid Adhesive Bandage Market Size by Country/Region (2019-2024)
 - 4.2.1 Global Liquid Adhesive Bandage Annual Sales by Country/Region (2019-2024)
- 4.2.2 Global Liquid Adhesive Bandage Annual Revenue by Country/Region (2019-2024)
- 4.3 Americas Liquid Adhesive Bandage Sales Growth
- 4.4 APAC Liquid Adhesive Bandage Sales Growth
- 4.5 Europe Liquid Adhesive Bandage Sales Growth
- 4.6 Middle East & Africa Liquid Adhesive Bandage Sales Growth



5 AMERICAS

- 5.1 Americas Liquid Adhesive Bandage Sales by Country
 - 5.1.1 Americas Liquid Adhesive Bandage Sales by Country (2019-2024)
 - 5.1.2 Americas Liquid Adhesive Bandage Revenue by Country (2019-2024)
- 5.2 Americas Liquid Adhesive Bandage Sales by Type
- 5.3 Americas Liquid Adhesive Bandage Sales by Application
- 5.4 United States
- 5.5 Canada
- 5.6 Mexico
- 5.7 Brazil

6 APAC

- 6.1 APAC Liquid Adhesive Bandage Sales by Region
 - 6.1.1 APAC Liquid Adhesive Bandage Sales by Region (2019-2024)
 - 6.1.2 APAC Liquid Adhesive Bandage Revenue by Region (2019-2024)
- 6.2 APAC Liquid Adhesive Bandage Sales by Type
- 6.3 APAC Liquid Adhesive Bandage Sales by Application
- 6.4 China
- 6.5 Japan
- 6.6 South Korea
- 6.7 Southeast Asia
- 6.8 India
- 6.9 Australia
- 6.10 China Taiwan

7 EUROPE

- 7.1 Europe Liquid Adhesive Bandage by Country
- 7.1.1 Europe Liquid Adhesive Bandage Sales by Country (2019-2024)
- 7.1.2 Europe Liquid Adhesive Bandage Revenue by Country (2019-2024)
- 7.2 Europe Liquid Adhesive Bandage Sales by Type
- 7.3 Europe Liquid Adhesive Bandage Sales by Application
- 7.4 Germany
- 7.5 France
- 7.6 UK
- 7.7 Italy
- 7.8 Russia



8 MIDDLE EAST & AFRICA

- 8.1 Middle East & Africa Liquid Adhesive Bandage by Country
 - 8.1.1 Middle East & Africa Liquid Adhesive Bandage Sales by Country (2019-2024)
- 8.1.2 Middle East & Africa Liquid Adhesive Bandage Revenue by Country (2019-2024)
- 8.2 Middle East & Africa Liquid Adhesive Bandage Sales by Type
- 8.3 Middle East & Africa Liquid Adhesive Bandage Sales by Application
- 8.4 Egypt
- 8.5 South Africa
- 8.6 Israel
- 8.7 Turkey
- 8.8 GCC Countries

9 MARKET DRIVERS, CHALLENGES AND TRENDS

- 9.1 Market Drivers & Growth Opportunities
- 9.2 Market Challenges & Risks
- 9.3 Industry Trends

10 MANUFACTURING COST STRUCTURE ANALYSIS

- 10.1 Raw Material and Suppliers
- 10.2 Manufacturing Cost Structure Analysis of Liquid Adhesive Bandage
- 10.3 Manufacturing Process Analysis of Liquid Adhesive Bandage
- 10.4 Industry Chain Structure of Liquid Adhesive Bandage

11 MARKETING, DISTRIBUTORS AND CUSTOMER

- 11.1 Sales Channel
 - 11.1.1 Direct Channels
 - 11.1.2 Indirect Channels
- 11.2 Liquid Adhesive Bandage Distributors
- 11.3 Liquid Adhesive Bandage Customer

12 WORLD FORECAST REVIEW FOR LIQUID ADHESIVE BANDAGE BY GEOGRAPHIC REGION

12.1 Global Liquid Adhesive Bandage Market Size Forecast by Region



- 12.1.1 Global Liquid Adhesive Bandage Forecast by Region (2025-2030)
- 12.1.2 Global Liquid Adhesive Bandage Annual Revenue Forecast by Region (2025-2030)
- 12.2 Americas Forecast by Country
- 12.3 APAC Forecast by Region
- 12.4 Europe Forecast by Country
- 12.5 Middle East & Africa Forecast by Country
- 12.6 Global Liquid Adhesive Bandage Forecast by Type
- 12.7 Global Liquid Adhesive Bandage Forecast by Application

13 KEY PLAYERS ANALYSIS

- 13.1 Kobayashi.Co.
 - 13.1.1 Kobayashi.Co. Company Information
- 13.1.2 Kobayashi.Co. Liquid Adhesive Bandage Product Portfolios and Specifications
- 13.1.3 Kobayashi.Co. Liquid Adhesive Bandage Sales, Revenue, Price and Gross Margin (2019-2024)
 - 13.1.4 Kobayashi.Co. Main Business Overview
 - 13.1.5 Kobayashi.Co. Latest Developments
- 13.2 Chemence
 - 13.2.1 Chemence Company Information
 - 13.2.2 Chemence Liquid Adhesive Bandage Product Portfolios and Specifications
- 13.2.3 Chemence Liquid Adhesive Bandage Sales, Revenue, Price and Gross Margin (2019-2024)
 - 13.2.4 Chemence Main Business Overview
 - 13.2.5 Chemence Latest Developments
- 13.3 Advantice Health
 - 13.3.1 Advantice Health Company Information
- 13.3.2 Advantice Health Liquid Adhesive Bandage Product Portfolios and Specifications
- 13.3.3 Advantice Health Liquid Adhesive Bandage Sales, Revenue, Price and Gross Margin (2019-2024)
 - 13.3.4 Advantice Health Main Business Overview
 - 13.3.5 Advantice Health Latest Developments
- 13.4 Taisho.Co.
 - 13.4.1 Taisho.Co. Company Information
 - 13.4.2 Taisho.Co. Liquid Adhesive Bandage Product Portfolios and Specifications
- 13.4.3 Taisho.Co. Liquid Adhesive Bandage Sales, Revenue, Price and Gross Margin (2019-2024)



- 13.4.4 Taisho.Co. Main Business Overview
- 13.4.5 Taisho.Co. Latest Developments
- 13.5 M?Inlycke Health Care
 - 13.5.1 M?Inlycke Health Care Company Information
- 13.5.2 M?Inlycke Health Care Liquid Adhesive Bandage Product Portfolios and Specifications
- 13.5.3 M?Inlycke Health Care Liquid Adhesive Bandage Sales, Revenue, Price and Gross Margin (2019-2024)
 - 13.5.4 M?Inlycke Health Care Main Business Overview
 - 13.5.5 M?Inlycke Health Care Latest Developments
- 13.6 Sch?lke & Mayr GmbH
 - 13.6.1 Sch?lke & Mayr GmbH Company Information
- 13.6.2 Sch?lke & Mayr GmbH Liquid Adhesive Bandage Product Portfolios and Specifications
- 13.6.3 Sch?lke & Mayr GmbH Liquid Adhesive Bandage Sales, Revenue, Price and Gross Margin (2019-2024)
 - 13.6.4 Sch?lke & Mayr GmbH Main Business Overview
 - 13.6.5 Sch?lke & Mayr GmbH Latest Developments
- 13.7 Haishi Hainuo
- 13.7.1 Haishi Hainuo Company Information
- 13.7.2 Haishi Hainuo Liquid Adhesive Bandage Product Portfolios and Specifications
- 13.7.3 Haishi Hainuo Liquid Adhesive Bandage Sales, Revenue, Price and Gross Margin (2019-2024)
 - 13.7.4 Haishi Hainuo Main Business Overview
 - 13.7.5 Haishi Hainuo Latest Developments
- 13.8 Winner Medical
 - 13.8.1 Winner Medical Company Information
- 13.8.2 Winner Medical Liquid Adhesive Bandage Product Portfolios and Specifications
- 13.8.3 Winner Medical Liquid Adhesive Bandage Sales, Revenue, Price and Gross Margin (2019-2024)
 - 13.8.4 Winner Medical Main Business Overview
 - 13.8.5 Winner Medical Latest Developments
- 13.9 Zhende Medical
 - 13.9.1 Zhende Medical Company Information
 - 13.9.2 Zhende Medical Liquid Adhesive Bandage Product Portfolios and Specifications
- 13.9.3 Zhende Medical Liquid Adhesive Bandage Sales, Revenue, Price and Gross Margin (2019-2024)
 - 13.9.4 Zhende Medical Main Business Overview
 - 13.9.5 Zhende Medical Latest Developments



14 RESEARCH FINDINGS AND CONCLUSION



List Of Tables

LIST OF TABLES

- Table 1. Liquid Adhesive Bandage Annual Sales CAGR by Geographic Region (2019, 2023 & 2030) & (\$ millions)
- Table 2. Liquid Adhesive Bandage Annual Sales CAGR by Country/Region (2019, 2023 & 2030) & (\$ millions)
- Table 3. Major Players of For Acute Wound
- Table 4. Major Players of For Chronic Wound
- Table 5. Major Players of For Surgical Wound
- Table 6. Global Liquid Adhesive Bandage Sales by Type (2019-2024) & (K Units)
- Table 7. Global Liquid Adhesive Bandage Sales Market Share by Type (2019-2024)
- Table 8. Global Liquid Adhesive Bandage Revenue by Type (2019-2024) & (\$ million)
- Table 9. Global Liquid Adhesive Bandage Revenue Market Share by Type (2019-2024)
- Table 10. Global Liquid Adhesive Bandage Sale Price by Type (2019-2024) & (US\$/Unit)
- Table 11. Global Liquid Adhesive Bandage Sales by Application (2019-2024) & (K Units)
- Table 12. Global Liquid Adhesive Bandage Sales Market Share by Application (2019-2024)
- Table 13. Global Liquid Adhesive Bandage Revenue by Application (2019-2024)
- Table 14. Global Liquid Adhesive Bandage Revenue Market Share by Application (2019-2024)
- Table 15. Global Liquid Adhesive Bandage Sale Price by Application (2019-2024) & (US\$/Unit)
- Table 16. Global Liquid Adhesive Bandage Sales by Company (2019-2024) & (K Units)
- Table 17. Global Liquid Adhesive Bandage Sales Market Share by Company (2019-2024)
- Table 18. Global Liquid Adhesive Bandage Revenue by Company (2019-2024) (\$ Millions)
- Table 19. Global Liquid Adhesive Bandage Revenue Market Share by Company (2019-2024)
- Table 20. Global Liquid Adhesive Bandage Sale Price by Company (2019-2024) & (US\$/Unit)
- Table 21. Key Manufacturers Liquid Adhesive Bandage Producing Area Distribution and Sales Area
- Table 22. Players Liquid Adhesive Bandage Products Offered
- Table 23. Liquid Adhesive Bandage Concentration Ratio (CR3, CR5 and CR10) &



- (2019-2024)
- Table 24. New Products and Potential Entrants
- Table 25. Mergers & Acquisitions, Expansion
- Table 26. Global Liquid Adhesive Bandage Sales by Geographic Region (2019-2024) & (K Units)
- Table 27. Global Liquid Adhesive Bandage Sales Market Share Geographic Region (2019-2024)
- Table 28. Global Liquid Adhesive Bandage Revenue by Geographic Region (2019-2024) & (\$ millions)
- Table 29. Global Liquid Adhesive Bandage Revenue Market Share by Geographic Region (2019-2024)
- Table 30. Global Liquid Adhesive Bandage Sales by Country/Region (2019-2024) & (K Units)
- Table 31. Global Liquid Adhesive Bandage Sales Market Share by Country/Region (2019-2024)
- Table 32. Global Liquid Adhesive Bandage Revenue by Country/Region (2019-2024) & (\$ millions)
- Table 33. Global Liquid Adhesive Bandage Revenue Market Share by Country/Region (2019-2024)
- Table 34. Americas Liquid Adhesive Bandage Sales by Country (2019-2024) & (K Units)
- Table 35. Americas Liquid Adhesive Bandage Sales Market Share by Country (2019-2024)
- Table 36. Americas Liquid Adhesive Bandage Revenue by Country (2019-2024) & (\$ Millions)
- Table 37. Americas Liquid Adhesive Bandage Revenue Market Share by Country (2019-2024)
- Table 38. Americas Liquid Adhesive Bandage Sales by Type (2019-2024) & (K Units)
- Table 39. Americas Liquid Adhesive Bandage Sales by Application (2019-2024) & (K Units)
- Table 40. APAC Liquid Adhesive Bandage Sales by Region (2019-2024) & (K Units)
- Table 41. APAC Liquid Adhesive Bandage Sales Market Share by Region (2019-2024)
- Table 42. APAC Liquid Adhesive Bandage Revenue by Region (2019-2024) & (\$ Millions)
- Table 43. APAC Liquid Adhesive Bandage Revenue Market Share by Region (2019-2024)
- Table 44. APAC Liquid Adhesive Bandage Sales by Type (2019-2024) & (K Units)
- Table 45. APAC Liquid Adhesive Bandage Sales by Application (2019-2024) & (K Units)
- Table 46. Europe Liquid Adhesive Bandage Sales by Country (2019-2024) & (K Units)
- Table 47. Europe Liquid Adhesive Bandage Sales Market Share by Country



(2019-2024)

Table 48. Europe Liquid Adhesive Bandage Revenue by Country (2019-2024) & (\$ Millions)

Table 49. Europe Liquid Adhesive Bandage Revenue Market Share by Country (2019-2024)

Table 50. Europe Liquid Adhesive Bandage Sales by Type (2019-2024) & (K Units)

Table 51. Europe Liquid Adhesive Bandage Sales by Application (2019-2024) & (K Units)

Table 52. Middle East & Africa Liquid Adhesive Bandage Sales by Country (2019-2024) & (K Units)

Table 53. Middle East & Africa Liquid Adhesive Bandage Sales Market Share by Country (2019-2024)

Table 54. Middle East & Africa Liquid Adhesive Bandage Revenue by Country (2019-2024) & (\$ Millions)

Table 55. Middle East & Africa Liquid Adhesive Bandage Revenue Market Share by Country (2019-2024)

Table 56. Middle East & Africa Liquid Adhesive Bandage Sales by Type (2019-2024) & (K Units)

Table 57. Middle East & Africa Liquid Adhesive Bandage Sales by Application (2019-2024) & (K Units)

Table 58. Key Market Drivers & Growth Opportunities of Liquid Adhesive Bandage

Table 59. Key Market Challenges & Risks of Liquid Adhesive Bandage

Table 60. Key Industry Trends of Liquid Adhesive Bandage

Table 61. Liquid Adhesive Bandage Raw Material

Table 62. Key Suppliers of Raw Materials

Table 63. Liquid Adhesive Bandage Distributors List

Table 64. Liquid Adhesive Bandage Customer List

Table 65. Global Liquid Adhesive Bandage Sales Forecast by Region (2025-2030) & (K Units)

Table 66. Global Liquid Adhesive Bandage Revenue Forecast by Region (2025-2030) & (\$ millions)

Table 67. Americas Liquid Adhesive Bandage Sales Forecast by Country (2025-2030) & (K Units)

Table 68. Americas Liquid Adhesive Bandage Revenue Forecast by Country (2025-2030) & (\$ millions)

Table 69. APAC Liquid Adhesive Bandage Sales Forecast by Region (2025-2030) & (K Units)

Table 70. APAC Liquid Adhesive Bandage Revenue Forecast by Region (2025-2030) & (\$ millions)



Table 71. Europe Liquid Adhesive Bandage Sales Forecast by Country (2025-2030) & (K Units)

Table 72. Europe Liquid Adhesive Bandage Revenue Forecast by Country (2025-2030) & (\$ millions)

Table 73. Middle East & Africa Liquid Adhesive Bandage Sales Forecast by Country (2025-2030) & (K Units)

Table 74. Middle East & Africa Liquid Adhesive Bandage Revenue Forecast by Country (2025-2030) & (\$ millions)

Table 75. Global Liquid Adhesive Bandage Sales Forecast by Type (2025-2030) & (K Units)

Table 76. Global Liquid Adhesive Bandage Revenue Forecast by Type (2025-2030) & (\$ Millions)

Table 77. Global Liquid Adhesive Bandage Sales Forecast by Application (2025-2030) & (K Units)

Table 78. Global Liquid Adhesive Bandage Revenue Forecast by Application (2025-2030) & (\$ Millions)

Table 79. Kobayashi.Co. Basic Information, Liquid Adhesive Bandage Manufacturing Base, Sales Area and Its Competitors

Table 80. Kobayashi.Co. Liquid Adhesive Bandage Product Portfolios and Specifications

Table 81. Kobayashi.Co. Liquid Adhesive Bandage Sales (K Units), Revenue (\$ Million), Price (US\$/Unit) and Gross Margin (2019-2024)

Table 82. Kobayashi.Co. Main Business

Table 83. Kobayashi.Co. Latest Developments

Table 84. Chemence Basic Information, Liquid Adhesive Bandage Manufacturing Base, Sales Area and Its Competitors

Table 85. Chemence Liquid Adhesive Bandage Product Portfolios and Specifications

Table 86. Chemence Liquid Adhesive Bandage Sales (K Units), Revenue (\$ Million),

Price (US\$/Unit) and Gross Margin (2019-2024)

Table 87. Chemence Main Business

Table 88. Chemence Latest Developments

Table 89. Advantice Health Basic Information, Liquid Adhesive Bandage Manufacturing Base, Sales Area and Its Competitors

Table 90. Advantice Health Liquid Adhesive Bandage Product Portfolios and Specifications

Table 91. Advantice Health Liquid Adhesive Bandage Sales (K Units), Revenue (\$ Million), Price (US\$/Unit) and Gross Margin (2019-2024)

Table 92. Advantice Health Main Business

Table 93. Advantice Health Latest Developments



Table 94. Taisho.Co. Basic Information, Liquid Adhesive Bandage Manufacturing Base, Sales Area and Its Competitors

Table 95. Taisho.Co. Liquid Adhesive Bandage Product Portfolios and Specifications

Table 96. Taisho.Co. Liquid Adhesive Bandage Sales (K Units), Revenue (\$ Million),

Price (US\$/Unit) and Gross Margin (2019-2024)

Table 97. Taisho.Co. Main Business

Table 98. Taisho.Co. Latest Developments

Table 99. M?Inlycke Health Care Basic Information, Liquid Adhesive Bandage

Manufacturing Base, Sales Area and Its Competitors

Table 100. M?Inlycke Health Care Liquid Adhesive Bandage Product Portfolios and Specifications

Table 101. M?Inlycke Health Care Liquid Adhesive Bandage Sales (K Units), Revenue (\$ Million), Price (US\$/Unit) and Gross Margin (2019-2024)

Table 102. M?Inlycke Health Care Main Business

Table 103. M?Inlycke Health Care Latest Developments

Table 104. Sch?lke & Mayr GmbH Basic Information, Liquid Adhesive Bandage

Manufacturing Base, Sales Area and Its Competitors

Table 105. Sch?lke & Mayr GmbH Liquid Adhesive Bandage Product Portfolios and Specifications

Table 106. Sch?lke & Mayr GmbH Liquid Adhesive Bandage Sales (K Units), Revenue (\$ Million), Price (US\$/Unit) and Gross Margin (2019-2024)

Table 107. Sch?lke & Mayr GmbH Main Business

Table 108. Sch?lke & Mayr GmbH Latest Developments

Table 109. Haishi Hainuo Basic Information, Liquid Adhesive Bandage Manufacturing

Base, Sales Area and Its Competitors

Table 110. Haishi Hainuo Liquid Adhesive Bandage Product Portfolios and Specifications

Table 111. Haishi Hainuo Liquid Adhesive Bandage Sales (K Units), Revenue (\$

Million), Price (US\$/Unit) and Gross Margin (2019-2024)

Table 112. Haishi Hainuo Main Business

Table 113. Haishi Hainuo Latest Developments

Table 114. Winner Medical Basic Information, Liquid Adhesive Bandage Manufacturing

Base, Sales Area and Its Competitors

Table 115. Winner Medical Liquid Adhesive Bandage Product Portfolios and Specifications

Table 116. Winner Medical Liquid Adhesive Bandage Sales (K Units), Revenue (\$

Million), Price (US\$/Unit) and Gross Margin (2019-2024)

Table 117. Winner Medical Main Business

Table 118. Winner Medical Latest Developments



Table 119. Zhende Medical Basic Information, Liquid Adhesive Bandage Manufacturing Base, Sales Area and Its Competitors

Table 120. Zhende Medical Liquid Adhesive Bandage Product Portfolios and Specifications

Table 121. Zhende Medical Liquid Adhesive Bandage Sales (K Units), Revenue (\$ Million), Price (US\$/Unit) and Gross Margin (2019-2024)

Table 122. Zhende Medical Main Business

Table 123. Zhende Medical Latest Developments



List Of Figures

LIST OF FIGURES

- Figure 1. Picture of Liquid Adhesive Bandage
- Figure 2. Liquid Adhesive Bandage Report Years Considered
- Figure 3. Research Objectives
- Figure 4. Research Methodology
- Figure 5. Research Process and Data Source
- Figure 6. Global Liquid Adhesive Bandage Sales Growth Rate 2019-2030 (K Units)
- Figure 7. Global Liquid Adhesive Bandage Revenue Growth Rate 2019-2030 (\$ Millions)
- Figure 8. Liquid Adhesive Bandage Sales by Region (2019, 2023 & 2030) & (\$ Millions)
- Figure 9. Product Picture of For Acute Wound
- Figure 10. Product Picture of For Chronic Wound
- Figure 11. Product Picture of For Surgical Wound
- Figure 12. Global Liquid Adhesive Bandage Sales Market Share by Type in 2023
- Figure 13. Global Liquid Adhesive Bandage Revenue Market Share by Type (2019-2024)
- Figure 14. Liquid Adhesive Bandage Consumed in Online Sales
- Figure 15. Global Liquid Adhesive Bandage Market: Online Sales (2019-2024) & (K Units)
- Figure 16. Liquid Adhesive Bandage Consumed in Offline Sales
- Figure 17. Global Liquid Adhesive Bandage Market: Offline Sales (2019-2024) & (K Units)
- Figure 18. Global Liquid Adhesive Bandage Sales Market Share by Application (2023)
- Figure 19. Global Liquid Adhesive Bandage Revenue Market Share by Application in 2023
- Figure 20. Liquid Adhesive Bandage Sales Market by Company in 2023 (K Units)
- Figure 21. Global Liquid Adhesive Bandage Sales Market Share by Company in 2023
- Figure 22. Liquid Adhesive Bandage Revenue Market by Company in 2023 (\$ Million)
- Figure 23. Global Liquid Adhesive Bandage Revenue Market Share by Company in 2023
- Figure 24. Global Liquid Adhesive Bandage Sales Market Share by Geographic Region (2019-2024)
- Figure 25. Global Liquid Adhesive Bandage Revenue Market Share by Geographic Region in 2023
- Figure 26. Americas Liquid Adhesive Bandage Sales 2019-2024 (K Units)
- Figure 27. Americas Liquid Adhesive Bandage Revenue 2019-2024 (\$ Millions)



- Figure 28. APAC Liquid Adhesive Bandage Sales 2019-2024 (K Units)
- Figure 29. APAC Liquid Adhesive Bandage Revenue 2019-2024 (\$ Millions)
- Figure 30. Europe Liquid Adhesive Bandage Sales 2019-2024 (K Units)
- Figure 31. Europe Liquid Adhesive Bandage Revenue 2019-2024 (\$ Millions)
- Figure 32. Middle East & Africa Liquid Adhesive Bandage Sales 2019-2024 (K Units)
- Figure 33. Middle East & Africa Liquid Adhesive Bandage Revenue 2019-2024 (\$ Millions)
- Figure 34. Americas Liquid Adhesive Bandage Sales Market Share by Country in 2023
- Figure 35. Americas Liquid Adhesive Bandage Revenue Market Share by Country in 2023
- Figure 36. Americas Liquid Adhesive Bandage Sales Market Share by Type (2019-2024)
- Figure 37. Americas Liquid Adhesive Bandage Sales Market Share by Application (2019-2024)
- Figure 38. United States Liquid Adhesive Bandage Revenue Growth 2019-2024 (\$ Millions)
- Figure 39. Canada Liquid Adhesive Bandage Revenue Growth 2019-2024 (\$ Millions)
- Figure 40. Mexico Liquid Adhesive Bandage Revenue Growth 2019-2024 (\$ Millions)
- Figure 41. Brazil Liquid Adhesive Bandage Revenue Growth 2019-2024 (\$ Millions)
- Figure 42. APAC Liquid Adhesive Bandage Sales Market Share by Region in 2023
- Figure 43. APAC Liquid Adhesive Bandage Revenue Market Share by Regions in 2023
- Figure 44. APAC Liquid Adhesive Bandage Sales Market Share by Type (2019-2024)
- Figure 45. APAC Liquid Adhesive Bandage Sales Market Share by Application (2019-2024)
- Figure 46. China Liquid Adhesive Bandage Revenue Growth 2019-2024 (\$ Millions)
- Figure 47. Japan Liquid Adhesive Bandage Revenue Growth 2019-2024 (\$ Millions)
- Figure 48. South Korea Liquid Adhesive Bandage Revenue Growth 2019-2024 (\$ Millions)
- Figure 49. Southeast Asia Liquid Adhesive Bandage Revenue Growth 2019-2024 (\$ Millions)
- Figure 50. India Liquid Adhesive Bandage Revenue Growth 2019-2024 (\$ Millions)
- Figure 51. Australia Liquid Adhesive Bandage Revenue Growth 2019-2024 (\$ Millions)
- Figure 52. China Taiwan Liquid Adhesive Bandage Revenue Growth 2019-2024 (\$ Millions)
- Figure 53. Europe Liquid Adhesive Bandage Sales Market Share by Country in 2023
- Figure 54. Europe Liquid Adhesive Bandage Revenue Market Share by Country in 2023
- Figure 55. Europe Liquid Adhesive Bandage Sales Market Share by Type (2019-2024)
- Figure 56. Europe Liquid Adhesive Bandage Sales Market Share by Application (2019-2024)



- Figure 57. Germany Liquid Adhesive Bandage Revenue Growth 2019-2024 (\$ Millions)
- Figure 58. France Liquid Adhesive Bandage Revenue Growth 2019-2024 (\$ Millions)
- Figure 59. UK Liquid Adhesive Bandage Revenue Growth 2019-2024 (\$ Millions)
- Figure 60. Italy Liquid Adhesive Bandage Revenue Growth 2019-2024 (\$ Millions)
- Figure 61. Russia Liquid Adhesive Bandage Revenue Growth 2019-2024 (\$ Millions)
- Figure 62. Middle East & Africa Liquid Adhesive Bandage Sales Market Share by Country in 2023
- Figure 63. Middle East & Africa Liquid Adhesive Bandage Revenue Market Share by Country in 2023
- Figure 64. Middle East & Africa Liquid Adhesive Bandage Sales Market Share by Type (2019-2024)
- Figure 65. Middle East & Africa Liquid Adhesive Bandage Sales Market Share by Application (2019-2024)
- Figure 66. Egypt Liquid Adhesive Bandage Revenue Growth 2019-2024 (\$ Millions)
- Figure 67. South Africa Liquid Adhesive Bandage Revenue Growth 2019-2024 (\$ Millions)
- Figure 68. Israel Liquid Adhesive Bandage Revenue Growth 2019-2024 (\$ Millions)
- Figure 69. Turkey Liquid Adhesive Bandage Revenue Growth 2019-2024 (\$ Millions)
- Figure 70. GCC Country Liquid Adhesive Bandage Revenue Growth 2019-2024 (\$ Millions)
- Figure 71. Manufacturing Cost Structure Analysis of Liquid Adhesive Bandage in 2023
- Figure 72. Manufacturing Process Analysis of Liquid Adhesive Bandage
- Figure 73. Industry Chain Structure of Liquid Adhesive Bandage
- Figure 74. Channels of Distribution
- Figure 75. Global Liquid Adhesive Bandage Sales Market Forecast by Region (2025-2030)
- Figure 76. Global Liquid Adhesive Bandage Revenue Market Share Forecast by Region (2025-2030)
- Figure 77. Global Liquid Adhesive Bandage Sales Market Share Forecast by Type (2025-2030)
- Figure 78. Global Liquid Adhesive Bandage Revenue Market Share Forecast by Type (2025-2030)
- Figure 79. Global Liquid Adhesive Bandage Sales Market Share Forecast by Application (2025-2030)
- Figure 80. Global Liquid Adhesive Bandage Revenue Market Share Forecast by Application (2025-2030)



I would like to order

Product name: Global Liquid Adhesive Bandage Market Growth 2024-2030

Product link: https://marketpublishers.com/r/GB9EFAB1E094EN.html

Price: US\$ 3,660.00 (Single User License / Electronic Delivery)

If you want to order Corporate License or Hard Copy, please, contact our Customer

Service:

info@marketpublishers.com

Payment

To pay by Credit Card (Visa, MasterCard, American Express, PayPal), please, click button on product page https://marketpublishers.com/r/GB9EFAB1E094EN.html

To pay by Wire Transfer, please, fill in your contact details in the form below:

First name:	
Last name:	
Email:	
Company:	
Address:	
City:	
Zip code:	
Country:	
Tel:	
Fax:	
Your message:	
	**All fields are required
	Custumer signature

Please, note that by ordering from marketpublishers.com you are agreeing to our Terms & Conditions at https://marketpublishers.com/docs/terms.html

To place an order via fax simply print this form, fill in the information below and fax the completed form to +44 20 7900 3970