

Global Lime Rotary Kiln Market Growth 2024-2030

https://marketpublishers.com/r/G98C04F04E7CEN.html

Date: June 2024

Pages: 128

Price: US\$ 3,660.00 (Single User License)

ID: G98C04F04E7CEN

Abstracts

The report requires updating with new data and is sent in 48 hours after order is placed.

According to our LPI (LP Information) latest study, the global Lime Rotary Kiln market size was valued at US\$ million in 2023. With growing demand in downstream market, the Lime Rotary Kiln is forecast to a readjusted size of US\$ million by 2030 with a CAGR of % during review period.

The research report highlights the growth potential of the global Lime Rotary Kiln market. Lime Rotary Kiln are expected to show stable growth in the future market. However, product differentiation, reducing costs, and supply chain optimization remain crucial for the widespread adoption of Lime Rotary Kiln. Market players need to invest in research and development, forge strategic partnerships, and align their offerings with evolving consumer preferences to capitalize on the immense opportunities presented by the Lime Rotary Kiln market.

Key Features:

The report on Lime Rotary Kiln market reflects various aspects and provide valuable insights into the industry.

Market Size and Growth: The research report provide an overview of the current size and growth of the Lime Rotary Kiln market. It may include historical data, market segmentation by Type (e.g., Less than 2000ton/day, 2000-5000ton/day), and regional breakdowns.

Market Drivers and Challenges: The report can identify and analyse the factors driving the growth of the Lime Rotary Kiln market, such as government regulations, environmental concerns, technological advancements, and changing consumer



preferences. It can also highlight the challenges faced by the industry, including infrastructure limitations, range anxiety, and high upfront costs.

Competitive Landscape: The research report provides analysis of the competitive landscape within the Lime Rotary Kiln market. It includes profiles of key players, their market share, strategies, and product offerings. The report can also highlight emerging players and their potential impact on the market.

Technological Developments: The research report can delve into the latest technological developments in the Lime Rotary Kiln industry. This include advancements in Lime Rotary Kiln technology, Lime Rotary Kiln new entrants, Lime Rotary Kiln new investment, and other innovations that are shaping the future of Lime Rotary Kiln.

Downstream Procumbent Preference: The report can shed light on customer procumbent behaviour and adoption trends in the Lime Rotary Kiln market. It includes factors influencing customer 'purchasing decisions, preferences for Lime Rotary Kiln product.

Government Policies and Incentives: The research report analyse the impact of government policies and incentives on the Lime Rotary Kiln market. This may include an assessment of regulatory frameworks, subsidies, tax incentives, and other measures aimed at promoting Lime Rotary Kiln market. The report also evaluates the effectiveness of these policies in driving market growth.

Environmental Impact and Sustainability: The research report assess the environmental impact and sustainability aspects of the Lime Rotary Kiln market.

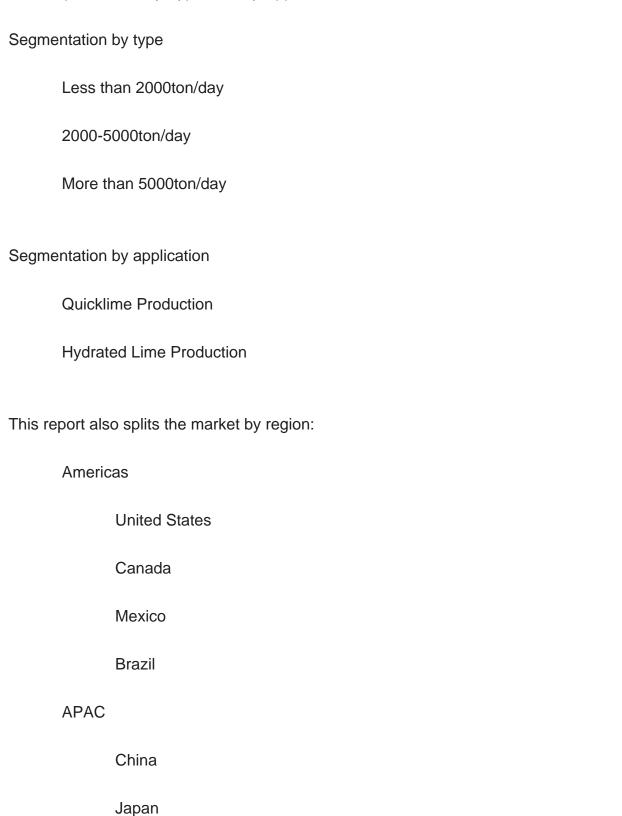
Market Forecasts and Future Outlook: Based on the analysis conducted, the research report provide market forecasts and outlook for the Lime Rotary Kiln industry. This includes projections of market size, growth rates, regional trends, and predictions on technological advancements and policy developments.

Recommendations and Opportunities: The report conclude with recommendations for industry stakeholders, policymakers, and investors. It highlights potential opportunities for market players to capitalize on emerging trends, overcome challenges, and contribute to the growth and development of the Lime Rotary Kiln market.

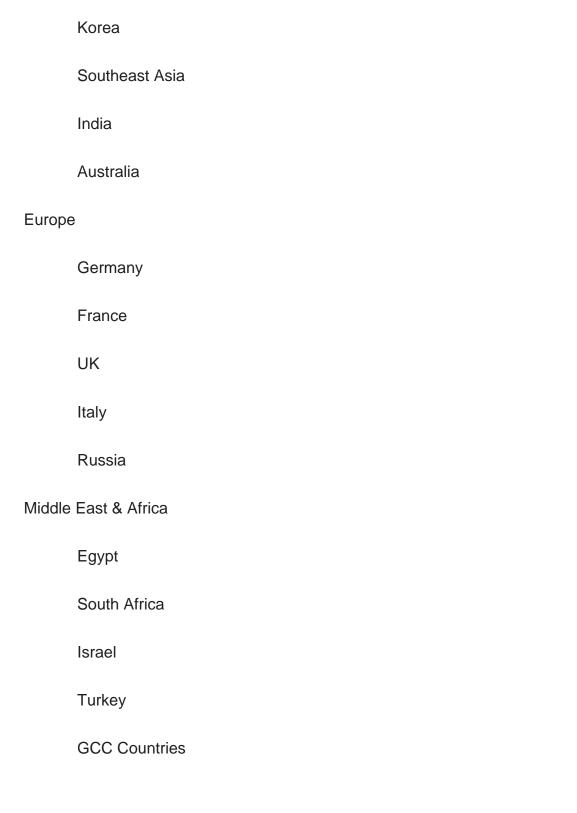
Market Segmentation:



Lime Rotary Kiln market is split by Type and by Application. For the period 2019-2030, the growth among segments provides accurate calculations and forecasts for consumption value by Type, and by Application in terms of volume and value.



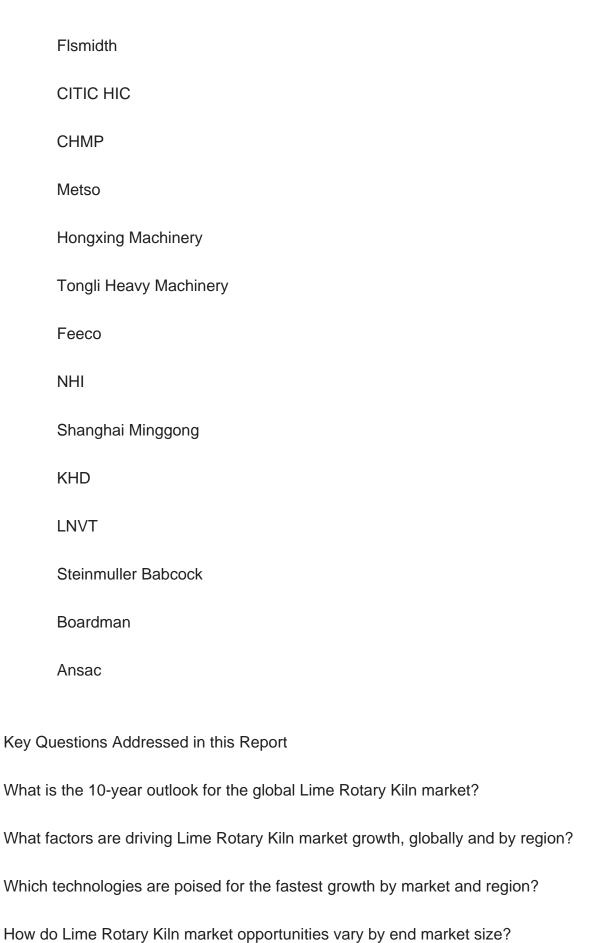




The below companies that are profiled have been selected based on inputs gathered from primary experts and analyzing the company's coverage, product portfolio, its market penetration.

Pengfei Group







How does Lime Rotary Kiln break out type, application?



Contents

1 SCOPE OF THE REPORT

- 1.1 Market Introduction
- 1.2 Years Considered
- 1.3 Research Objectives
- 1.4 Market Research Methodology
- 1.5 Research Process and Data Source
- 1.6 Economic Indicators
- 1.7 Currency Considered
- 1.8 Market Estimation Caveats

2 EXECUTIVE SUMMARY

- 2.1 World Market Overview
 - 2.1.1 Global Lime Rotary Kiln Annual Sales 2019-2030
- 2.1.2 World Current & Future Analysis for Lime Rotary Kiln by Geographic Region, 2019, 2023 & 2030
- 2.1.3 World Current & Future Analysis for Lime Rotary Kiln by Country/Region, 2019, 2023 & 2030
- 2.2 Lime Rotary Kiln Segment by Type
 - 2.2.1 Less than 2000ton/day
 - 2.2.2 2000-5000ton/day
 - 2.2.3 More than 5000ton/day
- 2.3 Lime Rotary Kiln Sales by Type
 - 2.3.1 Global Lime Rotary Kiln Sales Market Share by Type (2019-2024)
 - 2.3.2 Global Lime Rotary Kiln Revenue and Market Share by Type (2019-2024)
 - 2.3.3 Global Lime Rotary Kiln Sale Price by Type (2019-2024)
- 2.4 Lime Rotary Kiln Segment by Application
 - 2.4.1 Quicklime Production
 - 2.4.2 Hydrated Lime Production
- 2.5 Lime Rotary Kiln Sales by Application
 - 2.5.1 Global Lime Rotary Kiln Sale Market Share by Application (2019-2024)
 - 2.5.2 Global Lime Rotary Kiln Revenue and Market Share by Application (2019-2024)
 - 2.5.3 Global Lime Rotary Kiln Sale Price by Application (2019-2024)

3 GLOBAL LIME ROTARY KILN BY COMPANY



- 3.1 Global Lime Rotary Kiln Breakdown Data by Company
 - 3.1.1 Global Lime Rotary Kiln Annual Sales by Company (2019-2024)
 - 3.1.2 Global Lime Rotary Kiln Sales Market Share by Company (2019-2024)
- 3.2 Global Lime Rotary Kiln Annual Revenue by Company (2019-2024)
- 3.2.1 Global Lime Rotary Kiln Revenue by Company (2019-2024)
- 3.2.2 Global Lime Rotary Kiln Revenue Market Share by Company (2019-2024)
- 3.3 Global Lime Rotary Kiln Sale Price by Company
- 3.4 Key Manufacturers Lime Rotary Kiln Producing Area Distribution, Sales Area, Product Type
 - 3.4.1 Key Manufacturers Lime Rotary Kiln Product Location Distribution
- 3.4.2 Players Lime Rotary Kiln Products Offered
- 3.5 Market Concentration Rate Analysis
 - 3.5.1 Competition Landscape Analysis
 - 3.5.2 Concentration Ratio (CR3, CR5 and CR10) & (2019-2024)
- 3.6 New Products and Potential Entrants
- 3.7 Mergers & Acquisitions, Expansion

4 WORLD HISTORIC REVIEW FOR LIME ROTARY KILN BY GEOGRAPHIC REGION

- 4.1 World Historic Lime Rotary Kiln Market Size by Geographic Region (2019-2024)
- 4.1.1 Global Lime Rotary Kiln Annual Sales by Geographic Region (2019-2024)
- 4.1.2 Global Lime Rotary Kiln Annual Revenue by Geographic Region (2019-2024)
- 4.2 World Historic Lime Rotary Kiln Market Size by Country/Region (2019-2024)
 - 4.2.1 Global Lime Rotary Kiln Annual Sales by Country/Region (2019-2024)
 - 4.2.2 Global Lime Rotary Kiln Annual Revenue by Country/Region (2019-2024)
- 4.3 Americas Lime Rotary Kiln Sales Growth
- 4.4 APAC Lime Rotary Kiln Sales Growth
- 4.5 Europe Lime Rotary Kiln Sales Growth
- 4.6 Middle East & Africa Lime Rotary Kiln Sales Growth

5 AMERICAS

- 5.1 Americas Lime Rotary Kiln Sales by Country
 - 5.1.1 Americas Lime Rotary Kiln Sales by Country (2019-2024)
 - 5.1.2 Americas Lime Rotary Kiln Revenue by Country (2019-2024)
- 5.2 Americas Lime Rotary Kiln Sales by Type
- 5.3 Americas Lime Rotary Kiln Sales by Application
- 5.4 United States



- 5.5 Canada
- 5.6 Mexico
- 5.7 Brazil

6 APAC

- 6.1 APAC Lime Rotary Kiln Sales by Region
 - 6.1.1 APAC Lime Rotary Kiln Sales by Region (2019-2024)
 - 6.1.2 APAC Lime Rotary Kiln Revenue by Region (2019-2024)
- 6.2 APAC Lime Rotary Kiln Sales by Type
- 6.3 APAC Lime Rotary Kiln Sales by Application
- 6.4 China
- 6.5 Japan
- 6.6 South Korea
- 6.7 Southeast Asia
- 6.8 India
- 6.9 Australia
- 6.10 China Taiwan

7 EUROPE

- 7.1 Europe Lime Rotary Kiln by Country
 - 7.1.1 Europe Lime Rotary Kiln Sales by Country (2019-2024)
- 7.1.2 Europe Lime Rotary Kiln Revenue by Country (2019-2024)
- 7.2 Europe Lime Rotary Kiln Sales by Type
- 7.3 Europe Lime Rotary Kiln Sales by Application
- 7.4 Germany
- 7.5 France
- 7.6 UK
- 7.7 Italy
- 7.8 Russia

8 MIDDLE EAST & AFRICA

- 8.1 Middle East & Africa Lime Rotary Kiln by Country
 - 8.1.1 Middle East & Africa Lime Rotary Kiln Sales by Country (2019-2024)
 - 8.1.2 Middle East & Africa Lime Rotary Kiln Revenue by Country (2019-2024)
- 8.2 Middle East & Africa Lime Rotary Kiln Sales by Type
- 8.3 Middle East & Africa Lime Rotary Kiln Sales by Application



- 8.4 Egypt
- 8.5 South Africa
- 8.6 Israel
- 8.7 Turkey
- 8.8 GCC Countries

9 MARKET DRIVERS, CHALLENGES AND TRENDS

- 9.1 Market Drivers & Growth Opportunities
- 9.2 Market Challenges & Risks
- 9.3 Industry Trends

10 MANUFACTURING COST STRUCTURE ANALYSIS

- 10.1 Raw Material and Suppliers
- 10.2 Manufacturing Cost Structure Analysis of Lime Rotary Kiln
- 10.3 Manufacturing Process Analysis of Lime Rotary Kiln
- 10.4 Industry Chain Structure of Lime Rotary Kiln

11 MARKETING, DISTRIBUTORS AND CUSTOMER

- 11.1 Sales Channel
 - 11.1.1 Direct Channels
 - 11.1.2 Indirect Channels
- 11.2 Lime Rotary Kiln Distributors
- 11.3 Lime Rotary Kiln Customer

12 WORLD FORECAST REVIEW FOR LIME ROTARY KILN BY GEOGRAPHIC REGION

- 12.1 Global Lime Rotary Kiln Market Size Forecast by Region
 - 12.1.1 Global Lime Rotary Kiln Forecast by Region (2025-2030)
 - 12.1.2 Global Lime Rotary Kiln Annual Revenue Forecast by Region (2025-2030)
- 12.2 Americas Forecast by Country
- 12.3 APAC Forecast by Region
- 12.4 Europe Forecast by Country
- 12.5 Middle East & Africa Forecast by Country
- 12.6 Global Lime Rotary Kiln Forecast by Type
- 12.7 Global Lime Rotary Kiln Forecast by Application



13 KEY PLAYERS ANALYSIS

1	3.	1	Pei	na	fei	Gr	ou	p
ı	ა.	1	re	пq	ıeı	GI	Ou	J

- 13.1.1 Pengfei Group Company Information
- 13.1.2 Pengfei Group Lime Rotary Kiln Product Portfolios and Specifications
- 13.1.3 Pengfei Group Lime Rotary Kiln Sales, Revenue, Price and Gross Margin (2019-2024)
 - 13.1.4 Pengfei Group Main Business Overview
 - 13.1.5 Pengfei Group Latest Developments

13.2 Flsmidth

- 13.2.1 Flsmidth Company Information
- 13.2.2 Flsmidth Lime Rotary Kiln Product Portfolios and Specifications
- 13.2.3 Flsmidth Lime Rotary Kiln Sales, Revenue, Price and Gross Margin

(2019-2024)

- 13.2.4 Flsmidth Main Business Overview
- 13.2.5 Flsmidth Latest Developments

13.3 CITIC HIC

- 13.3.1 CITIC HIC Company Information
- 13.3.2 CITIC HIC Lime Rotary Kiln Product Portfolios and Specifications
- 13.3.3 CITIC HIC Lime Rotary Kiln Sales, Revenue, Price and Gross Margin (2019-2024)
 - 13.3.4 CITIC HIC Main Business Overview
 - 13.3.5 CITIC HIC Latest Developments

13.4 CHMP

- 13.4.1 CHMP Company Information
- 13.4.2 CHMP Lime Rotary Kiln Product Portfolios and Specifications
- 13.4.3 CHMP Lime Rotary Kiln Sales, Revenue, Price and Gross Margin (2019-2024)
- 13.4.4 CHMP Main Business Overview
- 13.4.5 CHMP Latest Developments

13.5 Metso

- 13.5.1 Metso Company Information
- 13.5.2 Metso Lime Rotary Kiln Product Portfolios and Specifications
- 13.5.3 Metso Lime Rotary Kiln Sales, Revenue, Price and Gross Margin (2019-2024)
- 13.5.4 Metso Main Business Overview
- 13.5.5 Metso Latest Developments

13.6 Hongxing Machinery

- 13.6.1 Hongxing Machinery Company Information
- 13.6.2 Hongxing Machinery Lime Rotary Kiln Product Portfolios and Specifications



- 13.6.3 Hongxing Machinery Lime Rotary Kiln Sales, Revenue, Price and Gross Margin (2019-2024)
 - 13.6.4 Hongxing Machinery Main Business Overview
 - 13.6.5 Hongxing Machinery Latest Developments
- 13.7 Tongli Heavy Machinery
 - 13.7.1 Tongli Heavy Machinery Company Information
 - 13.7.2 Tongli Heavy Machinery Lime Rotary Kiln Product Portfolios and Specifications
- 13.7.3 Tongli Heavy Machinery Lime Rotary Kiln Sales, Revenue, Price and Gross Margin (2019-2024)
 - 13.7.4 Tongli Heavy Machinery Main Business Overview
 - 13.7.5 Tongli Heavy Machinery Latest Developments
- 13.8 Feeco
 - 13.8.1 Feeco Company Information
 - 13.8.2 Feeco Lime Rotary Kiln Product Portfolios and Specifications
 - 13.8.3 Feeco Lime Rotary Kiln Sales, Revenue, Price and Gross Margin (2019-2024)
 - 13.8.4 Feeco Main Business Overview
- 13.8.5 Feeco Latest Developments
- 13.9 NHI
 - 13.9.1 NHI Company Information
 - 13.9.2 NHI Lime Rotary Kiln Product Portfolios and Specifications
 - 13.9.3 NHI Lime Rotary Kiln Sales, Revenue, Price and Gross Margin (2019-2024)
 - 13.9.4 NHI Main Business Overview
 - 13.9.5 NHI Latest Developments
- 13.10 Shanghai Minggong
 - 13.10.1 Shanghai Minggong Company Information
 - 13.10.2 Shanghai Minggong Lime Rotary Kiln Product Portfolios and Specifications
- 13.10.3 Shanghai Minggong Lime Rotary Kiln Sales, Revenue, Price and Gross Margin (2019-2024)
 - 13.10.4 Shanghai Minggong Main Business Overview
 - 13.10.5 Shanghai Minggong Latest Developments
- 13.11 KHD
 - 13.11.1 KHD Company Information
 - 13.11.2 KHD Lime Rotary Kiln Product Portfolios and Specifications
 - 13.11.3 KHD Lime Rotary Kiln Sales, Revenue, Price and Gross Margin (2019-2024)
 - 13.11.4 KHD Main Business Overview
 - 13.11.5 KHD Latest Developments
- 13.12 LNVT
- 13.12.1 LNVT Company Information
- 13.12.2 LNVT Lime Rotary Kiln Product Portfolios and Specifications



- 13.12.3 LNVT Lime Rotary Kiln Sales, Revenue, Price and Gross Margin (2019-2024)
- 13.12.4 LNVT Main Business Overview
- 13.12.5 LNVT Latest Developments
- 13.13 Steinmuller Babcock
 - 13.13.1 Steinmuller Babcock Company Information
 - 13.13.2 Steinmuller Babcock Lime Rotary Kiln Product Portfolios and Specifications
- 13.13.3 Steinmuller Babcock Lime Rotary Kiln Sales, Revenue, Price and Gross
- Margin (2019-2024)
 - 13.13.4 Steinmuller Babcock Main Business Overview
 - 13.13.5 Steinmuller Babcock Latest Developments
- 13.14 Boardman
 - 13.14.1 Boardman Company Information
 - 13.14.2 Boardman Lime Rotary Kiln Product Portfolios and Specifications
- 13.14.3 Boardman Lime Rotary Kiln Sales, Revenue, Price and Gross Margin (2019-2024)
- 13.14.4 Boardman Main Business Overview
- 13.14.5 Boardman Latest Developments
- 13.15 Ansac
 - 13.15.1 Ansac Company Information
 - 13.15.2 Ansac Lime Rotary Kiln Product Portfolios and Specifications
 - 13.15.3 Ansac Lime Rotary Kiln Sales, Revenue, Price and Gross Margin (2019-2024)
 - 13.15.4 Ansac Main Business Overview
 - 13.15.5 Ansac Latest Developments

14 RESEARCH FINDINGS AND CONCLUSION



List Of Tables

LIST OF TABLES

- Table 1. Lime Rotary Kiln Annual Sales CAGR by Geographic Region (2019, 2023 & 2030) & (\$ millions)
- Table 2. Lime Rotary Kiln Annual Sales CAGR by Country/Region (2019, 2023 & 2030) & (\$ millions)
- Table 3. Major Players of Less than 2000ton/day
- Table 4. Major Players of 2000-5000ton/day
- Table 5. Major Players of More than 5000ton/day
- Table 6. Global Lime Rotary Kiln Sales by Type (2019-2024) & (Units)
- Table 7. Global Lime Rotary Kiln Sales Market Share by Type (2019-2024)
- Table 8. Global Lime Rotary Kiln Revenue by Type (2019-2024) & (\$ million)
- Table 9. Global Lime Rotary Kiln Revenue Market Share by Type (2019-2024)
- Table 10. Global Lime Rotary Kiln Sale Price by Type (2019-2024) & (US\$/Unit)
- Table 11. Global Lime Rotary Kiln Sales by Application (2019-2024) & (Units)
- Table 12. Global Lime Rotary Kiln Sales Market Share by Application (2019-2024)
- Table 13. Global Lime Rotary Kiln Revenue by Application (2019-2024)
- Table 14. Global Lime Rotary Kiln Revenue Market Share by Application (2019-2024)
- Table 15. Global Lime Rotary Kiln Sale Price by Application (2019-2024) & (US\$/Unit)
- Table 16. Global Lime Rotary Kiln Sales by Company (2019-2024) & (Units)
- Table 17. Global Lime Rotary Kiln Sales Market Share by Company (2019-2024)
- Table 18. Global Lime Rotary Kiln Revenue by Company (2019-2024) (\$ Millions)
- Table 19. Global Lime Rotary Kiln Revenue Market Share by Company (2019-2024)
- Table 20. Global Lime Rotary Kiln Sale Price by Company (2019-2024) & (US\$/Unit)
- Table 21. Key Manufacturers Lime Rotary Kiln Producing Area Distribution and Sales Area
- Table 22. Players Lime Rotary Kiln Products Offered
- Table 23. Lime Rotary Kiln Concentration Ratio (CR3, CR5 and CR10) & (2019-2024)
- Table 24. New Products and Potential Entrants
- Table 25. Mergers & Acquisitions, Expansion
- Table 26. Global Lime Rotary Kiln Sales by Geographic Region (2019-2024) & (Units)
- Table 27. Global Lime Rotary Kiln Sales Market Share Geographic Region (2019-2024)
- Table 28. Global Lime Rotary Kiln Revenue by Geographic Region (2019-2024) & (\$ millions)
- Table 29. Global Lime Rotary Kiln Revenue Market Share by Geographic Region (2019-2024)
- Table 30. Global Lime Rotary Kiln Sales by Country/Region (2019-2024) & (Units)



- Table 31. Global Lime Rotary Kiln Sales Market Share by Country/Region (2019-2024)
- Table 32. Global Lime Rotary Kiln Revenue by Country/Region (2019-2024) & (\$ millions)
- Table 33. Global Lime Rotary Kiln Revenue Market Share by Country/Region (2019-2024)
- Table 34. Americas Lime Rotary Kiln Sales by Country (2019-2024) & (Units)
- Table 35. Americas Lime Rotary Kiln Sales Market Share by Country (2019-2024)
- Table 36. Americas Lime Rotary Kiln Revenue by Country (2019-2024) & (\$ Millions)
- Table 37. Americas Lime Rotary Kiln Revenue Market Share by Country (2019-2024)
- Table 38. Americas Lime Rotary Kiln Sales by Type (2019-2024) & (Units)
- Table 39. Americas Lime Rotary Kiln Sales by Application (2019-2024) & (Units)
- Table 40. APAC Lime Rotary Kiln Sales by Region (2019-2024) & (Units)
- Table 41. APAC Lime Rotary Kiln Sales Market Share by Region (2019-2024)
- Table 42. APAC Lime Rotary Kiln Revenue by Region (2019-2024) & (\$ Millions)
- Table 43. APAC Lime Rotary Kiln Revenue Market Share by Region (2019-2024)
- Table 44. APAC Lime Rotary Kiln Sales by Type (2019-2024) & (Units)
- Table 45. APAC Lime Rotary Kiln Sales by Application (2019-2024) & (Units)
- Table 46. Europe Lime Rotary Kiln Sales by Country (2019-2024) & (Units)
- Table 47. Europe Lime Rotary Kiln Sales Market Share by Country (2019-2024)
- Table 48. Europe Lime Rotary Kiln Revenue by Country (2019-2024) & (\$ Millions)
- Table 49. Europe Lime Rotary Kiln Revenue Market Share by Country (2019-2024)
- Table 50. Europe Lime Rotary Kiln Sales by Type (2019-2024) & (Units)
- Table 51. Europe Lime Rotary Kiln Sales by Application (2019-2024) & (Units)
- Table 52. Middle East & Africa Lime Rotary Kiln Sales by Country (2019-2024) & (Units)
- Table 53. Middle East & Africa Lime Rotary Kiln Sales Market Share by Country (2019-2024)
- Table 54. Middle East & Africa Lime Rotary Kiln Revenue by Country (2019-2024) & (\$ Millions)
- Table 55. Middle East & Africa Lime Rotary Kiln Revenue Market Share by Country (2019-2024)
- Table 56. Middle East & Africa Lime Rotary Kiln Sales by Type (2019-2024) & (Units)
- Table 57. Middle East & Africa Lime Rotary Kiln Sales by Application (2019-2024) & (Units)
- Table 58. Key Market Drivers & Growth Opportunities of Lime Rotary Kiln
- Table 59. Key Market Challenges & Risks of Lime Rotary Kiln
- Table 60. Key Industry Trends of Lime Rotary Kiln
- Table 61. Lime Rotary Kiln Raw Material
- Table 62. Key Suppliers of Raw Materials
- Table 63. Lime Rotary Kiln Distributors List



- Table 64. Lime Rotary Kiln Customer List
- Table 65. Global Lime Rotary Kiln Sales Forecast by Region (2025-2030) & (Units)
- Table 66. Global Lime Rotary Kiln Revenue Forecast by Region (2025-2030) & (\$ millions)
- Table 67. Americas Lime Rotary Kiln Sales Forecast by Country (2025-2030) & (Units)
- Table 68. Americas Lime Rotary Kiln Revenue Forecast by Country (2025-2030) & (\$ millions)
- Table 69. APAC Lime Rotary Kiln Sales Forecast by Region (2025-2030) & (Units)
- Table 70. APAC Lime Rotary Kiln Revenue Forecast by Region (2025-2030) & (\$ millions)
- Table 71. Europe Lime Rotary Kiln Sales Forecast by Country (2025-2030) & (Units)
- Table 72. Europe Lime Rotary Kiln Revenue Forecast by Country (2025-2030) & (\$ millions)
- Table 73. Middle East & Africa Lime Rotary Kiln Sales Forecast by Country (2025-2030) & (Units)
- Table 74. Middle East & Africa Lime Rotary Kiln Revenue Forecast by Country (2025-2030) & (\$ millions)
- Table 75. Global Lime Rotary Kiln Sales Forecast by Type (2025-2030) & (Units)
- Table 76. Global Lime Rotary Kiln Revenue Forecast by Type (2025-2030) & (\$ Millions)
- Table 77. Global Lime Rotary Kiln Sales Forecast by Application (2025-2030) & (Units)
- Table 78. Global Lime Rotary Kiln Revenue Forecast by Application (2025-2030) & (\$ Millions)
- Table 79. Pengfei Group Basic Information, Lime Rotary Kiln Manufacturing Base, Sales Area and Its Competitors
- Table 80. Pengfei Group Lime Rotary Kiln Product Portfolios and Specifications
- Table 81. Pengfei Group Lime Rotary Kiln Sales (Units), Revenue (\$ Million), Price (US\$/Unit) and Gross Margin (2019-2024)
- Table 82. Pengfei Group Main Business
- Table 83. Pengfei Group Latest Developments
- Table 84. Flsmidth Basic Information, Lime Rotary Kiln Manufacturing Base, Sales Area and Its Competitors
- Table 85. Flsmidth Lime Rotary Kiln Product Portfolios and Specifications
- Table 86. Flsmidth Lime Rotary Kiln Sales (Units), Revenue (\$ Million), Price (US\$/Unit) and Gross Margin (2019-2024)
- Table 87. Flsmidth Main Business
- Table 88. Flsmidth Latest Developments
- Table 89. CITIC HIC Basic Information, Lime Rotary Kiln Manufacturing Base, Sales Area and Its Competitors



Table 90. CITIC HIC Lime Rotary Kiln Product Portfolios and Specifications

Table 91. CITIC HIC Lime Rotary Kiln Sales (Units), Revenue (\$ Million), Price

(US\$/Unit) and Gross Margin (2019-2024)

Table 92. CITIC HIC Main Business

Table 93. CITIC HIC Latest Developments

Table 94. CHMP Basic Information, Lime Rotary Kiln Manufacturing Base, Sales Area and Its Competitors

Table 95. CHMP Lime Rotary Kiln Product Portfolios and Specifications

Table 96. CHMP Lime Rotary Kiln Sales (Units), Revenue (\$ Million), Price (US\$/Unit) and Gross Margin (2019-2024)

Table 97. CHMP Main Business

Table 98. CHMP Latest Developments

Table 99. Metso Basic Information, Lime Rotary Kiln Manufacturing Base, Sales Area and Its Competitors

Table 100. Metso Lime Rotary Kiln Product Portfolios and Specifications

Table 101. Metso Lime Rotary Kiln Sales (Units), Revenue (\$ Million), Price (US\$/Unit) and Gross Margin (2019-2024)

Table 102. Metso Main Business

Table 103. Metso Latest Developments

Table 104. Hongxing Machinery Basic Information, Lime Rotary Kiln Manufacturing

Base, Sales Area and Its Competitors

Table 105. Hongxing Machinery Lime Rotary Kiln Product Portfolios and Specifications

Table 106. Hongxing Machinery Lime Rotary Kiln Sales (Units), Revenue (\$ Million),

Price (US\$/Unit) and Gross Margin (2019-2024)

Table 107. Hongxing Machinery Main Business

Table 108. Hongxing Machinery Latest Developments

Table 109. Tongli Heavy Machinery Basic Information, Lime Rotary Kiln Manufacturing

Base, Sales Area and Its Competitors

Table 110. Tongli Heavy Machinery Lime Rotary Kiln Product Portfolios and Specifications

Table 111. Tongli Heavy Machinery Lime Rotary Kiln Sales (Units), Revenue (\$ Million),

Price (US\$/Unit) and Gross Margin (2019-2024)

Table 112. Tongli Heavy Machinery Main Business

Table 113. Tongli Heavy Machinery Latest Developments

Table 114. Feeco Basic Information, Lime Rotary Kiln Manufacturing Base, Sales Area and Its Competitors

Table 115. Feeco Lime Rotary Kiln Product Portfolios and Specifications

Table 116. Feeco Lime Rotary Kiln Sales (Units), Revenue (\$ Million), Price (US\$/Unit) and Gross Margin (2019-2024)



Table 117. Feeco Main Business

Table 118. Feeco Latest Developments

Table 119. NHI Basic Information, Lime Rotary Kiln Manufacturing Base, Sales Area and Its Competitors

Table 120. NHI Lime Rotary Kiln Product Portfolios and Specifications

Table 121. NHI Lime Rotary Kiln Sales (Units), Revenue (\$ Million), Price (US\$/Unit)

and Gross Margin (2019-2024)

Table 122. NHI Main Business

Table 123. NHI Latest Developments

Table 124. Shanghai Minggong Basic Information, Lime Rotary Kiln Manufacturing

Base, Sales Area and Its Competitors

Table 125. Shanghai Minggong Lime Rotary Kiln Product Portfolios and Specifications

Table 126. Shanghai Minggong Lime Rotary Kiln Sales (Units), Revenue (\$ Million),

Price (US\$/Unit) and Gross Margin (2019-2024)

Table 127. Shanghai Minggong Main Business

Table 128. Shanghai Minggong Latest Developments

Table 129. KHD Basic Information, Lime Rotary Kiln Manufacturing Base, Sales Area and Its Competitors

Table 130. KHD Lime Rotary Kiln Product Portfolios and Specifications

Table 131. KHD Lime Rotary Kiln Sales (Units), Revenue (\$ Million), Price (US\$/Unit) and Gross Margin (2019-2024)

Table 132. KHD Main Business

Table 133. KHD Latest Developments

Table 134. LNVT Basic Information, Lime Rotary Kiln Manufacturing Base, Sales Area and Its Competitors

Table 135. LNVT Lime Rotary Kiln Product Portfolios and Specifications

Table 136. LNVT Lime Rotary Kiln Sales (Units), Revenue (\$ Million), Price (US\$/Unit) and Gross Margin (2019-2024)

Table 137. LNVT Main Business

Table 138. LNVT Latest Developments

Table 139. Steinmuller Babcock Basic Information, Lime Rotary Kiln Manufacturing

Base, Sales Area and Its Competitors

Table 140. Steinmuller Babcock Lime Rotary Kiln Product Portfolios and Specifications

Table 141. Steinmuller Babcock Lime Rotary Kiln Sales (Units), Revenue (\$ Million),

Price (US\$/Unit) and Gross Margin (2019-2024)

Table 142. Steinmuller Babcock Main Business

Table 143. Steinmuller Babcock Latest Developments

Table 144. Boardman Basic Information, Lime Rotary Kiln Manufacturing Base, Sales Area and Its Competitors



Table 145. Boardman Lime Rotary Kiln Product Portfolios and Specifications

Table 146. Boardman Lime Rotary Kiln Sales (Units), Revenue (\$ Million), Price

(US\$/Unit) and Gross Margin (2019-2024)

Table 147. Boardman Main Business

Table 148. Boardman Latest Developments

Table 149. Ansac Basic Information, Lime Rotary Kiln Manufacturing Base, Sales Area and Its Competitors

Table 150. Ansac Lime Rotary Kiln Product Portfolios and Specifications

Table 151. Ansac Lime Rotary Kiln Sales (Units), Revenue (\$ Million), Price (US\$/Unit) and Gross Margin (2019-2024)

Table 152. Ansac Main Business

Table 153. Ansac Latest Developments



List Of Figures

LIST OF FIGURES

- Figure 1. Picture of Lime Rotary Kiln
- Figure 2. Lime Rotary Kiln Report Years Considered
- Figure 3. Research Objectives
- Figure 4. Research Methodology
- Figure 5. Research Process and Data Source
- Figure 6. Global Lime Rotary Kiln Sales Growth Rate 2019-2030 (Units)
- Figure 7. Global Lime Rotary Kiln Revenue Growth Rate 2019-2030 (\$ Millions)
- Figure 8. Lime Rotary Kiln Sales by Region (2019, 2023 & 2030) & (\$ Millions)
- Figure 9. Product Picture of Less than 2000ton/day
- Figure 10. Product Picture of 2000-5000ton/day
- Figure 11. Product Picture of More than 5000ton/day
- Figure 12. Global Lime Rotary Kiln Sales Market Share by Type in 2023
- Figure 13. Global Lime Rotary Kiln Revenue Market Share by Type (2019-2024)
- Figure 14. Lime Rotary Kiln Consumed in Quicklime Production
- Figure 15. Global Lime Rotary Kiln Market: Quicklime Production (2019-2024) & (Units)
- Figure 16. Lime Rotary Kiln Consumed in Hydrated Lime Production
- Figure 17. Global Lime Rotary Kiln Market: Hydrated Lime Production (2019-2024) & (Units)
- Figure 18. Global Lime Rotary Kiln Sales Market Share by Application (2023)
- Figure 19. Global Lime Rotary Kiln Revenue Market Share by Application in 2023
- Figure 20. Lime Rotary Kiln Sales Market by Company in 2023 (Units)
- Figure 21. Global Lime Rotary Kiln Sales Market Share by Company in 2023
- Figure 22. Lime Rotary Kiln Revenue Market by Company in 2023 (\$ Million)
- Figure 23. Global Lime Rotary Kiln Revenue Market Share by Company in 2023
- Figure 24. Global Lime Rotary Kiln Sales Market Share by Geographic Region (2019-2024)
- Figure 25. Global Lime Rotary Kiln Revenue Market Share by Geographic Region in 2023
- Figure 26. Americas Lime Rotary Kiln Sales 2019-2024 (Units)
- Figure 27. Americas Lime Rotary Kiln Revenue 2019-2024 (\$ Millions)
- Figure 28. APAC Lime Rotary Kiln Sales 2019-2024 (Units)
- Figure 29. APAC Lime Rotary Kiln Revenue 2019-2024 (\$ Millions)
- Figure 30. Europe Lime Rotary Kiln Sales 2019-2024 (Units)
- Figure 31. Europe Lime Rotary Kiln Revenue 2019-2024 (\$ Millions)
- Figure 32. Middle East & Africa Lime Rotary Kiln Sales 2019-2024 (Units)



- Figure 33. Middle East & Africa Lime Rotary Kiln Revenue 2019-2024 (\$ Millions)
- Figure 34. Americas Lime Rotary Kiln Sales Market Share by Country in 2023
- Figure 35. Americas Lime Rotary Kiln Revenue Market Share by Country in 2023
- Figure 36. Americas Lime Rotary Kiln Sales Market Share by Type (2019-2024)
- Figure 37. Americas Lime Rotary Kiln Sales Market Share by Application (2019-2024)
- Figure 38. United States Lime Rotary Kiln Revenue Growth 2019-2024 (\$ Millions)
- Figure 39. Canada Lime Rotary Kiln Revenue Growth 2019-2024 (\$ Millions)
- Figure 40. Mexico Lime Rotary Kiln Revenue Growth 2019-2024 (\$ Millions)
- Figure 41. Brazil Lime Rotary Kiln Revenue Growth 2019-2024 (\$ Millions)
- Figure 42. APAC Lime Rotary Kiln Sales Market Share by Region in 2023
- Figure 43. APAC Lime Rotary Kiln Revenue Market Share by Regions in 2023
- Figure 44. APAC Lime Rotary Kiln Sales Market Share by Type (2019-2024)
- Figure 45. APAC Lime Rotary Kiln Sales Market Share by Application (2019-2024)
- Figure 46. China Lime Rotary Kiln Revenue Growth 2019-2024 (\$ Millions)
- Figure 47. Japan Lime Rotary Kiln Revenue Growth 2019-2024 (\$ Millions)
- Figure 48. South Korea Lime Rotary Kiln Revenue Growth 2019-2024 (\$ Millions)
- Figure 49. Southeast Asia Lime Rotary Kiln Revenue Growth 2019-2024 (\$ Millions)
- Figure 50. India Lime Rotary Kiln Revenue Growth 2019-2024 (\$ Millions)
- Figure 51. Australia Lime Rotary Kiln Revenue Growth 2019-2024 (\$ Millions)
- Figure 52. China Taiwan Lime Rotary Kiln Revenue Growth 2019-2024 (\$ Millions)
- Figure 53. Europe Lime Rotary Kiln Sales Market Share by Country in 2023
- Figure 54. Europe Lime Rotary Kiln Revenue Market Share by Country in 2023
- Figure 55. Europe Lime Rotary Kiln Sales Market Share by Type (2019-2024)
- Figure 56. Europe Lime Rotary Kiln Sales Market Share by Application (2019-2024)
- Figure 57. Germany Lime Rotary Kiln Revenue Growth 2019-2024 (\$ Millions)
- Figure 58. France Lime Rotary Kiln Revenue Growth 2019-2024 (\$ Millions)
- Figure 59. UK Lime Rotary Kiln Revenue Growth 2019-2024 (\$ Millions)
- Figure 60. Italy Lime Rotary Kiln Revenue Growth 2019-2024 (\$ Millions)
- Figure 61. Russia Lime Rotary Kiln Revenue Growth 2019-2024 (\$ Millions)
- Figure 62. Middle East & Africa Lime Rotary Kiln Sales Market Share by Country in 2023
- Figure 63. Middle East & Africa Lime Rotary Kiln Revenue Market Share by Country in 2023
- Figure 64. Middle East & Africa Lime Rotary Kiln Sales Market Share by Type (2019-2024)
- Figure 65. Middle East & Africa Lime Rotary Kiln Sales Market Share by Application (2019-2024)
- Figure 66. Egypt Lime Rotary Kiln Revenue Growth 2019-2024 (\$ Millions)
- Figure 67. South Africa Lime Rotary Kiln Revenue Growth 2019-2024 (\$ Millions)



- Figure 68. Israel Lime Rotary Kiln Revenue Growth 2019-2024 (\$ Millions)
- Figure 69. Turkey Lime Rotary Kiln Revenue Growth 2019-2024 (\$ Millions)
- Figure 70. GCC Country Lime Rotary Kiln Revenue Growth 2019-2024 (\$ Millions)
- Figure 71. Manufacturing Cost Structure Analysis of Lime Rotary Kiln in 2023
- Figure 72. Manufacturing Process Analysis of Lime Rotary Kiln
- Figure 73. Industry Chain Structure of Lime Rotary Kiln
- Figure 74. Channels of Distribution
- Figure 75. Global Lime Rotary Kiln Sales Market Forecast by Region (2025-2030)
- Figure 76. Global Lime Rotary Kiln Revenue Market Share Forecast by Region (2025-2030)
- Figure 77. Global Lime Rotary Kiln Sales Market Share Forecast by Type (2025-2030)
- Figure 78. Global Lime Rotary Kiln Revenue Market Share Forecast by Type (2025-2030)
- Figure 79. Global Lime Rotary Kiln Sales Market Share Forecast by Application (2025-2030)
- Figure 80. Global Lime Rotary Kiln Revenue Market Share Forecast by Application (2025-2030)



I would like to order

Product name: Global Lime Rotary Kiln Market Growth 2024-2030

Product link: https://marketpublishers.com/r/G98C04F04E7CEN.html

Price: US\$ 3,660.00 (Single User License / Electronic Delivery)

If you want to order Corporate License or Hard Copy, please, contact our Customer

Service:

info@marketpublishers.com

Payment

To pay by Credit Card (Visa, MasterCard, American Express, PayPal), please, click button on product page https://marketpublishers.com/r/G98C04F04E7CEN.html

To pay by Wire Transfer, please, fill in your contact details in the form below:

i iiot iiaiiio.	
Last name:	
Email:	
Company:	
Address:	
City:	
Zip code:	
Country:	
Tel:	
Fax:	
Your message:	
	**All fields are required
	Custumer signature

Please, note that by ordering from marketpublishers.com you are agreeing to our Terms & Conditions at https://marketpublishers.com/docs/terms.html

To place an order via fax simply print this form, fill in the information below and fax the completed form to +44 20 7900 3970