

# Global Lightweight Honeycomb Panels Market Growth 2024-2030

https://marketpublishers.com/r/G257B9934582EN.html

Date: June 2024

Pages: 136

Price: US\$ 3,660.00 (Single User License)

ID: G257B9934582EN

# **Abstracts**

The report requires updating with new data and is sent in 48 hours after order is placed.

According to our LPI (LP Information) latest study, the global Lightweight Honeycomb Panels market size was valued at US\$ 1535.9 million in 2023. With growing demand in downstream market, the Lightweight Honeycomb Panels is forecast to a readjusted size of US\$ 2567.1 million by 2030 with a CAGR of 7.6% during review period.

The research report highlights the growth potential of the global Lightweight Honeycomb Panels market. Lightweight Honeycomb Panels are expected to show stable growth in the future market. However, product differentiation, reducing costs, and supply chain optimization remain crucial for the widespread adoption of Lightweight Honeycomb Panels. Market players need to invest in research and development, forge strategic partnerships, and align their offerings with evolving consumer preferences to capitalize on the immense opportunities presented by the Lightweight Honeycomb Panels market.

A lightweight honeycomb panel is a structural material made up of interconnected cells or chambers that are designed to provide exceptional strength while minimizing weight. It typically consists of two sheets of thin, high-strength materials bonded together with a grid of intersecting channels in between them. The resulting structure has the appearance of a honeycomb when viewed from the side. These panels can be used for various applications such as airframes, boat hulls, and even some furniture designs where low weight and rigidity are important considerations.

The global market for lightweight honeycomb panels is expected to grow significantly in the coming years due to increasing demand from end-use industries such as aerospace & defense, automotive, and wind energy among others. This growth is primarily driven



by factors such as rising fuel costs, increased focus on reducing emissions, and advancements in manufacturing technologies that make it possible to produce strong yet lighter products at competitive prices. Furthermore, the use of lightweight honeycomb panels helps reduce overall product weight without sacrificing performance characteristics such as durability, flexibility, and aerodynamics. Another significant factor driving market growth is the expanding range of applications for honeycomb cores across multiple sectors, including renewable energies like wind power generation equipment and electric vehicles. The market for lightweight honeycomb panels is anticipated to witness further growth owing to improvements in the quality and efficiency of core materials and new adhesives technologies allowing for innovative applications such as integrated hollow sections and novel component consolidation methods.

#### Key Features:

The report on Lightweight Honeycomb Panels market reflects various aspects and provide valuable insights into the industry.

Market Size and Growth: The research report provide an overview of the current size and growth of the Lightweight Honeycomb Panels market. It may include historical data, market segmentation by Type (e.g., Aluminum, Polypropylene), and regional breakdowns.

Market Drivers and Challenges: The report can identify and analyse the factors driving the growth of the Lightweight Honeycomb Panels market, such as government regulations, environmental concerns, technological advancements, and changing consumer preferences. It can also highlight the challenges faced by the industry, including infrastructure limitations, range anxiety, and high upfront costs.

Competitive Landscape: The research report provides analysis of the competitive landscape within the Lightweight Honeycomb Panels market. It includes profiles of key players, their market share, strategies, and product offerings. The report can also highlight emerging players and their potential impact on the market.

Technological Developments: The research report can delve into the latest technological developments in the Lightweight Honeycomb Panels industry. This include advancements in Lightweight Honeycomb Panels technology, Lightweight Honeycomb Panels new investment, and other innovations that are shaping the future of Lightweight Honeycomb Panels.



Downstream Procumbent Preference: The report can shed light on customer procumbent behaviour and adoption trends in the Lightweight Honeycomb Panels market. It includes factors influencing customer ' purchasing decisions, preferences for Lightweight Honeycomb Panels product.

Government Policies and Incentives: The research report analyse the impact of government policies and incentives on the Lightweight Honeycomb Panels market. This may include an assessment of regulatory frameworks, subsidies, tax incentives, and other measures aimed at promoting Lightweight Honeycomb Panels market. The report also evaluates the effectiveness of these policies in driving market growth.

Environmental Impact and Sustainability: The research report assess the environmental impact and sustainability aspects of the Lightweight Honeycomb Panels market.

Market Forecasts and Future Outlook: Based on the analysis conducted, the research report provide market forecasts and outlook for the Lightweight Honeycomb Panels industry. This includes projections of market size, growth rates, regional trends, and predictions on technological advancements and policy developments.

Recommendations and Opportunities: The report conclude with recommendations for industry stakeholders, policymakers, and investors. It highlights potential opportunities for market players to capitalize on emerging trends, overcome challenges, and contribute to the growth and development of the Lightweight Honeycomb Panels market.

### Market Segmentation:

Lightweight Honeycomb Panels market is split by Type and by Application. For the period 2019-2030, the growth among segments provides accurate calculations and forecasts for consumption value by Type, and by Application in terms of volume and value.

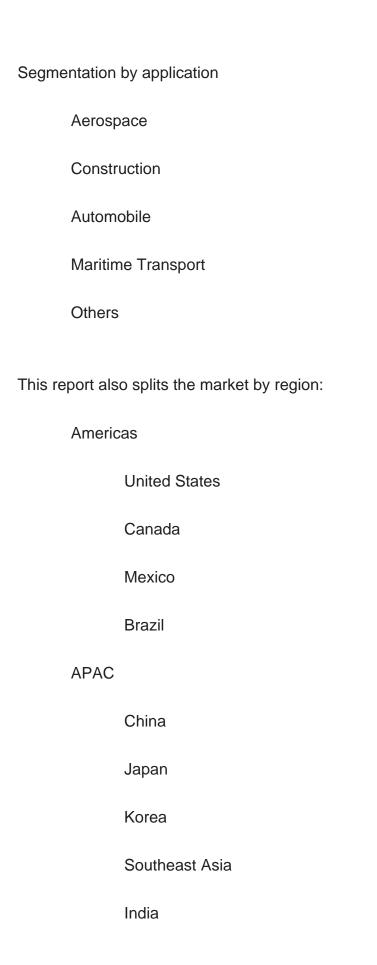
Segmentation by type

Aluminum

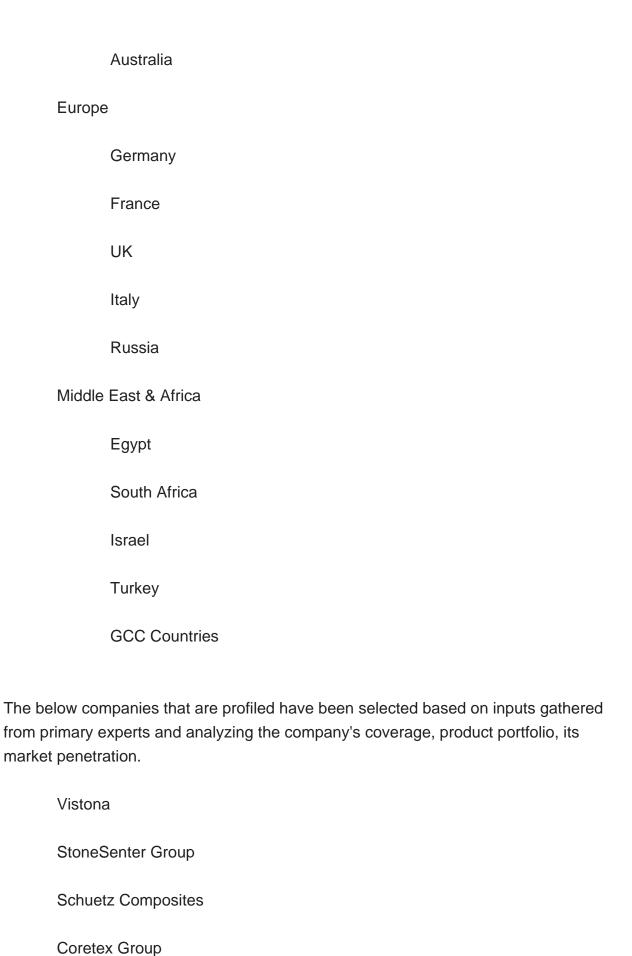
Polypropylene

Wood

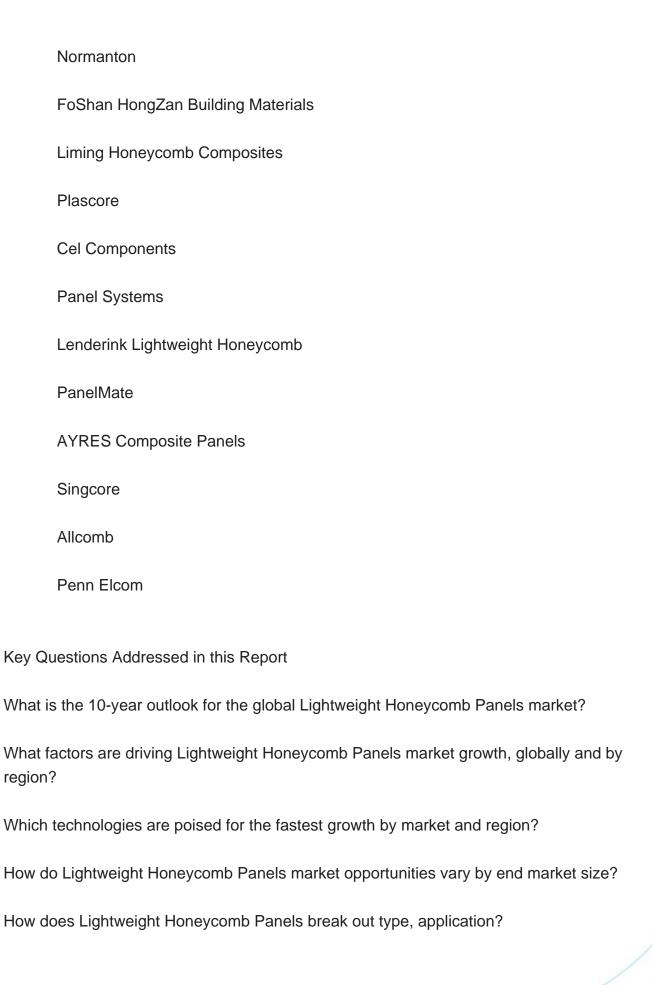














### **Contents**

#### 1 SCOPE OF THE REPORT

- 1.1 Market Introduction
- 1.2 Years Considered
- 1.3 Research Objectives
- 1.4 Market Research Methodology
- 1.5 Research Process and Data Source
- 1.6 Economic Indicators
- 1.7 Currency Considered
- 1.8 Market Estimation Caveats

#### **2 EXECUTIVE SUMMARY**

- 2.1 World Market Overview
  - 2.1.1 Global Lightweight Honeycomb Panels Annual Sales 2019-2030
- 2.1.2 World Current & Future Analysis for Lightweight Honeycomb Panels by Geographic Region, 2019, 2023 & 2030
- 2.1.3 World Current & Future Analysis for Lightweight Honeycomb Panels by Country/Region, 2019, 2023 & 2030
- 2.2 Lightweight Honeycomb Panels Segment by Type
  - 2.2.1 Aluminum
  - 2.2.2 Polypropylene
  - 2.2.3 Wood
- 2.3 Lightweight Honeycomb Panels Sales by Type
  - 2.3.1 Global Lightweight Honeycomb Panels Sales Market Share by Type (2019-2024)
- 2.3.2 Global Lightweight Honeycomb Panels Revenue and Market Share by Type (2019-2024)
- 2.3.3 Global Lightweight Honeycomb Panels Sale Price by Type (2019-2024)
- 2.4 Lightweight Honeycomb Panels Segment by Application
  - 2.4.1 Aerospace
  - 2.4.2 Construction
  - 2.4.3 Automobile
  - 2.4.4 Maritime Transport
  - 2.4.5 Others
- 2.5 Lightweight Honeycomb Panels Sales by Application
- 2.5.1 Global Lightweight Honeycomb Panels Sale Market Share by Application (2019-2024)



- 2.5.2 Global Lightweight Honeycomb Panels Revenue and Market Share by Application (2019-2024)
  - 2.5.3 Global Lightweight Honeycomb Panels Sale Price by Application (2019-2024)

#### 3 GLOBAL LIGHTWEIGHT HONEYCOMB PANELS BY COMPANY

- 3.1 Global Lightweight Honeycomb Panels Breakdown Data by Company
- 3.1.1 Global Lightweight Honeycomb Panels Annual Sales by Company (2019-2024)
- 3.1.2 Global Lightweight Honeycomb Panels Sales Market Share by Company (2019-2024)
- 3.2 Global Lightweight Honeycomb Panels Annual Revenue by Company (2019-2024)
  - 3.2.1 Global Lightweight Honeycomb Panels Revenue by Company (2019-2024)
- 3.2.2 Global Lightweight Honeycomb Panels Revenue Market Share by Company (2019-2024)
- 3.3 Global Lightweight Honeycomb Panels Sale Price by Company
- 3.4 Key Manufacturers Lightweight Honeycomb Panels Producing Area Distribution, Sales Area, Product Type
  - 3.4.1 Key Manufacturers Lightweight Honeycomb Panels Product Location Distribution
  - 3.4.2 Players Lightweight Honeycomb Panels Products Offered
- 3.5 Market Concentration Rate Analysis
  - 3.5.1 Competition Landscape Analysis
  - 3.5.2 Concentration Ratio (CR3, CR5 and CR10) & (2019-2024)
- 3.6 New Products and Potential Entrants
- 3.7 Mergers & Acquisitions, Expansion

# 4 WORLD HISTORIC REVIEW FOR LIGHTWEIGHT HONEYCOMB PANELS BY GEOGRAPHIC REGION

- 4.1 World Historic Lightweight Honeycomb Panels Market Size by Geographic Region (2019-2024)
- 4.1.1 Global Lightweight Honeycomb Panels Annual Sales by Geographic Region (2019-2024)
- 4.1.2 Global Lightweight Honeycomb Panels Annual Revenue by Geographic Region (2019-2024)
- 4.2 World Historic Lightweight Honeycomb Panels Market Size by Country/Region (2019-2024)
- 4.2.1 Global Lightweight Honeycomb Panels Annual Sales by Country/Region (2019-2024)
- 4.2.2 Global Lightweight Honeycomb Panels Annual Revenue by Country/Region



#### (2019-2024)

- 4.3 Americas Lightweight Honeycomb Panels Sales Growth
- 4.4 APAC Lightweight Honeycomb Panels Sales Growth
- 4.5 Europe Lightweight Honeycomb Panels Sales Growth
- 4.6 Middle East & Africa Lightweight Honeycomb Panels Sales Growth

#### **5 AMERICAS**

- 5.1 Americas Lightweight Honeycomb Panels Sales by Country
- 5.1.1 Americas Lightweight Honeycomb Panels Sales by Country (2019-2024)
- 5.1.2 Americas Lightweight Honeycomb Panels Revenue by Country (2019-2024)
- 5.2 Americas Lightweight Honeycomb Panels Sales by Type
- 5.3 Americas Lightweight Honeycomb Panels Sales by Application
- 5.4 United States
- 5.5 Canada
- 5.6 Mexico
- 5.7 Brazil

#### 6 APAC

- 6.1 APAC Lightweight Honeycomb Panels Sales by Region
  - 6.1.1 APAC Lightweight Honeycomb Panels Sales by Region (2019-2024)
  - 6.1.2 APAC Lightweight Honeycomb Panels Revenue by Region (2019-2024)
- 6.2 APAC Lightweight Honeycomb Panels Sales by Type
- 6.3 APAC Lightweight Honeycomb Panels Sales by Application
- 6.4 China
- 6.5 Japan
- 6.6 South Korea
- 6.7 Southeast Asia
- 6.8 India
- 6.9 Australia
- 6.10 China Taiwan

#### **7 EUROPE**

- 7.1 Europe Lightweight Honeycomb Panels by Country
  - 7.1.1 Europe Lightweight Honeycomb Panels Sales by Country (2019-2024)
- 7.1.2 Europe Lightweight Honeycomb Panels Revenue by Country (2019-2024)
- 7.2 Europe Lightweight Honeycomb Panels Sales by Type



- 7.3 Europe Lightweight Honeycomb Panels Sales by Application
- 7.4 Germany
- 7.5 France
- 7.6 UK
- 7.7 Italy
- 7.8 Russia

#### **8 MIDDLE EAST & AFRICA**

- 8.1 Middle East & Africa Lightweight Honeycomb Panels by Country
- 8.1.1 Middle East & Africa Lightweight Honeycomb Panels Sales by Country (2019-2024)
- 8.1.2 Middle East & Africa Lightweight Honeycomb Panels Revenue by Country (2019-2024)
- 8.2 Middle East & Africa Lightweight Honeycomb Panels Sales by Type
- 8.3 Middle East & Africa Lightweight Honeycomb Panels Sales by Application
- 8.4 Egypt
- 8.5 South Africa
- 8.6 Israel
- 8.7 Turkey
- 8.8 GCC Countries

#### 9 MARKET DRIVERS, CHALLENGES AND TRENDS

- 9.1 Market Drivers & Growth Opportunities
- 9.2 Market Challenges & Risks
- 9.3 Industry Trends

#### 10 MANUFACTURING COST STRUCTURE ANALYSIS

- 10.1 Raw Material and Suppliers
- 10.2 Manufacturing Cost Structure Analysis of Lightweight Honeycomb Panels
- 10.3 Manufacturing Process Analysis of Lightweight Honeycomb Panels
- 10.4 Industry Chain Structure of Lightweight Honeycomb Panels

# 11 MARKETING, DISTRIBUTORS AND CUSTOMER

- 11.1 Sales Channel
  - 11.1.1 Direct Channels



- 11.1.2 Indirect Channels
- 11.2 Lightweight Honeycomb Panels Distributors
- 11.3 Lightweight Honeycomb Panels Customer

# 12 WORLD FORECAST REVIEW FOR LIGHTWEIGHT HONEYCOMB PANELS BY GEOGRAPHIC REGION

- 12.1 Global Lightweight Honeycomb Panels Market Size Forecast by Region
  - 12.1.1 Global Lightweight Honeycomb Panels Forecast by Region (2025-2030)
- 12.1.2 Global Lightweight Honeycomb Panels Annual Revenue Forecast by Region (2025-2030)
- 12.2 Americas Forecast by Country
- 12.3 APAC Forecast by Region
- 12.4 Europe Forecast by Country
- 12.5 Middle East & Africa Forecast by Country
- 12.6 Global Lightweight Honeycomb Panels Forecast by Type
- 12.7 Global Lightweight Honeycomb Panels Forecast by Application

#### 13 KEY PLAYERS ANALYSIS

- 13.1 Vistona
  - 13.1.1 Vistona Company Information
  - 13.1.2 Vistona Lightweight Honeycomb Panels Product Portfolios and Specifications
- 13.1.3 Vistona Lightweight Honeycomb Panels Sales, Revenue, Price and Gross Margin (2019-2024)
  - 13.1.4 Vistona Main Business Overview
  - 13.1.5 Vistona Latest Developments
- 13.2 StoneSenter Group
  - 13.2.1 StoneSenter Group Company Information
- 13.2.2 StoneSenter Group Lightweight Honeycomb Panels Product Portfolios and Specifications
- 13.2.3 StoneSenter Group Lightweight Honeycomb Panels Sales, Revenue, Price and Gross Margin (2019-2024)
  - 13.2.4 StoneSenter Group Main Business Overview
  - 13.2.5 StoneSenter Group Latest Developments
- 13.3 Schuetz Composites
  - 13.3.1 Schuetz Composites Company Information
- 13.3.2 Schuetz Composites Lightweight Honeycomb Panels Product Portfolios and Specifications



- 13.3.3 Schuetz Composites Lightweight Honeycomb Panels Sales, Revenue, Price and Gross Margin (2019-2024)
  - 13.3.4 Schuetz Composites Main Business Overview
  - 13.3.5 Schuetz Composites Latest Developments
- 13.4 Coretex Group
- 13.4.1 Coretex Group Company Information
- 13.4.2 Coretex Group Lightweight Honeycomb Panels Product Portfolios and Specifications
- 13.4.3 Coretex Group Lightweight Honeycomb Panels Sales, Revenue, Price and Gross Margin (2019-2024)
  - 13.4.4 Coretex Group Main Business Overview
  - 13.4.5 Coretex Group Latest Developments
- 13.5 Normanton
  - 13.5.1 Normanton Company Information
- 13.5.2 Normanton Lightweight Honeycomb Panels Product Portfolios and Specifications
- 13.5.3 Normanton Lightweight Honeycomb Panels Sales, Revenue, Price and Gross Margin (2019-2024)
  - 13.5.4 Normanton Main Business Overview
  - 13.5.5 Normanton Latest Developments
- 13.6 FoShan HongZan Building Materials
- 13.6.1 FoShan HongZan Building Materials Company Information
- 13.6.2 FoShan HongZan Building Materials Lightweight Honeycomb Panels Product Portfolios and Specifications
- 13.6.3 FoShan HongZan Building Materials Lightweight Honeycomb Panels Sales, Revenue, Price and Gross Margin (2019-2024)
- 13.6.4 FoShan HongZan Building Materials Main Business Overview
- 13.6.5 FoShan HongZan Building Materials Latest Developments
- 13.7 Liming Honeycomb Composites
  - 13.7.1 Liming Honeycomb Composites Company Information
- 13.7.2 Liming Honeycomb Composites Lightweight Honeycomb Panels Product Portfolios and Specifications
- 13.7.3 Liming Honeycomb Composites Lightweight Honeycomb Panels Sales, Revenue, Price and Gross Margin (2019-2024)
  - 13.7.4 Liming Honeycomb Composites Main Business Overview
  - 13.7.5 Liming Honeycomb Composites Latest Developments
- 13.8 Plascore
  - 13.8.1 Plascore Company Information
  - 13.8.2 Plascore Lightweight Honeycomb Panels Product Portfolios and Specifications



- 13.8.3 Plascore Lightweight Honeycomb Panels Sales, Revenue, Price and Gross Margin (2019-2024)
  - 13.8.4 Plascore Main Business Overview
  - 13.8.5 Plascore Latest Developments
- 13.9 Cel Components
- 13.9.1 Cel Components Company Information
- 13.9.2 Cel Components Lightweight Honeycomb Panels Product Portfolios and Specifications
- 13.9.3 Cel Components Lightweight Honeycomb Panels Sales, Revenue, Price and Gross Margin (2019-2024)
  - 13.9.4 Cel Components Main Business Overview
  - 13.9.5 Cel Components Latest Developments
- 13.10 Panel Systems
  - 13.10.1 Panel Systems Company Information
- 13.10.2 Panel Systems Lightweight Honeycomb Panels Product Portfolios and Specifications
- 13.10.3 Panel Systems Lightweight Honeycomb Panels Sales, Revenue, Price and Gross Margin (2019-2024)
  - 13.10.4 Panel Systems Main Business Overview
  - 13.10.5 Panel Systems Latest Developments
- 13.11 Lenderink Lightweight Honeycomb
- 13.11.1 Lenderink Lightweight Honeycomb Company Information
- 13.11.2 Lenderink Lightweight Honeycomb Lightweight Honeycomb Panels Product Portfolios and Specifications
- 13.11.3 Lenderink Lightweight Honeycomb Lightweight Honeycomb Panels Sales, Revenue, Price and Gross Margin (2019-2024)
  - 13.11.4 Lenderink Lightweight Honeycomb Main Business Overview
  - 13.11.5 Lenderink Lightweight Honeycomb Latest Developments
- 13.12 PanelMate
  - 13.12.1 PanelMate Company Information
- 13.12.2 PanelMate Lightweight Honeycomb Panels Product Portfolios and Specifications
- 13.12.3 PanelMate Lightweight Honeycomb Panels Sales, Revenue, Price and Gross Margin (2019-2024)
  - 13.12.4 PanelMate Main Business Overview
  - 13.12.5 PanelMate Latest Developments
- 13.13 AYRES Composite Panels
  - 13.13.1 AYRES Composite Panels Company Information
  - 13.13.2 AYRES Composite Panels Lightweight Honeycomb Panels Product Portfolios



#### and Specifications

- 13.13.3 AYRES Composite Panels Lightweight Honeycomb Panels Sales, Revenue, Price and Gross Margin (2019-2024)
  - 13.13.4 AYRES Composite Panels Main Business Overview
  - 13.13.5 AYRES Composite Panels Latest Developments
- 13.14 Singcore
  - 13.14.1 Singcore Company Information
  - 13.14.2 Singcore Lightweight Honeycomb Panels Product Portfolios and Specifications
- 13.14.3 Singcore Lightweight Honeycomb Panels Sales, Revenue, Price and Gross Margin (2019-2024)
  - 13.14.4 Singcore Main Business Overview
  - 13.14.5 Singcore Latest Developments
- 13.15 Allcomb
  - 13.15.1 Allcomb Company Information
  - 13.15.2 Allcomb Lightweight Honeycomb Panels Product Portfolios and Specifications
- 13.15.3 Allcomb Lightweight Honeycomb Panels Sales, Revenue, Price and Gross Margin (2019-2024)
  - 13.15.4 Allcomb Main Business Overview
  - 13.15.5 Allcomb Latest Developments
- 13.16 Penn Elcom
  - 13.16.1 Penn Elcom Company Information
- 13.16.2 Penn Elcom Lightweight Honeycomb Panels Product Portfolios and Specifications
- 13.16.3 Penn Elcom Lightweight Honeycomb Panels Sales, Revenue, Price and Gross Margin (2019-2024)
  - 13.16.4 Penn Elcom Main Business Overview
  - 13.16.5 Penn Elcom Latest Developments

#### 14 RESEARCH FINDINGS AND CONCLUSION



## **List Of Tables**

#### LIST OF TABLES

- Table 1. Lightweight Honeycomb Panels Annual Sales CAGR by Geographic Region (2019, 2023 & 2030) & (\$ millions)
- Table 2. Lightweight Honeycomb Panels Annual Sales CAGR by Country/Region (2019, 2023 & 2030) & (\$ millions)
- Table 3. Major Players of Aluminum
- Table 4. Major Players of Polypropylene
- Table 5. Major Players of Wood
- Table 6. Global Lightweight Honeycomb Panels Sales by Type (2019-2024) & (K Units)
- Table 7. Global Lightweight Honeycomb Panels Sales Market Share by Type (2019-2024)
- Table 8. Global Lightweight Honeycomb Panels Revenue by Type (2019-2024) & (\$ million)
- Table 9. Global Lightweight Honeycomb Panels Revenue Market Share by Type (2019-2024)
- Table 10. Global Lightweight Honeycomb Panels Sale Price by Type (2019-2024) & (USD/Unit)
- Table 11. Global Lightweight Honeycomb Panels Sales by Application (2019-2024) & (K Units)
- Table 12. Global Lightweight Honeycomb Panels Sales Market Share by Application (2019-2024)
- Table 13. Global Lightweight Honeycomb Panels Revenue by Application (2019-2024)
- Table 14. Global Lightweight Honeycomb Panels Revenue Market Share by Application (2019-2024)
- Table 15. Global Lightweight Honeycomb Panels Sale Price by Application (2019-2024) & (USD/Unit)
- Table 16. Global Lightweight Honeycomb Panels Sales by Company (2019-2024) & (K Units)
- Table 17. Global Lightweight Honeycomb Panels Sales Market Share by Company (2019-2024)
- Table 18. Global Lightweight Honeycomb Panels Revenue by Company (2019-2024) (\$ Millions)
- Table 19. Global Lightweight Honeycomb Panels Revenue Market Share by Company (2019-2024)
- Table 20. Global Lightweight Honeycomb Panels Sale Price by Company (2019-2024) & (USD/Unit)



- Table 21. Key Manufacturers Lightweight Honeycomb Panels Producing Area Distribution and Sales Area
- Table 22. Players Lightweight Honeycomb Panels Products Offered
- Table 23. Lightweight Honeycomb Panels Concentration Ratio (CR3, CR5 and CR10) & (2019-2024)
- Table 24. New Products and Potential Entrants
- Table 25. Mergers & Acquisitions, Expansion
- Table 26. Global Lightweight Honeycomb Panels Sales by Geographic Region (2019-2024) & (K Units)
- Table 27. Global Lightweight Honeycomb Panels Sales Market Share Geographic Region (2019-2024)
- Table 28. Global Lightweight Honeycomb Panels Revenue by Geographic Region (2019-2024) & (\$ millions)
- Table 29. Global Lightweight Honeycomb Panels Revenue Market Share by Geographic Region (2019-2024)
- Table 30. Global Lightweight Honeycomb Panels Sales by Country/Region (2019-2024) & (K Units)
- Table 31. Global Lightweight Honeycomb Panels Sales Market Share by Country/Region (2019-2024)
- Table 32. Global Lightweight Honeycomb Panels Revenue by Country/Region (2019-2024) & (\$ millions)
- Table 33. Global Lightweight Honeycomb Panels Revenue Market Share by Country/Region (2019-2024)
- Table 34. Americas Lightweight Honeycomb Panels Sales by Country (2019-2024) & (K Units)
- Table 35. Americas Lightweight Honeycomb Panels Sales Market Share by Country (2019-2024)
- Table 36. Americas Lightweight Honeycomb Panels Revenue by Country (2019-2024) & (\$ Millions)
- Table 37. Americas Lightweight Honeycomb Panels Revenue Market Share by Country (2019-2024)
- Table 38. Americas Lightweight Honeycomb Panels Sales by Type (2019-2024) & (K Units)
- Table 39. Americas Lightweight Honeycomb Panels Sales by Application (2019-2024) & (K Units)
- Table 40. APAC Lightweight Honeycomb Panels Sales by Region (2019-2024) & (K Units)
- Table 41. APAC Lightweight Honeycomb Panels Sales Market Share by Region (2019-2024)



- Table 42. APAC Lightweight Honeycomb Panels Revenue by Region (2019-2024) & (\$ Millions)
- Table 43. APAC Lightweight Honeycomb Panels Revenue Market Share by Region (2019-2024)
- Table 44. APAC Lightweight Honeycomb Panels Sales by Type (2019-2024) & (K Units)
- Table 45. APAC Lightweight Honeycomb Panels Sales by Application (2019-2024) & (K Units)
- Table 46. Europe Lightweight Honeycomb Panels Sales by Country (2019-2024) & (K Units)
- Table 47. Europe Lightweight Honeycomb Panels Sales Market Share by Country (2019-2024)
- Table 48. Europe Lightweight Honeycomb Panels Revenue by Country (2019-2024) & (\$ Millions)
- Table 49. Europe Lightweight Honeycomb Panels Revenue Market Share by Country (2019-2024)
- Table 50. Europe Lightweight Honeycomb Panels Sales by Type (2019-2024) & (K Units)
- Table 51. Europe Lightweight Honeycomb Panels Sales by Application (2019-2024) & (K Units)
- Table 52. Middle East & Africa Lightweight Honeycomb Panels Sales by Country (2019-2024) & (K Units)
- Table 53. Middle East & Africa Lightweight Honeycomb Panels Sales Market Share by Country (2019-2024)
- Table 54. Middle East & Africa Lightweight Honeycomb Panels Revenue by Country (2019-2024) & (\$ Millions)
- Table 55. Middle East & Africa Lightweight Honeycomb Panels Revenue Market Share by Country (2019-2024)
- Table 56. Middle East & Africa Lightweight Honeycomb Panels Sales by Type (2019-2024) & (K Units)
- Table 57. Middle East & Africa Lightweight Honeycomb Panels Sales by Application (2019-2024) & (K Units)
- Table 58. Key Market Drivers & Growth Opportunities of Lightweight Honeycomb Panels
- Table 59. Key Market Challenges & Risks of Lightweight Honeycomb Panels
- Table 60. Key Industry Trends of Lightweight Honeycomb Panels
- Table 61. Lightweight Honeycomb Panels Raw Material
- Table 62. Key Suppliers of Raw Materials
- Table 63. Lightweight Honeycomb Panels Distributors List
- Table 64. Lightweight Honeycomb Panels Customer List



Table 65. Global Lightweight Honeycomb Panels Sales Forecast by Region (2025-2030) & (K Units)

Table 66. Global Lightweight Honeycomb Panels Revenue Forecast by Region (2025-2030) & (\$ millions)

Table 67. Americas Lightweight Honeycomb Panels Sales Forecast by Country (2025-2030) & (K Units)

Table 68. Americas Lightweight Honeycomb Panels Revenue Forecast by Country (2025-2030) & (\$ millions)

Table 69. APAC Lightweight Honeycomb Panels Sales Forecast by Region (2025-2030) & (K Units)

Table 70. APAC Lightweight Honeycomb Panels Revenue Forecast by Region (2025-2030) & (\$ millions)

Table 71. Europe Lightweight Honeycomb Panels Sales Forecast by Country (2025-2030) & (K Units)

Table 72. Europe Lightweight Honeycomb Panels Revenue Forecast by Country (2025-2030) & (\$ millions)

Table 73. Middle East & Africa Lightweight Honeycomb Panels Sales Forecast by Country (2025-2030) & (K Units)

Table 74. Middle East & Africa Lightweight Honeycomb Panels Revenue Forecast by Country (2025-2030) & (\$ millions)

Table 75. Global Lightweight Honeycomb Panels Sales Forecast by Type (2025-2030) & (K Units)

Table 76. Global Lightweight Honeycomb Panels Revenue Forecast by Type (2025-2030) & (\$ Millions)

Table 77. Global Lightweight Honeycomb Panels Sales Forecast by Application (2025-2030) & (K Units)

Table 78. Global Lightweight Honeycomb Panels Revenue Forecast by Application (2025-2030) & (\$ Millions)

Table 79. Vistona Basic Information, Lightweight Honeycomb Panels Manufacturing Base, Sales Area and Its Competitors

Table 80. Vistona Lightweight Honeycomb Panels Product Portfolios and Specifications

Table 81. Vistona Lightweight Honeycomb Panels Sales (K Units), Revenue (\$ Million),

Price (USD/Unit) and Gross Margin (2019-2024)

Table 82. Vistona Main Business

Table 83. Vistona Latest Developments

Table 84. StoneSenter Group Basic Information, Lightweight Honeycomb Panels Manufacturing Base, Sales Area and Its Competitors

Table 85. StoneSenter Group Lightweight Honeycomb Panels Product Portfolios and Specifications



Table 86. StoneSenter Group Lightweight Honeycomb Panels Sales (K Units), Revenue (\$ Million), Price (USD/Unit) and Gross Margin (2019-2024)

Table 87. StoneSenter Group Main Business

Table 88. StoneSenter Group Latest Developments

Table 89. Schuetz Composites Basic Information, Lightweight Honeycomb Panels Manufacturing Base, Sales Area and Its Competitors

Table 90. Schuetz Composites Lightweight Honeycomb Panels Product Portfolios and Specifications

Table 91. Schuetz Composites Lightweight Honeycomb Panels Sales (K Units),

Revenue (\$ Million), Price (USD/Unit) and Gross Margin (2019-2024)

Table 92. Schuetz Composites Main Business

Table 93. Schuetz Composites Latest Developments

Table 94. Coretex Group Basic Information, Lightweight Honeycomb Panels

Manufacturing Base, Sales Area and Its Competitors

Table 95. Coretex Group Lightweight Honeycomb Panels Product Portfolios and Specifications

Table 96. Coretex Group Lightweight Honeycomb Panels Sales (K Units), Revenue (\$ Million), Price (USD/Unit) and Gross Margin (2019-2024)

Table 97. Coretex Group Main Business

Table 98. Coretex Group Latest Developments

Table 99. Normanton Basic Information, Lightweight Honeycomb Panels Manufacturing Base, Sales Area and Its Competitors

Table 100. Normanton Lightweight Honeycomb Panels Product Portfolios and Specifications

Table 101. Normanton Lightweight Honeycomb Panels Sales (K Units), Revenue (\$ Million), Price (USD/Unit) and Gross Margin (2019-2024)

Table 102. Normanton Main Business

Table 103. Normanton Latest Developments

Table 104. FoShan HongZan Building Materials Basic Information, Lightweight

Honeycomb Panels Manufacturing Base, Sales Area and Its Competitors

Table 105. FoShan HongZan Building Materials Lightweight Honeycomb Panels Product Portfolios and Specifications

Table 106. FoShan HongZan Building Materials Lightweight Honeycomb Panels Sales (K Units), Revenue (\$ Million), Price (USD/Unit) and Gross Margin (2019-2024)

Table 107. FoShan HongZan Building Materials Main Business

Table 108. FoShan HongZan Building Materials Latest Developments

Table 109. Liming Honeycomb Composites Basic Information, Lightweight Honeycomb Panels Manufacturing Base, Sales Area and Its Competitors

Table 110. Liming Honeycomb Composites Lightweight Honeycomb Panels Product



Portfolios and Specifications

Table 111. Liming Honeycomb Composites Lightweight Honeycomb Panels Sales (K

Units), Revenue (\$ Million), Price (USD/Unit) and Gross Margin (2019-2024)

Table 112. Liming Honeycomb Composites Main Business

Table 113. Liming Honeycomb Composites Latest Developments

Table 114. Plascore Basic Information, Lightweight Honeycomb Panels Manufacturing

Base, Sales Area and Its Competitors

Table 115. Plascore Lightweight Honeycomb Panels Product Portfolios and

Specifications

Table 116. Plascore Lightweight Honeycomb Panels Sales (K Units), Revenue (\$

Million), Price (USD/Unit) and Gross Margin (2019-2024)

Table 117. Plascore Main Business

Table 118. Plascore Latest Developments

Table 119. Cel Components Basic Information, Lightweight Honeycomb Panels

Manufacturing Base, Sales Area and Its Competitors

Table 120. Cel Components Lightweight Honeycomb Panels Product Portfolios and

Specifications

Table 121. Cel Components Lightweight Honeycomb Panels Sales (K Units), Revenue

(\$ Million), Price (USD/Unit) and Gross Margin (2019-2024)

Table 122. Cel Components Main Business

Table 123. Cel Components Latest Developments

Table 124. Panel Systems Basic Information, Lightweight Honeycomb Panels

Manufacturing Base, Sales Area and Its Competitors

Table 125. Panel Systems Lightweight Honeycomb Panels Product Portfolios and

Specifications

Table 126. Panel Systems Lightweight Honeycomb Panels Sales (K Units), Revenue (\$

Million), Price (USD/Unit) and Gross Margin (2019-2024)

Table 127. Panel Systems Main Business

Table 128. Panel Systems Latest Developments

Table 129. Lenderink Lightweight Honeycomb Basic Information, Lightweight

Honeycomb Panels Manufacturing Base, Sales Area and Its Competitors

Table 130. Lenderink Lightweight Honeycomb Lightweight Honeycomb Panels Product

Portfolios and Specifications

Table 131. Lenderink Lightweight Honeycomb Lightweight Honeycomb Panels Sales (K

Units), Revenue (\$ Million), Price (USD/Unit) and Gross Margin (2019-2024)

Table 132. Lenderink Lightweight Honeycomb Main Business

Table 133. Lenderink Lightweight Honeycomb Latest Developments

Table 134. PanelMate Basic Information, Lightweight Honeycomb Panels Manufacturing

Base, Sales Area and Its Competitors



Table 135. PanelMate Lightweight Honeycomb Panels Product Portfolios and Specifications

Table 136. PanelMate Lightweight Honeycomb Panels Sales (K Units), Revenue (\$

Million), Price (USD/Unit) and Gross Margin (2019-2024)

Table 137. PanelMate Main Business

Table 138. PanelMate Latest Developments

Table 139. AYRES Composite Panels Basic Information, Lightweight Honeycomb

Panels Manufacturing Base, Sales Area and Its Competitors

Table 140. AYRES Composite Panels Lightweight Honeycomb Panels Product Portfolios and Specifications

Table 141. AYRES Composite Panels Lightweight Honeycomb Panels Sales (K Units),

Revenue (\$ Million), Price (USD/Unit) and Gross Margin (2019-2024)

Table 142. AYRES Composite Panels Main Business

Table 143. AYRES Composite Panels Latest Developments

Table 144. Singcore Basic Information, Lightweight Honeycomb Panels Manufacturing

Base, Sales Area and Its Competitors

Table 145. Singcore Lightweight Honeycomb Panels Product Portfolios and Specifications

Table 146. Singcore Lightweight Honeycomb Panels Sales (K Units), Revenue (\$

Million), Price (USD/Unit) and Gross Margin (2019-2024)

Table 147. Singcore Main Business

Table 148. Singcore Latest Developments

Table 149. Allcomb Basic Information, Lightweight Honeycomb Panels Manufacturing

Base, Sales Area and Its Competitors

Table 150. Allcomb Lightweight Honeycomb Panels Product Portfolios and Specifications

Table 151. Allcomb Lightweight Honeycomb Panels Sales (K Units), Revenue (\$

Million), Price (USD/Unit) and Gross Margin (2019-2024)

Table 152. Allcomb Main Business

Table 153. Allcomb Latest Developments

Table 154. Penn Elcom Basic Information, Lightweight Honeycomb Panels

Manufacturing Base, Sales Area and Its Competitors

Table 155. Penn Elcom Lightweight Honeycomb Panels Product Portfolios and Specifications

Table 156. Penn Elcom Lightweight Honeycomb Panels Sales (K Units), Revenue (\$

Million), Price (USD/Unit) and Gross Margin (2019-2024)

Table 157. Penn Elcom Main Business

Table 158. Penn Elcom Latest Developments



# **List Of Figures**

#### **LIST OF FIGURES**

- Figure 1. Picture of Lightweight Honeycomb Panels
- Figure 2. Lightweight Honeycomb Panels Report Years Considered
- Figure 3. Research Objectives
- Figure 4. Research Methodology
- Figure 5. Research Process and Data Source
- Figure 6. Global Lightweight Honeycomb Panels Sales Growth Rate 2019-2030 (K Units)
- Figure 7. Global Lightweight Honeycomb Panels Revenue Growth Rate 2019-2030 (\$ Millions)
- Figure 8. Lightweight Honeycomb Panels Sales by Region (2019, 2023 & 2030) & (\$ Millions)
- Figure 9. Product Picture of Aluminum
- Figure 10. Product Picture of Polypropylene
- Figure 11. Product Picture of Wood
- Figure 12. Global Lightweight Honeycomb Panels Sales Market Share by Type in 2023
- Figure 13. Global Lightweight Honeycomb Panels Revenue Market Share by Type (2019-2024)
- Figure 14. Lightweight Honeycomb Panels Consumed in Aerospace
- Figure 15. Global Lightweight Honeycomb Panels Market: Aerospace (2019-2024) & (K Units)
- Figure 16. Lightweight Honeycomb Panels Consumed in Construction
- Figure 17. Global Lightweight Honeycomb Panels Market: Construction (2019-2024) & (K Units)
- Figure 18. Lightweight Honeycomb Panels Consumed in Automobile
- Figure 19. Global Lightweight Honeycomb Panels Market: Automobile (2019-2024) & (K Units)
- Figure 20. Lightweight Honeycomb Panels Consumed in Maritime Transport
- Figure 21. Global Lightweight Honeycomb Panels Market: Maritime Transport (2019-2024) & (K Units)
- Figure 22. Lightweight Honeycomb Panels Consumed in Others
- Figure 23. Global Lightweight Honeycomb Panels Market: Others (2019-2024) & (K Units)
- Figure 24. Global Lightweight Honeycomb Panels Sales Market Share by Application (2023)
- Figure 25. Global Lightweight Honeycomb Panels Revenue Market Share by



Application in 2023

Figure 26. Lightweight Honeycomb Panels Sales Market by Company in 2023 (K Units)

Figure 27. Global Lightweight Honeycomb Panels Sales Market Share by Company in 2023

Figure 28. Lightweight Honeycomb Panels Revenue Market by Company in 2023 (\$ Million)

Figure 29. Global Lightweight Honeycomb Panels Revenue Market Share by Company in 2023

Figure 30. Global Lightweight Honeycomb Panels Sales Market Share by Geographic Region (2019-2024)

Figure 31. Global Lightweight Honeycomb Panels Revenue Market Share by Geographic Region in 2023

Figure 32. Americas Lightweight Honeycomb Panels Sales 2019-2024 (K Units)

Figure 33. Americas Lightweight Honeycomb Panels Revenue 2019-2024 (\$ Millions)

Figure 34. APAC Lightweight Honeycomb Panels Sales 2019-2024 (K Units)

Figure 35. APAC Lightweight Honeycomb Panels Revenue 2019-2024 (\$ Millions)

Figure 36. Europe Lightweight Honeycomb Panels Sales 2019-2024 (K Units)

Figure 37. Europe Lightweight Honeycomb Panels Revenue 2019-2024 (\$ Millions)

Figure 38. Middle East & Africa Lightweight Honeycomb Panels Sales 2019-2024 (K Units)

Figure 39. Middle East & Africa Lightweight Honeycomb Panels Revenue 2019-2024 (\$ Millions)

Figure 40. Americas Lightweight Honeycomb Panels Sales Market Share by Country in 2023

Figure 41. Americas Lightweight Honeycomb Panels Revenue Market Share by Country in 2023

Figure 42. Americas Lightweight Honeycomb Panels Sales Market Share by Type (2019-2024)

Figure 43. Americas Lightweight Honeycomb Panels Sales Market Share by Application (2019-2024)

Figure 44. United States Lightweight Honeycomb Panels Revenue Growth 2019-2024 (\$ Millions)

Figure 45. Canada Lightweight Honeycomb Panels Revenue Growth 2019-2024 (\$ Millions)

Figure 46. Mexico Lightweight Honeycomb Panels Revenue Growth 2019-2024 (\$ Millions)

Figure 47. Brazil Lightweight Honeycomb Panels Revenue Growth 2019-2024 (\$ Millions)

Figure 48. APAC Lightweight Honeycomb Panels Sales Market Share by Region in



#### 2023

Figure 49. APAC Lightweight Honeycomb Panels Revenue Market Share by Regions in 2023

Figure 50. APAC Lightweight Honeycomb Panels Sales Market Share by Type (2019-2024)

Figure 51. APAC Lightweight Honeycomb Panels Sales Market Share by Application (2019-2024)

Figure 52. China Lightweight Honeycomb Panels Revenue Growth 2019-2024 (\$ Millions)

Figure 53. Japan Lightweight Honeycomb Panels Revenue Growth 2019-2024 (\$ Millions)

Figure 54. South Korea Lightweight Honeycomb Panels Revenue Growth 2019-2024 (\$ Millions)

Figure 55. Southeast Asia Lightweight Honeycomb Panels Revenue Growth 2019-2024 (\$ Millions)

Figure 56. India Lightweight Honeycomb Panels Revenue Growth 2019-2024 (\$ Millions)

Figure 57. Australia Lightweight Honeycomb Panels Revenue Growth 2019-2024 (\$ Millions)

Figure 58. China Taiwan Lightweight Honeycomb Panels Revenue Growth 2019-2024 (\$ Millions)

Figure 59. Europe Lightweight Honeycomb Panels Sales Market Share by Country in 2023

Figure 60. Europe Lightweight Honeycomb Panels Revenue Market Share by Country in 2023

Figure 61. Europe Lightweight Honeycomb Panels Sales Market Share by Type (2019-2024)

Figure 62. Europe Lightweight Honeycomb Panels Sales Market Share by Application (2019-2024)

Figure 63. Germany Lightweight Honeycomb Panels Revenue Growth 2019-2024 (\$ Millions)

Figure 64. France Lightweight Honeycomb Panels Revenue Growth 2019-2024 (\$ Millions)

Figure 65. UK Lightweight Honeycomb Panels Revenue Growth 2019-2024 (\$ Millions)

Figure 66. Italy Lightweight Honeycomb Panels Revenue Growth 2019-2024 (\$ Millions)

Figure 67. Russia Lightweight Honeycomb Panels Revenue Growth 2019-2024 (\$ Millions)

Figure 68. Middle East & Africa Lightweight Honeycomb Panels Sales Market Share by Country in 2023



- Figure 69. Middle East & Africa Lightweight Honeycomb Panels Revenue Market Share by Country in 2023
- Figure 70. Middle East & Africa Lightweight Honeycomb Panels Sales Market Share by Type (2019-2024)
- Figure 71. Middle East & Africa Lightweight Honeycomb Panels Sales Market Share by Application (2019-2024)
- Figure 72. Egypt Lightweight Honeycomb Panels Revenue Growth 2019-2024 (\$ Millions)
- Figure 73. South Africa Lightweight Honeycomb Panels Revenue Growth 2019-2024 (\$ Millions)
- Figure 74. Israel Lightweight Honeycomb Panels Revenue Growth 2019-2024 (\$ Millions)
- Figure 75. Turkey Lightweight Honeycomb Panels Revenue Growth 2019-2024 (\$ Millions)
- Figure 76. GCC Country Lightweight Honeycomb Panels Revenue Growth 2019-2024 (\$ Millions)
- Figure 77. Manufacturing Cost Structure Analysis of Lightweight Honeycomb Panels in 2023
- Figure 78. Manufacturing Process Analysis of Lightweight Honeycomb Panels
- Figure 79. Industry Chain Structure of Lightweight Honeycomb Panels
- Figure 80. Channels of Distribution
- Figure 81. Global Lightweight Honeycomb Panels Sales Market Forecast by Region (2025-2030)
- Figure 82. Global Lightweight Honeycomb Panels Revenue Market Share Forecast by Region (2025-2030)
- Figure 83. Global Lightweight Honeycomb Panels Sales Market Share Forecast by Type (2025-2030)
- Figure 84. Global Lightweight Honeycomb Panels Revenue Market Share Forecast by Type (2025-2030)
- Figure 85. Global Lightweight Honeycomb Panels Sales Market Share Forecast by Application (2025-2030)
- Figure 86. Global Lightweight Honeycomb Panels Revenue Market Share Forecast by Application (2025-2030)



#### I would like to order

Product name: Global Lightweight Honeycomb Panels Market Growth 2024-2030

Product link: https://marketpublishers.com/r/G257B9934582EN.html

Price: US\$ 3,660.00 (Single User License / Electronic Delivery)

If you want to order Corporate License or Hard Copy, please, contact our Customer

Service:

info@marketpublishers.com

# **Payment**

To pay by Credit Card (Visa, MasterCard, American Express, PayPal), please, click button on product page <a href="https://marketpublishers.com/r/G257B9934582EN.html">https://marketpublishers.com/r/G257B9934582EN.html</a>

To pay by Wire Transfer, please, fill in your contact details in the form below:

First name:	
Last name:	
Email:	
Company:	
Address:	
City:	
Zip code:	
Country:	
Tel:	
Fax:	
Your message:	
	**All fields are required
	Custumer signature

Please, note that by ordering from marketpublishers.com you are agreeing to our Terms & Conditions at <a href="https://marketpublishers.com/docs/terms.html">https://marketpublishers.com/docs/terms.html</a>

To place an order via fax simply print this form, fill in the information below and fax the completed form to +44 20 7900 3970