

Global Light Roast Coffee Bean Market Growth 2024-2030

https://marketpublishers.com/r/GC95BE6024CFEN.html

Date: May 2024

Pages: 109

Price: US\$ 3,660.00 (Single User License)

ID: GC95BE6024CFEN

Abstracts

The report requires updating with new data and is sent in 48 hours after order is placed.

Light roast coffee beans refer to coffee beans that have been roasted for a relatively short duration and at lower temperatures compared to medium and dark roast levels. This gentle roasting process results in beans that retain more of their original flavor characteristics and acidity, with a light brown color and little to no oil on the surface. Light roast coffee beans typically have a brighter and more pronounced acidity compared to darker roasts, along with a more delicate and nuanced flavor profile. They often exhibit fruity, floral, or tea-like notes, with subtle hints of caramelization from the roasting process. In terms of caffeine content, light roast coffee beans generally contain slightly more caffeine than medium and dark roast beans, as the shorter roasting duration preserves more of the caffeine content naturally present in the beans. However, the exact caffeine content can vary depending on factors such as bean variety and brewing method. The flavor characteristics of light roast coffee beans can vary significantly depending on the specific origin of the beans, the altitude at which they were grown, and the roasting technique used. Common flavor notes associated with light roast coffees include citrus, berries, floral aromas, and a clean, crisp finish.Light roast coffee beans are popular among coffee enthusiasts who appreciate the nuanced flavors and brighter acidity of lightly roasted coffees. They are often preferred for their ability to highlight the unique characteristics of single-origin beans and specialty coffee varietals, making them a favorite choice for those seeking a complex and flavorful coffee experience. Additionally, light roast beans are versatile and can be enjoyed across a variety of brewing methods, from pour-over to cold brew, allowing for experimentation and exploration of different flavor profiles.

The global Light Roast Coffee Bean market size is projected to grow from US\$ million in



2024 to US\$ million in 2030; it is expected to grow at a CAGR of %from 2024 to 2030.

LP Information, Inc. (LPI) 'newest research report, the "Light Roast Coffee Bean Industry Forecast" looks at past sales and reviews total world Light Roast Coffee Bean sales in 2023, providing a comprehensive analysis by region and market sector of projected Light Roast Coffee Bean sales for 2024 through 2030. With Light Roast Coffee Bean sales broken down by region, market sector and sub-sector, this report provides a detailed analysis in US\$ millions of the world Light Roast Coffee Bean industry.

This Insight Report provides a comprehensive analysis of the global Light Roast Coffee Bean landscape and highlights key trends related to product segmentation, company formation, revenue, and market share, latest development, and M&A activity. This report also analyzes the strategies of leading global companies with a focus on Light Roast Coffee Bean portfolios and capabilities, market entry strategies, market positions, and geographic footprints, to better understand these firms' unique position in an accelerating global Light Roast Coffee Bean market.

This Insight Report evaluates the key market trends, drivers, and affecting factors shaping the global outlook for Light Roast Coffee Bean and breaks down the forecast by Type, by Application, geography, and market size to highlight emerging pockets of opportunity. With a transparent methodology based on hundreds of bottom-up qualitative and quantitative market inputs, this study forecast offers a highly nuanced view of the current state and future trajectory in the global Light Roast Coffee Bean.

United States market for Light Roast Coffee Bean is estimated to increase from US\$ million in 2023 to US\$ million by 2030, at a CAGR of % from 2024 through 2030.

China market for Light Roast Coffee Bean is estimated to increase from US\$ million in 2023 to US\$ million by 2030, at a CAGR of % from 2024 through 2030.

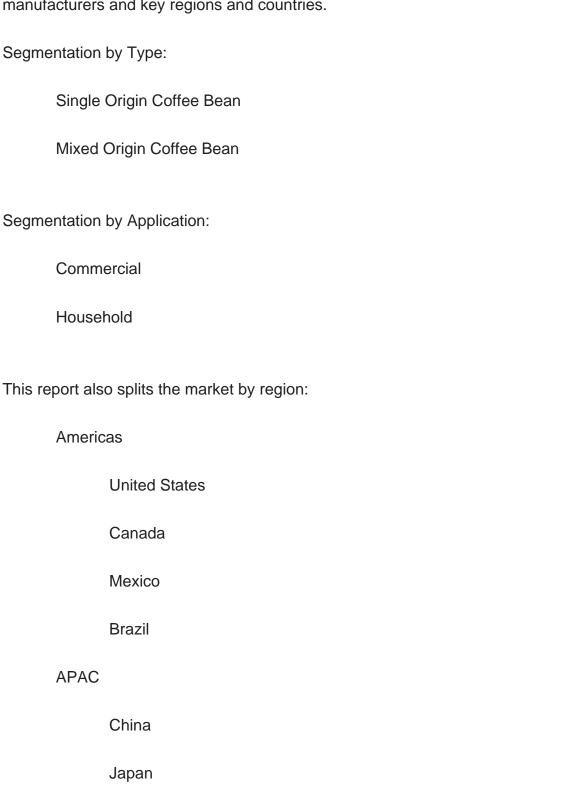
Europe market for Light Roast Coffee Bean is estimated to increase from US\$ million in 2023 to US\$ million by 2030, at a CAGR of % from 2024 through 2030.

Global key Light Roast Coffee Bean players cover International Coffee & Tea, LLC, Cameron's Coffee, Lavazza, Starbucks, MAXWELL HOUSE, etc. In terms of revenue, the global two largest companies occupied for a share nearly




% in 2023.

This report presents a comprehensive overview, market shares, and growth opportunities of Light Roast Coffee Bean market by product type, application, key manufacturers and key regions and countries.



Korea



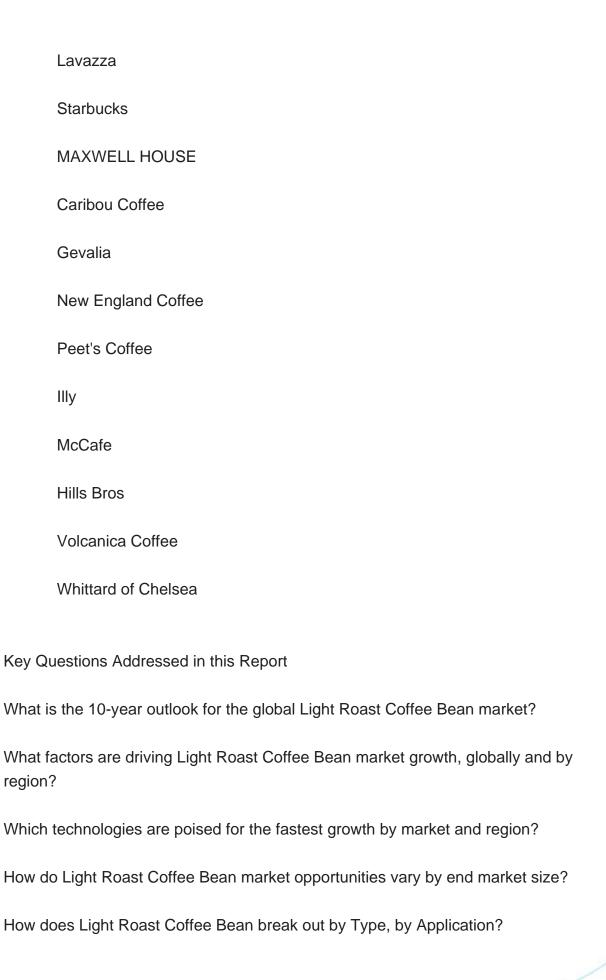


The below companies that are profiled have been selected based on inputs gathered from primary experts and analysing the company's coverage, product portfolio, its market penetration.

International Coffee & Tea, LLC

Cameron's Coffee







Contents

1 SCOPE OF THE REPORT

- 1.1 Market Introduction
- 1.2 Years Considered
- 1.3 Research Objectives
- 1.4 Market Research Methodology
- 1.5 Research Process and Data Source
- 1.6 Economic Indicators
- 1.7 Currency Considered
- 1.8 Market Estimation Caveats

2 EXECUTIVE SUMMARY

- 2.1 World Market Overview
 - 2.1.1 Global Light Roast Coffee Bean Annual Sales 2019-2030
- 2.1.2 World Current & Future Analysis for Light Roast Coffee Bean by Geographic Region, 2019, 2023 & 2030
- 2.1.3 World Current & Future Analysis for Light Roast Coffee Bean by Country/Region, 2019, 2023 & 2030
- 2.2 Light Roast Coffee Bean Segment by Type
 - 2.2.1 Single Origin Coffee Bean
 - 2.2.2 Mixed Origin Coffee Bean
- 2.3 Light Roast Coffee Bean Sales by Type
 - 2.3.1 Global Light Roast Coffee Bean Sales Market Share by Type (2019-2024)
- 2.3.2 Global Light Roast Coffee Bean Revenue and Market Share by Type (2019-2024)
- 2.3.3 Global Light Roast Coffee Bean Sale Price by Type (2019-2024)
- 2.4 Light Roast Coffee Bean Segment by Application
 - 2.4.1 Commercial
 - 2.4.2 Household
- 2.5 Light Roast Coffee Bean Sales by Application
 - 2.5.1 Global Light Roast Coffee Bean Sale Market Share by Application (2019-2024)
- 2.5.2 Global Light Roast Coffee Bean Revenue and Market Share by Application (2019-2024)
 - 2.5.3 Global Light Roast Coffee Bean Sale Price by Application (2019-2024)

3 GLOBAL BY COMPANY



- 3.1 Global Light Roast Coffee Bean Breakdown Data by Company
 - 3.1.1 Global Light Roast Coffee Bean Annual Sales by Company (2019-2024)
- 3.1.2 Global Light Roast Coffee Bean Sales Market Share by Company (2019-2024)
- 3.2 Global Light Roast Coffee Bean Annual Revenue by Company (2019-2024)
 - 3.2.1 Global Light Roast Coffee Bean Revenue by Company (2019-2024)
- 3.2.2 Global Light Roast Coffee Bean Revenue Market Share by Company (2019-2024)
- 3.3 Global Light Roast Coffee Bean Sale Price by Company
- 3.4 Key Manufacturers Light Roast Coffee Bean Producing Area Distribution, Sales Area, Product Type
 - 3.4.1 Key Manufacturers Light Roast Coffee Bean Product Location Distribution
 - 3.4.2 Players Light Roast Coffee Bean Products Offered
- 3.5 Market Concentration Rate Analysis
 - 3.5.1 Competition Landscape Analysis
 - 3.5.2 Concentration Ratio (CR3, CR5 and CR10) & (2019-2024)
- 3.6 New Products and Potential Entrants
- 3.7 Market M&A Activity & Strategy

4 WORLD HISTORIC REVIEW FOR LIGHT ROAST COFFEE BEAN BY GEOGRAPHIC REGION

- 4.1 World Historic Light Roast Coffee Bean Market Size by Geographic Region (2019-2024)
- 4.1.1 Global Light Roast Coffee Bean Annual Sales by Geographic Region (2019-2024)
- 4.1.2 Global Light Roast Coffee Bean Annual Revenue by Geographic Region (2019-2024)
- 4.2 World Historic Light Roast Coffee Bean Market Size by Country/Region (2019-2024)
- 4.2.1 Global Light Roast Coffee Bean Annual Sales by Country/Region (2019-2024)
- 4.2.2 Global Light Roast Coffee Bean Annual Revenue by Country/Region (2019-2024)
- 4.3 Americas Light Roast Coffee Bean Sales Growth
- 4.4 APAC Light Roast Coffee Bean Sales Growth
- 4.5 Europe Light Roast Coffee Bean Sales Growth
- 4.6 Middle East & Africa Light Roast Coffee Bean Sales Growth

5 AMERICAS



- 5.1 Americas Light Roast Coffee Bean Sales by Country
 - 5.1.1 Americas Light Roast Coffee Bean Sales by Country (2019-2024)
 - 5.1.2 Americas Light Roast Coffee Bean Revenue by Country (2019-2024)
- 5.2 Americas Light Roast Coffee Bean Sales by Type (2019-2024)
- 5.3 Americas Light Roast Coffee Bean Sales by Application (2019-2024)
- 5.4 United States
- 5.5 Canada
- 5.6 Mexico
- 5.7 Brazil

6 APAC

- 6.1 APAC Light Roast Coffee Bean Sales by Region
 - 6.1.1 APAC Light Roast Coffee Bean Sales by Region (2019-2024)
- 6.1.2 APAC Light Roast Coffee Bean Revenue by Region (2019-2024)
- 6.2 APAC Light Roast Coffee Bean Sales by Type (2019-2024)
- 6.3 APAC Light Roast Coffee Bean Sales by Application (2019-2024)
- 6.4 China
- 6.5 Japan
- 6.6 South Korea
- 6.7 Southeast Asia
- 6.8 India
- 6.9 Australia
- 6.10 China Taiwan

7 EUROPE

- 7.1 Europe Light Roast Coffee Bean by Country
 - 7.1.1 Europe Light Roast Coffee Bean Sales by Country (2019-2024)
 - 7.1.2 Europe Light Roast Coffee Bean Revenue by Country (2019-2024)
- 7.2 Europe Light Roast Coffee Bean Sales by Type (2019-2024)
- 7.3 Europe Light Roast Coffee Bean Sales by Application (2019-2024)
- 7.4 Germany
- 7.5 France
- 7.6 UK
- 7.7 Italy
- 7.8 Russia

8 MIDDLE EAST & AFRICA



- 8.1 Middle East & Africa Light Roast Coffee Bean by Country
 - 8.1.1 Middle East & Africa Light Roast Coffee Bean Sales by Country (2019-2024)
 - 8.1.2 Middle East & Africa Light Roast Coffee Bean Revenue by Country (2019-2024)
- 8.2 Middle East & Africa Light Roast Coffee Bean Sales by Type (2019-2024)
- 8.3 Middle East & Africa Light Roast Coffee Bean Sales by Application (2019-2024)
- 8.4 Egypt
- 8.5 South Africa
- 8.6 Israel
- 8.7 Turkey
- 8.8 GCC Countries

9 MARKET DRIVERS, CHALLENGES AND TRENDS

- 9.1 Market Drivers & Growth Opportunities
- 9.2 Market Challenges & Risks
- 9.3 Industry Trends

10 MANUFACTURING COST STRUCTURE ANALYSIS

- 10.1 Raw Material and Suppliers
- 10.2 Manufacturing Cost Structure Analysis of Light Roast Coffee Bean
- 10.3 Manufacturing Process Analysis of Light Roast Coffee Bean
- 10.4 Industry Chain Structure of Light Roast Coffee Bean

11 MARKETING, DISTRIBUTORS AND CUSTOMER

- 11.1 Sales Channel
 - 11.1.1 Direct Channels
 - 11.1.2 Indirect Channels
- 11.2 Light Roast Coffee Bean Distributors
- 11.3 Light Roast Coffee Bean Customer

12 WORLD FORECAST REVIEW FOR LIGHT ROAST COFFEE BEAN BY GEOGRAPHIC REGION

- 12.1 Global Light Roast Coffee Bean Market Size Forecast by Region
- 12.1.1 Global Light Roast Coffee Bean Forecast by Region (2025-2030)
- 12.1.2 Global Light Roast Coffee Bean Annual Revenue Forecast by Region



(2025-2030)

- 12.2 Americas Forecast by Country (2025-2030)
- 12.3 APAC Forecast by Region (2025-2030)
- 12.4 Europe Forecast by Country (2025-2030)
- 12.5 Middle East & Africa Forecast by Country (2025-2030)
- 12.6 Global Light Roast Coffee Bean Forecast by Type (2025-2030)
- 12.7 Global Light Roast Coffee Bean Forecast by Application (2025-2030)

13 KEY PLAYERS ANALYSIS

- 13.1 International Coffee & Tea, LLC
 - 13.1.1 International Coffee & Tea, LLC Company Information
- 13.1.2 International Coffee & Tea, LLC Light Roast Coffee Bean Product Portfolios and Specifications
- 13.1.3 International Coffee & Tea, LLC Light Roast Coffee Bean Sales, Revenue,

Price and Gross Margin (2019-2024)

- 13.1.4 International Coffee & Tea, LLC Main Business Overview
- 13.1.5 International Coffee & Tea, LLC Latest Developments
- 13.2 Cameron's Coffee
 - 13.2.1 Cameron's Coffee Company Information
- 13.2.2 Cameron's Coffee Light Roast Coffee Bean Product Portfolios and Specifications
- 13.2.3 Cameron's Coffee Light Roast Coffee Bean Sales, Revenue, Price and Gross Margin (2019-2024)
 - 13.2.4 Cameron's Coffee Main Business Overview
 - 13.2.5 Cameron's Coffee Latest Developments
- 13.3 Lavazza
 - 13.3.1 Lavazza Company Information
 - 13.3.2 Lavazza Light Roast Coffee Bean Product Portfolios and Specifications
- 13.3.3 Lavazza Light Roast Coffee Bean Sales, Revenue, Price and Gross Margin (2019-2024)
 - 13.3.4 Lavazza Main Business Overview
 - 13.3.5 Lavazza Latest Developments
- 13.4 Starbucks
 - 13.4.1 Starbucks Company Information
 - 13.4.2 Starbucks Light Roast Coffee Bean Product Portfolios and Specifications
- 13.4.3 Starbucks Light Roast Coffee Bean Sales, Revenue, Price and Gross Margin (2019-2024)
 - 13.4.4 Starbucks Main Business Overview



- 13.4.5 Starbucks Latest Developments
- 13.5 MAXWELL HOUSE
- 13.5.1 MAXWELL HOUSE Company Information
- 13.5.2 MAXWELL HOUSE Light Roast Coffee Bean Product Portfolios and Specifications
- 13.5.3 MAXWELL HOUSE Light Roast Coffee Bean Sales, Revenue, Price and Gross Margin (2019-2024)
 - 13.5.4 MAXWELL HOUSE Main Business Overview
 - 13.5.5 MAXWELL HOUSE Latest Developments
- 13.6 Caribou Coffee
 - 13.6.1 Caribou Coffee Company Information
 - 13.6.2 Caribou Coffee Light Roast Coffee Bean Product Portfolios and Specifications
- 13.6.3 Caribou Coffee Light Roast Coffee Bean Sales, Revenue, Price and Gross Margin (2019-2024)
 - 13.6.4 Caribou Coffee Main Business Overview
 - 13.6.5 Caribou Coffee Latest Developments
- 13.7 Gevalia
 - 13.7.1 Gevalia Company Information
 - 13.7.2 Gevalia Light Roast Coffee Bean Product Portfolios and Specifications
- 13.7.3 Gevalia Light Roast Coffee Bean Sales, Revenue, Price and Gross Margin (2019-2024)
 - 13.7.4 Gevalia Main Business Overview
 - 13.7.5 Gevalia Latest Developments
- 13.8 New England Coffee
 - 13.8.1 New England Coffee Company Information
- 13.8.2 New England Coffee Light Roast Coffee Bean Product Portfolios and Specifications
- 13.8.3 New England Coffee Light Roast Coffee Bean Sales, Revenue, Price and Gross Margin (2019-2024)
 - 13.8.4 New England Coffee Main Business Overview
 - 13.8.5 New England Coffee Latest Developments
- 13.9 Peet's Coffee
 - 13.9.1 Peet's Coffee Company Information
 - 13.9.2 Peet's Coffee Light Roast Coffee Bean Product Portfolios and Specifications
- 13.9.3 Peet's Coffee Light Roast Coffee Bean Sales, Revenue, Price and Gross Margin (2019-2024)
 - 13.9.4 Peet's Coffee Main Business Overview
 - 13.9.5 Peet's Coffee Latest Developments
- 13.10 Illy



- 13.10.1 Illy Company Information
- 13.10.2 Illy Light Roast Coffee Bean Product Portfolios and Specifications
- 13.10.3 Illy Light Roast Coffee Bean Sales, Revenue, Price and Gross Margin (2019-2024)
 - 13.10.4 Illy Main Business Overview
 - 13.10.5 Illy Latest Developments
- 13.11 McCafe
 - 13.11.1 McCafe Company Information
 - 13.11.2 McCafe Light Roast Coffee Bean Product Portfolios and Specifications
- 13.11.3 McCafe Light Roast Coffee Bean Sales, Revenue, Price and Gross Margin (2019-2024)
 - 13.11.4 McCafe Main Business Overview
 - 13.11.5 McCafe Latest Developments
- 13.12 Hills Bros
 - 13.12.1 Hills Bros Company Information
 - 13.12.2 Hills Bros Light Roast Coffee Bean Product Portfolios and Specifications
- 13.12.3 Hills Bros Light Roast Coffee Bean Sales, Revenue, Price and Gross Margin (2019-2024)
 - 13.12.4 Hills Bros Main Business Overview
 - 13.12.5 Hills Bros Latest Developments
- 13.13 Volcanica Coffee
 - 13.13.1 Volcanica Coffee Company Information
- 13.13.2 Volcanica Coffee Light Roast Coffee Bean Product Portfolios and Specifications
- 13.13.3 Volcanica Coffee Light Roast Coffee Bean Sales, Revenue, Price and Gross Margin (2019-2024)
 - 13.13.4 Volcanica Coffee Main Business Overview
 - 13.13.5 Volcanica Coffee Latest Developments
- 13.14 Whittard of Chelsea
 - 13.14.1 Whittard of Chelsea Company Information
- 13.14.2 Whittard of Chelsea Light Roast Coffee Bean Product Portfolios and Specifications
- 13.14.3 Whittard of Chelsea Light Roast Coffee Bean Sales, Revenue, Price and Gross Margin (2019-2024)
 - 13.14.4 Whittard of Chelsea Main Business Overview
 - 13.14.5 Whittard of Chelsea Latest Developments

14 RESEARCH FINDINGS AND CONCLUSION







List Of Tables

LIST OF TABLES

- Table 1. Light Roast Coffee Bean Annual Sales CAGR by Geographic Region (2019, 2023 & 2030) & (\$ millions)
- Table 2. Light Roast Coffee Bean Annual Sales CAGR by Country/Region (2019, 2023 & 2030) & (\$ millions)
- Table 3. Major Players of Single Origin Coffee Bean
- Table 4. Major Players of Mixed Origin Coffee Bean
- Table 5. Global Light Roast Coffee Bean Sales by Type (2019-2024) & (Tons)
- Table 6. Global Light Roast Coffee Bean Sales Market Share by Type (2019-2024)
- Table 7. Global Light Roast Coffee Bean Revenue by Type (2019-2024) & (\$ million)
- Table 8. Global Light Roast Coffee Bean Revenue Market Share by Type (2019-2024)
- Table 9. Global Light Roast Coffee Bean Sale Price by Type (2019-2024) & (US\$/Ton)
- Table 10. Global Light Roast Coffee Bean Sale by Application (2019-2024) & (Tons)
- Table 11. Global Light Roast Coffee Bean Sale Market Share by Application (2019-2024)
- Table 12. Global Light Roast Coffee Bean Revenue by Application (2019-2024) & (\$ million)
- Table 13. Global Light Roast Coffee Bean Revenue Market Share by Application (2019-2024)
- Table 14. Global Light Roast Coffee Bean Sale Price by Application (2019-2024) & (US\$/Ton)
- Table 15. Global Light Roast Coffee Bean Sales by Company (2019-2024) & (Tons)
- Table 16. Global Light Roast Coffee Bean Sales Market Share by Company (2019-2024)
- Table 17. Global Light Roast Coffee Bean Revenue by Company (2019-2024) & (\$ millions)
- Table 18. Global Light Roast Coffee Bean Revenue Market Share by Company (2019-2024)
- Table 19. Global Light Roast Coffee Bean Sale Price by Company (2019-2024) & (US\$/Ton)
- Table 20. Key Manufacturers Light Roast Coffee Bean Producing Area Distribution and Sales Area
- Table 21. Players Light Roast Coffee Bean Products Offered
- Table 22. Light Roast Coffee Bean Concentration Ratio (CR3, CR5 and CR10) & (2019-2024)
- Table 23. New Products and Potential Entrants



- Table 24. Market M&A Activity & Strategy
- Table 25. Global Light Roast Coffee Bean Sales by Geographic Region (2019-2024) & (Tons)
- Table 26. Global Light Roast Coffee Bean Sales Market Share Geographic Region (2019-2024)
- Table 27. Global Light Roast Coffee Bean Revenue by Geographic Region (2019-2024) & (\$ millions)
- Table 28. Global Light Roast Coffee Bean Revenue Market Share by Geographic Region (2019-2024)
- Table 29. Global Light Roast Coffee Bean Sales by Country/Region (2019-2024) & (Tons)
- Table 30. Global Light Roast Coffee Bean Sales Market Share by Country/Region (2019-2024)
- Table 31. Global Light Roast Coffee Bean Revenue by Country/Region (2019-2024) & (\$ millions)
- Table 32. Global Light Roast Coffee Bean Revenue Market Share by Country/Region (2019-2024)
- Table 33. Americas Light Roast Coffee Bean Sales by Country (2019-2024) & (Tons)
- Table 34. Americas Light Roast Coffee Bean Sales Market Share by Country (2019-2024)
- Table 35. Americas Light Roast Coffee Bean Revenue by Country (2019-2024) & (\$ millions)
- Table 36. Americas Light Roast Coffee Bean Sales by Type (2019-2024) & (Tons)
- Table 37. Americas Light Roast Coffee Bean Sales by Application (2019-2024) & (Tons)
- Table 38. APAC Light Roast Coffee Bean Sales by Region (2019-2024) & (Tons)
- Table 39. APAC Light Roast Coffee Bean Sales Market Share by Region (2019-2024)
- Table 40. APAC Light Roast Coffee Bean Revenue by Region (2019-2024) & (\$ millions)
- Table 41. APAC Light Roast Coffee Bean Sales by Type (2019-2024) & (Tons)
- Table 42. APAC Light Roast Coffee Bean Sales by Application (2019-2024) & (Tons)
- Table 43. Europe Light Roast Coffee Bean Sales by Country (2019-2024) & (Tons)
- Table 44. Europe Light Roast Coffee Bean Revenue by Country (2019-2024) & (\$ millions)
- Table 45. Europe Light Roast Coffee Bean Sales by Type (2019-2024) & (Tons)
- Table 46. Europe Light Roast Coffee Bean Sales by Application (2019-2024) & (Tons)
- Table 47. Middle East & Africa Light Roast Coffee Bean Sales by Country (2019-2024) & (Tons)
- Table 48. Middle East & Africa Light Roast Coffee Bean Revenue Market Share by Country (2019-2024)



Table 49. Middle East & Africa Light Roast Coffee Bean Sales by Type (2019-2024) & (Tons)

Table 50. Middle East & Africa Light Roast Coffee Bean Sales by Application (2019-2024) & (Tons)

Table 51. Key Market Drivers & Growth Opportunities of Light Roast Coffee Bean

Table 52. Key Market Challenges & Risks of Light Roast Coffee Bean

Table 53. Key Industry Trends of Light Roast Coffee Bean

Table 54. Light Roast Coffee Bean Raw Material

Table 55. Key Suppliers of Raw Materials

Table 56. Light Roast Coffee Bean Distributors List

Table 57. Light Roast Coffee Bean Customer List

Table 58. Global Light Roast Coffee Bean Sales Forecast by Region (2025-2030) & (Tons)

Table 59. Global Light Roast Coffee Bean Revenue Forecast by Region (2025-2030) & (\$ millions)

Table 60. Americas Light Roast Coffee Bean Sales Forecast by Country (2025-2030) & (Tons)

Table 61. Americas Light Roast Coffee Bean Annual Revenue Forecast by Country (2025-2030) & (\$ millions)

Table 62. APAC Light Roast Coffee Bean Sales Forecast by Region (2025-2030) & (Tons)

Table 63. APAC Light Roast Coffee Bean Annual Revenue Forecast by Region (2025-2030) & (\$ millions)

Table 64. Europe Light Roast Coffee Bean Sales Forecast by Country (2025-2030) & (Tons)

Table 65. Europe Light Roast Coffee Bean Revenue Forecast by Country (2025-2030) & (\$ millions)

Table 66. Middle East & Africa Light Roast Coffee Bean Sales Forecast by Country (2025-2030) & (Tons)

Table 67. Middle East & Africa Light Roast Coffee Bean Revenue Forecast by Country (2025-2030) & (\$ millions)

Table 68. Global Light Roast Coffee Bean Sales Forecast by Type (2025-2030) & (Tons)

Table 69. Global Light Roast Coffee Bean Revenue Forecast by Type (2025-2030) & (\$ millions)

Table 70. Global Light Roast Coffee Bean Sales Forecast by Application (2025-2030) & (Tons)

Table 71. Global Light Roast Coffee Bean Revenue Forecast by Application (2025-2030) & (\$ millions)



Table 72. International Coffee & Tea, LLC Basic Information, Light Roast Coffee Bean Manufacturing Base, Sales Area and Its Competitors

Table 73. International Coffee & Tea, LLC Light Roast Coffee Bean Product Portfolios and Specifications

Table 74. International Coffee & Tea, LLC Light Roast Coffee Bean Sales (Tons),

Revenue (\$ Million), Price (US\$/Ton) and Gross Margin (2019-2024)

Table 75. International Coffee & Tea, LLC Main Business

Table 76. International Coffee & Tea, LLC Latest Developments

Table 77. Cameron's Coffee Basic Information, Light Roast Coffee Bean Manufacturing

Base, Sales Area and Its Competitors

Table 78. Cameron's Coffee Light Roast Coffee Bean Product Portfolios and Specifications

Table 79. Cameron's Coffee Light Roast Coffee Bean Sales (Tons), Revenue (\$

Million), Price (US\$/Ton) and Gross Margin (2019-2024)

Table 80. Cameron's Coffee Main Business

Table 81. Cameron's Coffee Latest Developments

Table 82. Lavazza Basic Information, Light Roast Coffee Bean Manufacturing Base,

Sales Area and Its Competitors

Table 83. Lavazza Light Roast Coffee Bean Product Portfolios and Specifications

Table 84. Lavazza Light Roast Coffee Bean Sales (Tons), Revenue (\$ Million), Price

(US\$/Ton) and Gross Margin (2019-2024)

Table 85. Lavazza Main Business

Table 86. Lavazza Latest Developments

Table 87. Starbucks Basic Information, Light Roast Coffee Bean Manufacturing Base,

Sales Area and Its Competitors

Table 88. Starbucks Light Roast Coffee Bean Product Portfolios and Specifications

Table 89. Starbucks Light Roast Coffee Bean Sales (Tons), Revenue (\$ Million), Price

(US\$/Ton) and Gross Margin (2019-2024)

Table 90. Starbucks Main Business

Table 91. Starbucks Latest Developments

Table 92. MAXWELL HOUSE Basic Information, Light Roast Coffee Bean

Manufacturing Base, Sales Area and Its Competitors

Table 93. MAXWELL HOUSE Light Roast Coffee Bean Product Portfolios and Specifications

Table 94. MAXWELL HOUSE Light Roast Coffee Bean Sales (Tons), Revenue (\$

Million), Price (US\$/Ton) and Gross Margin (2019-2024)

Table 95. MAXWELL HOUSE Main Business

Table 96. MAXWELL HOUSE Latest Developments

Table 97. Caribou Coffee Basic Information, Light Roast Coffee Bean Manufacturing



Base, Sales Area and Its Competitors

Table 98. Caribou Coffee Light Roast Coffee Bean Product Portfolios and Specifications

Table 99. Caribou Coffee Light Roast Coffee Bean Sales (Tons), Revenue (\$ Million),

Price (US\$/Ton) and Gross Margin (2019-2024)

Table 100. Caribou Coffee Main Business

Table 101. Caribou Coffee Latest Developments

Table 102. Gevalia Basic Information, Light Roast Coffee Bean Manufacturing Base,

Sales Area and Its Competitors

Table 103. Gevalia Light Roast Coffee Bean Product Portfolios and Specifications

Table 104. Gevalia Light Roast Coffee Bean Sales (Tons), Revenue (\$ Million), Price

(US\$/Ton) and Gross Margin (2019-2024)

Table 105. Gevalia Main Business

Table 106. Gevalia Latest Developments

Table 107. New England Coffee Basic Information, Light Roast Coffee Bean

Manufacturing Base, Sales Area and Its Competitors

Table 108. New England Coffee Light Roast Coffee Bean Product Portfolios and Specifications

Table 109. New England Coffee Light Roast Coffee Bean Sales (Tons), Revenue (\$

Million), Price (US\$/Ton) and Gross Margin (2019-2024)

Table 110. New England Coffee Main Business

Table 111. New England Coffee Latest Developments

Table 112. Peet's Coffee Basic Information, Light Roast Coffee Bean Manufacturing

Base, Sales Area and Its Competitors

Table 113. Peet's Coffee Light Roast Coffee Bean Product Portfolios and Specifications

Table 114. Peet's Coffee Light Roast Coffee Bean Sales (Tons), Revenue (\$ Million),

Price (US\$/Ton) and Gross Margin (2019-2024)

Table 115. Peet's Coffee Main Business

Table 116. Peet's Coffee Latest Developments

Table 117. Illy Basic Information, Light Roast Coffee Bean Manufacturing Base, Sales

Area and Its Competitors

Table 118. Illy Light Roast Coffee Bean Product Portfolios and Specifications

Table 119. Illy Light Roast Coffee Bean Sales (Tons), Revenue (\$ Million), Price

(US\$/Ton) and Gross Margin (2019-2024)

Table 120. Illy Main Business

Table 121. Illy Latest Developments

Table 122. McCafe Basic Information, Light Roast Coffee Bean Manufacturing Base,

Sales Area and Its Competitors

Table 123. McCafe Light Roast Coffee Bean Product Portfolios and Specifications

Table 124. McCafe Light Roast Coffee Bean Sales (Tons), Revenue (\$ Million), Price



(US\$/Ton) and Gross Margin (2019-2024)

Table 125. McCafe Main Business

Table 126. McCafe Latest Developments

Table 127. Hills Bros Basic Information, Light Roast Coffee Bean Manufacturing Base,

Sales Area and Its Competitors

Table 128. Hills Bros Light Roast Coffee Bean Product Portfolios and Specifications

Table 129. Hills Bros Light Roast Coffee Bean Sales (Tons), Revenue (\$ Million), Price

(US\$/Ton) and Gross Margin (2019-2024)

Table 130. Hills Bros Main Business

Table 131. Hills Bros Latest Developments

Table 132. Volcanica Coffee Basic Information, Light Roast Coffee Bean Manufacturing

Base, Sales Area and Its Competitors

Table 133. Volcanica Coffee Light Roast Coffee Bean Product Portfolios and

Specifications

Table 134. Volcanica Coffee Light Roast Coffee Bean Sales (Tons), Revenue (\$

Million), Price (US\$/Ton) and Gross Margin (2019-2024)

Table 135. Volcanica Coffee Main Business

Table 136. Volcanica Coffee Latest Developments

Table 137. Whittard of Chelsea Basic Information, Light Roast Coffee Bean

Manufacturing Base, Sales Area and Its Competitors

Table 138. Whittard of Chelsea Light Roast Coffee Bean Product Portfolios and

Specifications

Table 139. Whittard of Chelsea Light Roast Coffee Bean Sales (Tons), Revenue (\$

Million), Price (US\$/Ton) and Gross Margin (2019-2024)

Table 140. Whittard of Chelsea Main Business

Table 141. Whittard of Chelsea Latest Developments



List Of Figures

LIST OF FIGURES

- Figure 1. Picture of Light Roast Coffee Bean
- Figure 2. Light Roast Coffee Bean Report Years Considered
- Figure 3. Research Objectives
- Figure 4. Research Methodology
- Figure 5. Research Process and Data Source
- Figure 6. Global Light Roast Coffee Bean Sales Growth Rate 2019-2030 (Tons)
- Figure 7. Global Light Roast Coffee Bean Revenue Growth Rate 2019-2030 (\$ millions)
- Figure 8. Light Roast Coffee Bean Sales by Geographic Region (2019, 2023 & 2030) & (\$ millions)
- Figure 9. Light Roast Coffee Bean Sales Market Share by Country/Region (2023)
- Figure 10. Light Roast Coffee Bean Sales Market Share by Country/Region (2019, 2023 & 2030)
- Figure 11. Product Picture of Single Origin Coffee Bean
- Figure 12. Product Picture of Mixed Origin Coffee Bean
- Figure 13. Global Light Roast Coffee Bean Sales Market Share by Type in 2023
- Figure 14. Global Light Roast Coffee Bean Revenue Market Share by Type (2019-2024)
- Figure 15. Light Roast Coffee Bean Consumed in Commercial
- Figure 16. Global Light Roast Coffee Bean Market: Commercial (2019-2024) & (Tons)
- Figure 17. Light Roast Coffee Bean Consumed in Household
- Figure 18. Global Light Roast Coffee Bean Market: Household (2019-2024) & (Tons)
- Figure 19. Global Light Roast Coffee Bean Sale Market Share by Application (2023)
- Figure 20. Global Light Roast Coffee Bean Revenue Market Share by Application in 2023
- Figure 21. Light Roast Coffee Bean Sales by Company in 2023 (Tons)
- Figure 22. Global Light Roast Coffee Bean Sales Market Share by Company in 2023
- Figure 23. Light Roast Coffee Bean Revenue by Company in 2023 (\$ millions)
- Figure 24. Global Light Roast Coffee Bean Revenue Market Share by Company in 2023
- Figure 25. Global Light Roast Coffee Bean Sales Market Share by Geographic Region (2019-2024)
- Figure 26. Global Light Roast Coffee Bean Revenue Market Share by Geographic Region in 2023
- Figure 27. Americas Light Roast Coffee Bean Sales 2019-2024 (Tons)
- Figure 28. Americas Light Roast Coffee Bean Revenue 2019-2024 (\$ millions)
- Figure 29. APAC Light Roast Coffee Bean Sales 2019-2024 (Tons)
- Figure 30. APAC Light Roast Coffee Bean Revenue 2019-2024 (\$ millions)



- Figure 31. Europe Light Roast Coffee Bean Sales 2019-2024 (Tons)
- Figure 32. Europe Light Roast Coffee Bean Revenue 2019-2024 (\$ millions)
- Figure 33. Middle East & Africa Light Roast Coffee Bean Sales 2019-2024 (Tons)
- Figure 34. Middle East & Africa Light Roast Coffee Bean Revenue 2019-2024 (\$ millions)
- Figure 35. Americas Light Roast Coffee Bean Sales Market Share by Country in 2023
- Figure 36. Americas Light Roast Coffee Bean Revenue Market Share by Country (2019-2024)
- Figure 37. Americas Light Roast Coffee Bean Sales Market Share by Type (2019-2024)
- Figure 38. Americas Light Roast Coffee Bean Sales Market Share by Application (2019-2024)
- Figure 39. United States Light Roast Coffee Bean Revenue Growth 2019-2024 (\$ millions)
- Figure 40. Canada Light Roast Coffee Bean Revenue Growth 2019-2024 (\$ millions)
- Figure 41. Mexico Light Roast Coffee Bean Revenue Growth 2019-2024 (\$ millions)
- Figure 42. Brazil Light Roast Coffee Bean Revenue Growth 2019-2024 (\$ millions)
- Figure 43. APAC Light Roast Coffee Bean Sales Market Share by Region in 2023
- Figure 44. APAC Light Roast Coffee Bean Revenue Market Share by Region (2019-2024)
- Figure 45. APAC Light Roast Coffee Bean Sales Market Share by Type (2019-2024)
- Figure 46. APAC Light Roast Coffee Bean Sales Market Share by Application (2019-2024)
- Figure 47. China Light Roast Coffee Bean Revenue Growth 2019-2024 (\$ millions)
- Figure 48. Japan Light Roast Coffee Bean Revenue Growth 2019-2024 (\$ millions)
- Figure 49. South Korea Light Roast Coffee Bean Revenue Growth 2019-2024 (\$ millions)
- Figure 50. Southeast Asia Light Roast Coffee Bean Revenue Growth 2019-2024 (\$ millions)
- Figure 51. India Light Roast Coffee Bean Revenue Growth 2019-2024 (\$ millions)
- Figure 52. Australia Light Roast Coffee Bean Revenue Growth 2019-2024 (\$ millions)
- Figure 53. China Taiwan Light Roast Coffee Bean Revenue Growth 2019-2024 (\$ millions)
- Figure 54. Europe Light Roast Coffee Bean Sales Market Share by Country in 2023
- Figure 55. Europe Light Roast Coffee Bean Revenue Market Share by Country (2019-2024)
- Figure 56. Europe Light Roast Coffee Bean Sales Market Share by Type (2019-2024)
- Figure 57. Europe Light Roast Coffee Bean Sales Market Share by Application (2019-2024)
- Figure 58. Germany Light Roast Coffee Bean Revenue Growth 2019-2024 (\$ millions)



- Figure 59. France Light Roast Coffee Bean Revenue Growth 2019-2024 (\$ millions)
- Figure 60. UK Light Roast Coffee Bean Revenue Growth 2019-2024 (\$ millions)
- Figure 61. Italy Light Roast Coffee Bean Revenue Growth 2019-2024 (\$ millions)
- Figure 62. Russia Light Roast Coffee Bean Revenue Growth 2019-2024 (\$ millions)
- Figure 63. Middle East & Africa Light Roast Coffee Bean Sales Market Share by Country (2019-2024)
- Figure 64. Middle East & Africa Light Roast Coffee Bean Sales Market Share by Type (2019-2024)
- Figure 65. Middle East & Africa Light Roast Coffee Bean Sales Market Share by Application (2019-2024)
- Figure 66. Egypt Light Roast Coffee Bean Revenue Growth 2019-2024 (\$ millions)
- Figure 67. South Africa Light Roast Coffee Bean Revenue Growth 2019-2024 (\$ millions)
- Figure 68. Israel Light Roast Coffee Bean Revenue Growth 2019-2024 (\$ millions)
- Figure 69. Turkey Light Roast Coffee Bean Revenue Growth 2019-2024 (\$ millions)
- Figure 70. GCC Countries Light Roast Coffee Bean Revenue Growth 2019-2024 (\$ millions)
- Figure 71. Manufacturing Cost Structure Analysis of Light Roast Coffee Bean in 2023
- Figure 72. Manufacturing Process Analysis of Light Roast Coffee Bean
- Figure 73. Industry Chain Structure of Light Roast Coffee Bean
- Figure 74. Channels of Distribution
- Figure 75. Global Light Roast Coffee Bean Sales Market Forecast by Region (2025-2030)
- Figure 76. Global Light Roast Coffee Bean Revenue Market Share Forecast by Region (2025-2030)
- Figure 77. Global Light Roast Coffee Bean Sales Market Share Forecast by Type (2025-2030)
- Figure 78. Global Light Roast Coffee Bean Revenue Market Share Forecast by Type (2025-2030)
- Figure 79. Global Light Roast Coffee Bean Sales Market Share Forecast by Application (2025-2030)
- Figure 80. Global Light Roast Coffee Bean Revenue Market Share Forecast by Application (2025-2030)



I would like to order

Product name: Global Light Roast Coffee Bean Market Growth 2024-2030 Product link: https://marketpublishers.com/r/GC95BE6024CFEN.html

Price: US\$ 3,660.00 (Single User License / Electronic Delivery)

If you want to order Corporate License or Hard Copy, please, contact our Customer

Service:

info@marketpublishers.com

Payment

To pay by Credit Card (Visa, MasterCard, American Express, PayPal), please, click button on product page https://marketpublishers.com/r/GC95BE6024CFEN.html

To pay by Wire Transfer, please, fill in your contact details in the form below:

First name:	
Last name:	
Email:	
Company:	
Address:	
City:	
Zip code:	
Country:	
Tel:	
Fax:	
Your message:	
	**All fields are required
	Custumer signature

Please, note that by ordering from marketpublishers.com you are agreeing to our Terms & Conditions at https://marketpublishers.com/docs/terms.html

To place an order via fax simply print this form, fill in the information below and fax the completed form to +44 20 7900 3970