

# Global Light-Duty Pressure Washer Market Growth 2023-2029

https://marketpublishers.com/r/G6714B37EE05EN.html

Date: November 2023

Pages: 136

Price: US\$ 3,660.00 (Single User License)

ID: G6714B37EE05EN

# **Abstracts**

The report requires updating with new data and is sent in 48 hours after order is placed.

According to our LPI (LP Information) latest study, the global Light-Duty Pressure Washer market size was valued at US\$ million in 2022. With growing demand in downstream market, the Light-Duty Pressure Washer is forecast to a readjusted size of US\$ million by 2029 with a CAGR of % during review period.

The research report highlights the growth potential of the global Light-Duty Pressure Washer market. Light-Duty Pressure Washer are expected to show stable growth in the future market. However, product differentiation, reducing costs, and supply chain optimization remain crucial for the widespread adoption of Light-Duty Pressure Washer. Market players need to invest in research and development, forge strategic partnerships, and align their offerings with evolving consumer preferences to capitalize on the immense opportunities presented by the Light-Duty Pressure Washer market.

Light-Duty Pressure Washer is a device used to clean surfaces using high-pressure water flow to remove dirt, dust, grease and other contaminants. It is typically used in homes, small commercial establishments or for light cleaning tasks such as cleaning cars, home exteriors, patios, paths, etc.

## Key Features:

The report on Light-Duty Pressure Washer market reflects various aspects and provide valuable insights into the industry.

Market Size and Growth: The research report provide an overview of the current size



and growth of the Light-Duty Pressure Washer market. It may include historical data, market segmentation by Type (e.g., Electric Motor Driven, Gasoline Engine Driven), and regional breakdowns.

Market Drivers and Challenges: The report can identify and analyse the factors driving the growth of the Light-Duty Pressure Washer market, such as government regulations, environmental concerns, technological advancements, and changing consumer preferences. It can also highlight the challenges faced by the industry, including infrastructure limitations, range anxiety, and high upfront costs.

Competitive Landscape: The research report provides analysis of the competitive landscape within the Light-Duty Pressure Washer market. It includes profiles of key players, their market share, strategies, and product offerings. The report can also highlight emerging players and their potential impact on the market.

Technological Developments: The research report can delve into the latest technological developments in the Light-Duty Pressure Washer industry. This include advancements in Light-Duty Pressure Washer technology, Light-Duty Pressure Washer new entrants, Light-Duty Pressure Washer new investment, and other innovations that are shaping the future of Light-Duty Pressure Washer.

Downstream Procumbent Preference: The report can shed light on customer procumbent behaviour and adoption trends in the Light-Duty Pressure Washer market. It includes factors influencing customer ' purchasing decisions, preferences for Light-Duty Pressure Washer product.

Government Policies and Incentives: The research report analyse the impact of government policies and incentives on the Light-Duty Pressure Washer market. This may include an assessment of regulatory frameworks, subsidies, tax incentives, and other measures aimed at promoting Light-Duty Pressure Washer market. The report also evaluates the effectiveness of these policies in driving market growth.

Environmental Impact and Sustainability: The research report assess the environmental impact and sustainability aspects of the Light-Duty Pressure Washer market.

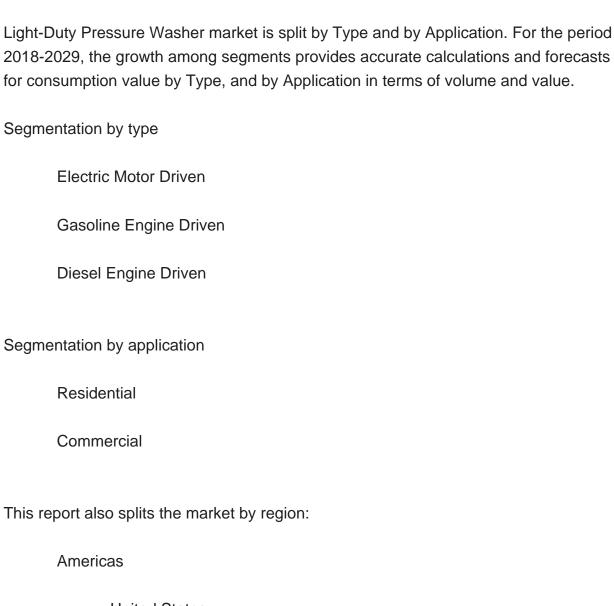
Market Forecasts and Future Outlook: Based on the analysis conducted, the research report provide market forecasts and outlook for the Light-Duty Pressure Washer industry. This includes projections of market size, growth rates, regional trends, and predictions on technological advancements and policy developments.



Recommendations and Opportunities: The report conclude with recommendations for industry stakeholders, policymakers, and investors. It highlights potential opportunities for market players to capitalize on emerging trends, overcome challenges, and contribute to the growth and development of the Light-Duty Pressure Washer market.

# Market Segmentation:

2018-2029, the growth among segments provides accurate calculations and forecasts



**United States** Canada

Brazil


Mexico



APAC	
	China
	Japan
	Korea
	Southeast Asia
	India
	Australia
Europ	е
	Germany
	France
	UK
	Italy
	Russia
Middle	e East & Africa
	Egypt
	South Africa
	Israel
	Turkey
	GCC Countries



The below companies that are profiled have been selected based on inputs gathered from primary experts and analyzing the company's coverage, product portfolio, its market penetration.



Key Questions Addressed in this Report



What is the 10-year outlook for the global Light-Duty Pressure Washer market?

What factors are driving Light-Duty Pressure Washer market growth, globally and by region?

Which technologies are poised for the fastest growth by market and region?

How do Light-Duty Pressure Washer market opportunities vary by end market size?

How does Light-Duty Pressure Washer break out type, application?



# **Contents**

The report requires updating with new data and is sent in 48 hours after order is placed.

According to our LPI (LP Information) latest study, the global Light-Duty Pressure Washer market size was valued at US\$ million in 2022. With growing demand in downstream market, the Light-Duty Pressure Washer is forecast to a readjusted size of US\$ million by 2029 with a CAGR of % during review period.

The research report highlights the growth potential of the global Light-Duty Pressure Washer market. Light-Duty Pressure Washer are expected to show stable growth in the future market. However, product differentiation, reducing costs, and supply chain optimization remain crucial for the widespread adoption of Light-Duty Pressure Washer. Market players need to invest in research and development, forge strategic partnerships, and align their offerings with evolving consumer preferences to capitalize on the immense opportunities presented by the Light-Duty Pressure Washer market.

Light-Duty Pressure Washer is a device used to clean surfaces using high-pressure water flow to remove dirt, dust, grease and other contaminants. It is typically used in homes, small commercial establishments or for light cleaning tasks such as cleaning cars, home exteriors, patios, paths, etc.

## Key Features:

The report on Light-Duty Pressure Washer market reflects various aspects and provide valuable insights into the industry.

Market Size and Growth: The research report provide an overview of the current size and growth of the Light-Duty Pressure Washer market. It may include historical data, market segmentation by Type (e.g., Electric Motor Driven, Gasoline Engine Driven), and regional breakdowns.

Market Drivers and Challenges: The report can identify and analyse the factors driving the growth of the Light-Duty Pressure Washer market, such as government regulations, environmental concerns, technological advancements, and changing consumer preferences. It can also highlight the challenges faced by the industry, including infrastructure limitations, range anxiety, and high upfront costs.



Competitive Landscape: The research report provides analysis of the competitive landscape within the Light-Duty Pressure Washer market. It includes profiles of key players, their market share, strategies, and product offerings. The report can also highlight emerging players and their potential impact on the market.

Technological Developments: The research report can delve into the latest technological developments in the Light-Duty Pressure Washer industry. This include advancements in Light-Duty Pressure Washer technology, Light-Duty Pressure Washer new entrants, Light-Duty Pressure Washer new investment, and other innovations that are shaping the future of Light-Duty Pressure Washer.

Downstream Procumbent Preference: The report can shed light on customer procumbent behaviour and adoption trends in the Light-Duty Pressure Washer market. It includes factors influencing customer ' purchasing decisions, preferences for Light-Duty Pressure Washer product.

Government Policies and Incentives: The research report analyse the impact of government policies and incentives on the Light-Duty Pressure Washer market. This may include an assessment of regulatory frameworks, subsidies, tax incentives, and other measures aimed at promoting Light-Duty Pressure Washer market. The report also evaluates the effectiveness of these policies in driving market growth.

Environmental Impact and Sustainability: The research report assess the environmental impact and sustainability aspects of the Light-Duty Pressure Washer market.

Market Forecasts and Future Outlook: Based on the analysis conducted, the research report provide market forecasts and outlook for the Light-Duty Pressure Washer industry. This includes projections of market size, growth rates, regional trends, and predictions on technological advancements and policy developments.

Recommendations and Opportunities: The report conclude with recommendations for industry stakeholders, policymakers, and investors. It highlights potential opportunities for market players to capitalize on emerging trends, overcome challenges, and contribute to the growth and development of the Light-Duty Pressure Washer market.

## Market Segmentation:

Light-Duty Pressure Washer market is split by Type and by Application. For the period 2018-2029, the growth among segments provides accurate calculations and forecasts

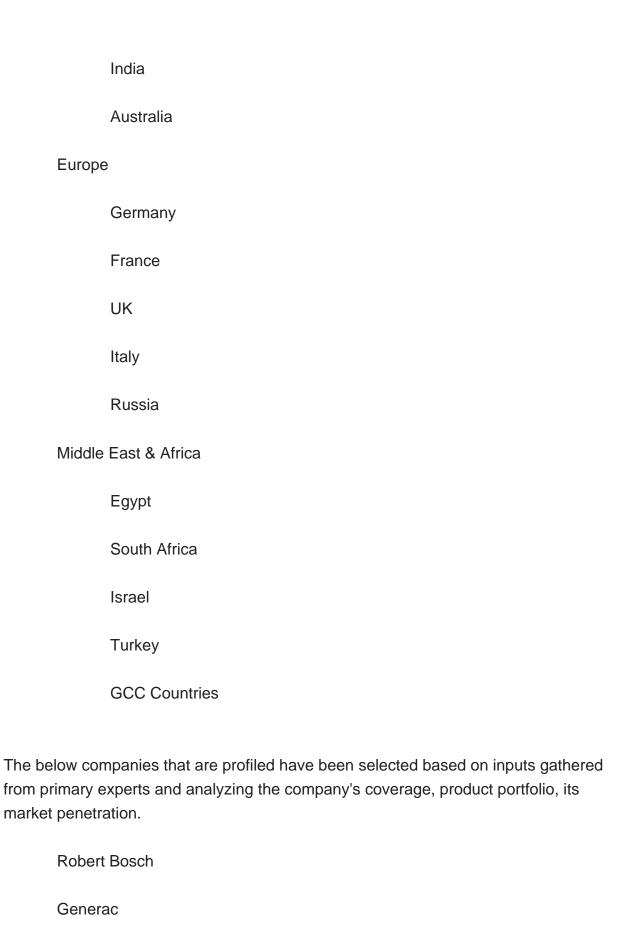


for consumption value by Type, and by Application in terms of volume and value.

or consumption value by Type, and by Application in terms of volume and value.
Segmentation by type
Electric Motor Driven
Gasoline Engine Driven
Diesel Engine Driven
Segmentation by application
Residential
Commercial
This report also splits the market by region:
Americas
United States
Canada
Mexico
Brazil
APAC
China
Japan
Korea

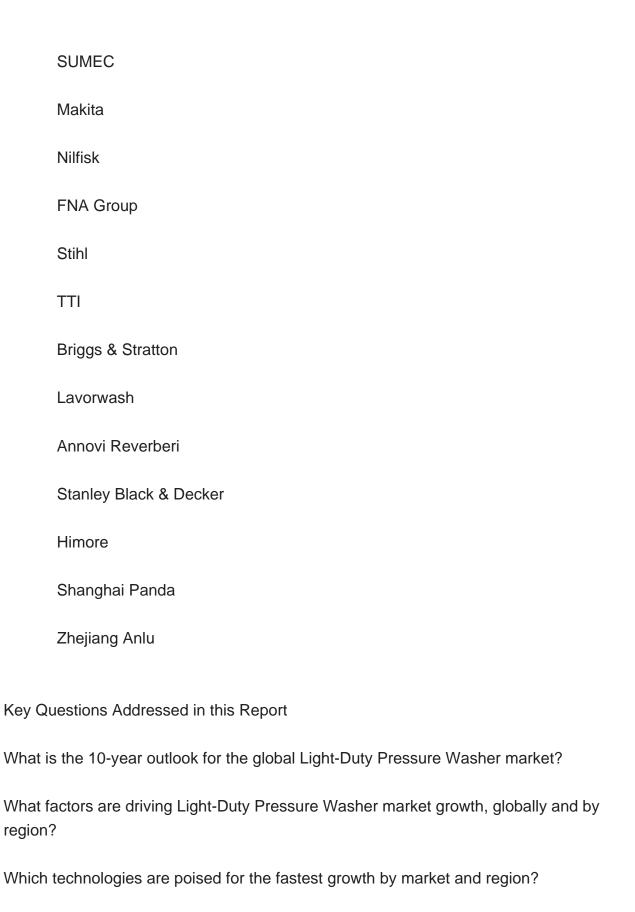
Southeast Asia





Karcher





How do Light-Duty Pressure Washer market opportunities vary by end market size?



How does Light-Duty Pressure Washer break out type, application?



# **List Of Tables**

#### LIST OF TABLES

- Table 1. Light-Duty Pressure Washer Annual Sales CAGR by Geographic Region (2018, 2022 & 2029) & (\$ millions)
- Table 2. Light-Duty Pressure Washer Annual Sales CAGR by Country/Region (2018, 2022 & 2029) & (\$ millions)
- Table 3. Major Players of Electric Motor Driven
- Table 4. Major Players of Gasoline Engine Driven
- Table 5. Major Players of Diesel Engine Driven
- Table 6. Global Light-Duty Pressure Washer Sales by Type (2018-2023) & (K Units)
- Table 7. Global Light-Duty Pressure Washer Sales Market Share by Type (2018-2023)
- Table 8. Global Light-Duty Pressure Washer Revenue by Type (2018-2023) & (\$ million)
- Table 9. Global Light-Duty Pressure Washer Revenue Market Share by Type (2018-2023)
- Table 10. Global Light-Duty Pressure Washer Sale Price by Type (2018-2023) & (US\$/Unit)
- Table 11. Global Light-Duty Pressure Washer Sales by Application (2018-2023) & (K Units)
- Table 12. Global Light-Duty Pressure Washer Sales Market Share by Application (2018-2023)
- Table 13. Global Light-Duty Pressure Washer Revenue by Application (2018-2023)
- Table 14. Global Light-Duty Pressure Washer Revenue Market Share by Application (2018-2023)
- Table 15. Global Light-Duty Pressure Washer Sale Price by Application (2018-2023) & (US\$/Unit)
- Table 16. Global Light-Duty Pressure Washer Sales by Company (2018-2023) & (K Units)
- Table 17. Global Light-Duty Pressure Washer Sales Market Share by Company (2018-2023)
- Table 18. Global Light-Duty Pressure Washer Revenue by Company (2018-2023) (\$ Millions)
- Table 19. Global Light-Duty Pressure Washer Revenue Market Share by Company (2018-2023)
- Table 20. Global Light-Duty Pressure Washer Sale Price by Company (2018-2023) & (US\$/Unit)
- Table 21. Key Manufacturers Light-Duty Pressure Washer Producing Area Distribution



- and Sales Area
- Table 22. Players Light-Duty Pressure Washer Products Offered
- Table 23. Light-Duty Pressure Washer Concentration Ratio (CR3, CR5 and CR10) & (2018-2023)
- Table 24. New Products and Potential Entrants
- Table 25. Mergers & Acquisitions, Expansion
- Table 26. Global Light-Duty Pressure Washer Sales by Geographic Region (2018-2023) & (K Units)
- Table 27. Global Light-Duty Pressure Washer Sales Market Share Geographic Region (2018-2023)
- Table 28. Global Light-Duty Pressure Washer Revenue by Geographic Region (2018-2023) & (\$ millions)
- Table 29. Global Light-Duty Pressure Washer Revenue Market Share by Geographic Region (2018-2023)
- Table 30. Global Light-Duty Pressure Washer Sales by Country/Region (2018-2023) & (K Units)
- Table 31. Global Light-Duty Pressure Washer Sales Market Share by Country/Region (2018-2023)
- Table 32. Global Light-Duty Pressure Washer Revenue by Country/Region (2018-2023) & (\$ millions)
- Table 33. Global Light-Duty Pressure Washer Revenue Market Share by Country/Region (2018-2023)
- Table 34. Americas Light-Duty Pressure Washer Sales by Country (2018-2023) & (K Units)
- Table 35. Americas Light-Duty Pressure Washer Sales Market Share by Country (2018-2023)
- Table 36. Americas Light-Duty Pressure Washer Revenue by Country (2018-2023) & (\$ Millions)
- Table 37. Americas Light-Duty Pressure Washer Revenue Market Share by Country (2018-2023)
- Table 38. Americas Light-Duty Pressure Washer Sales by Type (2018-2023) & (K Units)
- Table 39. Americas Light-Duty Pressure Washer Sales by Application (2018-2023) & (K Units)
- Table 40. APAC Light-Duty Pressure Washer Sales by Region (2018-2023) & (K Units)
- Table 41. APAC Light-Duty Pressure Washer Sales Market Share by Region (2018-2023)
- Table 42. APAC Light-Duty Pressure Washer Revenue by Region (2018-2023) & (\$ Millions)
- Table 43. APAC Light-Duty Pressure Washer Revenue Market Share by Region



(2018-2023)

Table 44. APAC Light-Duty Pressure Washer Sales by Type (2018-2023) & (K Units)

Table 45. APAC Light-Duty Pressure Washer Sales by Application (2018-2023) & (K Units)

Table 46. Europe Light-Duty Pressure Washer Sales by Country (2018-2023) & (K Units)

Table 47. Europe Light-Duty Pressure Washer Sales Market Share by Country (2018-2023)

Table 48. Europe Light-Duty Pressure Washer Revenue by Country (2018-2023) & (\$ Millions)

Table 49. Europe Light-Duty Pressure Washer Revenue Market Share by Country (2018-2023)

Table 50. Europe Light-Duty Pressure Washer Sales by Type (2018-2023) & (K Units)

Table 51. Europe Light-Duty Pressure Washer Sales by Application (2018-2023) & (K Units)

Table 52. Middle East & Africa Light-Duty Pressure Washer Sales by Country (2018-2023) & (K Units)

Table 53. Middle East & Africa Light-Duty Pressure Washer Sales Market Share by Country (2018-2023)

Table 54. Middle East & Africa Light-Duty Pressure Washer Revenue by Country (2018-2023) & (\$ Millions)

Table 55. Middle East & Africa Light-Duty Pressure Washer Revenue Market Share by Country (2018-2023)

Table 56. Middle East & Africa Light-Duty Pressure Washer Sales by Type (2018-2023) & (K Units)

Table 57. Middle East & Africa Light-Duty Pressure Washer Sales by Application (2018-2023) & (K Units)

Table 58. Key Market Drivers & Growth Opportunities of Light-Duty Pressure Washer

Table 59. Key Market Challenges & Risks of Light-Duty Pressure Washer

Table 60. Key Industry Trends of Light-Duty Pressure Washer

Table 61. Light-Duty Pressure Washer Raw Material

Table 62. Key Suppliers of Raw Materials

Table 63. Light-Duty Pressure Washer Distributors List

Table 64. Light-Duty Pressure Washer Customer List

Table 65. Global Light-Duty Pressure Washer Sales Forecast by Region (2024-2029) & (K Units)

Table 66. Global Light-Duty Pressure Washer Revenue Forecast by Region (2024-2029) & (\$ millions)

Table 67. Americas Light-Duty Pressure Washer Sales Forecast by Country



(2024-2029) & (K Units)

Table 68. Americas Light-Duty Pressure Washer Revenue Forecast by Country (2024-2029) & (\$ millions)

Table 69. APAC Light-Duty Pressure Washer Sales Forecast by Region (2024-2029) & (K Units)

Table 70. APAC Light-Duty Pressure Washer Revenue Forecast by Region (2024-2029) & (\$ millions)

Table 71. Europe Light-Duty Pressure Washer Sales Forecast by Country (2024-2029) & (K Units)

Table 72. Europe Light-Duty Pressure Washer Revenue Forecast by Country (2024-2029) & (\$ millions)

Table 73. Middle East & Africa Light-Duty Pressure Washer Sales Forecast by Country (2024-2029) & (K Units)

Table 74. Middle East & Africa Light-Duty Pressure Washer Revenue Forecast by Country (2024-2029) & (\$ millions)

Table 75. Global Light-Duty Pressure Washer Sales Forecast by Type (2024-2029) & (K Units)

Table 76. Global Light-Duty Pressure Washer Revenue Forecast by Type (2024-2029) & (\$ Millions)

Table 77. Global Light-Duty Pressure Washer Sales Forecast by Application (2024-2029) & (K Units)

Table 78. Global Light-Duty Pressure Washer Revenue Forecast by Application (2024-2029) & (\$ Millions)

Table 79. Robert Bosch Basic Information, Light-Duty Pressure Washer Manufacturing Base, Sales Area and Its Competitors

Table 80. Robert Bosch Light-Duty Pressure Washer Product Portfolios and Specifications

Table 81. Robert Bosch Light-Duty Pressure Washer Sales (K Units), Revenue (\$ Million), Price (US\$/Unit) and Gross Margin (2018-2023)

Table 82. Robert Bosch Main Business

Table 83. Robert Bosch Latest Developments

Table 84. Generac Basic Information, Light-Duty Pressure Washer Manufacturing Base, Sales Area and Its Competitors

Table 85. Generac Light-Duty Pressure Washer Product Portfolios and Specifications

Table 86. Generac Light-Duty Pressure Washer Sales (K Units), Revenue (\$ Million),

Price (US\$/Unit) and Gross Margin (2018-2023)

Table 87. Generac Main Business

Table 88. Generac Latest Developments

Table 89. Karcher Basic Information, Light-Duty Pressure Washer Manufacturing Base,



Sales Area and Its Competitors

Table 90. Karcher Light-Duty Pressure Washer Product Portfolios and Specifications

Table 91. Karcher Light-Duty Pressure Washer Sales (K Units), Revenue (\$ Million),

Price (US\$/Unit) and Gross Margin (2018-2023)

Table 92. Karcher Main Business

Table 93. Karcher Latest Developments

Table 94. SUMEC Basic Information, Light-Duty Pressure Washer Manufacturing Base,

Sales Area and Its Competitors

Table 95. SUMEC Light-Duty Pressure Washer Product Portfolios and Specifications

Table 96. SUMEC Light-Duty Pressure Washer Sales (K Units), Revenue (\$ Million),

Price (US\$/Unit) and Gross Margin (2018-2023)

Table 97. SUMEC Main Business

Table 98. SUMEC Latest Developments

Table 99. Makita Basic Information, Light-Duty Pressure Washer Manufacturing Base,

Sales Area and Its Competitors

Table 100. Makita Light-Duty Pressure Washer Product Portfolios and Specifications

Table 101. Makita Light-Duty Pressure Washer Sales (K Units), Revenue (\$ Million),

Price (US\$/Unit) and Gross Margin (2018-2023)

Table 102. Makita Main Business

Table 103. Makita Latest Developments

Table 104. Nilfisk Basic Information, Light-Duty Pressure Washer Manufacturing Base,

Sales Area and Its Competitors

Table 105. Nilfisk Light-Duty Pressure Washer Product Portfolios and Specifications

Table 106. Nilfisk Light-Duty Pressure Washer Sales (K Units), Revenue (\$ Million),

Price (US\$/Unit) and Gross Margin (2018-2023)

Table 107. Nilfisk Main Business

Table 108. Nilfisk Latest Developments

Table 109. FNA Group Basic Information, Light-Duty Pressure Washer Manufacturing

Base, Sales Area and Its Competitors

Table 110. FNA Group Light-Duty Pressure Washer Product Portfolios and

**Specifications** 

Table 111. FNA Group Light-Duty Pressure Washer Sales (K Units), Revenue (\$

Million), Price (US\$/Unit) and Gross Margin (2018-2023)

Table 112. FNA Group Main Business

Table 113. FNA Group Latest Developments

Table 114. Stihl Basic Information, Light-Duty Pressure Washer Manufacturing Base,

Sales Area and Its Competitors

Table 115. Stihl Light-Duty Pressure Washer Product Portfolios and Specifications

Table 116. Stihl Light-Duty Pressure Washer Sales (K Units), Revenue (\$ Million), Price



(US\$/Unit) and Gross Margin (2018-2023)

Table 117. Stihl Main Business

Table 118. Stihl Latest Developments

Table 119. TTI Basic Information, Light-Duty Pressure Washer Manufacturing Base,

Sales Area and Its Competitors

Table 120. TTI Light-Duty Pressure Washer Product Portfolios and Specifications

Table 121. TTI Light-Duty Pressure Washer Sales (K Units), Revenue (\$ Million), Price

(US\$/Unit) and Gross Margin (2018-2023)

Table 122. TTI Main Business

Table 123. TTI Latest Developments

Table 124. Briggs & Stratton Basic Information, Light-Duty Pressure Washer

Manufacturing Base, Sales Area and Its Competitors

Table 125. Briggs & Stratton Light-Duty Pressure Washer Product Portfolios and Specifications

Table 126. Briggs & Stratton Light-Duty Pressure Washer Sales (K Units), Revenue (\$

Million), Price (US\$/Unit) and Gross Margin (2018-2023)

Table 127. Briggs & Stratton Main Business

Table 128. Briggs & Stratton Latest Developments

Table 129. Lavorwash Basic Information, Light-Duty Pressure Washer Manufacturing

Base, Sales Area and Its Competitors

Table 130. Lavorwash Light-Duty Pressure Washer Product Portfolios and

Specifications

Table 131. Lavorwash Light-Duty Pressure Washer Sales (K Units), Revenue (\$

Million), Price (US\$/Unit) and Gross Margin (2018-2023)

Table 132. Lavorwash Main Business

Table 133. Lavorwash Latest Developments

Table 134. Annovi Reverberi Basic Information, Light-Duty Pressure Washer

Manufacturing Base, Sales Area and Its Competitors

Table 135. Annovi Reverberi Light-Duty Pressure Washer Product Portfolios and

Specifications

Table 136. Annovi Reverberi Light-Duty Pressure Washer Sales (K Units), Revenue (\$

Million), Price (US\$/Unit) and Gross Margin (2018-2023)

Table 137. Annovi Reverberi Main Business

Table 138. Annovi Reverberi Latest Developments

Table 139. Stanley Black & Decker Basic Information, Light-Duty Pressure Washer

Manufacturing Base, Sales Area and Its Competitors

Table 140. Stanley Black & Decker Light-Duty Pressure Washer Product Portfolios and

**Specifications** 

Table 141. Stanley Black & Decker Light-Duty Pressure Washer Sales (K Units),



Revenue (\$ Million), Price (US\$/Unit) and Gross Margin (2018-2023)

Table 142. Stanley Black & Decker Main Business

Table 143. Stanley Black & Decker Latest Developments

Table 144. Himore Basic Information, Light-Duty Pressure Washer Manufacturing Base,

Sales Area and Its Competitors

Table 145. Himore Light-Duty Pressure Washer Product Portfolios and Specifications

Table 146. Himore Light-Duty Pressure Washer Sales (K Units), Revenue (\$ Million),

Price (US\$/Unit) and Gross Margin (2018-2023)

Table 147. Himore Main Business

Table 148. Himore Latest Developments

Table 149. Shanghai Panda Basic Information, Light-Duty Pressure Washer

Manufacturing Base, Sales Area and Its Competitors

Table 150. Shanghai Panda Light-Duty Pressure Washer Product Portfolios and Specifications

Table 151. Shanghai Panda Light-Duty Pressure Washer Sales (K Units), Revenue (\$

Million), Price (US\$/Unit) and Gross Margin (2018-2023)

Table 152. Shanghai Panda Main Business

Table 153. Shanghai Panda Latest Developments

Table 154. Zhejiang Anlu Basic Information, Light-Duty Pressure Washer Manufacturing

Base, Sales Area and Its Competitors

Table 155. Zhejiang Anlu Light-Duty Pressure Washer Product Portfolios and

Specifications

Table 156. Zhejiang Anlu Light-Duty Pressure Washer Sales (K Units), Revenue (\$

Million), Price (US\$/Unit) and Gross Margin (2018-2023)

Table 157. Zhejiang Anlu Main Business

Table 158. Zhejiang Anlu Latest Developments



# **List Of Figures**

#### **LIST OF FIGURES**

- Figure 1. Picture of Light-Duty Pressure Washer
- Figure 2. Light-Duty Pressure Washer Report Years Considered
- Figure 3. Research Objectives
- Figure 4. Research Methodology
- Figure 5. Research Process and Data Source
- Figure 6. Global Light-Duty Pressure Washer Sales Growth Rate 2018-2029 (K Units)
- Figure 7. Global Light-Duty Pressure Washer Revenue Growth Rate 2018-2029 (\$ Millions)
- Figure 8. Light-Duty Pressure Washer Sales by Region (2018, 2022 & 2029) & (\$ Millions)
- Figure 9. Product Picture of Electric Motor Driven
- Figure 10. Product Picture of Gasoline Engine Driven
- Figure 11. Product Picture of Diesel Engine Driven
- Figure 12. Global Light-Duty Pressure Washer Sales Market Share by Type in 2022
- Figure 13. Global Light-Duty Pressure Washer Revenue Market Share by Type (2018-2023)
- Figure 14. Light-Duty Pressure Washer Consumed in Residential
- Figure 15. Global Light-Duty Pressure Washer Market: Residential (2018-2023) & (K Units)
- Figure 16. Light-Duty Pressure Washer Consumed in Commercial
- Figure 17. Global Light-Duty Pressure Washer Market: Commercial (2018-2023) & (K Units)
- Figure 18. Global Light-Duty Pressure Washer Sales Market Share by Application (2022)
- Figure 19. Global Light-Duty Pressure Washer Revenue Market Share by Application in 2022
- Figure 20. Light-Duty Pressure Washer Sales Market by Company in 2022 (K Units)
- Figure 21. Global Light-Duty Pressure Washer Sales Market Share by Company in 2022
- Figure 22. Light-Duty Pressure Washer Revenue Market by Company in 2022 (\$ Million)
- Figure 23. Global Light-Duty Pressure Washer Revenue Market Share by Company in 2022
- Figure 24. Global Light-Duty Pressure Washer Sales Market Share by Geographic Region (2018-2023)



- Figure 25. Global Light-Duty Pressure Washer Revenue Market Share by Geographic Region in 2022
- Figure 26. Americas Light-Duty Pressure Washer Sales 2018-2023 (K Units)
- Figure 27. Americas Light-Duty Pressure Washer Revenue 2018-2023 (\$ Millions)
- Figure 28. APAC Light-Duty Pressure Washer Sales 2018-2023 (K Units)
- Figure 29. APAC Light-Duty Pressure Washer Revenue 2018-2023 (\$ Millions)
- Figure 30. Europe Light-Duty Pressure Washer Sales 2018-2023 (K Units)
- Figure 31. Europe Light-Duty Pressure Washer Revenue 2018-2023 (\$ Millions)
- Figure 32. Middle East & Africa Light-Duty Pressure Washer Sales 2018-2023 (K Units)
- Figure 33. Middle East & Africa Light-Duty Pressure Washer Revenue 2018-2023 (\$ Millions)
- Figure 34. Americas Light-Duty Pressure Washer Sales Market Share by Country in 2022
- Figure 35. Americas Light-Duty Pressure Washer Revenue Market Share by Country in 2022
- Figure 36. Americas Light-Duty Pressure Washer Sales Market Share by Type (2018-2023)
- Figure 37. Americas Light-Duty Pressure Washer Sales Market Share by Application (2018-2023)
- Figure 38. United States Light-Duty Pressure Washer Revenue Growth 2018-2023 (\$ Millions)
- Figure 39. Canada Light-Duty Pressure Washer Revenue Growth 2018-2023 (\$ Millions)
- Figure 40. Mexico Light-Duty Pressure Washer Revenue Growth 2018-2023 (\$ Millions)
- Figure 41. Brazil Light-Duty Pressure Washer Revenue Growth 2018-2023 (\$ Millions)
- Figure 42. APAC Light-Duty Pressure Washer Sales Market Share by Region in 2022
- Figure 43. APAC Light-Duty Pressure Washer Revenue Market Share by Regions in 2022
- Figure 44. APAC Light-Duty Pressure Washer Sales Market Share by Type (2018-2023)
- Figure 45. APAC Light-Duty Pressure Washer Sales Market Share by Application (2018-2023)
- Figure 46. China Light-Duty Pressure Washer Revenue Growth 2018-2023 (\$ Millions)
- Figure 47. Japan Light-Duty Pressure Washer Revenue Growth 2018-2023 (\$ Millions)
- Figure 48. South Korea Light-Duty Pressure Washer Revenue Growth 2018-2023 (\$ Millions)
- Figure 49. Southeast Asia Light-Duty Pressure Washer Revenue Growth 2018-2023 (\$ Millions)
- Figure 50. India Light-Duty Pressure Washer Revenue Growth 2018-2023 (\$ Millions)
- Figure 51. Australia Light-Duty Pressure Washer Revenue Growth 2018-2023 (\$



# Millions)

- Figure 52. China Taiwan Light-Duty Pressure Washer Revenue Growth 2018-2023 (\$ Millions)
- Figure 53. Europe Light-Duty Pressure Washer Sales Market Share by Country in 2022
- Figure 54. Europe Light-Duty Pressure Washer Revenue Market Share by Country in 2022
- Figure 55. Europe Light-Duty Pressure Washer Sales Market Share by Type (2018-2023)
- Figure 56. Europe Light-Duty Pressure Washer Sales Market Share by Application (2018-2023)
- Figure 57. Germany Light-Duty Pressure Washer Revenue Growth 2018-2023 (\$ Millions)
- Figure 58. France Light-Duty Pressure Washer Revenue Growth 2018-2023 (\$ Millions)
- Figure 59. UK Light-Duty Pressure Washer Revenue Growth 2018-2023 (\$ Millions)
- Figure 60. Italy Light-Duty Pressure Washer Revenue Growth 2018-2023 (\$ Millions)
- Figure 61. Russia Light-Duty Pressure Washer Revenue Growth 2018-2023 (\$ Millions)
- Figure 62. Middle East & Africa Light-Duty Pressure Washer Sales Market Share by Country in 2022
- Figure 63. Middle East & Africa Light-Duty Pressure Washer Revenue Market Share by Country in 2022
- Figure 64. Middle East & Africa Light-Duty Pressure Washer Sales Market Share by Type (2018-2023)
- Figure 65. Middle East & Africa Light-Duty Pressure Washer Sales Market Share by Application (2018-2023)
- Figure 66. Egypt Light-Duty Pressure Washer Revenue Growth 2018-2023 (\$ Millions)
- Figure 67. South Africa Light-Duty Pressure Washer Revenue Growth 2018-2023 (\$ Millions)
- Figure 68. Israel Light-Duty Pressure Washer Revenue Growth 2018-2023 (\$ Millions)
- Figure 69. Turkey Light-Duty Pressure Washer Revenue Growth 2018-2023 (\$ Millions)
- Figure 70. GCC Country Light-Duty Pressure Washer Revenue Growth 2018-2023 (\$ Millions)
- Figure 71. Manufacturing Cost Structure Analysis of Light-Duty Pressure Washer in 2022
- Figure 72. Manufacturing Process Analysis of Light-Duty Pressure Washer
- Figure 73. Industry Chain Structure of Light-Duty Pressure Washer
- Figure 74. Channels of Distribution
- Figure 75. Global Light-Duty Pressure Washer Sales Market Forecast by Region (2024-2029)
- Figure 76. Global Light-Duty Pressure Washer Revenue Market Share Forecast by



Region (2024-2029)

Figure 77. Global Light-Duty Pressure Washer Sales Market Share Forecast by Type (2024-2029)

Figure 78. Global Light-Duty Pressure Washer Revenue Market Share Forecast by Type (2024-2029)

Figure 79. Global Light-Duty Pressure Washer Sales Market Share Forecast by Application (2024-2029)

Figure 80. Global Light-Duty Pressure Washer Revenue Market Share Forecast by Application (2024-2029)



## I would like to order

Product name: Global Light-Duty Pressure Washer Market Growth 2023-2029

Product link: <a href="https://marketpublishers.com/r/G6714B37EE05EN.html">https://marketpublishers.com/r/G6714B37EE05EN.html</a>

Price: US\$ 3,660.00 (Single User License / Electronic Delivery)

If you want to order Corporate License or Hard Copy, please, contact our Customer

Service:

info@marketpublishers.com

# **Payment**

To pay by Credit Card (Visa, MasterCard, American Express, PayPal), please, click button on product page <a href="https://marketpublishers.com/r/G6714B37EE05EN.html">https://marketpublishers.com/r/G6714B37EE05EN.html</a>

To pay by Wire Transfer, please, fill in your contact details in the form below:

First name:		
Last name:		
Email:		
Company:		
Address:		
City:		
Zip code:		
Country:		
Tel:		
Fax:		
Your message:		
	**All fields are required	
	Custumer signature	

Please, note that by ordering from marketpublishers.com you are agreeing to our Terms & Conditions at <a href="https://marketpublishers.com/docs/terms.html">https://marketpublishers.com/docs/terms.html</a>

To place an order via fax simply print this form, fill in the information below and fax the completed form to +44 20 7900 3970