

Global Lifting Platform for Unloading Market Growth 2024-2030

https://marketpublishers.com/r/GD417D520B26EN.html

Date: June 2024

Pages: 115

Price: US\$ 3,660.00 (Single User License)

ID: GD417D520B26EN

Abstracts

The report requires updating with new data and is sent in 48 hours after order is placed.

According to our LPI (LP Information) latest study, the global Lifting Platform for Unloading market size was valued at US\$ million in 2023. With growing demand in downstream market, the Lifting Platform for Unloading is forecast to a readjusted size of US\$ million by 2030 with a CAGR of % during review period.

The research report highlights the growth potential of the global Lifting Platform for Unloading market. Lifting Platform for Unloading are expected to show stable growth in the future market. However, product differentiation, reducing costs, and supply chain optimization remain crucial for the widespread adoption of Lifting Platform for Unloading. Market players need to invest in research and development, forge strategic partnerships, and align their offerings with evolving consumer preferences to capitalize on the immense opportunities presented by the Lifting Platform for Unloading market.

Lifting Platform designed for unloading things.

Key Features:

The report on Lifting Platform for Unloading market reflects various aspects and provide valuable insights into the industry.

Market Size and Growth: The research report provide an overview of the current size and growth of the Lifting Platform for Unloading market. It may include historical data, market segmentation by Type (e.g., Stationary Loading Dock Lifts, Mobile Loading Dock Lifts), and regional breakdowns.



Market Drivers and Challenges: The report can identify and analyse the factors driving the growth of the Lifting Platform for Unloading market, such as government regulations, environmental concerns, technological advancements, and changing consumer preferences. It can also highlight the challenges faced by the industry, including infrastructure limitations, range anxiety, and high upfront costs.

Competitive Landscape: The research report provides analysis of the competitive landscape within the Lifting Platform for Unloading market. It includes profiles of key players, their market share, strategies, and product offerings. The report can also highlight emerging players and their potential impact on the market.

Technological Developments: The research report can delve into the latest technological developments in the Lifting Platform for Unloading industry. This include advancements in Lifting Platform for Unloading technology, Lifting Platform for Unloading new entrants, Lifting Platform for Unloading new investment, and other innovations that are shaping the future of Lifting Platform for Unloading.

Downstream Procumbent Preference: The report can shed light on customer procumbent behaviour and adoption trends in the Lifting Platform for Unloading market. It includes factors influencing customer ' purchasing decisions, preferences for Lifting Platform for Unloading product.

Government Policies and Incentives: The research report analyse the impact of government policies and incentives on the Lifting Platform for Unloading market. This may include an assessment of regulatory frameworks, subsidies, tax incentives, and other measures aimed at promoting Lifting Platform for Unloading market. The report also evaluates the effectiveness of these policies in driving market growth.

Environmental Impact and Sustainability: The research report assess the environmental impact and sustainability aspects of the Lifting Platform for Unloading market.

Market Forecasts and Future Outlook: Based on the analysis conducted, the research report provide market forecasts and outlook for the Lifting Platform for Unloading industry. This includes projections of market size, growth rates, regional trends, and predictions on technological advancements and policy developments.

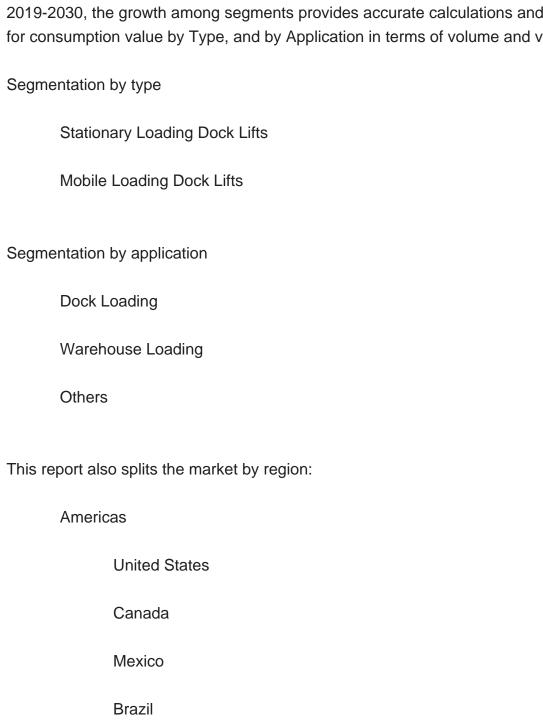
Recommendations and Opportunities: The report conclude with recommendations for industry stakeholders, policymakers, and investors. It highlights potential opportunities



for market players to capitalize on emerging trends, overcome challenges, and contribute to the growth and development of the Lifting Platform for Unloading market.

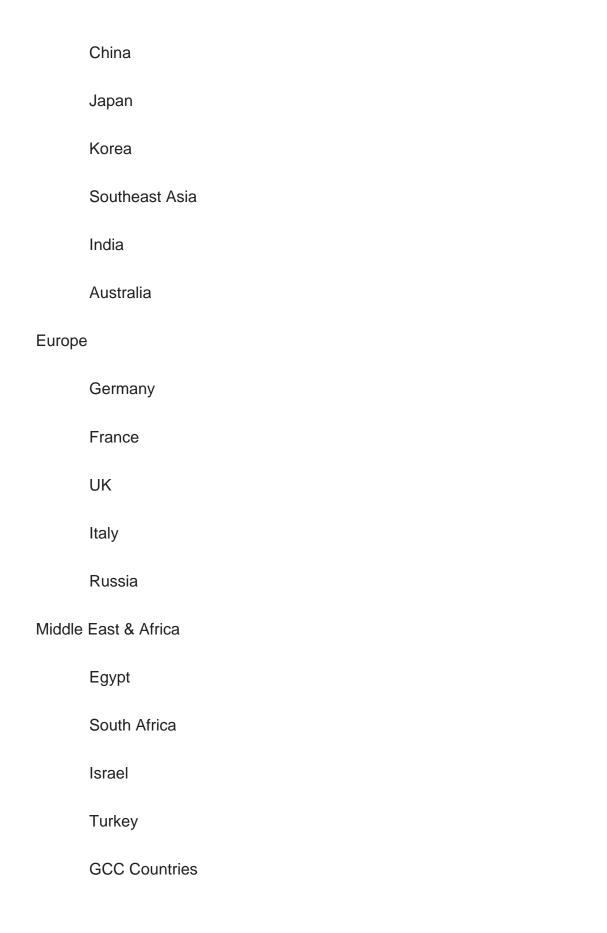
Market Segmentation:

Lifting Platform for Unloading market is split by Type and by Application. For the period 2019-2030, the growth among segments provides accurate calculations and forecasts for consumption value by Type, and by Application in terms of volume and value.



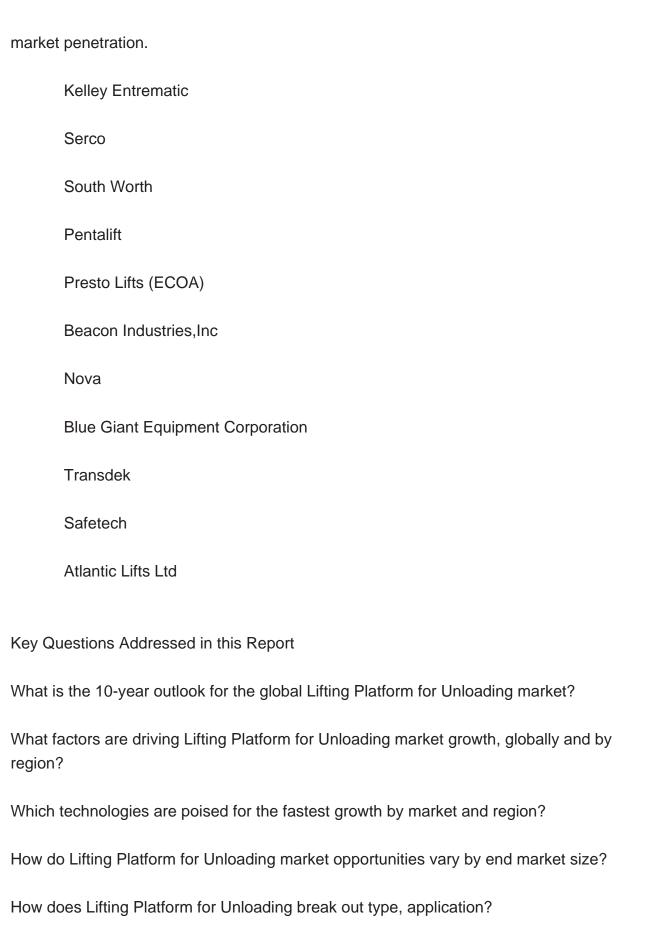
APAC





The below companies that are profiled have been selected based on inputs gathered from primary experts and analyzing the company's coverage, product portfolio, its







Contents

1 SCOPE OF THE REPORT

- 1.1 Market Introduction
- 1.2 Years Considered
- 1.3 Research Objectives
- 1.4 Market Research Methodology
- 1.5 Research Process and Data Source
- 1.6 Economic Indicators
- 1.7 Currency Considered
- 1.8 Market Estimation Caveats

2 EXECUTIVE SUMMARY

- 2.1 World Market Overview
 - 2.1.1 Global Lifting Platform for Unloading Annual Sales 2019-2030
- 2.1.2 World Current & Future Analysis for Lifting Platform for Unloading by Geographic Region, 2019, 2023 & 2030
- 2.1.3 World Current & Future Analysis for Lifting Platform for Unloading by Country/Region, 2019, 2023 & 2030
- 2.2 Lifting Platform for Unloading Segment by Type
 - 2.2.1 Stationary Loading Dock Lifts
 - 2.2.2 Mobile Loading Dock Lifts
- 2.3 Lifting Platform for Unloading Sales by Type
 - 2.3.1 Global Lifting Platform for Unloading Sales Market Share by Type (2019-2024)
- 2.3.2 Global Lifting Platform for Unloading Revenue and Market Share by Type (2019-2024)
 - 2.3.3 Global Lifting Platform for Unloading Sale Price by Type (2019-2024)
- 2.4 Lifting Platform for Unloading Segment by Application
 - 2.4.1 Dock Loading
 - 2.4.2 Warehouse Loading
 - 2.4.3 Others
- 2.5 Lifting Platform for Unloading Sales by Application
- 2.5.1 Global Lifting Platform for Unloading Sale Market Share by Application (2019-2024)
- 2.5.2 Global Lifting Platform for Unloading Revenue and Market Share by Application (2019-2024)
- 2.5.3 Global Lifting Platform for Unloading Sale Price by Application (2019-2024)



3 GLOBAL LIFTING PLATFORM FOR UNLOADING BY COMPANY

- 3.1 Global Lifting Platform for Unloading Breakdown Data by Company
 - 3.1.1 Global Lifting Platform for Unloading Annual Sales by Company (2019-2024)
- 3.1.2 Global Lifting Platform for Unloading Sales Market Share by Company (2019-2024)
- 3.2 Global Lifting Platform for Unloading Annual Revenue by Company (2019-2024)
 - 3.2.1 Global Lifting Platform for Unloading Revenue by Company (2019-2024)
- 3.2.2 Global Lifting Platform for Unloading Revenue Market Share by Company (2019-2024)
- 3.3 Global Lifting Platform for Unloading Sale Price by Company
- 3.4 Key Manufacturers Lifting Platform for Unloading Producing Area Distribution, Sales Area, Product Type
 - 3.4.1 Key Manufacturers Lifting Platform for Unloading Product Location Distribution
 - 3.4.2 Players Lifting Platform for Unloading Products Offered
- 3.5 Market Concentration Rate Analysis
 - 3.5.1 Competition Landscape Analysis
 - 3.5.2 Concentration Ratio (CR3, CR5 and CR10) & (2019-2024)
- 3.6 New Products and Potential Entrants
- 3.7 Mergers & Acquisitions, Expansion

4 WORLD HISTORIC REVIEW FOR LIFTING PLATFORM FOR UNLOADING BY GEOGRAPHIC REGION

- 4.1 World Historic Lifting Platform for Unloading Market Size by Geographic Region (2019-2024)
- 4.1.1 Global Lifting Platform for Unloading Annual Sales by Geographic Region (2019-2024)
- 4.1.2 Global Lifting Platform for Unloading Annual Revenue by Geographic Region (2019-2024)
- 4.2 World Historic Lifting Platform for Unloading Market Size by Country/Region (2019-2024)
- 4.2.1 Global Lifting Platform for Unloading Annual Sales by Country/Region (2019-2024)
- 4.2.2 Global Lifting Platform for Unloading Annual Revenue by Country/Region (2019-2024)
- 4.3 Americas Lifting Platform for Unloading Sales Growth
- 4.4 APAC Lifting Platform for Unloading Sales Growth



- 4.5 Europe Lifting Platform for Unloading Sales Growth
- 4.6 Middle East & Africa Lifting Platform for Unloading Sales Growth

5 AMERICAS

- 5.1 Americas Lifting Platform for Unloading Sales by Country
 - 5.1.1 Americas Lifting Platform for Unloading Sales by Country (2019-2024)
- 5.1.2 Americas Lifting Platform for Unloading Revenue by Country (2019-2024)
- 5.2 Americas Lifting Platform for Unloading Sales by Type
- 5.3 Americas Lifting Platform for Unloading Sales by Application
- 5.4 United States
- 5.5 Canada
- 5.6 Mexico
- 5.7 Brazil

6 APAC

- 6.1 APAC Lifting Platform for Unloading Sales by Region
 - 6.1.1 APAC Lifting Platform for Unloading Sales by Region (2019-2024)
 - 6.1.2 APAC Lifting Platform for Unloading Revenue by Region (2019-2024)
- 6.2 APAC Lifting Platform for Unloading Sales by Type
- 6.3 APAC Lifting Platform for Unloading Sales by Application
- 6.4 China
- 6.5 Japan
- 6.6 South Korea
- 6.7 Southeast Asia
- 6.8 India
- 6.9 Australia
- 6.10 China Taiwan

7 EUROPE

- 7.1 Europe Lifting Platform for Unloading by Country
 - 7.1.1 Europe Lifting Platform for Unloading Sales by Country (2019-2024)
 - 7.1.2 Europe Lifting Platform for Unloading Revenue by Country (2019-2024)
- 7.2 Europe Lifting Platform for Unloading Sales by Type
- 7.3 Europe Lifting Platform for Unloading Sales by Application
- 7.4 Germany
- 7.5 France



- 7.6 UK
- 7.7 Italy
- 7.8 Russia

8 MIDDLE EAST & AFRICA

- 8.1 Middle East & Africa Lifting Platform for Unloading by Country
 - 8.1.1 Middle East & Africa Lifting Platform for Unloading Sales by Country (2019-2024)
- 8.1.2 Middle East & Africa Lifting Platform for Unloading Revenue by Country (2019-2024)
- 8.2 Middle East & Africa Lifting Platform for Unloading Sales by Type
- 8.3 Middle East & Africa Lifting Platform for Unloading Sales by Application
- 8.4 Egypt
- 8.5 South Africa
- 8.6 Israel
- 8.7 Turkey
- 8.8 GCC Countries

9 MARKET DRIVERS, CHALLENGES AND TRENDS

- 9.1 Market Drivers & Growth Opportunities
- 9.2 Market Challenges & Risks
- 9.3 Industry Trends

10 MANUFACTURING COST STRUCTURE ANALYSIS

- 10.1 Raw Material and Suppliers
- 10.2 Manufacturing Cost Structure Analysis of Lifting Platform for Unloading
- 10.3 Manufacturing Process Analysis of Lifting Platform for Unloading
- 10.4 Industry Chain Structure of Lifting Platform for Unloading

11 MARKETING, DISTRIBUTORS AND CUSTOMER

- 11.1 Sales Channel
 - 11.1.1 Direct Channels
 - 11.1.2 Indirect Channels
- 11.2 Lifting Platform for Unloading Distributors
- 11.3 Lifting Platform for Unloading Customer



12 WORLD FORECAST REVIEW FOR LIFTING PLATFORM FOR UNLOADING BY GEOGRAPHIC REGION

- 12.1 Global Lifting Platform for Unloading Market Size Forecast by Region
 - 12.1.1 Global Lifting Platform for Unloading Forecast by Region (2025-2030)
- 12.1.2 Global Lifting Platform for Unloading Annual Revenue Forecast by Region (2025-2030)
- 12.2 Americas Forecast by Country
- 12.3 APAC Forecast by Region
- 12.4 Europe Forecast by Country
- 12.5 Middle East & Africa Forecast by Country
- 12.6 Global Lifting Platform for Unloading Forecast by Type
- 12.7 Global Lifting Platform for Unloading Forecast by Application

13 KEY PLAYERS ANALYSIS

- 13.1 Kelley Entrematic
 - 13.1.1 Kelley Entrematic Company Information
- 13.1.2 Kelley Entrematic Lifting Platform for Unloading Product Portfolios and Specifications
- 13.1.3 Kelley Entrematic Lifting Platform for Unloading Sales, Revenue, Price and Gross Margin (2019-2024)
 - 13.1.4 Kelley Entrematic Main Business Overview
 - 13.1.5 Kelley Entrematic Latest Developments
- 13.2 Serco
 - 13.2.1 Serco Company Information
 - 13.2.2 Serco Lifting Platform for Unloading Product Portfolios and Specifications
- 13.2.3 Serco Lifting Platform for Unloading Sales, Revenue, Price and Gross Margin (2019-2024)
 - 13.2.4 Serco Main Business Overview
 - 13.2.5 Serco Latest Developments
- 13.3 South Worth
 - 13.3.1 South Worth Company Information
 - 13.3.2 South Worth Lifting Platform for Unloading Product Portfolios and Specifications
- 13.3.3 South Worth Lifting Platform for Unloading Sales, Revenue, Price and Gross Margin (2019-2024)
 - 13.3.4 South Worth Main Business Overview
 - 13.3.5 South Worth Latest Developments
- 13.4 Pentalift



- 13.4.1 Pentalift Company Information
- 13.4.2 Pentalift Lifting Platform for Unloading Product Portfolios and Specifications
- 13.4.3 Pentalift Lifting Platform for Unloading Sales, Revenue, Price and Gross Margin (2019-2024)
 - 13.4.4 Pentalift Main Business Overview
 - 13.4.5 Pentalift Latest Developments
- 13.5 Presto Lifts (ECOA)
 - 13.5.1 Presto Lifts (ECOA) Company Information
- 13.5.2 Presto Lifts (ECOA) Lifting Platform for Unloading Product Portfolios and Specifications
- 13.5.3 Presto Lifts (ECOA) Lifting Platform for Unloading Sales, Revenue, Price and Gross Margin (2019-2024)
 - 13.5.4 Presto Lifts (ECOA) Main Business Overview
 - 13.5.5 Presto Lifts (ECOA) Latest Developments
- 13.6 Beacon Industries, Inc
 - 13.6.1 Beacon Industries, Inc Company Information
- 13.6.2 Beacon Industries, Inc Lifting Platform for Unloading Product Portfolios and Specifications
- 13.6.3 Beacon Industries, Inc Lifting Platform for Unloading Sales, Revenue, Price and Gross Margin (2019-2024)
 - 13.6.4 Beacon Industries, Inc Main Business Overview
 - 13.6.5 Beacon Industries, Inc Latest Developments
- 13.7 Nova
 - 13.7.1 Nova Company Information
 - 13.7.2 Nova Lifting Platform for Unloading Product Portfolios and Specifications
- 13.7.3 Nova Lifting Platform for Unloading Sales, Revenue, Price and Gross Margin (2019-2024)
- 13.7.4 Nova Main Business Overview
- 13.7.5 Nova Latest Developments
- 13.8 Blue Giant Equipment Corporation
 - 13.8.1 Blue Giant Equipment Corporation Company Information
- 13.8.2 Blue Giant Equipment Corporation Lifting Platform for Unloading Product Portfolios and Specifications
- 13.8.3 Blue Giant Equipment Corporation Lifting Platform for Unloading Sales, Revenue, Price and Gross Margin (2019-2024)
 - 13.8.4 Blue Giant Equipment Corporation Main Business Overview
 - 13.8.5 Blue Giant Equipment Corporation Latest Developments
- 13.9 Transdek
- 13.9.1 Transdek Company Information



- 13.9.2 Transdek Lifting Platform for Unloading Product Portfolios and Specifications
- 13.9.3 Transdek Lifting Platform for Unloading Sales, Revenue, Price and Gross Margin (2019-2024)
 - 13.9.4 Transdek Main Business Overview
 - 13.9.5 Transdek Latest Developments
- 13.10 Safetech
 - 13.10.1 Safetech Company Information
 - 13.10.2 Safetech Lifting Platform for Unloading Product Portfolios and Specifications
- 13.10.3 Safetech Lifting Platform for Unloading Sales, Revenue, Price and Gross Margin (2019-2024)
 - 13.10.4 Safetech Main Business Overview
 - 13.10.5 Safetech Latest Developments
- 13.11 Atlantic Lifts Ltd
 - 13.11.1 Atlantic Lifts Ltd Company Information
- 13.11.2 Atlantic Lifts Ltd Lifting Platform for Unloading Product Portfolios and Specifications
- 13.11.3 Atlantic Lifts Ltd Lifting Platform for Unloading Sales, Revenue, Price and Gross Margin (2019-2024)
 - 13.11.4 Atlantic Lifts Ltd Main Business Overview
 - 13.11.5 Atlantic Lifts Ltd Latest Developments

14 RESEARCH FINDINGS AND CONCLUSION



List Of Tables

LIST OF TABLES

- Table 1. Lifting Platform for Unloading Annual Sales CAGR by Geographic Region (2019, 2023 & 2030) & (\$ millions)
- Table 2. Lifting Platform for Unloading Annual Sales CAGR by Country/Region (2019, 2023 & 2030) & (\$ millions)
- Table 3. Major Players of Stationary Loading Dock Lifts
- Table 4. Major Players of Mobile Loading Dock Lifts
- Table 5. Global Lifting Platform for Unloading Sales by Type (2019-2024) & (K Units)
- Table 6. Global Lifting Platform for Unloading Sales Market Share by Type (2019-2024)
- Table 7. Global Lifting Platform for Unloading Revenue by Type (2019-2024) & (\$million)
- Table 8. Global Lifting Platform for Unloading Revenue Market Share by Type (2019-2024)
- Table 9. Global Lifting Platform for Unloading Sale Price by Type (2019-2024) & (US\$/Unit)
- Table 10. Global Lifting Platform for Unloading Sales by Application (2019-2024) & (K Units)
- Table 11. Global Lifting Platform for Unloading Sales Market Share by Application (2019-2024)
- Table 12. Global Lifting Platform for Unloading Revenue by Application (2019-2024)
- Table 13. Global Lifting Platform for Unloading Revenue Market Share by Application (2019-2024)
- Table 14. Global Lifting Platform for Unloading Sale Price by Application (2019-2024) & (US\$/Unit)
- Table 15. Global Lifting Platform for Unloading Sales by Company (2019-2024) & (K Units)
- Table 16. Global Lifting Platform for Unloading Sales Market Share by Company (2019-2024)
- Table 17. Global Lifting Platform for Unloading Revenue by Company (2019-2024) (\$ Millions)
- Table 18. Global Lifting Platform for Unloading Revenue Market Share by Company (2019-2024)
- Table 19. Global Lifting Platform for Unloading Sale Price by Company (2019-2024) & (US\$/Unit)
- Table 20. Key Manufacturers Lifting Platform for Unloading Producing Area Distribution and Sales Area



- Table 21. Players Lifting Platform for Unloading Products Offered
- Table 22. Lifting Platform for Unloading Concentration Ratio (CR3, CR5 and CR10) & (2019-2024)
- Table 23. New Products and Potential Entrants
- Table 24. Mergers & Acquisitions, Expansion
- Table 25. Global Lifting Platform for Unloading Sales by Geographic Region (2019-2024) & (K Units)
- Table 26. Global Lifting Platform for Unloading Sales Market Share Geographic Region (2019-2024)
- Table 27. Global Lifting Platform for Unloading Revenue by Geographic Region (2019-2024) & (\$ millions)
- Table 28. Global Lifting Platform for Unloading Revenue Market Share by Geographic Region (2019-2024)
- Table 29. Global Lifting Platform for Unloading Sales by Country/Region (2019-2024) & (K Units)
- Table 30. Global Lifting Platform for Unloading Sales Market Share by Country/Region (2019-2024)
- Table 31. Global Lifting Platform for Unloading Revenue by Country/Region (2019-2024) & (\$ millions)
- Table 32. Global Lifting Platform for Unloading Revenue Market Share by Country/Region (2019-2024)
- Table 33. Americas Lifting Platform for Unloading Sales by Country (2019-2024) & (K Units)
- Table 34. Americas Lifting Platform for Unloading Sales Market Share by Country (2019-2024)
- Table 35. Americas Lifting Platform for Unloading Revenue by Country (2019-2024) & (\$ Millions)
- Table 36. Americas Lifting Platform for Unloading Revenue Market Share by Country (2019-2024)
- Table 37. Americas Lifting Platform for Unloading Sales by Type (2019-2024) & (K Units)
- Table 38. Americas Lifting Platform for Unloading Sales by Application (2019-2024) & (K Units)
- Table 39. APAC Lifting Platform for Unloading Sales by Region (2019-2024) & (K Units)
- Table 40. APAC Lifting Platform for Unloading Sales Market Share by Region (2019-2024)
- Table 41. APAC Lifting Platform for Unloading Revenue by Region (2019-2024) & (\$ Millions)
- Table 42. APAC Lifting Platform for Unloading Revenue Market Share by Region



(2019-2024)

Table 43. APAC Lifting Platform for Unloading Sales by Type (2019-2024) & (K Units)

Table 44. APAC Lifting Platform for Unloading Sales by Application (2019-2024) & (K Units)

Table 45. Europe Lifting Platform for Unloading Sales by Country (2019-2024) & (K Units)

Table 46. Europe Lifting Platform for Unloading Sales Market Share by Country (2019-2024)

Table 47. Europe Lifting Platform for Unloading Revenue by Country (2019-2024) & (\$ Millions)

Table 48. Europe Lifting Platform for Unloading Revenue Market Share by Country (2019-2024)

Table 49. Europe Lifting Platform for Unloading Sales by Type (2019-2024) & (K Units)

Table 50. Europe Lifting Platform for Unloading Sales by Application (2019-2024) & (K Units)

Table 51. Middle East & Africa Lifting Platform for Unloading Sales by Country (2019-2024) & (K Units)

Table 52. Middle East & Africa Lifting Platform for Unloading Sales Market Share by Country (2019-2024)

Table 53. Middle East & Africa Lifting Platform for Unloading Revenue by Country (2019-2024) & (\$ Millions)

Table 54. Middle East & Africa Lifting Platform for Unloading Revenue Market Share by Country (2019-2024)

Table 55. Middle East & Africa Lifting Platform for Unloading Sales by Type (2019-2024) & (K Units)

Table 56. Middle East & Africa Lifting Platform for Unloading Sales by Application (2019-2024) & (K Units)

Table 57. Key Market Drivers & Growth Opportunities of Lifting Platform for Unloading

Table 58. Key Market Challenges & Risks of Lifting Platform for Unloading

Table 59. Key Industry Trends of Lifting Platform for Unloading

Table 60. Lifting Platform for Unloading Raw Material

Table 61. Key Suppliers of Raw Materials

Table 62. Lifting Platform for Unloading Distributors List

Table 63. Lifting Platform for Unloading Customer List

Table 64. Global Lifting Platform for Unloading Sales Forecast by Region (2025-2030) & (K Units)

Table 65. Global Lifting Platform for Unloading Revenue Forecast by Region (2025-2030) & (\$ millions)

Table 66. Americas Lifting Platform for Unloading Sales Forecast by Country



(2025-2030) & (K Units)

Table 67. Americas Lifting Platform for Unloading Revenue Forecast by Country (2025-2030) & (\$ millions)

Table 68. APAC Lifting Platform for Unloading Sales Forecast by Region (2025-2030) & (K Units)

Table 69. APAC Lifting Platform for Unloading Revenue Forecast by Region (2025-2030) & (\$ millions)

Table 70. Europe Lifting Platform for Unloading Sales Forecast by Country (2025-2030) & (K Units)

Table 71. Europe Lifting Platform for Unloading Revenue Forecast by Country (2025-2030) & (\$ millions)

Table 72. Middle East & Africa Lifting Platform for Unloading Sales Forecast by Country (2025-2030) & (K Units)

Table 73. Middle East & Africa Lifting Platform for Unloading Revenue Forecast by Country (2025-2030) & (\$ millions)

Table 74. Global Lifting Platform for Unloading Sales Forecast by Type (2025-2030) & (K Units)

Table 75. Global Lifting Platform for Unloading Revenue Forecast by Type (2025-2030) & (\$ Millions)

Table 76. Global Lifting Platform for Unloading Sales Forecast by Application (2025-2030) & (K Units)

Table 77. Global Lifting Platform for Unloading Revenue Forecast by Application (2025-2030) & (\$ Millions)

Table 78. Kelley Entrematic Basic Information, Lifting Platform for Unloading Manufacturing Base, Sales Area and Its Competitors

Table 79. Kelley Entrematic Lifting Platform for Unloading Product Portfolios and Specifications

Table 80. Kelley Entrematic Lifting Platform for Unloading Sales (K Units), Revenue (\$ Million), Price (US\$/Unit) and Gross Margin (2019-2024)

Table 81. Kelley Entrematic Main Business

Table 82. Kelley Entrematic Latest Developments

Table 83. Serco Basic Information, Lifting Platform for Unloading Manufacturing Base, Sales Area and Its Competitors

Table 84. Serco Lifting Platform for Unloading Product Portfolios and Specifications

Table 85. Serco Lifting Platform for Unloading Sales (K Units), Revenue (\$ Million),

Price (US\$/Unit) and Gross Margin (2019-2024)

Table 86. Serco Main Business

Table 87. Serco Latest Developments

Table 88. South Worth Basic Information, Lifting Platform for Unloading Manufacturing



Base, Sales Area and Its Competitors

Table 89. South Worth Lifting Platform for Unloading Product Portfolios and Specifications

Table 90. South Worth Lifting Platform for Unloading Sales (K Units), Revenue (\$ Million), Price (US\$/Unit) and Gross Margin (2019-2024)

Table 91. South Worth Main Business

Table 92. South Worth Latest Developments

Table 93. Pentalift Basic Information, Lifting Platform for Unloading Manufacturing Base, Sales Area and Its Competitors

Table 94. Pentalift Lifting Platform for Unloading Product Portfolios and Specifications

Table 95. Pentalift Lifting Platform for Unloading Sales (K Units), Revenue (\$ Million),

Price (US\$/Unit) and Gross Margin (2019-2024)

Table 96. Pentalift Main Business

Table 97. Pentalift Latest Developments

Table 98. Presto Lifts (ECOA) Basic Information, Lifting Platform for Unloading Manufacturing Base, Sales Area and Its Competitors

Table 99. Presto Lifts (ECOA) Lifting Platform for Unloading Product Portfolios and Specifications

Table 100. Presto Lifts (ECOA) Lifting Platform for Unloading Sales (K Units), Revenue (\$ Million), Price (US\$/Unit) and Gross Margin (2019-2024)

Table 101. Presto Lifts (ECOA) Main Business

Table 102. Presto Lifts (ECOA) Latest Developments

Table 103. Beacon Industries,Inc Basic Information, Lifting Platform for Unloading Manufacturing Base, Sales Area and Its Competitors

Table 104. Beacon Industries, Inc Lifting Platform for Unloading Product Portfolios and Specifications

Table 105. Beacon Industries, Inc Lifting Platform for Unloading Sales (K Units),

Revenue (\$ Million), Price (US\$/Unit) and Gross Margin (2019-2024)

Table 106. Beacon Industries, Inc Main Business

Table 107. Beacon Industries, Inc Latest Developments

Table 108. Nova Basic Information, Lifting Platform for Unloading Manufacturing Base,

Sales Area and Its Competitors

Table 109. Nova Lifting Platform for Unloading Product Portfolios and Specifications

Table 110. Nova Lifting Platform for Unloading Sales (K Units), Revenue (\$ Million),

Price (US\$/Unit) and Gross Margin (2019-2024)

Table 111. Nova Main Business

Table 112. Nova Latest Developments

Table 113. Blue Giant Equipment Corporation Basic Information, Lifting Platform for Unloading Manufacturing Base, Sales Area and Its Competitors



Table 114. Blue Giant Equipment Corporation Lifting Platform for Unloading Product Portfolios and Specifications

Table 115. Blue Giant Equipment Corporation Lifting Platform for Unloading Sales (K

Units), Revenue (\$ Million), Price (US\$/Unit) and Gross Margin (2019-2024)

Table 116. Blue Giant Equipment Corporation Main Business

Table 117. Blue Giant Equipment Corporation Latest Developments

Table 118. Transdek Basic Information, Lifting Platform for Unloading Manufacturing

Base, Sales Area and Its Competitors

Table 119. Transdek Lifting Platform for Unloading Product Portfolios and Specifications

Table 120. Transdek Lifting Platform for Unloading Sales (K Units), Revenue (\$ Million),

Price (US\$/Unit) and Gross Margin (2019-2024)

Table 121. Transdek Main Business

Table 122. Transdek Latest Developments

Table 123. Safetech Basic Information, Lifting Platform for Unloading Manufacturing

Base, Sales Area and Its Competitors

Table 124. Safetech Lifting Platform for Unloading Product Portfolios and Specifications

Table 125. Safetech Lifting Platform for Unloading Sales (K Units), Revenue (\$ Million),

Price (US\$/Unit) and Gross Margin (2019-2024)

Table 126. Safetech Main Business

Table 127. Safetech Latest Developments

Table 128. Atlantic Lifts Ltd Basic Information, Lifting Platform for Unloading

Manufacturing Base, Sales Area and Its Competitors

Table 129. Atlantic Lifts Ltd Lifting Platform for Unloading Product Portfolios and Specifications

Table 130. Atlantic Lifts Ltd Lifting Platform for Unloading Sales (K Units), Revenue (\$

Million), Price (US\$/Unit) and Gross Margin (2019-2024)

Table 131. Atlantic Lifts Ltd Main Business

Table 132. Atlantic Lifts Ltd Latest Developments



List Of Figures

LIST OF FIGURES

- Figure 1. Picture of Lifting Platform for Unloading
- Figure 2. Lifting Platform for Unloading Report Years Considered
- Figure 3. Research Objectives
- Figure 4. Research Methodology
- Figure 5. Research Process and Data Source
- Figure 6. Global Lifting Platform for Unloading Sales Growth Rate 2019-2030 (K Units)
- Figure 7. Global Lifting Platform for Unloading Revenue Growth Rate 2019-2030 (\$ Millions)
- Figure 8. Lifting Platform for Unloading Sales by Region (2019, 2023 & 2030) & (\$ Millions)
- Figure 9. Product Picture of Stationary Loading Dock Lifts
- Figure 10. Product Picture of Mobile Loading Dock Lifts
- Figure 11. Global Lifting Platform for Unloading Sales Market Share by Type in 2023
- Figure 12. Global Lifting Platform for Unloading Revenue Market Share by Type (2019-2024)
- Figure 13. Lifting Platform for Unloading Consumed in Dock Loading
- Figure 14. Global Lifting Platform for Unloading Market: Dock Loading (2019-2024) & (K Units)
- Figure 15. Lifting Platform for Unloading Consumed in Warehouse Loading
- Figure 16. Global Lifting Platform for Unloading Market: Warehouse Loading (2019-2024) & (K Units)
- Figure 17. Lifting Platform for Unloading Consumed in Others
- Figure 18. Global Lifting Platform for Unloading Market: Others (2019-2024) & (K Units)
- Figure 19. Global Lifting Platform for Unloading Sales Market Share by Application (2023)
- Figure 20. Global Lifting Platform for Unloading Revenue Market Share by Application in 2023
- Figure 21. Lifting Platform for Unloading Sales Market by Company in 2023 (K Units)
- Figure 22. Global Lifting Platform for Unloading Sales Market Share by Company in 2023
- Figure 23. Lifting Platform for Unloading Revenue Market by Company in 2023 (\$ Million)
- Figure 24. Global Lifting Platform for Unloading Revenue Market Share by Company in 2023
- Figure 25. Global Lifting Platform for Unloading Sales Market Share by Geographic



Region (2019-2024)

Figure 26. Global Lifting Platform for Unloading Revenue Market Share by Geographic Region in 2023

Figure 27. Americas Lifting Platform for Unloading Sales 2019-2024 (K Units)

Figure 28. Americas Lifting Platform for Unloading Revenue 2019-2024 (\$ Millions)

Figure 29. APAC Lifting Platform for Unloading Sales 2019-2024 (K Units)

Figure 30. APAC Lifting Platform for Unloading Revenue 2019-2024 (\$ Millions)

Figure 31. Europe Lifting Platform for Unloading Sales 2019-2024 (K Units)

Figure 32. Europe Lifting Platform for Unloading Revenue 2019-2024 (\$ Millions)

Figure 33. Middle East & Africa Lifting Platform for Unloading Sales 2019-2024 (K Units)

Figure 34. Middle East & Africa Lifting Platform for Unloading Revenue 2019-2024 (\$ Millions)

Figure 35. Americas Lifting Platform for Unloading Sales Market Share by Country in 2023

Figure 36. Americas Lifting Platform for Unloading Revenue Market Share by Country in 2023

Figure 37. Americas Lifting Platform for Unloading Sales Market Share by Type (2019-2024)

Figure 38. Americas Lifting Platform for Unloading Sales Market Share by Application (2019-2024)

Figure 39. United States Lifting Platform for Unloading Revenue Growth 2019-2024 (\$ Millions)

Figure 40. Canada Lifting Platform for Unloading Revenue Growth 2019-2024 (\$ Millions)

Figure 41. Mexico Lifting Platform for Unloading Revenue Growth 2019-2024 (\$ Millions)

Figure 42. Brazil Lifting Platform for Unloading Revenue Growth 2019-2024 (\$ Millions)

Figure 43. APAC Lifting Platform for Unloading Sales Market Share by Region in 2023

Figure 44. APAC Lifting Platform for Unloading Revenue Market Share by Regions in 2023

Figure 45. APAC Lifting Platform for Unloading Sales Market Share by Type (2019-2024)

Figure 46. APAC Lifting Platform for Unloading Sales Market Share by Application (2019-2024)

Figure 47. China Lifting Platform for Unloading Revenue Growth 2019-2024 (\$ Millions)

Figure 48. Japan Lifting Platform for Unloading Revenue Growth 2019-2024 (\$ Millions)

Figure 49. South Korea Lifting Platform for Unloading Revenue Growth 2019-2024 (\$ Millions)

Figure 50. Southeast Asia Lifting Platform for Unloading Revenue Growth 2019-2024 (\$



Millions)

- Figure 51. India Lifting Platform for Unloading Revenue Growth 2019-2024 (\$ Millions)
- Figure 52. Australia Lifting Platform for Unloading Revenue Growth 2019-2024 (\$ Millions)
- Figure 53. China Taiwan Lifting Platform for Unloading Revenue Growth 2019-2024 (\$ Millions)
- Figure 54. Europe Lifting Platform for Unloading Sales Market Share by Country in 2023
- Figure 55. Europe Lifting Platform for Unloading Revenue Market Share by Country in 2023
- Figure 56. Europe Lifting Platform for Unloading Sales Market Share by Type (2019-2024)
- Figure 57. Europe Lifting Platform for Unloading Sales Market Share by Application (2019-2024)
- Figure 58. Germany Lifting Platform for Unloading Revenue Growth 2019-2024 (\$ Millions)
- Figure 59. France Lifting Platform for Unloading Revenue Growth 2019-2024 (\$ Millions)
- Figure 60. UK Lifting Platform for Unloading Revenue Growth 2019-2024 (\$ Millions)
- Figure 61. Italy Lifting Platform for Unloading Revenue Growth 2019-2024 (\$ Millions)
- Figure 62. Russia Lifting Platform for Unloading Revenue Growth 2019-2024 (\$ Millions)
- Figure 63. Middle East & Africa Lifting Platform for Unloading Sales Market Share by Country in 2023
- Figure 64. Middle East & Africa Lifting Platform for Unloading Revenue Market Share by Country in 2023
- Figure 65. Middle East & Africa Lifting Platform for Unloading Sales Market Share by Type (2019-2024)
- Figure 66. Middle East & Africa Lifting Platform for Unloading Sales Market Share by Application (2019-2024)
- Figure 67. Egypt Lifting Platform for Unloading Revenue Growth 2019-2024 (\$ Millions)
- Figure 68. South Africa Lifting Platform for Unloading Revenue Growth 2019-2024 (\$ Millions)
- Figure 69. Israel Lifting Platform for Unloading Revenue Growth 2019-2024 (\$ Millions)
- Figure 70. Turkey Lifting Platform for Unloading Revenue Growth 2019-2024 (\$ Millions)
- Figure 71. GCC Country Lifting Platform for Unloading Revenue Growth 2019-2024 (\$ Millions)
- Figure 72. Manufacturing Cost Structure Analysis of Lifting Platform for Unloading in 2023
- Figure 73. Manufacturing Process Analysis of Lifting Platform for Unloading
- Figure 74. Industry Chain Structure of Lifting Platform for Unloading



Figure 75. Channels of Distribution

Figure 76. Global Lifting Platform for Unloading Sales Market Forecast by Region (2025-2030)

Figure 77. Global Lifting Platform for Unloading Revenue Market Share Forecast by Region (2025-2030)

Figure 78. Global Lifting Platform for Unloading Sales Market Share Forecast by Type (2025-2030)

Figure 79. Global Lifting Platform for Unloading Revenue Market Share Forecast by Type (2025-2030)

Figure 80. Global Lifting Platform for Unloading Sales Market Share Forecast by Application (2025-2030)

Figure 81. Global Lifting Platform for Unloading Revenue Market Share Forecast by Application (2025-2030)



I would like to order

Product name: Global Lifting Platform for Unloading Market Growth 2024-2030

Product link: https://marketpublishers.com/r/GD417D520B26EN.html

Price: US\$ 3,660.00 (Single User License / Electronic Delivery)

If you want to order Corporate License or Hard Copy, please, contact our Customer

Service:

info@marketpublishers.com

Payment

To pay by Credit Card (Visa, MasterCard, American Express, PayPal), please, click button on product page https://marketpublishers.com/r/GD417D520B26EN.html

To pay by Wire Transfer, please, fill in your contact details in the form below:

First name:	
Last name:	
Email:	
Company:	
Address:	
City:	
Zip code:	
Country:	
Tel:	
Fax:	
Your message:	
	**All fields are required
	Custumer signature

Please, note that by ordering from marketpublishers.com you are agreeing to our Terms & Conditions at https://marketpublishers.com/docs/terms.html

To place an order via fax simply print this form, fill in the information below and fax the completed form to +44 20 7900 3970