

Global Lice Combs Market Growth 2024-2030

https://marketpublishers.com/r/GC49745D7D6FEN.html

Date: June 2024

Pages: 114

Price: US\$ 3,660.00 (Single User License)

ID: GC49745D7D6FEN

Abstracts

The report requires updating with new data and is sent in 48 hours after order is placed.

According to our LPI (LP Information) latest study, the global Lice Combs market size was valued at US\$ million in 2023. With growing demand in downstream market, the Lice Combs is forecast to a readjusted size of US\$ million by 2030 with a CAGR of % during review period.

The research report highlights the growth potential of the global Lice Combs market. Lice Combs are expected to show stable growth in the future market. However, product differentiation, reducing costs, and supply chain optimization remain crucial for the widespread adoption of Lice Combs. Market players need to invest in research and development, forge strategic partnerships, and align their offerings with evolving consumer preferences to capitalize on the immense opportunities presented by the Lice Combs market.

Rids the scalp of hair lice and their nits.

Key Features:

The report on Lice Combs market reflects various aspects and provide valuable insights into the industry.

Market Size and Growth: The research report provide an overview of the current size and growth of the Lice Combs market. It may include historical data, market segmentation by Type (e.g., Electronic Lice Comb, General Lice Comb), and regional breakdowns.

Market Drivers and Challenges: The report can identify and analyse the factors driving



the growth of the Lice Combs market, such as government regulations, environmental concerns, technological advancements, and changing consumer preferences. It can also highlight the challenges faced by the industry, including infrastructure limitations, range anxiety, and high upfront costs.

Competitive Landscape: The research report provides analysis of the competitive landscape within the Lice Combs market. It includes profiles of key players, their market share, strategies, and product offerings. The report can also highlight emerging players and their potential impact on the market.

Technological Developments: The research report can delve into the latest technological developments in the Lice Combs industry. This include advancements in Lice Combs technology, Lice Combs new entrants, Lice Combs new investment, and other innovations that are shaping the future of Lice Combs.

Downstream Procumbent Preference: The report can shed light on customer procumbent behaviour and adoption trends in the Lice Combs market. It includes factors influencing customer 'purchasing decisions, preferences for Lice Combs product.

Government Policies and Incentives: The research report analyse the impact of government policies and incentives on the Lice Combs market. This may include an assessment of regulatory frameworks, subsidies, tax incentives, and other measures aimed at promoting Lice Combs market. The report also evaluates the effectiveness of these policies in driving market growth.

Environmental Impact and Sustainability: The research report assess the environmental impact and sustainability aspects of the Lice Combs market.

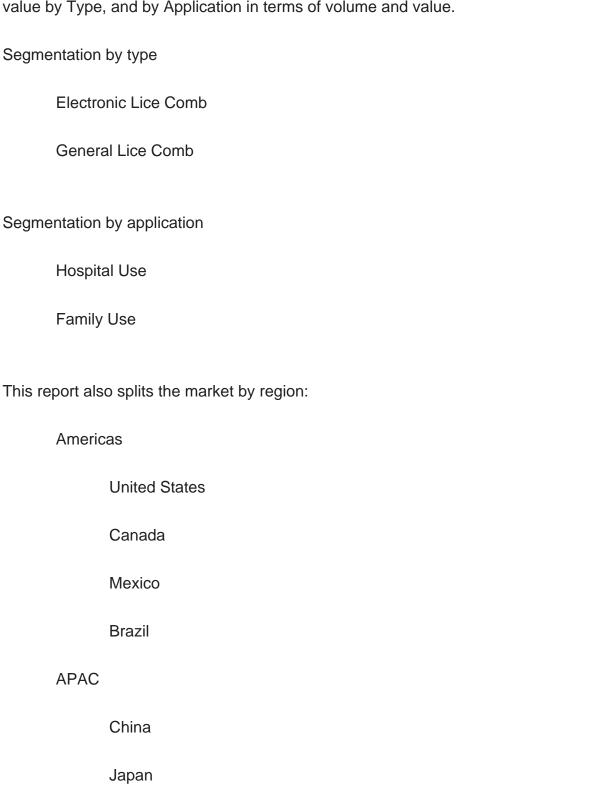
Market Forecasts and Future Outlook: Based on the analysis conducted, the research report provide market forecasts and outlook for the Lice Combs industry. This includes projections of market size, growth rates, regional trends, and predictions on technological advancements and policy developments.

Recommendations and Opportunities: The report conclude with recommendations for industry stakeholders, policymakers, and investors. It highlights potential opportunities for market players to capitalize on emerging trends, overcome challenges, and contribute to the growth and development of the Lice Combs market.




Market Segmentation:

Lice Combs market is split by Type and by Application. For the period 2019-2030, the growth among segments provides accurate calculations and forecasts for consumption value by Type, and by Application in terms of volume and value.



Korea



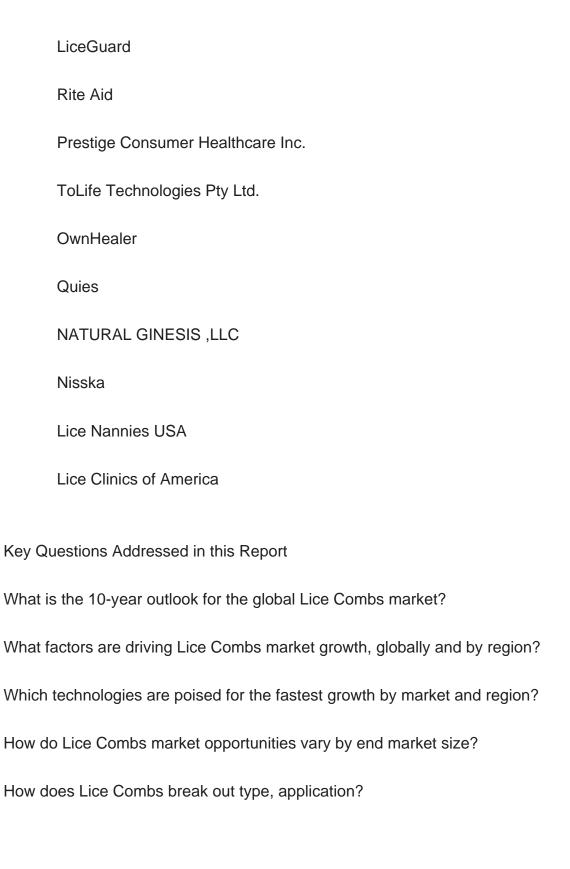


The below companies that are profiled have been selected based on inputs gathered from primary experts and analyzing the company's coverage, product portfolio, its market penetration.

Apothecary Products

Beurer







Contents

1 SCOPE OF THE REPORT

- 1.1 Market Introduction
- 1.2 Years Considered
- 1.3 Research Objectives
- 1.4 Market Research Methodology
- 1.5 Research Process and Data Source
- 1.6 Economic Indicators
- 1.7 Currency Considered
- 1.8 Market Estimation Caveats

2 EXECUTIVE SUMMARY

- 2.1 World Market Overview
 - 2.1.1 Global Lice Combs Annual Sales 2019-2030
- 2.1.2 World Current & Future Analysis for Lice Combs by Geographic Region, 2019, 2023 & 2030
- 2.1.3 World Current & Future Analysis for Lice Combs by Country/Region, 2019, 2023& 2030
- 2.2 Lice Combs Segment by Type
 - 2.2.1 Electronic Lice Comb
 - 2.2.2 General Lice Comb
- 2.3 Lice Combs Sales by Type
 - 2.3.1 Global Lice Combs Sales Market Share by Type (2019-2024)
 - 2.3.2 Global Lice Combs Revenue and Market Share by Type (2019-2024)
 - 2.3.3 Global Lice Combs Sale Price by Type (2019-2024)
- 2.4 Lice Combs Segment by Application
 - 2.4.1 Hospital Use
 - 2.4.2 Family Use
- 2.5 Lice Combs Sales by Application
 - 2.5.1 Global Lice Combs Sale Market Share by Application (2019-2024)
 - 2.5.2 Global Lice Combs Revenue and Market Share by Application (2019-2024)
 - 2.5.3 Global Lice Combs Sale Price by Application (2019-2024)

3 GLOBAL LICE COMBS BY COMPANY

3.1 Global Lice Combs Breakdown Data by Company



- 3.1.1 Global Lice Combs Annual Sales by Company (2019-2024)
- 3.1.2 Global Lice Combs Sales Market Share by Company (2019-2024)
- 3.2 Global Lice Combs Annual Revenue by Company (2019-2024)
 - 3.2.1 Global Lice Combs Revenue by Company (2019-2024)
 - 3.2.2 Global Lice Combs Revenue Market Share by Company (2019-2024)
- 3.3 Global Lice Combs Sale Price by Company
- 3.4 Key Manufacturers Lice Combs Producing Area Distribution, Sales Area, Product Type
 - 3.4.1 Key Manufacturers Lice Combs Product Location Distribution
 - 3.4.2 Players Lice Combs Products Offered
- 3.5 Market Concentration Rate Analysis
 - 3.5.1 Competition Landscape Analysis
 - 3.5.2 Concentration Ratio (CR3, CR5 and CR10) & (2019-2024)
- 3.6 New Products and Potential Entrants
- 3.7 Mergers & Acquisitions, Expansion

4 WORLD HISTORIC REVIEW FOR LICE COMBS BY GEOGRAPHIC REGION

- 4.1 World Historic Lice Combs Market Size by Geographic Region (2019-2024)
- 4.1.1 Global Lice Combs Annual Sales by Geographic Region (2019-2024)
- 4.1.2 Global Lice Combs Annual Revenue by Geographic Region (2019-2024)
- 4.2 World Historic Lice Combs Market Size by Country/Region (2019-2024)
 - 4.2.1 Global Lice Combs Annual Sales by Country/Region (2019-2024)
- 4.2.2 Global Lice Combs Annual Revenue by Country/Region (2019-2024)
- 4.3 Americas Lice Combs Sales Growth
- 4.4 APAC Lice Combs Sales Growth
- 4.5 Europe Lice Combs Sales Growth
- 4.6 Middle East & Africa Lice Combs Sales Growth

5 AMERICAS

- 5.1 Americas Lice Combs Sales by Country
 - 5.1.1 Americas Lice Combs Sales by Country (2019-2024)
 - 5.1.2 Americas Lice Combs Revenue by Country (2019-2024)
- 5.2 Americas Lice Combs Sales by Type
- 5.3 Americas Lice Combs Sales by Application
- 5.4 United States
- 5.5 Canada
- 5.6 Mexico



5.7 Brazil

6 APAC

- 6.1 APAC Lice Combs Sales by Region
 - 6.1.1 APAC Lice Combs Sales by Region (2019-2024)
 - 6.1.2 APAC Lice Combs Revenue by Region (2019-2024)
- 6.2 APAC Lice Combs Sales by Type
- 6.3 APAC Lice Combs Sales by Application
- 6.4 China
- 6.5 Japan
- 6.6 South Korea
- 6.7 Southeast Asia
- 6.8 India
- 6.9 Australia
- 6.10 China Taiwan

7 EUROPE

- 7.1 Europe Lice Combs by Country
 - 7.1.1 Europe Lice Combs Sales by Country (2019-2024)
 - 7.1.2 Europe Lice Combs Revenue by Country (2019-2024)
- 7.2 Europe Lice Combs Sales by Type
- 7.3 Europe Lice Combs Sales by Application
- 7.4 Germany
- 7.5 France
- 7.6 UK
- 7.7 Italy
- 7.8 Russia

8 MIDDLE EAST & AFRICA

- 8.1 Middle East & Africa Lice Combs by Country
 - 8.1.1 Middle East & Africa Lice Combs Sales by Country (2019-2024)
 - 8.1.2 Middle East & Africa Lice Combs Revenue by Country (2019-2024)
- 8.2 Middle East & Africa Lice Combs Sales by Type
- 8.3 Middle East & Africa Lice Combs Sales by Application
- 8.4 Egypt
- 8.5 South Africa



- 8.6 Israel
- 8.7 Turkey
- 8.8 GCC Countries

9 MARKET DRIVERS, CHALLENGES AND TRENDS

- 9.1 Market Drivers & Growth Opportunities
- 9.2 Market Challenges & Risks
- 9.3 Industry Trends

10 MANUFACTURING COST STRUCTURE ANALYSIS

- 10.1 Raw Material and Suppliers
- 10.2 Manufacturing Cost Structure Analysis of Lice Combs
- 10.3 Manufacturing Process Analysis of Lice Combs
- 10.4 Industry Chain Structure of Lice Combs

11 MARKETING, DISTRIBUTORS AND CUSTOMER

- 11.1 Sales Channel
 - 11.1.1 Direct Channels
 - 11.1.2 Indirect Channels
- 11.2 Lice Combs Distributors
- 11.3 Lice Combs Customer

12 WORLD FORECAST REVIEW FOR LICE COMBS BY GEOGRAPHIC REGION

- 12.1 Global Lice Combs Market Size Forecast by Region
 - 12.1.1 Global Lice Combs Forecast by Region (2025-2030)
- 12.1.2 Global Lice Combs Annual Revenue Forecast by Region (2025-2030)
- 12.2 Americas Forecast by Country
- 12.3 APAC Forecast by Region
- 12.4 Europe Forecast by Country
- 12.5 Middle East & Africa Forecast by Country
- 12.6 Global Lice Combs Forecast by Type
- 12.7 Global Lice Combs Forecast by Application

13 KEY PLAYERS ANALYSIS



- 13.1 Apothecary Products
 - 13.1.1 Apothecary Products Company Information
 - 13.1.2 Apothecary Products Lice Combs Product Portfolios and Specifications
- 13.1.3 Apothecary Products Lice Combs Sales, Revenue, Price and Gross Margin (2019-2024)
 - 13.1.4 Apothecary Products Main Business Overview
- 13.1.5 Apothecary Products Latest Developments
- 13.2 Beurer
 - 13.2.1 Beurer Company Information
 - 13.2.2 Beurer Lice Combs Product Portfolios and Specifications
 - 13.2.3 Beurer Lice Combs Sales, Revenue, Price and Gross Margin (2019-2024)
 - 13.2.4 Beurer Main Business Overview
 - 13.2.5 Beurer Latest Developments
- 13.3 LiceGuard
 - 13.3.1 LiceGuard Company Information
 - 13.3.2 LiceGuard Lice Combs Product Portfolios and Specifications
- 13.3.3 LiceGuard Lice Combs Sales, Revenue, Price and Gross Margin (2019-2024)
- 13.3.4 LiceGuard Main Business Overview
- 13.3.5 LiceGuard Latest Developments
- 13.4 Rite Aid
 - 13.4.1 Rite Aid Company Information
 - 13.4.2 Rite Aid Lice Combs Product Portfolios and Specifications
 - 13.4.3 Rite Aid Lice Combs Sales, Revenue, Price and Gross Margin (2019-2024)
 - 13.4.4 Rite Aid Main Business Overview
- 13.4.5 Rite Aid Latest Developments
- 13.5 Prestige Consumer Healthcare Inc.
- 13.5.1 Prestige Consumer Healthcare Inc. Company Information
- 13.5.2 Prestige Consumer Healthcare Inc. Lice Combs Product Portfolios and Specifications
- 13.5.3 Prestige Consumer Healthcare Inc. Lice Combs Sales, Revenue, Price and Gross Margin (2019-2024)
 - 13.5.4 Prestige Consumer Healthcare Inc. Main Business Overview
 - 13.5.5 Prestige Consumer Healthcare Inc. Latest Developments
- 13.6 ToLife Technologies Pty Ltd.
 - 13.6.1 ToLife Technologies Pty Ltd. Company Information
 - 13.6.2 ToLife Technologies Pty Ltd. Lice Combs Product Portfolios and Specifications
- 13.6.3 ToLife Technologies Pty Ltd. Lice Combs Sales, Revenue, Price and Gross Margin (2019-2024)
 - 13.6.4 ToLife Technologies Pty Ltd. Main Business Overview



- 13.6.5 ToLife Technologies Pty Ltd. Latest Developments
- 13.7 OwnHealer
 - 13.7.1 OwnHealer Company Information
 - 13.7.2 OwnHealer Lice Combs Product Portfolios and Specifications
 - 13.7.3 OwnHealer Lice Combs Sales, Revenue, Price and Gross Margin (2019-2024)
 - 13.7.4 OwnHealer Main Business Overview
- 13.7.5 OwnHealer Latest Developments
- 13.8 Quies
 - 13.8.1 Quies Company Information
 - 13.8.2 Quies Lice Combs Product Portfolios and Specifications
 - 13.8.3 Quies Lice Combs Sales, Revenue, Price and Gross Margin (2019-2024)
 - 13.8.4 Quies Main Business Overview
 - 13.8.5 Quies Latest Developments
- 13.9 NATURAL GINESIS, LLC
- 13.9.1 NATURAL GINESIS ,LLC Company Information
- 13.9.2 NATURAL GINESIS ,LLC Lice Combs Product Portfolios and Specifications
- 13.9.3 NATURAL GINESIS ,LLC Lice Combs Sales, Revenue, Price and Gross Margin (2019-2024)
 - 13.9.4 NATURAL GINESIS ,LLC Main Business Overview
 - 13.9.5 NATURAL GINESIS ,LLC Latest Developments
- 13.10 Nisska
 - 13.10.1 Nisska Company Information
 - 13.10.2 Nisska Lice Combs Product Portfolios and Specifications
 - 13.10.3 Nisska Lice Combs Sales, Revenue, Price and Gross Margin (2019-2024)
 - 13.10.4 Nisska Main Business Overview
 - 13.10.5 Nisska Latest Developments
- 13.11 Lice Nannies USA
- 13.11.1 Lice Nannies USA Company Information
- 13.11.2 Lice Nannies USA Lice Combs Product Portfolios and Specifications
- 13.11.3 Lice Nannies USA Lice Combs Sales, Revenue, Price and Gross Margin (2019-2024)
 - 13.11.4 Lice Nannies USA Main Business Overview
 - 13.11.5 Lice Nannies USA Latest Developments
- 13.12 Lice Clinics of America
 - 13.12.1 Lice Clinics of America Company Information
 - 13.12.2 Lice Clinics of America Lice Combs Product Portfolios and Specifications
- 13.12.3 Lice Clinics of America Lice Combs Sales, Revenue, Price and Gross Margin (2019-2024)
 - 13.12.4 Lice Clinics of America Main Business Overview



13.12.5 Lice Clinics of America Latest Developments

14 RESEARCH FINDINGS AND CONCLUSION



List Of Tables

LIST OF TABLES

- Table 1. Lice Combs Annual Sales CAGR by Geographic Region (2019, 2023 & 2030) & (\$ millions)
- Table 2. Lice Combs Annual Sales CAGR by Country/Region (2019, 2023 & 2030) & (\$ millions)
- Table 3. Major Players of Electronic Lice Comb
- Table 4. Major Players of General Lice Comb
- Table 5. Global Lice Combs Sales by Type (2019-2024) & (K Units)
- Table 6. Global Lice Combs Sales Market Share by Type (2019-2024)
- Table 7. Global Lice Combs Revenue by Type (2019-2024) & (\$ million)
- Table 8. Global Lice Combs Revenue Market Share by Type (2019-2024)
- Table 9. Global Lice Combs Sale Price by Type (2019-2024) & (US\$/Unit)
- Table 10. Global Lice Combs Sales by Application (2019-2024) & (K Units)
- Table 11. Global Lice Combs Sales Market Share by Application (2019-2024)
- Table 12. Global Lice Combs Revenue by Application (2019-2024)
- Table 13. Global Lice Combs Revenue Market Share by Application (2019-2024)
- Table 14. Global Lice Combs Sale Price by Application (2019-2024) & (US\$/Unit)
- Table 15. Global Lice Combs Sales by Company (2019-2024) & (K Units)
- Table 16. Global Lice Combs Sales Market Share by Company (2019-2024)
- Table 17. Global Lice Combs Revenue by Company (2019-2024) (\$ Millions)
- Table 18. Global Lice Combs Revenue Market Share by Company (2019-2024)
- Table 19. Global Lice Combs Sale Price by Company (2019-2024) & (US\$/Unit)
- Table 20. Key Manufacturers Lice Combs Producing Area Distribution and Sales Area
- Table 21. Players Lice Combs Products Offered
- Table 22. Lice Combs Concentration Ratio (CR3, CR5 and CR10) & (2019-2024)
- Table 23. New Products and Potential Entrants
- Table 24. Mergers & Acquisitions, Expansion
- Table 25. Global Lice Combs Sales by Geographic Region (2019-2024) & (K Units)
- Table 26. Global Lice Combs Sales Market Share Geographic Region (2019-2024)
- Table 27. Global Lice Combs Revenue by Geographic Region (2019-2024) & (\$ millions)
- Table 28. Global Lice Combs Revenue Market Share by Geographic Region (2019-2024)
- Table 29. Global Lice Combs Sales by Country/Region (2019-2024) & (K Units)
- Table 30. Global Lice Combs Sales Market Share by Country/Region (2019-2024)
- Table 31. Global Lice Combs Revenue by Country/Region (2019-2024) & (\$ millions)



- Table 32. Global Lice Combs Revenue Market Share by Country/Region (2019-2024)
- Table 33. Americas Lice Combs Sales by Country (2019-2024) & (K Units)
- Table 34. Americas Lice Combs Sales Market Share by Country (2019-2024)
- Table 35. Americas Lice Combs Revenue by Country (2019-2024) & (\$ Millions)
- Table 36. Americas Lice Combs Revenue Market Share by Country (2019-2024)
- Table 37. Americas Lice Combs Sales by Type (2019-2024) & (K Units)
- Table 38. Americas Lice Combs Sales by Application (2019-2024) & (K Units)
- Table 39. APAC Lice Combs Sales by Region (2019-2024) & (K Units)
- Table 40. APAC Lice Combs Sales Market Share by Region (2019-2024)
- Table 41. APAC Lice Combs Revenue by Region (2019-2024) & (\$ Millions)
- Table 42. APAC Lice Combs Revenue Market Share by Region (2019-2024)
- Table 43. APAC Lice Combs Sales by Type (2019-2024) & (K Units)
- Table 44. APAC Lice Combs Sales by Application (2019-2024) & (K Units)
- Table 45. Europe Lice Combs Sales by Country (2019-2024) & (K Units)
- Table 46. Europe Lice Combs Sales Market Share by Country (2019-2024)
- Table 47. Europe Lice Combs Revenue by Country (2019-2024) & (\$ Millions)
- Table 48. Europe Lice Combs Revenue Market Share by Country (2019-2024)
- Table 49. Europe Lice Combs Sales by Type (2019-2024) & (K Units)
- Table 50. Europe Lice Combs Sales by Application (2019-2024) & (K Units)
- Table 51. Middle East & Africa Lice Combs Sales by Country (2019-2024) & (K Units)
- Table 52. Middle East & Africa Lice Combs Sales Market Share by Country (2019-2024)
- Table 53. Middle East & Africa Lice Combs Revenue by Country (2019-2024) & (\$ Millions)
- Table 54. Middle East & Africa Lice Combs Revenue Market Share by Country (2019-2024)
- Table 55. Middle East & Africa Lice Combs Sales by Type (2019-2024) & (K Units)
- Table 56. Middle East & Africa Lice Combs Sales by Application (2019-2024) & (K Units)
- Table 57. Key Market Drivers & Growth Opportunities of Lice Combs
- Table 58. Key Market Challenges & Risks of Lice Combs
- Table 59. Key Industry Trends of Lice Combs
- Table 60. Lice Combs Raw Material
- Table 61. Key Suppliers of Raw Materials
- Table 62. Lice Combs Distributors List
- Table 63. Lice Combs Customer List
- Table 64. Global Lice Combs Sales Forecast by Region (2025-2030) & (K Units)
- Table 65. Global Lice Combs Revenue Forecast by Region (2025-2030) & (\$ millions)
- Table 66. Americas Lice Combs Sales Forecast by Country (2025-2030) & (K Units)
- Table 67. Americas Lice Combs Revenue Forecast by Country (2025-2030) & (\$



millions)

- Table 68. APAC Lice Combs Sales Forecast by Region (2025-2030) & (K Units)
- Table 69. APAC Lice Combs Revenue Forecast by Region (2025-2030) & (\$ millions)
- Table 70. Europe Lice Combs Sales Forecast by Country (2025-2030) & (K Units)
- Table 71. Europe Lice Combs Revenue Forecast by Country (2025-2030) & (\$ millions)
- Table 72. Middle East & Africa Lice Combs Sales Forecast by Country (2025-2030) & (K Units)
- Table 73. Middle East & Africa Lice Combs Revenue Forecast by Country (2025-2030) & (\$ millions)
- Table 74. Global Lice Combs Sales Forecast by Type (2025-2030) & (K Units)
- Table 75. Global Lice Combs Revenue Forecast by Type (2025-2030) & (\$ Millions)
- Table 76. Global Lice Combs Sales Forecast by Application (2025-2030) & (K Units)
- Table 77. Global Lice Combs Revenue Forecast by Application (2025-2030) & (\$ Millions)
- Table 78. Apothecary Products Basic Information, Lice Combs Manufacturing Base, Sales Area and Its Competitors
- Table 79. Apothecary Products Lice Combs Product Portfolios and Specifications
- Table 80. Apothecary Products Lice Combs Sales (K Units), Revenue (\$ Million), Price (US\$/Unit) and Gross Margin (2019-2024)
- Table 81. Apothecary Products Main Business
- Table 82. Apothecary Products Latest Developments
- Table 83. Beurer Basic Information, Lice Combs Manufacturing Base, Sales Area and Its Competitors
- Table 84. Beurer Lice Combs Product Portfolios and Specifications
- Table 85. Beurer Lice Combs Sales (K Units), Revenue (\$ Million), Price (US\$/Unit) and Gross Margin (2019-2024)
- Table 86. Beurer Main Business
- Table 87. Beurer Latest Developments
- Table 88. LiceGuard Basic Information, Lice Combs Manufacturing Base, Sales Area and Its Competitors
- Table 89. LiceGuard Lice Combs Product Portfolios and Specifications
- Table 90. LiceGuard Lice Combs Sales (K Units), Revenue (\$ Million), Price (US\$/Unit) and Gross Margin (2019-2024)
- Table 91. LiceGuard Main Business
- Table 92. LiceGuard Latest Developments
- Table 93. Rite Aid Basic Information, Lice Combs Manufacturing Base, Sales Area and Its Competitors
- Table 94. Rite Aid Lice Combs Product Portfolios and Specifications
- Table 95. Rite Aid Lice Combs Sales (K Units), Revenue (\$ Million), Price (US\$/Unit)



and Gross Margin (2019-2024)

Table 96. Rite Aid Main Business

Table 97. Rite Aid Latest Developments

Table 98. Prestige Consumer Healthcare Inc. Basic Information, Lice Combs

Manufacturing Base, Sales Area and Its Competitors

Table 99. Prestige Consumer Healthcare Inc. Lice Combs Product Portfolios and Specifications

Table 100. Prestige Consumer Healthcare Inc. Lice Combs Sales (K Units), Revenue (\$ Million), Price (US\$/Unit) and Gross Margin (2019-2024)

Table 101. Prestige Consumer Healthcare Inc. Main Business

Table 102. Prestige Consumer Healthcare Inc. Latest Developments

Table 103. ToLife Technologies Pty Ltd. Basic Information, Lice Combs Manufacturing

Base, Sales Area and Its Competitors

Table 104. ToLife Technologies Pty Ltd. Lice Combs Product Portfolios and Specifications

Table 105. ToLife Technologies Pty Ltd. Lice Combs Sales (K Units), Revenue (\$

Million), Price (US\$/Unit) and Gross Margin (2019-2024)

Table 106. ToLife Technologies Pty Ltd. Main Business

Table 107. ToLife Technologies Pty Ltd. Latest Developments

Table 108. OwnHealer Basic Information, Lice Combs Manufacturing Base, Sales Area and Its Competitors

Table 109. OwnHealer Lice Combs Product Portfolios and Specifications

Table 110. OwnHealer Lice Combs Sales (K Units), Revenue (\$ Million), Price

(US\$/Unit) and Gross Margin (2019-2024)

Table 111. OwnHealer Main Business

Table 112. OwnHealer Latest Developments

Table 113. Quies Basic Information, Lice Combs Manufacturing Base, Sales Area and Its Competitors

Table 114. Quies Lice Combs Product Portfolios and Specifications

Table 115. Quies Lice Combs Sales (K Units), Revenue (\$ Million), Price (US\$/Unit) and Gross Margin (2019-2024)

Table 116. Quies Main Business

Table 117. Quies Latest Developments

Table 118. NATURAL GINESIS ,LLC Basic Information, Lice Combs Manufacturing

Base, Sales Area and Its Competitors

Table 119. NATURAL GINESIS ,LLC Lice Combs Product Portfolios and Specifications

Table 120. NATURAL GINESIS, LLC Lice Combs Sales (K Units), Revenue (\$ Million),

Price (US\$/Unit) and Gross Margin (2019-2024)

Table 121. NATURAL GINESIS, LLC Main Business



Table 122. NATURAL GINESIS, LLC Latest Developments

Table 123. Nisska Basic Information, Lice Combs Manufacturing Base, Sales Area and Its Competitors

Table 124. Nisska Lice Combs Product Portfolios and Specifications

Table 125. Nisska Lice Combs Sales (K Units), Revenue (\$ Million), Price (US\$/Unit) and Gross Margin (2019-2024)

Table 126. Nisska Main Business

Table 127. Nisska Latest Developments

Table 128. Lice Nannies USA Basic Information, Lice Combs Manufacturing Base,

Sales Area and Its Competitors

Table 129. Lice Nannies USA Lice Combs Product Portfolios and Specifications

Table 130. Lice Nannies USA Lice Combs Sales (K Units), Revenue (\$ Million), Price

(US\$/Unit) and Gross Margin (2019-2024)

Table 131. Lice Nannies USA Main Business

Table 132. Lice Nannies USA Latest Developments

Table 133. Lice Clinics of America Basic Information, Lice Combs Manufacturing Base,

Sales Area and Its Competitors

Table 134. Lice Clinics of America Lice Combs Product Portfolios and Specifications

Table 135. Lice Clinics of America Lice Combs Sales (K Units), Revenue (\$ Million),

Price (US\$/Unit) and Gross Margin (2019-2024)

Table 136. Lice Clinics of America Main Business

Table 137. Lice Clinics of America Latest Developments



List Of Figures

LIST OF FIGURES

- Figure 1. Picture of Lice Combs
- Figure 2. Lice Combs Report Years Considered
- Figure 3. Research Objectives
- Figure 4. Research Methodology
- Figure 5. Research Process and Data Source
- Figure 6. Global Lice Combs Sales Growth Rate 2019-2030 (K Units)
- Figure 7. Global Lice Combs Revenue Growth Rate 2019-2030 (\$ Millions)
- Figure 8. Lice Combs Sales by Region (2019, 2023 & 2030) & (\$ Millions)
- Figure 9. Product Picture of Electronic Lice Comb
- Figure 10. Product Picture of General Lice Comb
- Figure 11. Global Lice Combs Sales Market Share by Type in 2023
- Figure 12. Global Lice Combs Revenue Market Share by Type (2019-2024)
- Figure 13. Lice Combs Consumed in Hospital Use
- Figure 14. Global Lice Combs Market: Hospital Use (2019-2024) & (K Units)
- Figure 15. Lice Combs Consumed in Family Use
- Figure 16. Global Lice Combs Market: Family Use (2019-2024) & (K Units)
- Figure 17. Global Lice Combs Sales Market Share by Application (2023)
- Figure 18. Global Lice Combs Revenue Market Share by Application in 2023
- Figure 19. Lice Combs Sales Market by Company in 2023 (K Units)
- Figure 20. Global Lice Combs Sales Market Share by Company in 2023
- Figure 21. Lice Combs Revenue Market by Company in 2023 (\$ Million)
- Figure 22. Global Lice Combs Revenue Market Share by Company in 2023
- Figure 23. Global Lice Combs Sales Market Share by Geographic Region (2019-2024)
- Figure 24. Global Lice Combs Revenue Market Share by Geographic Region in 2023
- Figure 25. Americas Lice Combs Sales 2019-2024 (K Units)
- Figure 26. Americas Lice Combs Revenue 2019-2024 (\$ Millions)
- Figure 27. APAC Lice Combs Sales 2019-2024 (K Units)
- Figure 28. APAC Lice Combs Revenue 2019-2024 (\$ Millions)
- Figure 29. Europe Lice Combs Sales 2019-2024 (K Units)
- Figure 30. Europe Lice Combs Revenue 2019-2024 (\$ Millions)
- Figure 31. Middle East & Africa Lice Combs Sales 2019-2024 (K Units)
- Figure 32. Middle East & Africa Lice Combs Revenue 2019-2024 (\$ Millions)
- Figure 33. Americas Lice Combs Sales Market Share by Country in 2023
- Figure 34. Americas Lice Combs Revenue Market Share by Country in 2023
- Figure 35. Americas Lice Combs Sales Market Share by Type (2019-2024)



- Figure 36. Americas Lice Combs Sales Market Share by Application (2019-2024)
- Figure 37. United States Lice Combs Revenue Growth 2019-2024 (\$ Millions)
- Figure 38. Canada Lice Combs Revenue Growth 2019-2024 (\$ Millions)
- Figure 39. Mexico Lice Combs Revenue Growth 2019-2024 (\$ Millions)
- Figure 40. Brazil Lice Combs Revenue Growth 2019-2024 (\$ Millions)
- Figure 41. APAC Lice Combs Sales Market Share by Region in 2023
- Figure 42. APAC Lice Combs Revenue Market Share by Regions in 2023
- Figure 43. APAC Lice Combs Sales Market Share by Type (2019-2024)
- Figure 44. APAC Lice Combs Sales Market Share by Application (2019-2024)
- Figure 45. China Lice Combs Revenue Growth 2019-2024 (\$ Millions)
- Figure 46. Japan Lice Combs Revenue Growth 2019-2024 (\$ Millions)
- Figure 47. South Korea Lice Combs Revenue Growth 2019-2024 (\$ Millions)
- Figure 48. Southeast Asia Lice Combs Revenue Growth 2019-2024 (\$ Millions)
- Figure 49. India Lice Combs Revenue Growth 2019-2024 (\$ Millions)
- Figure 50. Australia Lice Combs Revenue Growth 2019-2024 (\$ Millions)
- Figure 51. China Taiwan Lice Combs Revenue Growth 2019-2024 (\$ Millions)
- Figure 52. Europe Lice Combs Sales Market Share by Country in 2023
- Figure 53. Europe Lice Combs Revenue Market Share by Country in 2023
- Figure 54. Europe Lice Combs Sales Market Share by Type (2019-2024)
- Figure 55. Europe Lice Combs Sales Market Share by Application (2019-2024)
- Figure 56. Germany Lice Combs Revenue Growth 2019-2024 (\$ Millions)
- Figure 57. France Lice Combs Revenue Growth 2019-2024 (\$ Millions)
- Figure 58. UK Lice Combs Revenue Growth 2019-2024 (\$ Millions)
- Figure 59. Italy Lice Combs Revenue Growth 2019-2024 (\$ Millions)
- Figure 60. Russia Lice Combs Revenue Growth 2019-2024 (\$ Millions)
- Figure 61. Middle East & Africa Lice Combs Sales Market Share by Country in 2023
- Figure 62. Middle East & Africa Lice Combs Revenue Market Share by Country in 2023
- Figure 63. Middle East & Africa Lice Combs Sales Market Share by Type (2019-2024)
- Figure 64. Middle East & Africa Lice Combs Sales Market Share by Application (2019-2024)
- Figure 65. Egypt Lice Combs Revenue Growth 2019-2024 (\$ Millions)
- Figure 66. South Africa Lice Combs Revenue Growth 2019-2024 (\$ Millions)
- Figure 67. Israel Lice Combs Revenue Growth 2019-2024 (\$ Millions)
- Figure 68. Turkey Lice Combs Revenue Growth 2019-2024 (\$ Millions)
- Figure 69. GCC Country Lice Combs Revenue Growth 2019-2024 (\$ Millions)
- Figure 70. Manufacturing Cost Structure Analysis of Lice Combs in 2023
- Figure 71. Manufacturing Process Analysis of Lice Combs
- Figure 72. Industry Chain Structure of Lice Combs
- Figure 73. Channels of Distribution



- Figure 74. Global Lice Combs Sales Market Forecast by Region (2025-2030)
- Figure 75. Global Lice Combs Revenue Market Share Forecast by Region (2025-2030)
- Figure 76. Global Lice Combs Sales Market Share Forecast by Type (2025-2030)
- Figure 77. Global Lice Combs Revenue Market Share Forecast by Type (2025-2030)
- Figure 78. Global Lice Combs Sales Market Share Forecast by Application (2025-2030)
- Figure 79. Global Lice Combs Revenue Market Share Forecast by Application (2025-2030)



I would like to order

Product name: Global Lice Combs Market Growth 2024-2030

Product link: https://marketpublishers.com/r/GC49745D7D6FEN.html

Price: US\$ 3,660.00 (Single User License / Electronic Delivery)

If you want to order Corporate License or Hard Copy, please, contact our Customer

Service:

info@marketpublishers.com

Payment

To pay by Credit Card (Visa, MasterCard, American Express, PayPal), please, click button on product page https://marketpublishers.com/r/GC49745D7D6FEN.html

To pay by Wire Transfer, please, fill in your contact details in the form below:

First name:		
Last name:		
Email:		
Company:		
Address:		
City:		
Zip code:		
Country:		
Tel:		
Fax:		
Your message:		
	**All fields are required	
	Custumer signature	

Please, note that by ordering from marketpublishers.com you are agreeing to our Terms & Conditions at https://marketpublishers.com/docs/terms.html

To place an order via fax simply print this form, fill in the information below and fax the completed form to +44 20 7900 3970