

# Global Letterpress Printing Machinery Market Growth 2024-2030

https://marketpublishers.com/r/GEAAF346EDA4EN.html

Date: March 2024

Pages: 107

Price: US\$ 3,660.00 (Single User License)

ID: GEAAF346EDA4EN

#### **Abstracts**

The report requires updating with new data and is sent in 48 hours after order is placed.

According to our LPI (LP Information) latest study, the global Letterpress Printing Machinery market size was valued at US\$ million in 2023. With growing demand in downstream market, the Letterpress Printing Machinery is forecast to a readjusted size of US\$ million by 2030 with a CAGR of % during review period.

The research report highlights the growth potential of the global Letterpress Printing Machinery market. Letterpress Printing Machinery are expected to show stable growth in the future market. However, product differentiation, reducing costs, and supply chain optimization remain crucial for the widespread adoption of Letterpress Printing Machinery. Market players need to invest in research and development, forge strategic partnerships, and align their offerings with evolving consumer preferences to capitalize on the immense opportunities presented by the Letterpress Printing Machinery market.

#### Key Features:

The report on Letterpress Printing Machinery market reflects various aspects and provide valuable insights into the industry.

Market Size and Growth: The research report provide an overview of the current size and growth of the Letterpress Printing Machinery market. It may include historical data, market segmentation by Type (e.g., Rotary Letterpress Machine, Other), and regional breakdowns.

Market Drivers and Challenges: The report can identify and analyse the factors driving



the growth of the Letterpress Printing Machinery market, such as government regulations, environmental concerns, technological advancements, and changing consumer preferences. It can also highlight the challenges faced by the industry, including infrastructure limitations, range anxiety, and high upfront costs.

Competitive Landscape: The research report provides analysis of the competitive landscape within the Letterpress Printing Machinery market. It includes profiles of key players, their market share, strategies, and product offerings. The report can also highlight emerging players and their potential impact on the market.

Technological Developments: The research report can delve into the latest technological developments in the Letterpress Printing Machinery industry. This include advancements in Letterpress Printing Machinery technology, Letterpress Printing Machinery new entrants, Letterpress Printing Machinery new investment, and other innovations that are shaping the future of Letterpress Printing Machinery.

Downstream Procumbent Preference: The report can shed light on customer procumbent behaviour and adoption trends in the Letterpress Printing Machinery market. It includes factors influencing customer ' purchasing decisions, preferences for Letterpress Printing Machinery product.

Government Policies and Incentives: The research report analyse the impact of government policies and incentives on the Letterpress Printing Machinery market. This may include an assessment of regulatory frameworks, subsidies, tax incentives, and other measures aimed at promoting Letterpress Printing Machinery market. The report also evaluates the effectiveness of these policies in driving market growth.

Environmental Impact and Sustainability: The research report assess the environmental impact and sustainability aspects of the Letterpress Printing Machinery market.

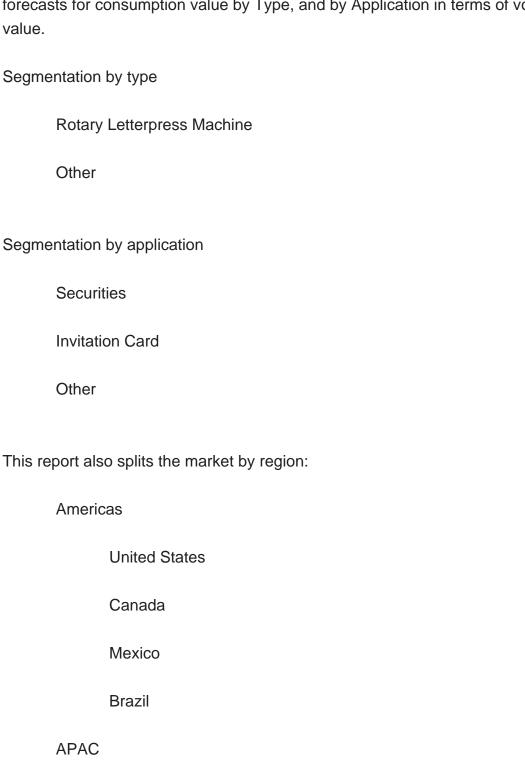
Market Forecasts and Future Outlook: Based on the analysis conducted, the research report provide market forecasts and outlook for the Letterpress Printing Machinery industry. This includes projections of market size, growth rates, regional trends, and predictions on technological advancements and policy developments.

Recommendations and Opportunities: The report conclude with recommendations for industry stakeholders, policymakers, and investors. It highlights potential opportunities for market players to capitalize on emerging trends, overcome challenges, and contribute to the growth and development of the Letterpress Printing Machinery market.



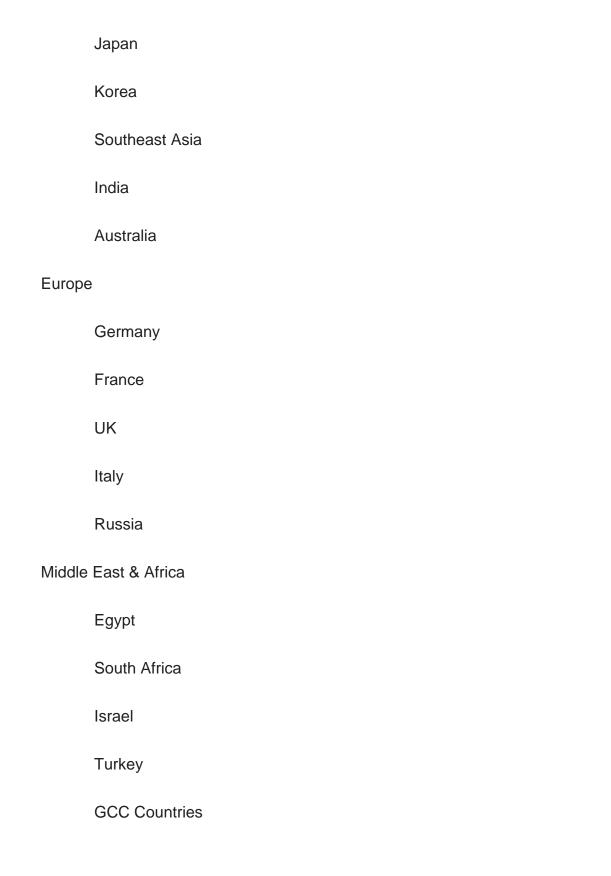
#### Market Segmentation:

Letterpress Printing Machinery market is split by Type and by Application. For the period 2019-2030, the growth among segments provides accurate calculations and forecasts for consumption value by Type, and by Application in terms of volume and value



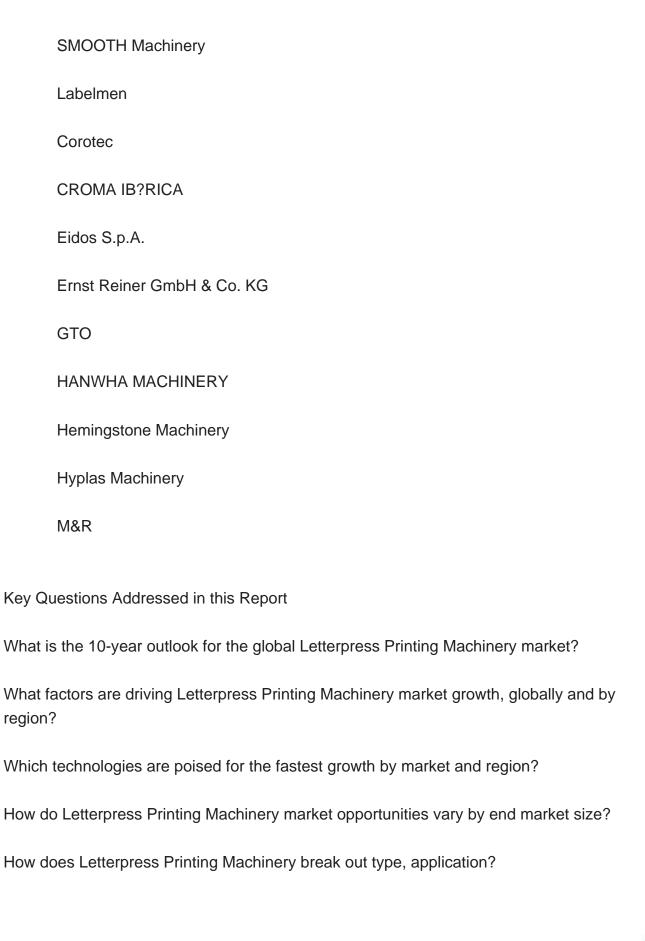
China





The below companies that are profiled have been selected based on inputs gathered from primary experts and analyzing the company's coverage, product portfolio, its market penetration.







#### **Contents**

#### 1 SCOPE OF THE REPORT

- 1.1 Market Introduction
- 1.2 Years Considered
- 1.3 Research Objectives
- 1.4 Market Research Methodology
- 1.5 Research Process and Data Source
- 1.6 Economic Indicators
- 1.7 Currency Considered
- 1.8 Market Estimation Caveats

#### **2 EXECUTIVE SUMMARY**

- 2.1 World Market Overview
  - 2.1.1 Global Letterpress Printing Machinery Annual Sales 2019-2030
- 2.1.2 World Current & Future Analysis for Letterpress Printing Machinery by Geographic Region, 2019, 2023 & 2030
- 2.1.3 World Current & Future Analysis for Letterpress Printing Machinery by Country/Region, 2019, 2023 & 2030
- 2.2 Letterpress Printing Machinery Segment by Type
  - 2.2.1 Rotary Letterpress Machine
  - 2.2.2 Other
- 2.3 Letterpress Printing Machinery Sales by Type
  - 2.3.1 Global Letterpress Printing Machinery Sales Market Share by Type (2019-2024)
- 2.3.2 Global Letterpress Printing Machinery Revenue and Market Share by Type (2019-2024)
- 2.3.3 Global Letterpress Printing Machinery Sale Price by Type (2019-2024)
- 2.4 Letterpress Printing Machinery Segment by Application
  - 2.4.1 Securities
  - 2.4.2 Invitation Card
  - 2.4.3 Other
- 2.5 Letterpress Printing Machinery Sales by Application
- 2.5.1 Global Letterpress Printing Machinery Sale Market Share by Application (2019-2024)
- 2.5.2 Global Letterpress Printing Machinery Revenue and Market Share by Application (2019-2024)
- 2.5.3 Global Letterpress Printing Machinery Sale Price by Application (2019-2024)



#### **3 GLOBAL LETTERPRESS PRINTING MACHINERY BY COMPANY**

- 3.1 Global Letterpress Printing Machinery Breakdown Data by Company
  - 3.1.1 Global Letterpress Printing Machinery Annual Sales by Company (2019-2024)
- 3.1.2 Global Letterpress Printing Machinery Sales Market Share by Company (2019-2024)
- 3.2 Global Letterpress Printing Machinery Annual Revenue by Company (2019-2024)
  - 3.2.1 Global Letterpress Printing Machinery Revenue by Company (2019-2024)
- 3.2.2 Global Letterpress Printing Machinery Revenue Market Share by Company (2019-2024)
- 3.3 Global Letterpress Printing Machinery Sale Price by Company
- 3.4 Key Manufacturers Letterpress Printing Machinery Producing Area Distribution, Sales Area, Product Type
  - 3.4.1 Key Manufacturers Letterpress Printing Machinery Product Location Distribution
  - 3.4.2 Players Letterpress Printing Machinery Products Offered
- 3.5 Market Concentration Rate Analysis
  - 3.5.1 Competition Landscape Analysis
  - 3.5.2 Concentration Ratio (CR3, CR5 and CR10) & (2019-2024)
- 3.6 New Products and Potential Entrants
- 3.7 Mergers & Acquisitions, Expansion

# 4 WORLD HISTORIC REVIEW FOR LETTERPRESS PRINTING MACHINERY BY GEOGRAPHIC REGION

- 4.1 World Historic Letterpress Printing Machinery Market Size by Geographic Region (2019-2024)
- 4.1.1 Global Letterpress Printing Machinery Annual Sales by Geographic Region (2019-2024)
- 4.1.2 Global Letterpress Printing Machinery Annual Revenue by Geographic Region (2019-2024)
- 4.2 World Historic Letterpress Printing Machinery Market Size by Country/Region (2019-2024)
- 4.2.1 Global Letterpress Printing Machinery Annual Sales by Country/Region (2019-2024)
- 4.2.2 Global Letterpress Printing Machinery Annual Revenue by Country/Region (2019-2024)
- 4.3 Americas Letterpress Printing Machinery Sales Growth
- 4.4 APAC Letterpress Printing Machinery Sales Growth



- 4.5 Europe Letterpress Printing Machinery Sales Growth
- 4.6 Middle East & Africa Letterpress Printing Machinery Sales Growth

#### **5 AMERICAS**

- 5.1 Americas Letterpress Printing Machinery Sales by Country
  - 5.1.1 Americas Letterpress Printing Machinery Sales by Country (2019-2024)
- 5.1.2 Americas Letterpress Printing Machinery Revenue by Country (2019-2024)
- 5.2 Americas Letterpress Printing Machinery Sales by Type
- 5.3 Americas Letterpress Printing Machinery Sales by Application
- 5.4 United States
- 5.5 Canada
- 5.6 Mexico
- 5.7 Brazil

#### 6 APAC

- 6.1 APAC Letterpress Printing Machinery Sales by Region
  - 6.1.1 APAC Letterpress Printing Machinery Sales by Region (2019-2024)
- 6.1.2 APAC Letterpress Printing Machinery Revenue by Region (2019-2024)
- 6.2 APAC Letterpress Printing Machinery Sales by Type
- 6.3 APAC Letterpress Printing Machinery Sales by Application
- 6.4 China
- 6.5 Japan
- 6.6 South Korea
- 6.7 Southeast Asia
- 6.8 India
- 6.9 Australia
- 6.10 China Taiwan

#### **7 EUROPE**

- 7.1 Europe Letterpress Printing Machinery by Country
  - 7.1.1 Europe Letterpress Printing Machinery Sales by Country (2019-2024)
  - 7.1.2 Europe Letterpress Printing Machinery Revenue by Country (2019-2024)
- 7.2 Europe Letterpress Printing Machinery Sales by Type
- 7.3 Europe Letterpress Printing Machinery Sales by Application
- 7.4 Germany
- 7.5 France



- 7.6 UK
- 7.7 Italy
- 7.8 Russia

#### **8 MIDDLE EAST & AFRICA**

- 8.1 Middle East & Africa Letterpress Printing Machinery by Country
- 8.1.1 Middle East & Africa Letterpress Printing Machinery Sales by Country (2019-2024)
- 8.1.2 Middle East & Africa Letterpress Printing Machinery Revenue by Country (2019-2024)
- 8.2 Middle East & Africa Letterpress Printing Machinery Sales by Type
- 8.3 Middle East & Africa Letterpress Printing Machinery Sales by Application
- 8.4 Egypt
- 8.5 South Africa
- 8.6 Israel
- 8.7 Turkey
- 8.8 GCC Countries

#### 9 MARKET DRIVERS, CHALLENGES AND TRENDS

- 9.1 Market Drivers & Growth Opportunities
- 9.2 Market Challenges & Risks
- 9.3 Industry Trends

#### 10 MANUFACTURING COST STRUCTURE ANALYSIS

- 10.1 Raw Material and Suppliers
- 10.2 Manufacturing Cost Structure Analysis of Letterpress Printing Machinery
- 10.3 Manufacturing Process Analysis of Letterpress Printing Machinery
- 10.4 Industry Chain Structure of Letterpress Printing Machinery

#### 11 MARKETING, DISTRIBUTORS AND CUSTOMER

- 11.1 Sales Channel
  - 11.1.1 Direct Channels
  - 11.1.2 Indirect Channels
- 11.2 Letterpress Printing Machinery Distributors
- 11.3 Letterpress Printing Machinery Customer



## 12 WORLD FORECAST REVIEW FOR LETTERPRESS PRINTING MACHINERY BY GEOGRAPHIC REGION

- 12.1 Global Letterpress Printing Machinery Market Size Forecast by Region
  - 12.1.1 Global Letterpress Printing Machinery Forecast by Region (2025-2030)
- 12.1.2 Global Letterpress Printing Machinery Annual Revenue Forecast by Region (2025-2030)
- 12.2 Americas Forecast by Country
- 12.3 APAC Forecast by Region
- 12.4 Europe Forecast by Country
- 12.5 Middle East & Africa Forecast by Country
- 12.6 Global Letterpress Printing Machinery Forecast by Type
- 12.7 Global Letterpress Printing Machinery Forecast by Application

#### 13 KEY PLAYERS ANALYSIS

- 13.1 SMOOTH Machinery
  - 13.1.1 SMOOTH Machinery Company Information
- 13.1.2 SMOOTH Machinery Letterpress Printing Machinery Product Portfolios and Specifications
- 13.1.3 SMOOTH Machinery Letterpress Printing Machinery Sales, Revenue, Price and Gross Margin (2019-2024)
  - 13.1.4 SMOOTH Machinery Main Business Overview
  - 13.1.5 SMOOTH Machinery Latest Developments
- 13.2 Labelmen
  - 13.2.1 Labelmen Company Information
  - 13.2.2 Labelmen Letterpress Printing Machinery Product Portfolios and Specifications
- 13.2.3 Labelmen Letterpress Printing Machinery Sales, Revenue, Price and Gross Margin (2019-2024)
  - 13.2.4 Labelmen Main Business Overview
  - 13.2.5 Labelmen Latest Developments
- 13.3 Corotec
  - 13.3.1 Corotec Company Information
  - 13.3.2 Corotec Letterpress Printing Machinery Product Portfolios and Specifications
- 13.3.3 Corotec Letterpress Printing Machinery Sales, Revenue, Price and Gross
- Margin (2019-2024)
  - 13.3.4 Corotec Main Business Overview
  - 13.3.5 Corotec Latest Developments



- 13.4 CROMA IB?RICA
  - 13.4.1 CROMA IB?RICA Company Information
- 13.4.2 CROMA IB?RICA Letterpress Printing Machinery Product Portfolios and Specifications
- 13.4.3 CROMA IB?RICA Letterpress Printing Machinery Sales, Revenue, Price and Gross Margin (2019-2024)
  - 13.4.4 CROMA IB?RICA Main Business Overview
  - 13.4.5 CROMA IB?RICA Latest Developments
- 13.5 Eidos S.p.A.
  - 13.5.1 Eidos S.p.A. Company Information
- 13.5.2 Eidos S.p.A. Letterpress Printing Machinery Product Portfolios and Specifications
- 13.5.3 Eidos S.p.A. Letterpress Printing Machinery Sales, Revenue, Price and Gross Margin (2019-2024)
  - 13.5.4 Eidos S.p.A. Main Business Overview
  - 13.5.5 Eidos S.p.A. Latest Developments
- 13.6 Ernst Reiner GmbH & Co. KG
- 13.6.1 Ernst Reiner GmbH & Co. KG Company Information
- 13.6.2 Ernst Reiner GmbH & Co. KG Letterpress Printing Machinery Product Portfolios and Specifications
- 13.6.3 Ernst Reiner GmbH & Co. KG Letterpress Printing Machinery Sales, Revenue, Price and Gross Margin (2019-2024)
  - 13.6.4 Ernst Reiner GmbH & Co. KG Main Business Overview
  - 13.6.5 Ernst Reiner GmbH & Co. KG Latest Developments
- 13.7 GTO
  - 13.7.1 GTO Company Information
  - 13.7.2 GTO Letterpress Printing Machinery Product Portfolios and Specifications
- 13.7.3 GTO Letterpress Printing Machinery Sales, Revenue, Price and Gross Margin (2019-2024)
  - 13.7.4 GTO Main Business Overview
  - 13.7.5 GTO Latest Developments
- 13.8 HANWHA MACHINERY
  - 13.8.1 HANWHA MACHINERY Company Information
- 13.8.2 HANWHA MACHINERY Letterpress Printing Machinery Product Portfolios and Specifications
- 13.8.3 HANWHA MACHINERY Letterpress Printing Machinery Sales, Revenue, Price and Gross Margin (2019-2024)
  - 13.8.4 HANWHA MACHINERY Main Business Overview
  - 13.8.5 HANWHA MACHINERY Latest Developments



- 13.9 Hemingstone Machinery
  - 13.9.1 Hemingstone Machinery Company Information
- 13.9.2 Hemingstone Machinery Letterpress Printing Machinery Product Portfolios and Specifications
- 13.9.3 Hemingstone Machinery Letterpress Printing Machinery Sales, Revenue, Price and Gross Margin (2019-2024)
  - 13.9.4 Hemingstone Machinery Main Business Overview
  - 13.9.5 Hemingstone Machinery Latest Developments
- 13.10 Hyplas Machinery
  - 13.10.1 Hyplas Machinery Company Information
- 13.10.2 Hyplas Machinery Letterpress Printing Machinery Product Portfolios and Specifications
- 13.10.3 Hyplas Machinery Letterpress Printing Machinery Sales, Revenue, Price and Gross Margin (2019-2024)
  - 13.10.4 Hyplas Machinery Main Business Overview
  - 13.10.5 Hyplas Machinery Latest Developments
- 13.11 M&R
  - 13.11.1 M&R Company Information
  - 13.11.2 M&R Letterpress Printing Machinery Product Portfolios and Specifications
- 13.11.3 M&R Letterpress Printing Machinery Sales, Revenue, Price and Gross Margin (2019-2024)
  - 13.11.4 M&R Main Business Overview
  - 13.11.5 M&R Latest Developments

#### 14 RESEARCH FINDINGS AND CONCLUSION



#### **List Of Tables**

#### LIST OF TABLES

- Table 1. Letterpress Printing Machinery Annual Sales CAGR by Geographic Region (2019, 2023 & 2030) & (\$ millions)
- Table 2. Letterpress Printing Machinery Annual Sales CAGR by Country/Region (2019, 2023 & 2030) & (\$ millions)
- Table 3. Major Players of Rotary Letterpress Machine
- Table 4. Major Players of Other
- Table 5. Global Letterpress Printing Machinery Sales by Type (2019-2024) & (K Units)
- Table 6. Global Letterpress Printing Machinery Sales Market Share by Type (2019-2024)
- Table 7. Global Letterpress Printing Machinery Revenue by Type (2019-2024) & (\$million)
- Table 8. Global Letterpress Printing Machinery Revenue Market Share by Type (2019-2024)
- Table 9. Global Letterpress Printing Machinery Sale Price by Type (2019-2024) & (USD/Unit)
- Table 10. Global Letterpress Printing Machinery Sales by Application (2019-2024) & (K Units)
- Table 11. Global Letterpress Printing Machinery Sales Market Share by Application (2019-2024)
- Table 12. Global Letterpress Printing Machinery Revenue by Application (2019-2024)
- Table 13. Global Letterpress Printing Machinery Revenue Market Share by Application (2019-2024)
- Table 14. Global Letterpress Printing Machinery Sale Price by Application (2019-2024) & (USD/Unit)
- Table 15. Global Letterpress Printing Machinery Sales by Company (2019-2024) & (K Units)
- Table 16. Global Letterpress Printing Machinery Sales Market Share by Company (2019-2024)
- Table 17. Global Letterpress Printing Machinery Revenue by Company (2019-2024) (\$ Millions)
- Table 18. Global Letterpress Printing Machinery Revenue Market Share by Company (2019-2024)
- Table 19. Global Letterpress Printing Machinery Sale Price by Company (2019-2024) & (USD/Unit)
- Table 20. Key Manufacturers Letterpress Printing Machinery Producing Area



Distribution and Sales Area

Table 21. Players Letterpress Printing Machinery Products Offered

Table 22. Letterpress Printing Machinery Concentration Ratio (CR3, CR5 and CR10) & (2019-2024)

Table 23. New Products and Potential Entrants

Table 24. Mergers & Acquisitions, Expansion

Table 25. Global Letterpress Printing Machinery Sales by Geographic Region (2019-2024) & (K Units)

Table 26. Global Letterpress Printing Machinery Sales Market Share Geographic Region (2019-2024)

Table 27. Global Letterpress Printing Machinery Revenue by Geographic Region (2019-2024) & (\$ millions)

Table 28. Global Letterpress Printing Machinery Revenue Market Share by Geographic Region (2019-2024)

Table 29. Global Letterpress Printing Machinery Sales by Country/Region (2019-2024) & (K Units)

Table 30. Global Letterpress Printing Machinery Sales Market Share by Country/Region (2019-2024)

Table 31. Global Letterpress Printing Machinery Revenue by Country/Region (2019-2024) & (\$ millions)

Table 32. Global Letterpress Printing Machinery Revenue Market Share by Country/Region (2019-2024)

Table 33. Americas Letterpress Printing Machinery Sales by Country (2019-2024) & (K Units)

Table 34. Americas Letterpress Printing Machinery Sales Market Share by Country (2019-2024)

Table 35. Americas Letterpress Printing Machinery Revenue by Country (2019-2024) & (\$ Millions)

Table 36. Americas Letterpress Printing Machinery Revenue Market Share by Country (2019-2024)

Table 37. Americas Letterpress Printing Machinery Sales by Type (2019-2024) & (K Units)

Table 38. Americas Letterpress Printing Machinery Sales by Application (2019-2024) & (K Units)

Table 39. APAC Letterpress Printing Machinery Sales by Region (2019-2024) & (K Units)

Table 40. APAC Letterpress Printing Machinery Sales Market Share by Region (2019-2024)

Table 41. APAC Letterpress Printing Machinery Revenue by Region (2019-2024) & (\$



#### Millions)

- Table 42. APAC Letterpress Printing Machinery Revenue Market Share by Region (2019-2024)
- Table 43. APAC Letterpress Printing Machinery Sales by Type (2019-2024) & (K Units)
- Table 44. APAC Letterpress Printing Machinery Sales by Application (2019-2024) & (K Units)
- Table 45. Europe Letterpress Printing Machinery Sales by Country (2019-2024) & (K Units)
- Table 46. Europe Letterpress Printing Machinery Sales Market Share by Country (2019-2024)
- Table 47. Europe Letterpress Printing Machinery Revenue by Country (2019-2024) & (\$ Millions)
- Table 48. Europe Letterpress Printing Machinery Revenue Market Share by Country (2019-2024)
- Table 49. Europe Letterpress Printing Machinery Sales by Type (2019-2024) & (K Units)
- Table 50. Europe Letterpress Printing Machinery Sales by Application (2019-2024) & (K Units)
- Table 51. Middle East & Africa Letterpress Printing Machinery Sales by Country (2019-2024) & (K Units)
- Table 52. Middle East & Africa Letterpress Printing Machinery Sales Market Share by Country (2019-2024)
- Table 53. Middle East & Africa Letterpress Printing Machinery Revenue by Country (2019-2024) & (\$ Millions)
- Table 54. Middle East & Africa Letterpress Printing Machinery Revenue Market Share by Country (2019-2024)
- Table 55. Middle East & Africa Letterpress Printing Machinery Sales by Type (2019-2024) & (K Units)
- Table 56. Middle East & Africa Letterpress Printing Machinery Sales by Application (2019-2024) & (K Units)
- Table 57. Key Market Drivers & Growth Opportunities of Letterpress Printing Machinery
- Table 58. Key Market Challenges & Risks of Letterpress Printing Machinery
- Table 59. Key Industry Trends of Letterpress Printing Machinery
- Table 60. Letterpress Printing Machinery Raw Material
- Table 61. Key Suppliers of Raw Materials
- Table 62. Letterpress Printing Machinery Distributors List
- Table 63. Letterpress Printing Machinery Customer List
- Table 64. Global Letterpress Printing Machinery Sales Forecast by Region (2025-2030) & (K Units)
- Table 65. Global Letterpress Printing Machinery Revenue Forecast by Region



(2025-2030) & (\$ millions)

Table 66. Americas Letterpress Printing Machinery Sales Forecast by Country (2025-2030) & (K Units)

Table 67. Americas Letterpress Printing Machinery Revenue Forecast by Country (2025-2030) & (\$ millions)

Table 68. APAC Letterpress Printing Machinery Sales Forecast by Region (2025-2030) & (K Units)

Table 69. APAC Letterpress Printing Machinery Revenue Forecast by Region (2025-2030) & (\$ millions)

Table 70. Europe Letterpress Printing Machinery Sales Forecast by Country (2025-2030) & (K Units)

Table 71. Europe Letterpress Printing Machinery Revenue Forecast by Country (2025-2030) & (\$ millions)

Table 72. Middle East & Africa Letterpress Printing Machinery Sales Forecast by Country (2025-2030) & (K Units)

Table 73. Middle East & Africa Letterpress Printing Machinery Revenue Forecast by Country (2025-2030) & (\$ millions)

Table 74. Global Letterpress Printing Machinery Sales Forecast by Type (2025-2030) & (K Units)

Table 75. Global Letterpress Printing Machinery Revenue Forecast by Type (2025-2030) & (\$ Millions)

Table 76. Global Letterpress Printing Machinery Sales Forecast by Application (2025-2030) & (K Units)

Table 77. Global Letterpress Printing Machinery Revenue Forecast by Application (2025-2030) & (\$ Millions)

Table 78. SMOOTH Machinery Basic Information, Letterpress Printing Machinery Manufacturing Base, Sales Area and Its Competitors

Table 79. SMOOTH Machinery Letterpress Printing Machinery Product Portfolios and Specifications

Table 80. SMOOTH Machinery Letterpress Printing Machinery Sales (K Units),

Revenue (\$ Million), Price (USD/Unit) and Gross Margin (2019-2024)

Table 81. SMOOTH Machinery Main Business

Table 82. SMOOTH Machinery Latest Developments

Table 83. Labelmen Basic Information, Letterpress Printing Machinery Manufacturing Base, Sales Area and Its Competitors

Table 84. Labelmen Letterpress Printing Machinery Product Portfolios and Specifications

Table 85. Labelmen Letterpress Printing Machinery Sales (K Units), Revenue (\$ Million), Price (USD/Unit) and Gross Margin (2019-2024)



Table 86. Labelmen Main Business

Table 87. Labelmen Latest Developments

Table 88. Corotec Basic Information, Letterpress Printing Machinery Manufacturing

Base, Sales Area and Its Competitors

Table 89. Corotec Letterpress Printing Machinery Product Portfolios and Specifications

Table 90. Corotec Letterpress Printing Machinery Sales (K Units), Revenue (\$ Million),

Price (USD/Unit) and Gross Margin (2019-2024)

Table 91. Corotec Main Business

Table 92. Corotec Latest Developments

Table 93. CROMA IB?RICA Basic Information, Letterpress Printing Machinery

Manufacturing Base, Sales Area and Its Competitors

Table 94. CROMA IB?RICA Letterpress Printing Machinery Product Portfolios and Specifications

Table 95. CROMA IB?RICA Letterpress Printing Machinery Sales (K Units), Revenue (\$ Million), Price (USD/Unit) and Gross Margin (2019-2024)

Table 96. CROMA IB?RICA Main Business

Table 97. CROMA IB?RICA Latest Developments

Table 98. Eidos S.p.A. Basic Information, Letterpress Printing Machinery Manufacturing Base, Sales Area and Its Competitors

Table 99. Eidos S.p.A. Letterpress Printing Machinery Product Portfolios and Specifications

Table 100. Eidos S.p.A. Letterpress Printing Machinery Sales (K Units), Revenue (\$ Million), Price (USD/Unit) and Gross Margin (2019-2024)

Table 101. Eidos S.p.A. Main Business

Table 102. Eidos S.p.A. Latest Developments

Table 103. Ernst Reiner GmbH & Co. KG Basic Information, Letterpress Printing

Machinery Manufacturing Base, Sales Area and Its Competitors

Table 104. Ernst Reiner GmbH & Co. KG Letterpress Printing Machinery Product Portfolios and Specifications

Table 105. Ernst Reiner GmbH & Co. KG Letterpress Printing Machinery Sales (K

Units), Revenue (\$ Million), Price (USD/Unit) and Gross Margin (2019-2024)

Table 106. Ernst Reiner GmbH & Co. KG Main Business

Table 107. Ernst Reiner GmbH & Co. KG Latest Developments

Table 108. GTO Basic Information, Letterpress Printing Machinery Manufacturing Base, Sales Area and Its Competitors

Table 109. GTO Letterpress Printing Machinery Product Portfolios and Specifications

Table 110. GTO Letterpress Printing Machinery Sales (K Units), Revenue (\$ Million),

Price (USD/Unit) and Gross Margin (2019-2024)

Table 111. GTO Main Business



Table 112. GTO Latest Developments

Table 113. HANWHA MACHINERY Basic Information, Letterpress Printing Machinery Manufacturing Base, Sales Area and Its Competitors

Table 114. HANWHA MACHINERY Letterpress Printing Machinery Product Portfolios and Specifications

Table 115. HANWHA MACHINERY Letterpress Printing Machinery Sales (K Units),

Revenue (\$ Million), Price (USD/Unit) and Gross Margin (2019-2024)

Table 116. HANWHA MACHINERY Main Business

Table 117. HANWHA MACHINERY Latest Developments

Table 118. Hemingstone Machinery Basic Information, Letterpress Printing Machinery Manufacturing Base, Sales Area and Its Competitors

Table 119. Hemingstone Machinery Letterpress Printing Machinery Product Portfolios and Specifications

Table 120. Hemingstone Machinery Letterpress Printing Machinery Sales (K Units),

Revenue (\$ Million), Price (USD/Unit) and Gross Margin (2019-2024)

Table 121. Hemingstone Machinery Main Business

Table 122. Hemingstone Machinery Latest Developments

Table 123. Hyplas Machinery Basic Information, Letterpress Printing Machinery

Manufacturing Base, Sales Area and Its Competitors

Table 124. Hyplas Machinery Letterpress Printing Machinery Product Portfolios and Specifications

Table 125. Hyplas Machinery Letterpress Printing Machinery Sales (K Units), Revenue

(\$ Million), Price (USD/Unit) and Gross Margin (2019-2024)

Table 126. Hyplas Machinery Main Business

Table 127. Hyplas Machinery Latest Developments

Table 128. M&R Basic Information, Letterpress Printing Machinery Manufacturing Base,

Sales Area and Its Competitors

Table 129. M&R Letterpress Printing Machinery Product Portfolios and Specifications

Table 130. M&R Letterpress Printing Machinery Sales (K Units), Revenue (\$ Million),

Price (USD/Unit) and Gross Margin (2019-2024)

Table 131. M&R Main Business

Table 132. M&R Latest Developments



### **List Of Figures**

#### **LIST OF FIGURES**

- Figure 1. Picture of Letterpress Printing Machinery
- Figure 2. Letterpress Printing Machinery Report Years Considered
- Figure 3. Research Objectives
- Figure 4. Research Methodology
- Figure 5. Research Process and Data Source
- Figure 6. Global Letterpress Printing Machinery Sales Growth Rate 2019-2030 (K Units)
- Figure 7. Global Letterpress Printing Machinery Revenue Growth Rate 2019-2030 (\$ Millions)
- Figure 8. Letterpress Printing Machinery Sales by Region (2019, 2023 & 2030) & (\$ Millions)
- Figure 9. Product Picture of Rotary Letterpress Machine
- Figure 10. Product Picture of Other
- Figure 11. Global Letterpress Printing Machinery Sales Market Share by Type in 2023
- Figure 12. Global Letterpress Printing Machinery Revenue Market Share by Type (2019-2024)
- Figure 13. Letterpress Printing Machinery Consumed in Securities
- Figure 14. Global Letterpress Printing Machinery Market: Securities (2019-2024) & (K Units)
- Figure 15. Letterpress Printing Machinery Consumed in Invitation Card
- Figure 16. Global Letterpress Printing Machinery Market: Invitation Card (2019-2024) & (K Units)
- Figure 17. Letterpress Printing Machinery Consumed in Other
- Figure 18. Global Letterpress Printing Machinery Market: Other (2019-2024) & (K Units)
- Figure 19. Global Letterpress Printing Machinery Sales Market Share by Application (2023)
- Figure 20. Global Letterpress Printing Machinery Revenue Market Share by Application in 2023
- Figure 21. Letterpress Printing Machinery Sales Market by Company in 2023 (K Units)
- Figure 22. Global Letterpress Printing Machinery Sales Market Share by Company in 2023
- Figure 23. Letterpress Printing Machinery Revenue Market by Company in 2023 (\$ Million)
- Figure 24. Global Letterpress Printing Machinery Revenue Market Share by Company in 2023
- Figure 25. Global Letterpress Printing Machinery Sales Market Share by Geographic



Region (2019-2024)

Figure 26. Global Letterpress Printing Machinery Revenue Market Share by Geographic Region in 2023

Figure 27. Americas Letterpress Printing Machinery Sales 2019-2024 (K Units)

Figure 28. Americas Letterpress Printing Machinery Revenue 2019-2024 (\$ Millions)

Figure 29. APAC Letterpress Printing Machinery Sales 2019-2024 (K Units)

Figure 30. APAC Letterpress Printing Machinery Revenue 2019-2024 (\$ Millions)

Figure 31. Europe Letterpress Printing Machinery Sales 2019-2024 (K Units)

Figure 32. Europe Letterpress Printing Machinery Revenue 2019-2024 (\$ Millions)

Figure 33. Middle East & Africa Letterpress Printing Machinery Sales 2019-2024 (K Units)

Figure 34. Middle East & Africa Letterpress Printing Machinery Revenue 2019-2024 (\$ Millions)

Figure 35. Americas Letterpress Printing Machinery Sales Market Share by Country in 2023

Figure 36. Americas Letterpress Printing Machinery Revenue Market Share by Country in 2023

Figure 37. Americas Letterpress Printing Machinery Sales Market Share by Type (2019-2024)

Figure 38. Americas Letterpress Printing Machinery Sales Market Share by Application (2019-2024)

Figure 39. United States Letterpress Printing Machinery Revenue Growth 2019-2024 (\$ Millions)

Figure 40. Canada Letterpress Printing Machinery Revenue Growth 2019-2024 (\$ Millions)

Figure 41. Mexico Letterpress Printing Machinery Revenue Growth 2019-2024 (\$ Millions)

Figure 42. Brazil Letterpress Printing Machinery Revenue Growth 2019-2024 (\$ Millions)

Figure 43. APAC Letterpress Printing Machinery Sales Market Share by Region in 2023

Figure 44. APAC Letterpress Printing Machinery Revenue Market Share by Regions in 2023

Figure 45. APAC Letterpress Printing Machinery Sales Market Share by Type (2019-2024)

Figure 46. APAC Letterpress Printing Machinery Sales Market Share by Application (2019-2024)

Figure 47. China Letterpress Printing Machinery Revenue Growth 2019-2024 (\$ Millions)

Figure 48. Japan Letterpress Printing Machinery Revenue Growth 2019-2024 (\$



#### Millions)

- Figure 49. South Korea Letterpress Printing Machinery Revenue Growth 2019-2024 (\$ Millions)
- Figure 50. Southeast Asia Letterpress Printing Machinery Revenue Growth 2019-2024 (\$ Millions)
- Figure 51. India Letterpress Printing Machinery Revenue Growth 2019-2024 (\$ Millions)
- Figure 52. Australia Letterpress Printing Machinery Revenue Growth 2019-2024 (\$ Millions)
- Figure 53. China Taiwan Letterpress Printing Machinery Revenue Growth 2019-2024 (\$ Millions)
- Figure 54. Europe Letterpress Printing Machinery Sales Market Share by Country in 2023
- Figure 55. Europe Letterpress Printing Machinery Revenue Market Share by Country in 2023
- Figure 56. Europe Letterpress Printing Machinery Sales Market Share by Type (2019-2024)
- Figure 57. Europe Letterpress Printing Machinery Sales Market Share by Application (2019-2024)
- Figure 58. Germany Letterpress Printing Machinery Revenue Growth 2019-2024 (\$ Millions)
- Figure 59. France Letterpress Printing Machinery Revenue Growth 2019-2024 (\$ Millions)
- Figure 60. UK Letterpress Printing Machinery Revenue Growth 2019-2024 (\$ Millions)
- Figure 61. Italy Letterpress Printing Machinery Revenue Growth 2019-2024 (\$ Millions)
- Figure 62. Russia Letterpress Printing Machinery Revenue Growth 2019-2024 (\$ Millions)
- Figure 63. Middle East & Africa Letterpress Printing Machinery Sales Market Share by Country in 2023
- Figure 64. Middle East & Africa Letterpress Printing Machinery Revenue Market Share by Country in 2023
- Figure 65. Middle East & Africa Letterpress Printing Machinery Sales Market Share by Type (2019-2024)
- Figure 66. Middle East & Africa Letterpress Printing Machinery Sales Market Share by Application (2019-2024)
- Figure 67. Egypt Letterpress Printing Machinery Revenue Growth 2019-2024 (\$ Millions)
- Figure 68. South Africa Letterpress Printing Machinery Revenue Growth 2019-2024 (\$ Millions)
- Figure 69. Israel Letterpress Printing Machinery Revenue Growth 2019-2024 (\$



Millions)

Figure 70. Turkey Letterpress Printing Machinery Revenue Growth 2019-2024 (\$ Millions)

Figure 71. GCC Country Letterpress Printing Machinery Revenue Growth 2019-2024 (\$ Millions)

Figure 72. Manufacturing Cost Structure Analysis of Letterpress Printing Machinery in 2023

Figure 73. Manufacturing Process Analysis of Letterpress Printing Machinery

Figure 74. Industry Chain Structure of Letterpress Printing Machinery

Figure 75. Channels of Distribution

Figure 76. Global Letterpress Printing Machinery Sales Market Forecast by Region (2025-2030)

Figure 77. Global Letterpress Printing Machinery Revenue Market Share Forecast by Region (2025-2030)

Figure 78. Global Letterpress Printing Machinery Sales Market Share Forecast by Type (2025-2030)

Figure 79. Global Letterpress Printing Machinery Revenue Market Share Forecast by Type (2025-2030)

Figure 80. Global Letterpress Printing Machinery Sales Market Share Forecast by Application (2025-2030)

Figure 81. Global Letterpress Printing Machinery Revenue Market Share Forecast by Application (2025-2030)



#### I would like to order

Product name: Global Letterpress Printing Machinery Market Growth 2024-2030

Product link: <a href="https://marketpublishers.com/r/GEAAF346EDA4EN.html">https://marketpublishers.com/r/GEAAF346EDA4EN.html</a>

Price: US\$ 3,660.00 (Single User License / Electronic Delivery)

If you want to order Corporate License or Hard Copy, please, contact our Customer

Service:

info@marketpublishers.com

### **Payment**

First name: Last name:

To pay by Credit Card (Visa, MasterCard, American Express, PayPal), please, click button on product page <a href="https://marketpublishers.com/r/GEAAF346EDA4EN.html">https://marketpublishers.com/r/GEAAF346EDA4EN.html</a>

To pay by Wire Transfer, please, fill in your contact details in the form below:

Email:	
Company:	
Address:	
City:	
Zip code:	
Country:	
Tel:	
Fax:	
Your message:	
	**All fields are required
	Custumer signature

Please, note that by ordering from marketpublishers.com you are agreeing to our Terms & Conditions at <a href="https://marketpublishers.com/docs/terms.html">https://marketpublishers.com/docs/terms.html</a>

To place an order via fax simply print this form, fill in the information below and fax the completed form to +44 20 7900 3970