

Global LED Ambiance Lights Market Growth 2023-2029

https://marketpublishers.com/r/G967C61FFA71EN.html

Date: November 2023

Pages: 119

Price: US\$ 3,660.00 (Single User License)

ID: G967C61FFA71EN

Abstracts

The report requires updating with new data and is sent in 48 hours after order is placed.

According to our LPI (LP Information) latest study, the global LED Ambiance Lights market size was valued at US\$ million in 2022. With growing demand in downstream market, the LED Ambiance Lights is forecast to a readjusted size of US\$ million by 2029 with a CAGR of % during review period.

The research report highlights the growth potential of the global LED Ambiance Lights market. LED Ambiance Lights are expected to show stable growth in the future market. However, product differentiation, reducing costs, and supply chain optimization remain crucial for the widespread adoption of LED Ambiance Lights. Market players need to invest in research and development, forge strategic partnerships, and align their offerings with evolving consumer preferences to capitalize on the immense opportunities presented by the LED Ambiance Lights market.

Key Features:

The report on LED Ambiance Lights market reflects various aspects and provide valuable insights into the industry.

Market Size and Growth: The research report provide an overview of the current size and growth of the LED Ambiance Lights market. It may include historical data, market segmentation by Type (e.g., Light Strip, Light Bulb), and regional breakdowns.

Market Drivers and Challenges: The report can identify and analyse the factors driving the growth of the LED Ambiance Lights market, such as government regulations,



environmental concerns, technological advancements, and changing consumer preferences. It can also highlight the challenges faced by the industry, including infrastructure limitations, range anxiety, and high upfront costs.

Competitive Landscape: The research report provides analysis of the competitive landscape within the LED Ambiance Lights market. It includes profiles of key players, their market share, strategies, and product offerings. The report can also highlight emerging players and their potential impact on the market.

Technological Developments: The research report can delve into the latest technological developments in the LED Ambiance Lights industry. This include advancements in LED Ambiance Lights technology, LED Ambiance Lights new entrants, LED Ambiance Lights new investment, and other innovations that are shaping the future of LED Ambiance Lights.

Downstream Procumbent Preference: The report can shed light on customer procumbent behaviour and adoption trends in the LED Ambiance Lights market. It includes factors influencing customer 'purchasing decisions, preferences for LED Ambiance Lights product.

Government Policies and Incentives: The research report analyse the impact of government policies and incentives on the LED Ambiance Lights market. This may include an assessment of regulatory frameworks, subsidies, tax incentives, and other measures aimed at promoting LED Ambiance Lights market. The report also evaluates the effectiveness of these policies in driving market growth.

Environmental Impact and Sustainability: The research report assess the environmental impact and sustainability aspects of the LED Ambiance Lights market.

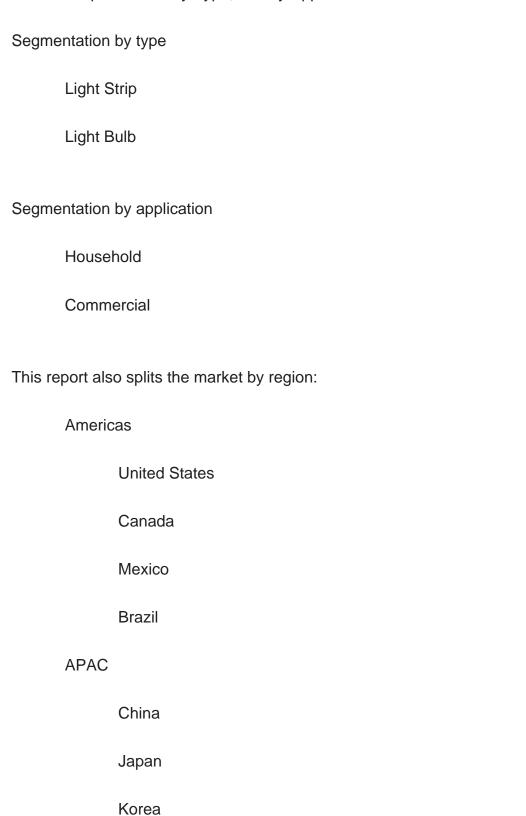
Market Forecasts and Future Outlook: Based on the analysis conducted, the research report provide market forecasts and outlook for the LED Ambiance Lights industry. This includes projections of market size, growth rates, regional trends, and predictions on technological advancements and policy developments.

Recommendations and Opportunities: The report conclude with recommendations for industry stakeholders, policymakers, and investors. It highlights potential opportunities for market players to capitalize on emerging trends, overcome challenges, and contribute to the growth and development of the LED Ambiance Lights market.




Market Segmentation:

LED Ambiance Lights market is split by Type and by Application. For the period 2018-2029, the growth among segments provides accurate calculations and forecasts for consumption value by Type, and by Application in terms of volume and value.





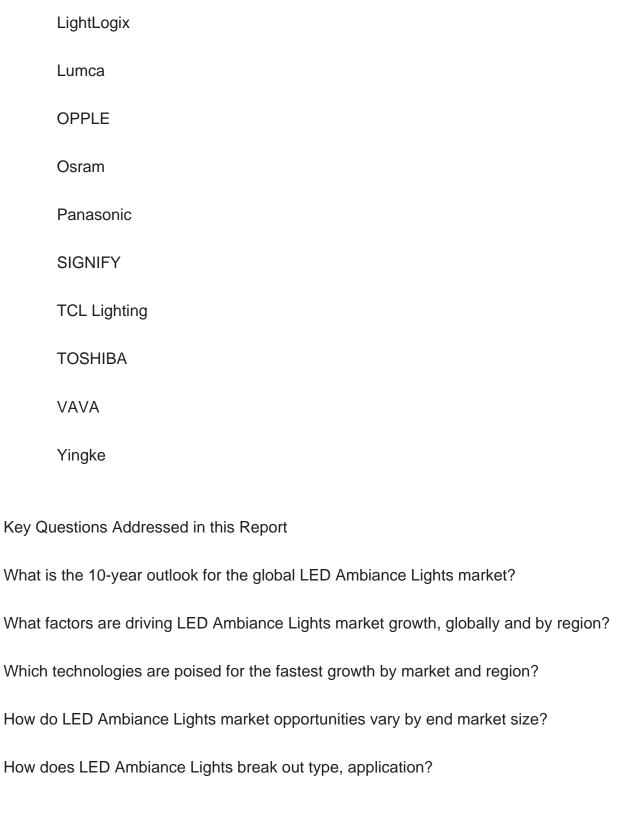


The below companies that are profiled have been selected based on inputs gathered from primary experts and analyzing the company's coverage, product portfolio, its market penetration.

GE Lighting

GUANYA







Contents

1 SCOPE OF THE REPORT

- 1.1 Market Introduction
- 1.2 Years Considered
- 1.3 Research Objectives
- 1.4 Market Research Methodology
- 1.5 Research Process and Data Source
- 1.6 Economic Indicators
- 1.7 Currency Considered
- 1.8 Market Estimation Caveats

2 EXECUTIVE SUMMARY

- 2.1 World Market Overview
 - 2.1.1 Global LED Ambiance Lights Annual Sales 2018-2029
- 2.1.2 World Current & Future Analysis for LED Ambiance Lights by Geographic Region, 2018, 2022 & 2029
- 2.1.3 World Current & Future Analysis for LED Ambiance Lights by Country/Region, 2018, 2022 & 2029
- 2.2 LED Ambiance Lights Segment by Type
 - 2.2.1 Light Strip
 - 2.2.2 Light Bulb
- 2.3 LED Ambiance Lights Sales by Type
- 2.3.1 Global LED Ambiance Lights Sales Market Share by Type (2018-2023)
- 2.3.2 Global LED Ambiance Lights Revenue and Market Share by Type (2018-2023)
- 2.3.3 Global LED Ambiance Lights Sale Price by Type (2018-2023)
- 2.4 LED Ambiance Lights Segment by Application
 - 2.4.1 Household
 - 2.4.2 Commercial
- 2.5 LED Ambiance Lights Sales by Application
 - 2.5.1 Global LED Ambiance Lights Sale Market Share by Application (2018-2023)
- 2.5.2 Global LED Ambiance Lights Revenue and Market Share by Application (2018-2023)
- 2.5.3 Global LED Ambiance Lights Sale Price by Application (2018-2023)

3 GLOBAL LED AMBIANCE LIGHTS BY COMPANY



- 3.1 Global LED Ambiance Lights Breakdown Data by Company
 - 3.1.1 Global LED Ambiance Lights Annual Sales by Company (2018-2023)
 - 3.1.2 Global LED Ambiance Lights Sales Market Share by Company (2018-2023)
- 3.2 Global LED Ambiance Lights Annual Revenue by Company (2018-2023)
 - 3.2.1 Global LED Ambiance Lights Revenue by Company (2018-2023)
- 3.2.2 Global LED Ambiance Lights Revenue Market Share by Company (2018-2023)
- 3.3 Global LED Ambiance Lights Sale Price by Company
- 3.4 Key Manufacturers LED Ambiance Lights Producing Area Distribution, Sales Area, Product Type
 - 3.4.1 Key Manufacturers LED Ambiance Lights Product Location Distribution
 - 3.4.2 Players LED Ambiance Lights Products Offered
- 3.5 Market Concentration Rate Analysis
 - 3.5.1 Competition Landscape Analysis
 - 3.5.2 Concentration Ratio (CR3, CR5 and CR10) & (2018-2023)
- 3.6 New Products and Potential Entrants
- 3.7 Mergers & Acquisitions, Expansion

4 WORLD HISTORIC REVIEW FOR LED AMBIANCE LIGHTS BY GEOGRAPHIC REGION

- 4.1 World Historic LED Ambiance Lights Market Size by Geographic Region (2018-2023)
 - 4.1.1 Global LED Ambiance Lights Annual Sales by Geographic Region (2018-2023)
- 4.1.2 Global LED Ambiance Lights Annual Revenue by Geographic Region (2018-2023)
- 4.2 World Historic LED Ambiance Lights Market Size by Country/Region (2018-2023)
- 4.2.1 Global LED Ambiance Lights Annual Sales by Country/Region (2018-2023)
- 4.2.2 Global LED Ambiance Lights Annual Revenue by Country/Region (2018-2023)
- 4.3 Americas LED Ambiance Lights Sales Growth
- 4.4 APAC LED Ambiance Lights Sales Growth
- 4.5 Europe LED Ambiance Lights Sales Growth
- 4.6 Middle East & Africa LED Ambiance Lights Sales Growth

5 AMERICAS

- 5.1 Americas LED Ambiance Lights Sales by Country
 - 5.1.1 Americas LED Ambiance Lights Sales by Country (2018-2023)
- 5.1.2 Americas LED Ambiance Lights Revenue by Country (2018-2023)
- 5.2 Americas LED Ambiance Lights Sales by Type



- 5.3 Americas LED Ambiance Lights Sales by Application
- 5.4 United States
- 5.5 Canada
- 5.6 Mexico
- 5.7 Brazil

6 APAC

- 6.1 APAC LED Ambiance Lights Sales by Region
 - 6.1.1 APAC LED Ambiance Lights Sales by Region (2018-2023)
 - 6.1.2 APAC LED Ambiance Lights Revenue by Region (2018-2023)
- 6.2 APAC LED Ambiance Lights Sales by Type
- 6.3 APAC LED Ambiance Lights Sales by Application
- 6.4 China
- 6.5 Japan
- 6.6 South Korea
- 6.7 Southeast Asia
- 6.8 India
- 6.9 Australia
- 6.10 China Taiwan

7 EUROPE

- 7.1 Europe LED Ambiance Lights by Country
- 7.1.1 Europe LED Ambiance Lights Sales by Country (2018-2023)
- 7.1.2 Europe LED Ambiance Lights Revenue by Country (2018-2023)
- 7.2 Europe LED Ambiance Lights Sales by Type
- 7.3 Europe LED Ambiance Lights Sales by Application
- 7.4 Germany
- 7.5 France
- 7.6 UK
- 7.7 Italy
- 7.8 Russia

8 MIDDLE EAST & AFRICA

- 8.1 Middle East & Africa LED Ambiance Lights by Country
- 8.1.1 Middle East & Africa LED Ambiance Lights Sales by Country (2018-2023)
- 8.1.2 Middle East & Africa LED Ambiance Lights Revenue by Country (2018-2023)



- 8.2 Middle East & Africa LED Ambiance Lights Sales by Type
- 8.3 Middle East & Africa LED Ambiance Lights Sales by Application
- 8.4 Egypt
- 8.5 South Africa
- 8.6 Israel
- 8.7 Turkey
- 8.8 GCC Countries

9 MARKET DRIVERS, CHALLENGES AND TRENDS

- 9.1 Market Drivers & Growth Opportunities
- 9.2 Market Challenges & Risks
- 9.3 Industry Trends

10 MANUFACTURING COST STRUCTURE ANALYSIS

- 10.1 Raw Material and Suppliers
- 10.2 Manufacturing Cost Structure Analysis of LED Ambiance Lights
- 10.3 Manufacturing Process Analysis of LED Ambiance Lights
- 10.4 Industry Chain Structure of LED Ambiance Lights

11 MARKETING, DISTRIBUTORS AND CUSTOMER

- 11.1 Sales Channel
 - 11.1.1 Direct Channels
 - 11.1.2 Indirect Channels
- 11.2 LED Ambiance Lights Distributors
- 11.3 LED Ambiance Lights Customer

12 WORLD FORECAST REVIEW FOR LED AMBIANCE LIGHTS BY GEOGRAPHIC REGION

- 12.1 Global LED Ambiance Lights Market Size Forecast by Region
 - 12.1.1 Global LED Ambiance Lights Forecast by Region (2024-2029)
 - 12.1.2 Global LED Ambiance Lights Annual Revenue Forecast by Region (2024-2029)
- 12.2 Americas Forecast by Country
- 12.3 APAC Forecast by Region
- 12.4 Europe Forecast by Country
- 12.5 Middle East & Africa Forecast by Country



- 12.6 Global LED Ambiance Lights Forecast by Type
- 12.7 Global LED Ambiance Lights Forecast by Application

13 KEY PLAYERS ANALYSIS

- 13.1 GE Lighting
 - 13.1.1 GE Lighting Company Information
- 13.1.2 GE Lighting LED Ambiance Lights Product Portfolios and Specifications
- 13.1.3 GE Lighting LED Ambiance Lights Sales, Revenue, Price and Gross Margin (2018-2023)
 - 13.1.4 GE Lighting Main Business Overview
 - 13.1.5 GE Lighting Latest Developments
- 13.2 GUANYA
 - 13.2.1 GUANYA Company Information
 - 13.2.2 GUANYA LED Ambiance Lights Product Portfolios and Specifications
- 13.2.3 GUANYA LED Ambiance Lights Sales, Revenue, Price and Gross Margin (2018-2023)
 - 13.2.4 GUANYA Main Business Overview
 - 13.2.5 GUANYA Latest Developments
- 13.3 LightLogix
 - 13.3.1 LightLogix Company Information
 - 13.3.2 LightLogix LED Ambiance Lights Product Portfolios and Specifications
- 13.3.3 LightLogix LED Ambiance Lights Sales, Revenue, Price and Gross Margin (2018-2023)
 - 13.3.4 LightLogix Main Business Overview
 - 13.3.5 LightLogix Latest Developments
- 13.4 Lumca
 - 13.4.1 Lumca Company Information
 - 13.4.2 Lumca LED Ambiance Lights Product Portfolios and Specifications
- 13.4.3 Lumca LED Ambiance Lights Sales, Revenue, Price and Gross Margin (2018-2023)
 - 13.4.4 Lumca Main Business Overview
 - 13.4.5 Lumca Latest Developments
- **13.5 OPPLE**
 - 13.5.1 OPPLE Company Information
 - 13.5.2 OPPLE LED Ambiance Lights Product Portfolios and Specifications
- 13.5.3 OPPLE LED Ambiance Lights Sales, Revenue, Price and Gross Margin (2018-2023)
- 13.5.4 OPPLE Main Business Overview



13.5.5 OPPLE Latest Developments

13.6 Osram

- 13.6.1 Osram Company Information
- 13.6.2 Osram LED Ambiance Lights Product Portfolios and Specifications
- 13.6.3 Osram LED Ambiance Lights Sales, Revenue, Price and Gross Margin (2018-2023)
 - 13.6.4 Osram Main Business Overview
 - 13.6.5 Osram Latest Developments
- 13.7 Panasonic
 - 13.7.1 Panasonic Company Information
 - 13.7.2 Panasonic LED Ambiance Lights Product Portfolios and Specifications
- 13.7.3 Panasonic LED Ambiance Lights Sales, Revenue, Price and Gross Margin (2018-2023)
 - 13.7.4 Panasonic Main Business Overview
 - 13.7.5 Panasonic Latest Developments

13.8 SIGNIFY

- 13.8.1 SIGNIFY Company Information
- 13.8.2 SIGNIFY LED Ambiance Lights Product Portfolios and Specifications
- 13.8.3 SIGNIFY LED Ambiance Lights Sales, Revenue, Price and Gross Margin (2018-2023)
 - 13.8.4 SIGNIFY Main Business Overview
 - 13.8.5 SIGNIFY Latest Developments
- 13.9 TCL Lighting
 - 13.9.1 TCL Lighting Company Information
 - 13.9.2 TCL Lighting LED Ambiance Lights Product Portfolios and Specifications
- 13.9.3 TCL Lighting LED Ambiance Lights Sales, Revenue, Price and Gross Margin (2018-2023)
 - 13.9.4 TCL Lighting Main Business Overview
 - 13.9.5 TCL Lighting Latest Developments
- 13.10 TOSHIBA
 - 13.10.1 TOSHIBA Company Information
 - 13.10.2 TOSHIBA LED Ambiance Lights Product Portfolios and Specifications
- 13.10.3 TOSHIBA LED Ambiance Lights Sales, Revenue, Price and Gross Margin (2018-2023)
 - 13.10.4 TOSHIBA Main Business Overview
 - 13.10.5 TOSHIBA Latest Developments
- 13.11 VAVA
- 13.11.1 VAVA Company Information
- 13.11.2 VAVA LED Ambiance Lights Product Portfolios and Specifications



- 13.11.3 VAVA LED Ambiance Lights Sales, Revenue, Price and Gross Margin (2018-2023)
 - 13.11.4 VAVA Main Business Overview
 - 13.11.5 VAVA Latest Developments
- 13.12 Yingke
 - 13.12.1 Yingke Company Information
 - 13.12.2 Yingke LED Ambiance Lights Product Portfolios and Specifications
- 13.12.3 Yingke LED Ambiance Lights Sales, Revenue, Price and Gross Margin (2018-2023)
 - 13.12.4 Yingke Main Business Overview
 - 13.12.5 Yingke Latest Developments

14 RESEARCH FINDINGS AND CONCLUSION



List Of Tables

LIST OF TABLES

- Table 1. LED Ambiance Lights Annual Sales CAGR by Geographic Region (2018, 2022 & 2029) & (\$ millions)
- Table 2. LED Ambiance Lights Annual Sales CAGR by Country/Region (2018, 2022 & 2029) & (\$ millions)
- Table 3. Major Players of Light Strip
- Table 4. Major Players of Light Bulb
- Table 5. Global LED Ambiance Lights Sales by Type (2018-2023) & (K Units)
- Table 6. Global LED Ambiance Lights Sales Market Share by Type (2018-2023)
- Table 7. Global LED Ambiance Lights Revenue by Type (2018-2023) & (\$ million)
- Table 8. Global LED Ambiance Lights Revenue Market Share by Type (2018-2023)
- Table 9. Global LED Ambiance Lights Sale Price by Type (2018-2023) & (US\$/Unit)
- Table 10. Global LED Ambiance Lights Sales by Application (2018-2023) & (K Units)
- Table 11. Global LED Ambiance Lights Sales Market Share by Application (2018-2023)
- Table 12. Global LED Ambiance Lights Revenue by Application (2018-2023)
- Table 13. Global LED Ambiance Lights Revenue Market Share by Application (2018-2023)
- Table 14. Global LED Ambiance Lights Sale Price by Application (2018-2023) & (US\$/Unit)
- Table 15. Global LED Ambiance Lights Sales by Company (2018-2023) & (K Units)
- Table 16. Global LED Ambiance Lights Sales Market Share by Company (2018-2023)
- Table 17. Global LED Ambiance Lights Revenue by Company (2018-2023) (\$ Millions)
- Table 18. Global LED Ambiance Lights Revenue Market Share by Company (2018-2023)
- Table 19. Global LED Ambiance Lights Sale Price by Company (2018-2023) & (US\$/Unit)
- Table 20. Key Manufacturers LED Ambiance Lights Producing Area Distribution and Sales Area
- Table 21. Players LED Ambiance Lights Products Offered
- Table 22. LED Ambiance Lights Concentration Ratio (CR3, CR5 and CR10) & (2018-2023)
- Table 23. New Products and Potential Entrants
- Table 24. Mergers & Acquisitions, Expansion
- Table 25. Global LED Ambiance Lights Sales by Geographic Region (2018-2023) & (K Units)
- Table 26. Global LED Ambiance Lights Sales Market Share Geographic Region



(2018-2023)

- Table 27. Global LED Ambiance Lights Revenue by Geographic Region (2018-2023) & (\$ millions)
- Table 28. Global LED Ambiance Lights Revenue Market Share by Geographic Region (2018-2023)
- Table 29. Global LED Ambiance Lights Sales by Country/Region (2018-2023) & (K Units)
- Table 30. Global LED Ambiance Lights Sales Market Share by Country/Region (2018-2023)
- Table 31. Global LED Ambiance Lights Revenue by Country/Region (2018-2023) & (\$ millions)
- Table 32. Global LED Ambiance Lights Revenue Market Share by Country/Region (2018-2023)
- Table 33. Americas LED Ambiance Lights Sales by Country (2018-2023) & (K Units)
- Table 34. Americas LED Ambiance Lights Sales Market Share by Country (2018-2023)
- Table 35. Americas LED Ambiance Lights Revenue by Country (2018-2023) & (\$ Millions)
- Table 36. Americas LED Ambiance Lights Revenue Market Share by Country (2018-2023)
- Table 37. Americas LED Ambiance Lights Sales by Type (2018-2023) & (K Units)
- Table 38. Americas LED Ambiance Lights Sales by Application (2018-2023) & (K Units)
- Table 39. APAC LED Ambiance Lights Sales by Region (2018-2023) & (K Units)
- Table 40. APAC LED Ambiance Lights Sales Market Share by Region (2018-2023)
- Table 41. APAC LED Ambiance Lights Revenue by Region (2018-2023) & (\$ Millions)
- Table 42. APAC LED Ambiance Lights Revenue Market Share by Region (2018-2023)
- Table 43. APAC LED Ambiance Lights Sales by Type (2018-2023) & (K Units)
- Table 44. APAC LED Ambiance Lights Sales by Application (2018-2023) & (K Units)
- Table 45. Europe LED Ambiance Lights Sales by Country (2018-2023) & (K Units)
- Table 46. Europe LED Ambiance Lights Sales Market Share by Country (2018-2023)
- Table 47. Europe LED Ambiance Lights Revenue by Country (2018-2023) & (\$ Millions)
- Table 48. Europe LED Ambiance Lights Revenue Market Share by Country (2018-2023)
- Table 49. Europe LED Ambiance Lights Sales by Type (2018-2023) & (K Units)
- Table 50. Europe LED Ambiance Lights Sales by Application (2018-2023) & (K Units)
- Table 51. Middle East & Africa LED Ambiance Lights Sales by Country (2018-2023) & (K Units)
- Table 52. Middle East & Africa LED Ambiance Lights Sales Market Share by Country (2018-2023)
- Table 53. Middle East & Africa LED Ambiance Lights Revenue by Country (2018-2023) & (\$ Millions)



- Table 54. Middle East & Africa LED Ambiance Lights Revenue Market Share by Country (2018-2023)
- Table 55. Middle East & Africa LED Ambiance Lights Sales by Type (2018-2023) & (K Units)
- Table 56. Middle East & Africa LED Ambiance Lights Sales by Application (2018-2023) & (K Units)
- Table 57. Key Market Drivers & Growth Opportunities of LED Ambiance Lights
- Table 58. Key Market Challenges & Risks of LED Ambiance Lights
- Table 59. Key Industry Trends of LED Ambiance Lights
- Table 60. LED Ambiance Lights Raw Material
- Table 61. Key Suppliers of Raw Materials
- Table 62. LED Ambiance Lights Distributors List
- Table 63. LED Ambiance Lights Customer List
- Table 64. Global LED Ambiance Lights Sales Forecast by Region (2024-2029) & (K Units)
- Table 65. Global LED Ambiance Lights Revenue Forecast by Region (2024-2029) & (\$ millions)
- Table 66. Americas LED Ambiance Lights Sales Forecast by Country (2024-2029) & (K Units)
- Table 67. Americas LED Ambiance Lights Revenue Forecast by Country (2024-2029) & (\$ millions)
- Table 68. APAC LED Ambiance Lights Sales Forecast by Region (2024-2029) & (K Units)
- Table 69. APAC LED Ambiance Lights Revenue Forecast by Region (2024-2029) & (\$ millions)
- Table 70. Europe LED Ambiance Lights Sales Forecast by Country (2024-2029) & (K Units)
- Table 71. Europe LED Ambiance Lights Revenue Forecast by Country (2024-2029) & (\$ millions)
- Table 72. Middle East & Africa LED Ambiance Lights Sales Forecast by Country (2024-2029) & (K Units)
- Table 73. Middle East & Africa LED Ambiance Lights Revenue Forecast by Country (2024-2029) & (\$ millions)
- Table 74. Global LED Ambiance Lights Sales Forecast by Type (2024-2029) & (K Units)
- Table 75. Global LED Ambiance Lights Revenue Forecast by Type (2024-2029) & (\$ Millions)
- Table 76. Global LED Ambiance Lights Sales Forecast by Application (2024-2029) & (K Units)
- Table 77. Global LED Ambiance Lights Revenue Forecast by Application (2024-2029) &



(\$ Millions)

Table 78. GE Lighting Basic Information, LED Ambiance Lights Manufacturing Base, Sales Area and Its Competitors

Table 79. GE Lighting LED Ambiance Lights Product Portfolios and Specifications

Table 80. GE Lighting LED Ambiance Lights Sales (K Units), Revenue (\$ Million), Price (US\$/Unit) and Gross Margin (2018-2023)

Table 81. GE Lighting Main Business

Table 82. GE Lighting Latest Developments

Table 83. GUANYA Basic Information, LED Ambiance Lights Manufacturing Base,

Sales Area and Its Competitors

Table 84. GUANYA LED Ambiance Lights Product Portfolios and Specifications

Table 85. GUANYA LED Ambiance Lights Sales (K Units), Revenue (\$ Million), Price (US\$/Unit) and Gross Margin (2018-2023)

Table 86. GUANYA Main Business

Table 87. GUANYA Latest Developments

Table 88. LightLogix Basic Information, LED Ambiance Lights Manufacturing Base,

Sales Area and Its Competitors

Table 89. LightLogix LED Ambiance Lights Product Portfolios and Specifications

Table 90. LightLogix LED Ambiance Lights Sales (K Units), Revenue (\$ Million), Price (US\$/Unit) and Gross Margin (2018-2023)

Table 91. LightLogix Main Business

Table 92. LightLogix Latest Developments

Table 93. Lumca Basic Information, LED Ambiance Lights Manufacturing Base, Sales Area and Its Competitors

Table 94. Lumca LED Ambiance Lights Product Portfolios and Specifications

Table 95. Lumca LED Ambiance Lights Sales (K Units), Revenue (\$ Million), Price (US\$/Unit) and Gross Margin (2018-2023)

Table 96. Lumca Main Business

Table 97. Lumca Latest Developments

Table 98. OPPLE Basic Information, LED Ambiance Lights Manufacturing Base, Sales Area and Its Competitors

Table 99. OPPLE LED Ambiance Lights Product Portfolios and Specifications

Table 100. OPPLE LED Ambiance Lights Sales (K Units), Revenue (\$ Million), Price (US\$/Unit) and Gross Margin (2018-2023)

Table 101. OPPLE Main Business

Table 102. OPPLE Latest Developments

Table 103. Osram Basic Information, LED Ambiance Lights Manufacturing Base, Sales Area and Its Competitors

Table 104. Osram LED Ambiance Lights Product Portfolios and Specifications



Table 105. Osram LED Ambiance Lights Sales (K Units), Revenue (\$ Million), Price (US\$/Unit) and Gross Margin (2018-2023)

Table 106. Osram Main Business

Table 107. Osram Latest Developments

Table 108. Panasonic Basic Information, LED Ambiance Lights Manufacturing Base,

Sales Area and Its Competitors

Table 109. Panasonic LED Ambiance Lights Product Portfolios and Specifications

Table 110. Panasonic LED Ambiance Lights Sales (K Units), Revenue (\$ Million), Price

(US\$/Unit) and Gross Margin (2018-2023)

Table 111. Panasonic Main Business

Table 112. Panasonic Latest Developments

Table 113. SIGNIFY Basic Information, LED Ambiance Lights Manufacturing Base,

Sales Area and Its Competitors

Table 114. SIGNIFY LED Ambiance Lights Product Portfolios and Specifications

Table 115. SIGNIFY LED Ambiance Lights Sales (K Units), Revenue (\$ Million), Price

(US\$/Unit) and Gross Margin (2018-2023)

Table 116. SIGNIFY Main Business

Table 117. SIGNIFY Latest Developments

Table 118. TCL Lighting Basic Information, LED Ambiance Lights Manufacturing Base,

Sales Area and Its Competitors

Table 119. TCL Lighting LED Ambiance Lights Product Portfolios and Specifications

Table 120. TCL Lighting LED Ambiance Lights Sales (K Units), Revenue (\$ Million),

Price (US\$/Unit) and Gross Margin (2018-2023)

Table 121. TCL Lighting Main Business

Table 122. TCL Lighting Latest Developments

Table 123. TOSHIBA Basic Information, LED Ambiance Lights Manufacturing Base,

Sales Area and Its Competitors

Table 124. TOSHIBA LED Ambiance Lights Product Portfolios and Specifications

Table 125. TOSHIBA LED Ambiance Lights Sales (K Units), Revenue (\$ Million), Price

(US\$/Unit) and Gross Margin (2018-2023)

Table 126. TOSHIBA Main Business

Table 127. TOSHIBA Latest Developments

Table 128. VAVA Basic Information, LED Ambiance Lights Manufacturing Base, Sales

Area and Its Competitors

Table 129. VAVA LED Ambiance Lights Product Portfolios and Specifications

Table 130. VAVA LED Ambiance Lights Sales (K Units), Revenue (\$ Million), Price

(US\$/Unit) and Gross Margin (2018-2023)

Table 131. VAVA Main Business

Table 132. VAVA Latest Developments



Table 133. Yingke Basic Information, LED Ambiance Lights Manufacturing Base, Sales Area and Its Competitors

Table 134. Yingke LED Ambiance Lights Product Portfolios and Specifications

Table 135. Yingke LED Ambiance Lights Sales (K Units), Revenue (\$ Million), Price (US\$/Unit) and Gross Margin (2018-2023)

Table 136. Yingke Main Business

Table 137. Yingke Latest Developments



List Of Figures

LIST OF FIGURES

- Figure 1. Picture of LED Ambiance Lights
- Figure 2. LED Ambiance Lights Report Years Considered
- Figure 3. Research Objectives
- Figure 4. Research Methodology
- Figure 5. Research Process and Data Source
- Figure 6. Global LED Ambiance Lights Sales Growth Rate 2018-2029 (K Units)
- Figure 7. Global LED Ambiance Lights Revenue Growth Rate 2018-2029 (\$ Millions)
- Figure 8. LED Ambiance Lights Sales by Region (2018, 2022 & 2029) & (\$ Millions)
- Figure 9. Product Picture of Light Strip
- Figure 10. Product Picture of Light Bulb
- Figure 11. Global LED Ambiance Lights Sales Market Share by Type in 2022
- Figure 12. Global LED Ambiance Lights Revenue Market Share by Type (2018-2023)
- Figure 13. LED Ambiance Lights Consumed in Household
- Figure 14. Global LED Ambiance Lights Market: Household (2018-2023) & (K Units)
- Figure 15. LED Ambiance Lights Consumed in Commercial
- Figure 16. Global LED Ambiance Lights Market: Commercial (2018-2023) & (K Units)
- Figure 17. Global LED Ambiance Lights Sales Market Share by Application (2022)
- Figure 18. Global LED Ambiance Lights Revenue Market Share by Application in 2022
- Figure 19. LED Ambiance Lights Sales Market by Company in 2022 (K Units)
- Figure 20. Global LED Ambiance Lights Sales Market Share by Company in 2022
- Figure 21. LED Ambiance Lights Revenue Market by Company in 2022 (\$ Million)
- Figure 22. Global LED Ambiance Lights Revenue Market Share by Company in 2022
- Figure 23. Global LED Ambiance Lights Sales Market Share by Geographic Region (2018-2023)
- Figure 24. Global LED Ambiance Lights Revenue Market Share by Geographic Region in 2022
- Figure 25. Americas LED Ambiance Lights Sales 2018-2023 (K Units)
- Figure 26. Americas LED Ambiance Lights Revenue 2018-2023 (\$ Millions)
- Figure 27. APAC LED Ambiance Lights Sales 2018-2023 (K Units)
- Figure 28. APAC LED Ambiance Lights Revenue 2018-2023 (\$ Millions)
- Figure 29. Europe LED Ambiance Lights Sales 2018-2023 (K Units)
- Figure 30. Europe LED Ambiance Lights Revenue 2018-2023 (\$ Millions)
- Figure 31. Middle East & Africa LED Ambiance Lights Sales 2018-2023 (K Units)
- Figure 32. Middle East & Africa LED Ambiance Lights Revenue 2018-2023 (\$ Millions)
- Figure 33. Americas LED Ambiance Lights Sales Market Share by Country in 2022



- Figure 34. Americas LED Ambiance Lights Revenue Market Share by Country in 2022
- Figure 35. Americas LED Ambiance Lights Sales Market Share by Type (2018-2023)
- Figure 36. Americas LED Ambiance Lights Sales Market Share by Application (2018-2023)
- Figure 37. United States LED Ambiance Lights Revenue Growth 2018-2023 (\$ Millions)
- Figure 38. Canada LED Ambiance Lights Revenue Growth 2018-2023 (\$ Millions)
- Figure 39. Mexico LED Ambiance Lights Revenue Growth 2018-2023 (\$ Millions)
- Figure 40. Brazil LED Ambiance Lights Revenue Growth 2018-2023 (\$ Millions)
- Figure 41. APAC LED Ambiance Lights Sales Market Share by Region in 2022
- Figure 42. APAC LED Ambiance Lights Revenue Market Share by Regions in 2022
- Figure 43. APAC LED Ambiance Lights Sales Market Share by Type (2018-2023)
- Figure 44. APAC LED Ambiance Lights Sales Market Share by Application (2018-2023)
- Figure 45. China LED Ambiance Lights Revenue Growth 2018-2023 (\$ Millions)
- Figure 46. Japan LED Ambiance Lights Revenue Growth 2018-2023 (\$ Millions)
- Figure 47. South Korea LED Ambiance Lights Revenue Growth 2018-2023 (\$ Millions)
- Figure 48. Southeast Asia LED Ambiance Lights Revenue Growth 2018-2023 (\$ Millions)
- Figure 49. India LED Ambiance Lights Revenue Growth 2018-2023 (\$ Millions)
- Figure 50. Australia LED Ambiance Lights Revenue Growth 2018-2023 (\$ Millions)
- Figure 51. China Taiwan LED Ambiance Lights Revenue Growth 2018-2023 (\$ Millions)
- Figure 52. Europe LED Ambiance Lights Sales Market Share by Country in 2022
- Figure 53. Europe LED Ambiance Lights Revenue Market Share by Country in 2022
- Figure 54. Europe LED Ambiance Lights Sales Market Share by Type (2018-2023)
- Figure 55. Europe LED Ambiance Lights Sales Market Share by Application (2018-2023)
- Figure 56. Germany LED Ambiance Lights Revenue Growth 2018-2023 (\$ Millions)
- Figure 57. France LED Ambiance Lights Revenue Growth 2018-2023 (\$ Millions)
- Figure 58. UK LED Ambiance Lights Revenue Growth 2018-2023 (\$ Millions)
- Figure 59. Italy LED Ambiance Lights Revenue Growth 2018-2023 (\$ Millions)
- Figure 60. Russia LED Ambiance Lights Revenue Growth 2018-2023 (\$ Millions)
- Figure 61. Middle East & Africa LED Ambiance Lights Sales Market Share by Country in 2022
- Figure 62. Middle East & Africa LED Ambiance Lights Revenue Market Share by Country in 2022
- Figure 63. Middle East & Africa LED Ambiance Lights Sales Market Share by Type (2018-2023)
- Figure 64. Middle East & Africa LED Ambiance Lights Sales Market Share by Application (2018-2023)
- Figure 65. Egypt LED Ambiance Lights Revenue Growth 2018-2023 (\$ Millions)



- Figure 66. South Africa LED Ambiance Lights Revenue Growth 2018-2023 (\$ Millions)
- Figure 67. Israel LED Ambiance Lights Revenue Growth 2018-2023 (\$ Millions)
- Figure 68. Turkey LED Ambiance Lights Revenue Growth 2018-2023 (\$ Millions)
- Figure 69. GCC Country LED Ambiance Lights Revenue Growth 2018-2023 (\$ Millions)
- Figure 70. Manufacturing Cost Structure Analysis of LED Ambiance Lights in 2022
- Figure 71. Manufacturing Process Analysis of LED Ambiance Lights
- Figure 72. Industry Chain Structure of LED Ambiance Lights
- Figure 73. Channels of Distribution
- Figure 74. Global LED Ambiance Lights Sales Market Forecast by Region (2024-2029)
- Figure 75. Global LED Ambiance Lights Revenue Market Share Forecast by Region (2024-2029)
- Figure 76. Global LED Ambiance Lights Sales Market Share Forecast by Type (2024-2029)
- Figure 77. Global LED Ambiance Lights Revenue Market Share Forecast by Type (2024-2029)
- Figure 78. Global LED Ambiance Lights Sales Market Share Forecast by Application (2024-2029)
- Figure 79. Global LED Ambiance Lights Revenue Market Share Forecast by Application (2024-2029)



I would like to order

Product name: Global LED Ambiance Lights Market Growth 2023-2029

Product link: https://marketpublishers.com/r/G967C61FFA71EN.html

Price: US\$ 3,660.00 (Single User License / Electronic Delivery)

If you want to order Corporate License or Hard Copy, please, contact our Customer

Service:

info@marketpublishers.com

Payment

To pay by Credit Card (Visa, MasterCard, American Express, PayPal), please, click button on product page https://marketpublishers.com/r/G967C61FFA71EN.html

To pay by Wire Transfer, please, fill in your contact details in the form below:

First name:		
Last name:		
Email:		
Company:		
Address:		
City:		
Zip code:		
Country:		
Tel:		
Fax:		
Your message:		
	**All fields are required	
	Custumer signature	

Please, note that by ordering from marketpublishers.com you are agreeing to our Terms & Conditions at https://marketpublishers.com/docs/terms.html

To place an order via fax simply print this form, fill in the information below and fax the completed form to +44 20 7900 3970