

Global Lawn and Garden Equipment Market Growth 2024-2030

https://marketpublishers.com/r/GA1C00CBBFCEN.html

Date: January 2024

Pages: 152

Price: US\$ 3,660.00 (Single User License)

ID: GA1C00CBBFCEN

Abstracts

The report requires updating with new data and is sent in 48 hours after order is placed.

According to our LPI (LP Information) latest study, the global Lawn and Garden Equipment market size was valued at US\$ 19570 million in 2023. With growing demand in downstream market, the Lawn and Garden Equipment is forecast to a readjusted size of US\$ 23920 million by 2030 with a CAGR of 2.9% during review period.

The research report highlights the growth potential of the global Lawn and Garden Equipment market. Lawn and Garden Equipment are expected to show stable growth in the future market. However, product differentiation, reducing costs, and supply chain optimization remain crucial for the widespread adoption of Lawn and Garden Equipment. Market players need to invest in research and development, forge strategic partnerships, and align their offerings with evolving consumer preferences to capitalize on the immense opportunities presented by the Lawn and Garden Equipment market.

Lawn & Garden Equipment, power Lawn & Garden Equipment means for gardens, green and later involved in conservation machinery and equipment, including lawn establishment and maintenance machinery, planting and maintenance of green machinery, planting and maintenance of urban trees and shrubs machinery, apparatus and equipment floriculture, garden engineering and professional sports venues.

North America is the largest region of Lawn and Garden Equipment, with a market share about 55%. It was followed by Europe with 30%. Husqvarna, Stihl, John Deere, MTD and Toro are the top 5 manufacturers of industry, and they had about 55% combined market share.



Key Features:

The report on Lawn and Garden Equipment market reflects various aspects and provide valuable insights into the industry.

Market Size and Growth: The research report provide an overview of the current size and growth of the Lawn and Garden Equipment market. It may include historical data, market segmentation by Type (e.g., Lawn Mower, Chainsaw), and regional breakdowns.

Market Drivers and Challenges: The report can identify and analyse the factors driving the growth of the Lawn and Garden Equipment market, such as government regulations, environmental concerns, technological advancements, and changing consumer preferences. It can also highlight the challenges faced by the industry, including infrastructure limitations, range anxiety, and high upfront costs.

Competitive Landscape: The research report provides analysis of the competitive landscape within the Lawn and Garden Equipment market. It includes profiles of key players, their market share, strategies, and product offerings. The report can also highlight emerging players and their potential impact on the market.

Technological Developments: The research report can delve into the latest technological developments in the Lawn and Garden Equipment industry. This include advancements in Lawn and Garden Equipment technology, Lawn and Garden Equipment new entrants, Lawn and Garden Equipment new investment, and other innovations that are shaping the future of Lawn and Garden Equipment.

Downstream Procumbent Preference: The report can shed light on customer procumbent behaviour and adoption trends in the Lawn and Garden Equipment market. It includes factors influencing customer ' purchasing decisions, preferences for Lawn and Garden Equipment product.

Government Policies and Incentives: The research report analyse the impact of government policies and incentives on the Lawn and Garden Equipment market. This may include an assessment of regulatory frameworks, subsidies, tax incentives, and other measures aimed at promoting Lawn and Garden Equipment market. The report also evaluates the effectiveness of these policies in driving market growth.

Environmental Impact and Sustainability: The research report assess the environmental impact and sustainability aspects of the Lawn and Garden Equipment market.

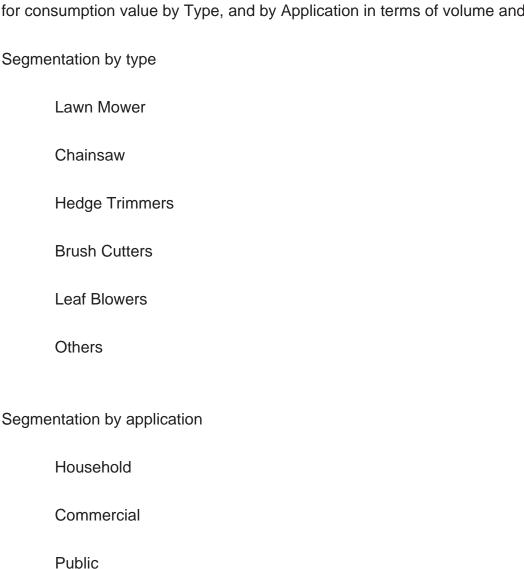


Market Forecasts and Future Outlook: Based on the analysis conducted, the research report provide market forecasts and outlook for the Lawn and Garden Equipment industry. This includes projections of market size, growth rates, regional trends, and predictions on technological advancements and policy developments.

Recommendations and Opportunities: The report conclude with recommendations for industry stakeholders, policymakers, and investors. It highlights potential opportunities for market players to capitalize on emerging trends, overcome challenges, and contribute to the growth and development of the Lawn and Garden Equipment market.

Market Segmentation:

Lawn and Garden Equipment market is split by Type and by Application. For the period 2019-2030, the growth among segments provides accurate calculations and forecasts for consumption value by Type, and by Application in terms of volume and value.



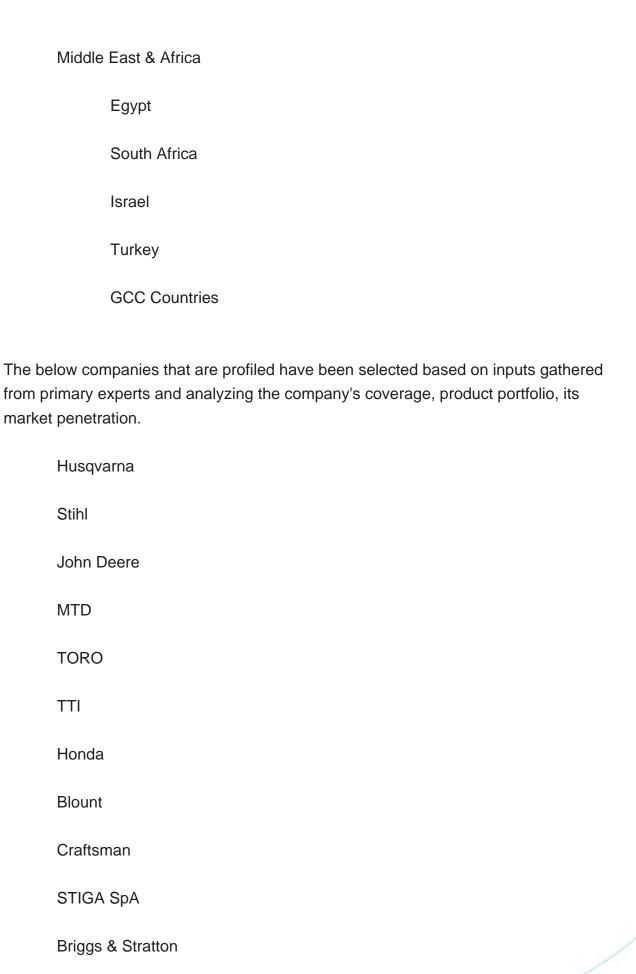


This report also splits the market by region:

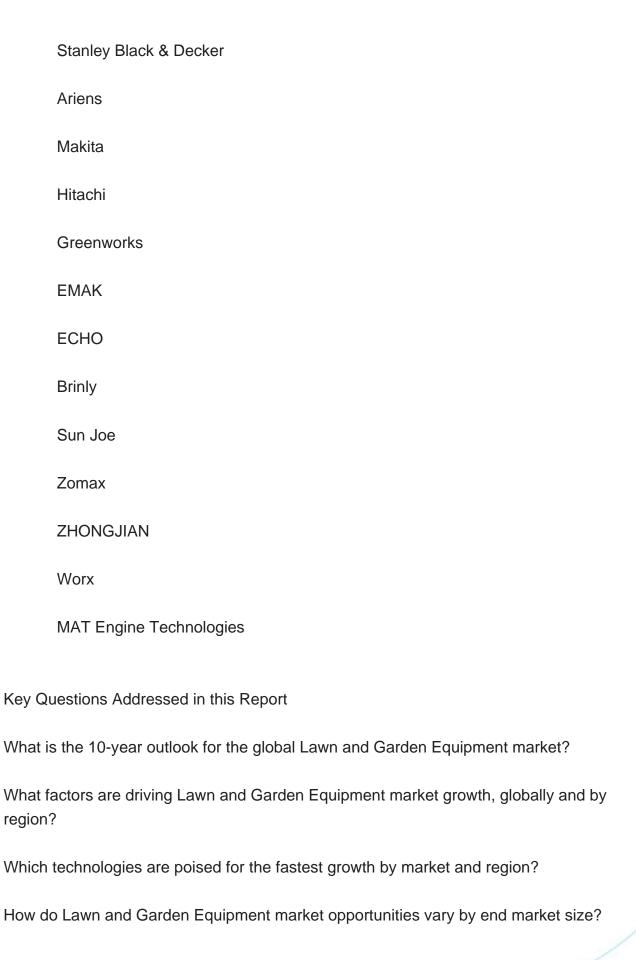
port also splits the market by region:		
Americas		
	United States	
	Canada	
	Mexico	
	Brazil	
APAC		
	China	
	Japan	
	Korea	
	Southeast Asia	
	India	
	Australia	
Europe		
	Germany	
	France	
	UK	
	Italy	
	5	

Russia











How does Lawn and Garden Equipment break out type, application?



Contents

1 SCOPE OF THE REPORT

- 1.1 Market Introduction
- 1.2 Years Considered
- 1.3 Research Objectives
- 1.4 Market Research Methodology
- 1.5 Research Process and Data Source
- 1.6 Economic Indicators
- 1.7 Currency Considered
- 1.8 Market Estimation Caveats

2 EXECUTIVE SUMMARY

- 2.1 World Market Overview
 - 2.1.1 Global Lawn and Garden Equipment Annual Sales 2019-2030
- 2.1.2 World Current & Future Analysis for Lawn and Garden Equipment by Geographic Region, 2019, 2023 & 2030
- 2.1.3 World Current & Future Analysis for Lawn and Garden Equipment by Country/Region, 2019, 2023 & 2030
- 2.2 Lawn and Garden Equipment Segment by Type
 - 2.2.1 Lawn Mower
 - 2.2.2 Chainsaw
 - 2.2.3 Hedge Trimmers
 - 2.2.4 Brush Cutters
 - 2.2.5 Leaf Blowers
 - 2.2.6 Others
- 2.3 Lawn and Garden Equipment Sales by Type
 - 2.3.1 Global Lawn and Garden Equipment Sales Market Share by Type (2019-2024)
- 2.3.2 Global Lawn and Garden Equipment Revenue and Market Share by Type (2019-2024)
 - 2.3.3 Global Lawn and Garden Equipment Sale Price by Type (2019-2024)
- 2.4 Lawn and Garden Equipment Segment by Application
 - 2.4.1 Household
 - 2.4.2 Commercial
 - 2.4.3 Public
- 2.5 Lawn and Garden Equipment Sales by Application
 - 2.5.1 Global Lawn and Garden Equipment Sale Market Share by Application



(2019-2024)

- 2.5.2 Global Lawn and Garden Equipment Revenue and Market Share by Application (2019-2024)
 - 2.5.3 Global Lawn and Garden Equipment Sale Price by Application (2019-2024)

3 GLOBAL LAWN AND GARDEN EQUIPMENT BY COMPANY

- 3.1 Global Lawn and Garden Equipment Breakdown Data by Company
- 3.1.1 Global Lawn and Garden Equipment Annual Sales by Company (2019-2024)
- 3.1.2 Global Lawn and Garden Equipment Sales Market Share by Company (2019-2024)
- 3.2 Global Lawn and Garden Equipment Annual Revenue by Company (2019-2024)
 - 3.2.1 Global Lawn and Garden Equipment Revenue by Company (2019-2024)
- 3.2.2 Global Lawn and Garden Equipment Revenue Market Share by Company (2019-2024)
- 3.3 Global Lawn and Garden Equipment Sale Price by Company
- 3.4 Key Manufacturers Lawn and Garden Equipment Producing Area Distribution, Sales Area, Product Type
 - 3.4.1 Key Manufacturers Lawn and Garden Equipment Product Location Distribution
 - 3.4.2 Players Lawn and Garden Equipment Products Offered
- 3.5 Market Concentration Rate Analysis
 - 3.5.1 Competition Landscape Analysis
 - 3.5.2 Concentration Ratio (CR3, CR5 and CR10) & (2019-2024)
- 3.6 New Products and Potential Entrants
- 3.7 Mergers & Acquisitions, Expansion

4 WORLD HISTORIC REVIEW FOR LAWN AND GARDEN EQUIPMENT BY GEOGRAPHIC REGION

- 4.1 World Historic Lawn and Garden Equipment Market Size by Geographic Region (2019-2024)
- 4.1.1 Global Lawn and Garden Equipment Annual Sales by Geographic Region (2019-2024)
- 4.1.2 Global Lawn and Garden Equipment Annual Revenue by Geographic Region (2019-2024)
- 4.2 World Historic Lawn and Garden Equipment Market Size by Country/Region (2019-2024)
- 4.2.1 Global Lawn and Garden Equipment Annual Sales by Country/Region (2019-2024)



- 4.2.2 Global Lawn and Garden Equipment Annual Revenue by Country/Region (2019-2024)
- 4.3 Americas Lawn and Garden Equipment Sales Growth
- 4.4 APAC Lawn and Garden Equipment Sales Growth
- 4.5 Europe Lawn and Garden Equipment Sales Growth
- 4.6 Middle East & Africa Lawn and Garden Equipment Sales Growth

5 AMERICAS

- 5.1 Americas Lawn and Garden Equipment Sales by Country
 - 5.1.1 Americas Lawn and Garden Equipment Sales by Country (2019-2024)
 - 5.1.2 Americas Lawn and Garden Equipment Revenue by Country (2019-2024)
- 5.2 Americas Lawn and Garden Equipment Sales by Type
- 5.3 Americas Lawn and Garden Equipment Sales by Application
- 5.4 United States
- 5.5 Canada
- 5.6 Mexico
- 5.7 Brazil

6 APAC

- 6.1 APAC Lawn and Garden Equipment Sales by Region
 - 6.1.1 APAC Lawn and Garden Equipment Sales by Region (2019-2024)
- 6.1.2 APAC Lawn and Garden Equipment Revenue by Region (2019-2024)
- 6.2 APAC Lawn and Garden Equipment Sales by Type
- 6.3 APAC Lawn and Garden Equipment Sales by Application
- 6.4 China
- 6.5 Japan
- 6.6 South Korea
- 6.7 Southeast Asia
- 6.8 India
- 6.9 Australia
- 6.10 China Taiwan

7 EUROPE

- 7.1 Europe Lawn and Garden Equipment by Country
- 7.1.1 Europe Lawn and Garden Equipment Sales by Country (2019-2024)
- 7.1.2 Europe Lawn and Garden Equipment Revenue by Country (2019-2024)



- 7.2 Europe Lawn and Garden Equipment Sales by Type
- 7.3 Europe Lawn and Garden Equipment Sales by Application
- 7.4 Germany
- 7.5 France
- 7.6 UK
- 7.7 Italy
- 7.8 Russia

8 MIDDLE EAST & AFRICA

- 8.1 Middle East & Africa Lawn and Garden Equipment by Country
 - 8.1.1 Middle East & Africa Lawn and Garden Equipment Sales by Country (2019-2024)
- 8.1.2 Middle East & Africa Lawn and Garden Equipment Revenue by Country (2019-2024)
- 8.2 Middle East & Africa Lawn and Garden Equipment Sales by Type
- 8.3 Middle East & Africa Lawn and Garden Equipment Sales by Application
- 8.4 Egypt
- 8.5 South Africa
- 8.6 Israel
- 8.7 Turkey
- 8.8 GCC Countries

9 MARKET DRIVERS, CHALLENGES AND TRENDS

- 9.1 Market Drivers & Growth Opportunities
- 9.2 Market Challenges & Risks
- 9.3 Industry Trends

10 MANUFACTURING COST STRUCTURE ANALYSIS

- 10.1 Raw Material and Suppliers
- 10.2 Manufacturing Cost Structure Analysis of Lawn and Garden Equipment
- 10.3 Manufacturing Process Analysis of Lawn and Garden Equipment
- 10.4 Industry Chain Structure of Lawn and Garden Equipment

11 MARKETING, DISTRIBUTORS AND CUSTOMER

- 11.1 Sales Channel
 - 11.1.1 Direct Channels



- 11.1.2 Indirect Channels
- 11.2 Lawn and Garden Equipment Distributors
- 11.3 Lawn and Garden Equipment Customer

12 WORLD FORECAST REVIEW FOR LAWN AND GARDEN EQUIPMENT BY GEOGRAPHIC REGION

- 12.1 Global Lawn and Garden Equipment Market Size Forecast by Region
 - 12.1.1 Global Lawn and Garden Equipment Forecast by Region (2025-2030)
- 12.1.2 Global Lawn and Garden Equipment Annual Revenue Forecast by Region (2025-2030)
- 12.2 Americas Forecast by Country
- 12.3 APAC Forecast by Region
- 12.4 Europe Forecast by Country
- 12.5 Middle East & Africa Forecast by Country
- 12.6 Global Lawn and Garden Equipment Forecast by Type
- 12.7 Global Lawn and Garden Equipment Forecast by Application

13 KEY PLAYERS ANALYSIS

- 13.1 Husqvarna
 - 13.1.1 Husqvarna Company Information
 - 13.1.2 Husqvarna Lawn and Garden Equipment Product Portfolios and Specifications
- 13.1.3 Husqvarna Lawn and Garden Equipment Sales, Revenue, Price and Gross Margin (2019-2024)
 - 13.1.4 Husqvarna Main Business Overview
 - 13.1.5 Husqvarna Latest Developments
- 13.2 Stihl
 - 13.2.1 Stihl Company Information
 - 13.2.2 Stihl Lawn and Garden Equipment Product Portfolios and Specifications
- 13.2.3 Stihl Lawn and Garden Equipment Sales, Revenue, Price and Gross Margin (2019-2024)
 - 13.2.4 Stihl Main Business Overview
 - 13.2.5 Stihl Latest Developments
- 13.3 John Deere
- 13.3.1 John Deere Company Information
- 13.3.2 John Deere Lawn and Garden Equipment Product Portfolios and Specifications
- 13.3.3 John Deere Lawn and Garden Equipment Sales, Revenue, Price and Gross Margin (2019-2024)



- 13.3.4 John Deere Main Business Overview
- 13.3.5 John Deere Latest Developments
- 13.4 MTD
- 13.4.1 MTD Company Information
- 13.4.2 MTD Lawn and Garden Equipment Product Portfolios and Specifications
- 13.4.3 MTD Lawn and Garden Equipment Sales, Revenue, Price and Gross Margin (2019-2024)
 - 13.4.4 MTD Main Business Overview
 - 13.4.5 MTD Latest Developments
- 13.5 TORO
- 13.5.1 TORO Company Information
- 13.5.2 TORO Lawn and Garden Equipment Product Portfolios and Specifications
- 13.5.3 TORO Lawn and Garden Equipment Sales, Revenue, Price and Gross Margin (2019-2024)
 - 13.5.4 TORO Main Business Overview
 - 13.5.5 TORO Latest Developments
- 13.6 TTI
 - 13.6.1 TTI Company Information
 - 13.6.2 TTI Lawn and Garden Equipment Product Portfolios and Specifications
- 13.6.3 TTI Lawn and Garden Equipment Sales, Revenue, Price and Gross Margin (2019-2024)
 - 13.6.4 TTI Main Business Overview
 - 13.6.5 TTI Latest Developments
- 13.7 Honda
 - 13.7.1 Honda Company Information
 - 13.7.2 Honda Lawn and Garden Equipment Product Portfolios and Specifications
- 13.7.3 Honda Lawn and Garden Equipment Sales, Revenue, Price and Gross Margin (2019-2024)
 - 13.7.4 Honda Main Business Overview
 - 13.7.5 Honda Latest Developments
- 13.8 Blount
 - 13.8.1 Blount Company Information
 - 13.8.2 Blount Lawn and Garden Equipment Product Portfolios and Specifications
- 13.8.3 Blount Lawn and Garden Equipment Sales, Revenue, Price and Gross Margin (2019-2024)
 - 13.8.4 Blount Main Business Overview
 - 13.8.5 Blount Latest Developments
- 13.9 Craftsman
- 13.9.1 Craftsman Company Information



- 13.9.2 Craftsman Lawn and Garden Equipment Product Portfolios and Specifications
- 13.9.3 Craftsman Lawn and Garden Equipment Sales, Revenue, Price and Gross Margin (2019-2024)
 - 13.9.4 Craftsman Main Business Overview
 - 13.9.5 Craftsman Latest Developments
- 13.10 STIGA SpA
 - 13.10.1 STIGA SpA Company Information
- 13.10.2 STIGA SpA Lawn and Garden Equipment Product Portfolios and Specifications
- 13.10.3 STIGA SpA Lawn and Garden Equipment Sales, Revenue, Price and Gross Margin (2019-2024)
 - 13.10.4 STIGA SpA Main Business Overview
 - 13.10.5 STIGA SpA Latest Developments
- 13.11 Briggs & Stratton
 - 13.11.1 Briggs & Stratton Company Information
- 13.11.2 Briggs & Stratton Lawn and Garden Equipment Product Portfolios and Specifications
- 13.11.3 Briggs & Stratton Lawn and Garden Equipment Sales, Revenue, Price and Gross Margin (2019-2024)
 - 13.11.4 Briggs & Stratton Main Business Overview
 - 13.11.5 Briggs & Stratton Latest Developments
- 13.12 Stanley Black & Decker
- 13.12.1 Stanley Black & Decker Company Information
- 13.12.2 Stanley Black & Decker Lawn and Garden Equipment Product Portfolios and Specifications
- 13.12.3 Stanley Black & Decker Lawn and Garden Equipment Sales, Revenue, Price and Gross Margin (2019-2024)
 - 13.12.4 Stanley Black & Decker Main Business Overview
 - 13.12.5 Stanley Black & Decker Latest Developments
- 13.13 Ariens
 - 13.13.1 Ariens Company Information
 - 13.13.2 Ariens Lawn and Garden Equipment Product Portfolios and Specifications
- 13.13.3 Ariens Lawn and Garden Equipment Sales, Revenue, Price and Gross Margin (2019-2024)
 - 13.13.4 Ariens Main Business Overview
 - 13.13.5 Ariens Latest Developments
- 13.14 Makita
 - 13.14.1 Makita Company Information
 - 13.14.2 Makita Lawn and Garden Equipment Product Portfolios and Specifications



- 13.14.3 Makita Lawn and Garden Equipment Sales, Revenue, Price and Gross Margin (2019-2024)
 - 13.14.4 Makita Main Business Overview
 - 13.14.5 Makita Latest Developments
- 13.15 Hitachi
 - 13.15.1 Hitachi Company Information
- 13.15.2 Hitachi Lawn and Garden Equipment Product Portfolios and Specifications
- 13.15.3 Hitachi Lawn and Garden Equipment Sales, Revenue, Price and Gross Margin (2019-2024)
 - 13.15.4 Hitachi Main Business Overview
 - 13.15.5 Hitachi Latest Developments
- 13.16 Greenworks
 - 13.16.1 Greenworks Company Information
- 13.16.2 Greenworks Lawn and Garden Equipment Product Portfolios and

Specifications

- 13.16.3 Greenworks Lawn and Garden Equipment Sales, Revenue, Price and Gross Margin (2019-2024)
 - 13.16.4 Greenworks Main Business Overview
 - 13.16.5 Greenworks Latest Developments
- 13.17 EMAK
 - 13.17.1 EMAK Company Information
 - 13.17.2 EMAK Lawn and Garden Equipment Product Portfolios and Specifications
- 13.17.3 EMAK Lawn and Garden Equipment Sales, Revenue, Price and Gross Margin (2019-2024)
 - 13.17.4 EMAK Main Business Overview
 - 13.17.5 EMAK Latest Developments
- 13.18 ECHO
- 13.18.1 ECHO Company Information
- 13.18.2 ECHO Lawn and Garden Equipment Product Portfolios and Specifications
- 13.18.3 ECHO Lawn and Garden Equipment Sales, Revenue, Price and Gross Margin (2019-2024)
 - 13.18.4 ECHO Main Business Overview
 - 13.18.5 ECHO Latest Developments
- 13.19 Brinly
- 13.19.1 Brinly Company Information
- 13.19.2 Brinly Lawn and Garden Equipment Product Portfolios and Specifications
- 13.19.3 Brinly Lawn and Garden Equipment Sales, Revenue, Price and Gross Margin (2019-2024)
 - 13.19.4 Brinly Main Business Overview



- 13.19.5 Brinly Latest Developments
- 13.20 Sun Joe
- 13.20.1 Sun Joe Company Information
- 13.20.2 Sun Joe Lawn and Garden Equipment Product Portfolios and Specifications
- 13.20.3 Sun Joe Lawn and Garden Equipment Sales, Revenue, Price and Gross Margin (2019-2024)
 - 13.20.4 Sun Joe Main Business Overview
 - 13.20.5 Sun Joe Latest Developments
- 13.21 Zomax
 - 13.21.1 Zomax Company Information
 - 13.21.2 Zomax Lawn and Garden Equipment Product Portfolios and Specifications
- 13.21.3 Zomax Lawn and Garden Equipment Sales, Revenue, Price and Gross Margin (2019-2024)
 - 13.21.4 Zomax Main Business Overview
- 13.21.5 Zomax Latest Developments
- 13.22 ZHONGJIAN
 - 13.22.1 ZHONGJIAN Company Information
- 13.22.2 ZHONGJIAN Lawn and Garden Equipment Product Portfolios and

Specifications

- 13.22.3 ZHONGJIAN Lawn and Garden Equipment Sales, Revenue, Price and Gross Margin (2019-2024)
 - 13.22.4 ZHONGJIAN Main Business Overview
 - 13.22.5 ZHONGJIAN Latest Developments
- 13.23 Worx
 - 13.23.1 Worx Company Information
 - 13.23.2 Worx Lawn and Garden Equipment Product Portfolios and Specifications
- 13.23.3 Worx Lawn and Garden Equipment Sales, Revenue, Price and Gross Margin (2019-2024)
 - 13.23.4 Worx Main Business Overview
- 13.23.5 Worx Latest Developments
- 13.24 MAT Engine Technologies
 - 13.24.1 MAT Engine Technologies Company Information
- 13.24.2 MAT Engine Technologies Lawn and Garden Equipment Product Portfolios and Specifications
- 13.24.3 MAT Engine Technologies Lawn and Garden Equipment Sales, Revenue, Price and Gross Margin (2019-2024)
 - 13.24.4 MAT Engine Technologies Main Business Overview
 - 13.24.5 MAT Engine Technologies Latest Developments



14 RESEARCH FINDINGS AND CONCLUSION



List Of Tables

LIST OF TABLES

- Table 1. Lawn and Garden Equipment Annual Sales CAGR by Geographic Region (2019, 2023 & 2030) & (\$ millions)
- Table 2. Lawn and Garden Equipment Annual Sales CAGR by Country/Region (2019, 2023 & 2030) & (\$ millions)
- Table 3. Major Players of Lawn Mower
- Table 4. Major Players of Chainsaw
- Table 5. Major Players of Hedge Trimmers
- Table 6. Major Players of Brush Cutters
- Table 7. Major Players of Leaf Blowers
- Table 8. Major Players of Others
- Table 9. Global Lawn and Garden Equipment Sales by Type (2019-2024) & (K Units)
- Table 10. Global Lawn and Garden Equipment Sales Market Share by Type (2019-2024)
- Table 11. Global Lawn and Garden Equipment Revenue by Type (2019-2024) & (\$ million)
- Table 12. Global Lawn and Garden Equipment Revenue Market Share by Type (2019-2024)
- Table 13. Global Lawn and Garden Equipment Sale Price by Type (2019-2024) & (USD/Unit)
- Table 14. Global Lawn and Garden Equipment Sales by Application (2019-2024) & (K Units)
- Table 15. Global Lawn and Garden Equipment Sales Market Share by Application (2019-2024)
- Table 16. Global Lawn and Garden Equipment Revenue by Application (2019-2024)
- Table 17. Global Lawn and Garden Equipment Revenue Market Share by Application (2019-2024)
- Table 18. Global Lawn and Garden Equipment Sale Price by Application (2019-2024) & (USD/Unit)
- Table 19. Global Lawn and Garden Equipment Sales by Company (2019-2024) & (K Units)
- Table 20. Global Lawn and Garden Equipment Sales Market Share by Company (2019-2024)
- Table 21. Global Lawn and Garden Equipment Revenue by Company (2019-2024) (\$ Millions)
- Table 22. Global Lawn and Garden Equipment Revenue Market Share by Company



(2019-2024)

Table 23. Global Lawn and Garden Equipment Sale Price by Company (2019-2024) & (USD/Unit)

Table 24. Key Manufacturers Lawn and Garden Equipment Producing Area Distribution and Sales Area

Table 25. Players Lawn and Garden Equipment Products Offered

Table 26. Lawn and Garden Equipment Concentration Ratio (CR3, CR5 and CR10) & (2019-2024)

Table 27. New Products and Potential Entrants

Table 28. Mergers & Acquisitions, Expansion

Table 29. Global Lawn and Garden Equipment Sales by Geographic Region (2019-2024) & (K Units)

Table 30. Global Lawn and Garden Equipment Sales Market Share Geographic Region (2019-2024)

Table 31. Global Lawn and Garden Equipment Revenue by Geographic Region (2019-2024) & (\$ millions)

Table 32. Global Lawn and Garden Equipment Revenue Market Share by Geographic Region (2019-2024)

Table 33. Global Lawn and Garden Equipment Sales by Country/Region (2019-2024) & (K Units)

Table 34. Global Lawn and Garden Equipment Sales Market Share by Country/Region (2019-2024)

Table 35. Global Lawn and Garden Equipment Revenue by Country/Region (2019-2024) & (\$ millions)

Table 36. Global Lawn and Garden Equipment Revenue Market Share by Country/Region (2019-2024)

Table 37. Americas Lawn and Garden Equipment Sales by Country (2019-2024) & (K Units)

Table 38. Americas Lawn and Garden Equipment Sales Market Share by Country (2019-2024)

Table 39. Americas Lawn and Garden Equipment Revenue by Country (2019-2024) & (\$ Millions)

Table 40. Americas Lawn and Garden Equipment Revenue Market Share by Country (2019-2024)

Table 41. Americas Lawn and Garden Equipment Sales by Type (2019-2024) & (K Units)

Table 42. Americas Lawn and Garden Equipment Sales by Application (2019-2024) & (K Units)

Table 43. APAC Lawn and Garden Equipment Sales by Region (2019-2024) & (K Units)



- Table 44. APAC Lawn and Garden Equipment Sales Market Share by Region (2019-2024)
- Table 45. APAC Lawn and Garden Equipment Revenue by Region (2019-2024) & (\$ Millions)
- Table 46. APAC Lawn and Garden Equipment Revenue Market Share by Region (2019-2024)
- Table 47. APAC Lawn and Garden Equipment Sales by Type (2019-2024) & (K Units)
- Table 48. APAC Lawn and Garden Equipment Sales by Application (2019-2024) & (K Units)
- Table 49. Europe Lawn and Garden Equipment Sales by Country (2019-2024) & (K Units)
- Table 50. Europe Lawn and Garden Equipment Sales Market Share by Country (2019-2024)
- Table 51. Europe Lawn and Garden Equipment Revenue by Country (2019-2024) & (\$ Millions)
- Table 52. Europe Lawn and Garden Equipment Revenue Market Share by Country (2019-2024)
- Table 53. Europe Lawn and Garden Equipment Sales by Type (2019-2024) & (K Units)
- Table 54. Europe Lawn and Garden Equipment Sales by Application (2019-2024) & (K Units)
- Table 55. Middle East & Africa Lawn and Garden Equipment Sales by Country (2019-2024) & (K Units)
- Table 56. Middle East & Africa Lawn and Garden Equipment Sales Market Share by Country (2019-2024)
- Table 57. Middle East & Africa Lawn and Garden Equipment Revenue by Country (2019-2024) & (\$ Millions)
- Table 58. Middle East & Africa Lawn and Garden Equipment Revenue Market Share by Country (2019-2024)
- Table 59. Middle East & Africa Lawn and Garden Equipment Sales by Type (2019-2024) & (K Units)
- Table 60. Middle East & Africa Lawn and Garden Equipment Sales by Application (2019-2024) & (K Units)
- Table 61. Key Market Drivers & Growth Opportunities of Lawn and Garden Equipment
- Table 62. Key Market Challenges & Risks of Lawn and Garden Equipment
- Table 63. Key Industry Trends of Lawn and Garden Equipment
- Table 64. Lawn and Garden Equipment Raw Material
- Table 65. Key Suppliers of Raw Materials
- Table 66. Lawn and Garden Equipment Distributors List
- Table 67. Lawn and Garden Equipment Customer List



Table 68. Global Lawn and Garden Equipment Sales Forecast by Region (2025-2030) & (K Units)

Table 69. Global Lawn and Garden Equipment Revenue Forecast by Region (2025-2030) & (\$ millions)

Table 70. Americas Lawn and Garden Equipment Sales Forecast by Country (2025-2030) & (K Units)

Table 71. Americas Lawn and Garden Equipment Revenue Forecast by Country (2025-2030) & (\$ millions)

Table 72. APAC Lawn and Garden Equipment Sales Forecast by Region (2025-2030) & (K Units)

Table 73. APAC Lawn and Garden Equipment Revenue Forecast by Region (2025-2030) & (\$ millions)

Table 74. Europe Lawn and Garden Equipment Sales Forecast by Country (2025-2030) & (K Units)

Table 75. Europe Lawn and Garden Equipment Revenue Forecast by Country (2025-2030) & (\$ millions)

Table 76. Middle East & Africa Lawn and Garden Equipment Sales Forecast by Country (2025-2030) & (K Units)

Table 77. Middle East & Africa Lawn and Garden Equipment Revenue Forecast by Country (2025-2030) & (\$ millions)

Table 78. Global Lawn and Garden Equipment Sales Forecast by Type (2025-2030) & (K Units)

Table 79. Global Lawn and Garden Equipment Revenue Forecast by Type (2025-2030) & (\$ Millions)

Table 80. Global Lawn and Garden Equipment Sales Forecast by Application (2025-2030) & (K Units)

Table 81. Global Lawn and Garden Equipment Revenue Forecast by Application (2025-2030) & (\$ Millions)

Table 82. Husqvarna Basic Information, Lawn and Garden Equipment Manufacturing Base, Sales Area and Its Competitors

Table 83. Husqvarna Lawn and Garden Equipment Product Portfolios and Specifications

Table 84. Husqvarna Lawn and Garden Equipment Sales (K Units), Revenue (\$ Million), Price (USD/Unit) and Gross Margin (2019-2024)

Table 85. Husqvarna Main Business

Table 86. Husqvarna Latest Developments

Table 87. Stihl Basic Information, Lawn and Garden Equipment Manufacturing Base,

Sales Area and Its Competitors

Table 88. Stihl Lawn and Garden Equipment Product Portfolios and Specifications



Table 89. Stihl Lawn and Garden Equipment Sales (K Units), Revenue (\$ Million), Price (USD/Unit) and Gross Margin (2019-2024)

Table 90. Stihl Main Business

Table 91. Stihl Latest Developments

Table 92. John Deere Basic Information, Lawn and Garden Equipment Manufacturing

Base, Sales Area and Its Competitors

Table 93. John Deere Lawn and Garden Equipment Product Portfolios and Specifications

Table 94. John Deere Lawn and Garden Equipment Sales (K Units), Revenue (\$ Million), Price (USD/Unit) and Gross Margin (2019-2024)

Table 95. John Deere Main Business

Table 96. John Deere Latest Developments

Table 97. MTD Basic Information, Lawn and Garden Equipment Manufacturing Base,

Sales Area and Its Competitors

Table 98. MTD Lawn and Garden Equipment Product Portfolios and Specifications

Table 99. MTD Lawn and Garden Equipment Sales (K Units), Revenue (\$ Million), Price (USD/Unit) and Gross Margin (2019-2024)

Table 100. MTD Main Business

Table 101. MTD Latest Developments

Table 102. TORO Basic Information, Lawn and Garden Equipment Manufacturing Base,

Sales Area and Its Competitors

Table 103. TORO Lawn and Garden Equipment Product Portfolios and Specifications

Table 104. TORO Lawn and Garden Equipment Sales (K Units), Revenue (\$ Million),

Price (USD/Unit) and Gross Margin (2019-2024)

Table 105. TORO Main Business

Table 106. TORO Latest Developments

Table 107. TTI Basic Information, Lawn and Garden Equipment Manufacturing Base.

Sales Area and Its Competitors

Table 108. TTI Lawn and Garden Equipment Product Portfolios and Specifications

Table 109. TTI Lawn and Garden Equipment Sales (K Units), Revenue (\$ Million), Price (USD/Unit) and Gross Margin (2019-2024)

Table 110. TTI Main Business

Table 111. TTI Latest Developments

Table 112. Honda Basic Information, Lawn and Garden Equipment Manufacturing Base,

Sales Area and Its Competitors

Table 113. Honda Lawn and Garden Equipment Product Portfolios and Specifications

Table 114. Honda Lawn and Garden Equipment Sales (K Units), Revenue (\$ Million),

Price (USD/Unit) and Gross Margin (2019-2024)

Table 115. Honda Main Business



Table 116. Honda Latest Developments

Table 117. Blount Basic Information, Lawn and Garden Equipment Manufacturing Base,

Sales Area and Its Competitors

Table 118. Blount Lawn and Garden Equipment Product Portfolios and Specifications

Table 119. Blount Lawn and Garden Equipment Sales (K Units), Revenue (\$ Million),

Price (USD/Unit) and Gross Margin (2019-2024)

Table 120. Blount Main Business

Table 121. Blount Latest Developments

Table 122. Craftsman Basic Information, Lawn and Garden Equipment Manufacturing

Base, Sales Area and Its Competitors

Table 123. Craftsman Lawn and Garden Equipment Product Portfolios and

Specifications

Table 124. Craftsman Lawn and Garden Equipment Sales (K Units), Revenue (\$

Million), Price (USD/Unit) and Gross Margin (2019-2024)

Table 125. Craftsman Main Business

Table 126. Craftsman Latest Developments

Table 127. STIGA SpA Basic Information, Lawn and Garden Equipment Manufacturing

Base, Sales Area and Its Competitors

Table 128. STIGA SpA Lawn and Garden Equipment Product Portfolios and

Specifications

Table 129. STIGA SpA Lawn and Garden Equipment Sales (K Units), Revenue (\$

Million), Price (USD/Unit) and Gross Margin (2019-2024)

Table 130. STIGA SpA Main Business

Table 131. STIGA SpA Latest Developments

Table 132. Briggs & Stratton Basic Information, Lawn and Garden Equipment

Manufacturing Base, Sales Area and Its Competitors

Table 133. Briggs & Stratton Lawn and Garden Equipment Product Portfolios and

Specifications

Table 134. Briggs & Stratton Lawn and Garden Equipment Sales (K Units), Revenue (\$

Million), Price (USD/Unit) and Gross Margin (2019-2024)

Table 135. Briggs & Stratton Main Business

Table 136. Briggs & Stratton Latest Developments

Table 137. Stanley Black & Decker Basic Information, Lawn and Garden Equipment

Manufacturing Base, Sales Area and Its Competitors

Table 138. Stanley Black & Decker Lawn and Garden Equipment Product Portfolios and

Specifications

Table 139. Stanley Black & Decker Lawn and Garden Equipment Sales (K Units),

Revenue (\$ Million), Price (USD/Unit) and Gross Margin (2019-2024)

Table 140. Stanley Black & Decker Main Business



Table 141. Stanley Black & Decker Latest Developments

Table 142. Ariens Basic Information, Lawn and Garden Equipment Manufacturing Base,

Sales Area and Its Competitors

Table 143. Ariens Lawn and Garden Equipment Product Portfolios and Specifications

Table 144. Ariens Lawn and Garden Equipment Sales (K Units), Revenue (\$ Million),

Price (USD/Unit) and Gross Margin (2019-2024)

Table 145. Ariens Main Business

Table 146. Ariens Latest Developments

Table 147. Makita Basic Information, Lawn and Garden Equipment Manufacturing Base,

Sales Area and Its Competitors

Table 148. Makita Lawn and Garden Equipment Product Portfolios and Specifications

Table 149. Makita Lawn and Garden Equipment Sales (K Units), Revenue (\$ Million),

Price (USD/Unit) and Gross Margin (2019-2024)

Table 150. Makita Main Business

Table 151. Makita Latest Developments

Table 152. Hitachi Basic Information, Lawn and Garden Equipment Manufacturing

Base, Sales Area and Its Competitors

Table 153. Hitachi Lawn and Garden Equipment Product Portfolios and Specifications

Table 154. Hitachi Lawn and Garden Equipment Sales (K Units), Revenue (\$ Million),

Price (USD/Unit) and Gross Margin (2019-2024)

Table 155. Hitachi Main Business

Table 156. Hitachi Latest Developments

Table 157. Greenworks Basic Information, Lawn and Garden Equipment Manufacturing

Base, Sales Area and Its Competitors

Table 158. Greenworks Lawn and Garden Equipment Product Portfolios and

Specifications

Table 159. Greenworks Lawn and Garden Equipment Sales (K Units), Revenue (\$

Million), Price (USD/Unit) and Gross Margin (2019-2024)

Table 160. Greenworks Main Business

Table 161. Greenworks Latest Developments

Table 162. EMAK Basic Information, Lawn and Garden Equipment Manufacturing Base,

Sales Area and Its Competitors

Table 163. EMAK Lawn and Garden Equipment Product Portfolios and Specifications

Table 164. EMAK Lawn and Garden Equipment Sales (K Units), Revenue (\$ Million),

Price (USD/Unit) and Gross Margin (2019-2024)

Table 165. EMAK Main Business

Table 166. EMAK Latest Developments

Table 167. ECHO Basic Information, Lawn and Garden Equipment Manufacturing Base,

Sales Area and Its Competitors



Table 168. ECHO Lawn and Garden Equipment Product Portfolios and Specifications

Table 169. ECHO Lawn and Garden Equipment Sales (K Units), Revenue (\$ Million),

Price (USD/Unit) and Gross Margin (2019-2024)

Table 170. ECHO Main Business

Table 171. ECHO Latest Developments

Table 172. Brinly Basic Information, Lawn and Garden Equipment Manufacturing Base,

Sales Area and Its Competitors

Table 173. Brinly Lawn and Garden Equipment Product Portfolios and Specifications

Table 174. Brinly Lawn and Garden Equipment Sales (K Units), Revenue (\$ Million),

Price (USD/Unit) and Gross Margin (2019-2024)

Table 175. Brinly Main Business

Table 176. Brinly Latest Developments

Table 177. Sun Joe Basic Information, Lawn and Garden Equipment Manufacturing

Base, Sales Area and Its Competitors

Table 178. Sun Joe Lawn and Garden Equipment Product Portfolios and Specifications

Table 179. Sun Joe Lawn and Garden Equipment Sales (K Units), Revenue (\$ Million),

Price (USD/Unit) and Gross Margin (2019-2024)

Table 180. Sun Joe Main Business

Table 181. Sun Joe Latest Developments

Table 182. Zomax Basic Information, Lawn and Garden Equipment Manufacturing

Base, Sales Area and Its Competitors

Table 183. Zomax Lawn and Garden Equipment Product Portfolios and Specifications

Table 184. Zomax Lawn and Garden Equipment Sales (K Units), Revenue (\$ Million),

Price (USD/Unit) and Gross Margin (2019-2024)

Table 185. Zomax Main Business

Table 186. Zomax Latest Developments

Table 187. ZHONGJIAN Basic Information, Lawn and Garden Equipment Manufacturing

Base, Sales Area and Its Competitors

Table 188. ZHONGJIAN Lawn and Garden Equipment Product Portfolios and

Specifications

Table 189. ZHONGJIAN Lawn and Garden Equipment Sales (K Units), Revenue (\$

Million), Price (USD/Unit) and Gross Margin (2019-2024)

Table 190. ZHONGJIAN Main Business

Table 191. ZHONGJIAN Latest Developments

Table 192. Worx Basic Information, Lawn and Garden Equipment Manufacturing Base,

Sales Area and Its Competitors

Table 193. Worx Lawn and Garden Equipment Product Portfolios and Specifications

Table 194. Worx Lawn and Garden Equipment Sales (K Units), Revenue (\$ Million),

Price (USD/Unit) and Gross Margin (2019-2024)



Table 195. Worx Main Business

Table 196. Worx Latest Developments

Table 197. MAT Engine Technologies Basic Information, Lawn and Garden Equipment Manufacturing Base, Sales Area and Its Competitors

Table 198. MAT Engine Technologies Lawn and Garden Equipment Product Portfolios and Specifications

Table 199. MAT Engine Technologies Lawn and Garden Equipment Sales (K Units), Revenue (\$ Million), Price (USD/Unit) and Gross Margin (2019-2024)

Table 200. MAT Engine Technologies Main Business

Table 201. MAT Engine Technologies Latest Developments



List Of Figures

LIST OF FIGURES

- Figure 1. Picture of Lawn and Garden Equipment
- Figure 2. Lawn and Garden Equipment Report Years Considered
- Figure 3. Research Objectives
- Figure 4. Research Methodology
- Figure 5. Research Process and Data Source
- Figure 6. Global Lawn and Garden Equipment Sales Growth Rate 2019-2030 (K Units)
- Figure 7. Global Lawn and Garden Equipment Revenue Growth Rate 2019-2030 (\$ Millions)
- Figure 8. Lawn and Garden Equipment Sales by Region (2019, 2023 & 2030) & (\$ Millions)
- Figure 9. Product Picture of Lawn Mower
- Figure 10. Product Picture of Chainsaw
- Figure 11. Product Picture of Hedge Trimmers
- Figure 12. Product Picture of Brush Cutters
- Figure 13. Product Picture of Leaf Blowers
- Figure 14. Product Picture of Others
- Figure 15. Global Lawn and Garden Equipment Sales Market Share by Type in 2023
- Figure 16. Global Lawn and Garden Equipment Revenue Market Share by Type (2019-2024)
- Figure 17. Lawn and Garden Equipment Consumed in Household
- Figure 18. Global Lawn and Garden Equipment Market: Household (2019-2024) & (K Units)
- Figure 19. Lawn and Garden Equipment Consumed in Commercial
- Figure 20. Global Lawn and Garden Equipment Market: Commercial (2019-2024) & (K Units)
- Figure 21. Lawn and Garden Equipment Consumed in Public
- Figure 22. Global Lawn and Garden Equipment Market: Public (2019-2024) & (K Units)
- Figure 23. Global Lawn and Garden Equipment Sales Market Share by Application (2023)
- Figure 24. Global Lawn and Garden Equipment Revenue Market Share by Application in 2023
- Figure 25. Lawn and Garden Equipment Sales Market by Company in 2023 (K Units)
- Figure 26. Global Lawn and Garden Equipment Sales Market Share by Company in 2023
- Figure 27. Lawn and Garden Equipment Revenue Market by Company in 2023 (\$



Million)

- Figure 28. Global Lawn and Garden Equipment Revenue Market Share by Company in 2023
- Figure 29. Global Lawn and Garden Equipment Sales Market Share by Geographic Region (2019-2024)
- Figure 30. Global Lawn and Garden Equipment Revenue Market Share by Geographic Region in 2023
- Figure 31. Americas Lawn and Garden Equipment Sales 2019-2024 (K Units)
- Figure 32. Americas Lawn and Garden Equipment Revenue 2019-2024 (\$ Millions)
- Figure 33. APAC Lawn and Garden Equipment Sales 2019-2024 (K Units)
- Figure 34. APAC Lawn and Garden Equipment Revenue 2019-2024 (\$ Millions)
- Figure 35. Europe Lawn and Garden Equipment Sales 2019-2024 (K Units)
- Figure 36. Europe Lawn and Garden Equipment Revenue 2019-2024 (\$ Millions)
- Figure 37. Middle East & Africa Lawn and Garden Equipment Sales 2019-2024 (K Units)
- Figure 38. Middle East & Africa Lawn and Garden Equipment Revenue 2019-2024 (\$ Millions)
- Figure 39. Americas Lawn and Garden Equipment Sales Market Share by Country in 2023
- Figure 40. Americas Lawn and Garden Equipment Revenue Market Share by Country in 2023
- Figure 41. Americas Lawn and Garden Equipment Sales Market Share by Type (2019-2024)
- Figure 42. Americas Lawn and Garden Equipment Sales Market Share by Application (2019-2024)
- Figure 43. United States Lawn and Garden Equipment Revenue Growth 2019-2024 (\$ Millions)
- Figure 44. Canada Lawn and Garden Equipment Revenue Growth 2019-2024 (\$ Millions)
- Figure 45. Mexico Lawn and Garden Equipment Revenue Growth 2019-2024 (\$ Millions)
- Figure 46. Brazil Lawn and Garden Equipment Revenue Growth 2019-2024 (\$ Millions)
- Figure 47. APAC Lawn and Garden Equipment Sales Market Share by Region in 2023
- Figure 48. APAC Lawn and Garden Equipment Revenue Market Share by Regions in 2023
- Figure 49. APAC Lawn and Garden Equipment Sales Market Share by Type (2019-2024)
- Figure 50. APAC Lawn and Garden Equipment Sales Market Share by Application (2019-2024)



- Figure 51. China Lawn and Garden Equipment Revenue Growth 2019-2024 (\$ Millions)
- Figure 52. Japan Lawn and Garden Equipment Revenue Growth 2019-2024 (\$ Millions)
- Figure 53. South Korea Lawn and Garden Equipment Revenue Growth 2019-2024 (\$ Millions)
- Figure 54. Southeast Asia Lawn and Garden Equipment Revenue Growth 2019-2024 (\$ Millions)
- Figure 55. India Lawn and Garden Equipment Revenue Growth 2019-2024 (\$ Millions)
- Figure 56. Australia Lawn and Garden Equipment Revenue Growth 2019-2024 (\$ Millions)
- Figure 57. China Taiwan Lawn and Garden Equipment Revenue Growth 2019-2024 (\$ Millions)
- Figure 58. Europe Lawn and Garden Equipment Sales Market Share by Country in 2023
- Figure 59. Europe Lawn and Garden Equipment Revenue Market Share by Country in 2023
- Figure 60. Europe Lawn and Garden Equipment Sales Market Share by Type (2019-2024)
- Figure 61. Europe Lawn and Garden Equipment Sales Market Share by Application (2019-2024)
- Figure 62. Germany Lawn and Garden Equipment Revenue Growth 2019-2024 (\$ Millions)
- Figure 63. France Lawn and Garden Equipment Revenue Growth 2019-2024 (\$ Millions)
- Figure 64. UK Lawn and Garden Equipment Revenue Growth 2019-2024 (\$ Millions)
- Figure 65. Italy Lawn and Garden Equipment Revenue Growth 2019-2024 (\$ Millions)
- Figure 66. Russia Lawn and Garden Equipment Revenue Growth 2019-2024 (\$ Millions)
- Figure 67. Middle East & Africa Lawn and Garden Equipment Sales Market Share by Country in 2023
- Figure 68. Middle East & Africa Lawn and Garden Equipment Revenue Market Share by Country in 2023
- Figure 69. Middle East & Africa Lawn and Garden Equipment Sales Market Share by Type (2019-2024)
- Figure 70. Middle East & Africa Lawn and Garden Equipment Sales Market Share by Application (2019-2024)
- Figure 71. Egypt Lawn and Garden Equipment Revenue Growth 2019-2024 (\$ Millions)
- Figure 72. South Africa Lawn and Garden Equipment Revenue Growth 2019-2024 (\$ Millions)
- Figure 73. Israel Lawn and Garden Equipment Revenue Growth 2019-2024 (\$ Millions)



Figure 74. Turkey Lawn and Garden Equipment Revenue Growth 2019-2024 (\$ Millions)

Figure 75. GCC Country Lawn and Garden Equipment Revenue Growth 2019-2024 (\$ Millions)

Figure 76. Manufacturing Cost Structure Analysis of Lawn and Garden Equipment in 2023

Figure 77. Manufacturing Process Analysis of Lawn and Garden Equipment

Figure 78. Industry Chain Structure of Lawn and Garden Equipment

Figure 79. Channels of Distribution

Figure 80. Global Lawn and Garden Equipment Sales Market Forecast by Region (2025-2030)

Figure 81. Global Lawn and Garden Equipment Revenue Market Share Forecast by Region (2025-2030)

Figure 82. Global Lawn and Garden Equipment Sales Market Share Forecast by Type (2025-2030)

Figure 83. Global Lawn and Garden Equipment Revenue Market Share Forecast by Type (2025-2030)

Figure 84. Global Lawn and Garden Equipment Sales Market Share Forecast by Application (2025-2030)

Figure 85. Global Lawn and Garden Equipment Revenue Market Share Forecast by Application (2025-2030)



I would like to order

Product name: Global Lawn and Garden Equipment Market Growth 2024-2030

Product link: https://marketpublishers.com/r/GA1C00CBBFCEN.html

Price: US\$ 3,660.00 (Single User License / Electronic Delivery)

If you want to order Corporate License or Hard Copy, please, contact our Customer

Service:

info@marketpublishers.com

Payment

To pay by Credit Card (Visa, MasterCard, American Express, PayPal), please, click button on product page https://marketpublishers.com/r/GA1C00CBBFCEN.html

To pay by Wire Transfer, please, fill in your contact details in the form below:

First name:		
Last name:		
Email:		
Company:		
Address:		
City:		
Zip code:		
Country:		
Tel:		
Fax:		
Your message:		
	**All fields are required	
	Custumer signature	

Please, note that by ordering from marketpublishers.com you are agreeing to our Terms & Conditions at https://marketpublishers.com/docs/terms.html

To place an order via fax simply print this form, fill in the information below and fax the completed form to +44 20 7900 3970