

Global Laundry Gel Ball Market Growth 2024-2030

https://marketpublishers.com/r/G756C8CB74DEEN.html

Date: February 2024

Pages: 111

Price: US\$ 3,660.00 (Single User License)

ID: G756C8CB74DEEN

Abstracts

The report requires updating with new data and is sent in 48 hours after order is placed.

According to our LPI (LP Information) latest study, the global Laundry Gel Ball market size was valued at US\$ 3923.9 million in 2023. With growing demand in downstream market, the Laundry Gel Ball is forecast to a readjusted size of US\$ 6263.4 million by 2030 with a CAGR of 6.9% during review period.

The research report highlights the growth potential of the global Laundry Gel Ball market. Laundry Gel Ball are expected to show stable growth in the future market. However, product differentiation, reducing costs, and supply chain optimization remain crucial for the widespread adoption of Laundry Gel Ball. Market players need to invest in research and development, forge strategic partnerships, and align their offerings with evolving consumer preferences to capitalize on the immense opportunities presented by the Laundry Gel Ball market.

Laundry Gel Ball is invented and manufactured from Japan. This revolutionary invention gives a new twist to the conventional way of doing laundry. Just a quick rinse after wash and your laundry will be clean and white. No more washing powder residue or detergent clump on your clothes.

Key Features:

The report on Laundry Gel Ball market reflects various aspects and provide valuable insights into the industry.

Market Size and Growth: The research report provide an overview of the current size and growth of the Laundry Gel Ball market. It may include historical data, market segmentation by Type (e.g., Box Type, Bag Type), and regional breakdowns.



Market Drivers and Challenges: The report can identify and analyse the factors driving the growth of the Laundry Gel Ball market, such as government regulations, environmental concerns, technological advancements, and changing consumer preferences. It can also highlight the challenges faced by the industry, including infrastructure limitations, range anxiety, and high upfront costs.

Competitive Landscape: The research report provides analysis of the competitive landscape within the Laundry Gel Ball market. It includes profiles of key players, their market share, strategies, and product offerings. The report can also highlight emerging players and their potential impact on the market.

Technological Developments: The research report can delve into the latest technological developments in the Laundry Gel Ball industry. This include advancements in Laundry Gel Ball technology, Laundry Gel Ball new entrants, Laundry Gel Ball new investment, and other innovations that are shaping the future of Laundry Gel Ball.

Downstream Procumbent Preference: The report can shed light on customer procumbent behaviour and adoption trends in the Laundry Gel Ball market. It includes factors influencing customer 'purchasing decisions, preferences for Laundry Gel Ball product.

Government Policies and Incentives: The research report analyse the impact of government policies and incentives on the Laundry Gel Ball market. This may include an assessment of regulatory frameworks, subsidies, tax incentives, and other measures aimed at promoting Laundry Gel Ball market. The report also evaluates the effectiveness of these policies in driving market growth.

Environmental Impact and Sustainability: The research report assess the environmental impact and sustainability aspects of the Laundry Gel Ball market.

Market Forecasts and Future Outlook: Based on the analysis conducted, the research report provide market forecasts and outlook for the Laundry Gel Ball industry. This includes projections of market size, growth rates, regional trends, and predictions on technological advancements and policy developments.

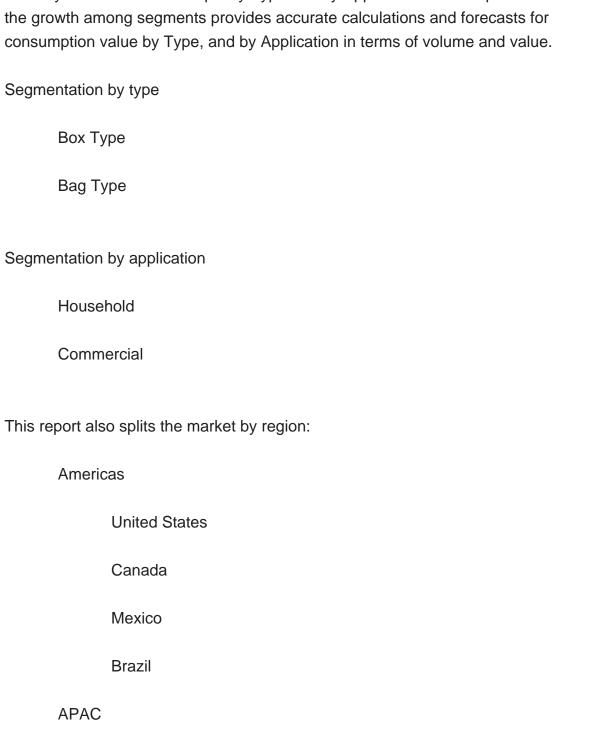
Recommendations and Opportunities: The report conclude with recommendations for industry stakeholders, policymakers, and investors. It highlights potential opportunities



for market players to capitalize on emerging trends, overcome challenges, and contribute to the growth and development of the Laundry Gel Ball market.

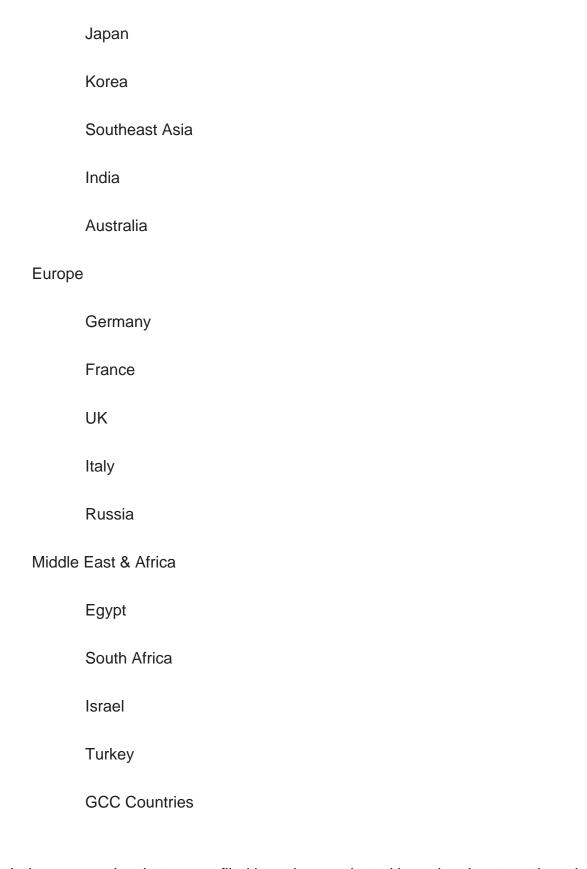
Market Segmentation:

Laundry Gel Ball market is split by Type and by Application. For the period 2019-2030,



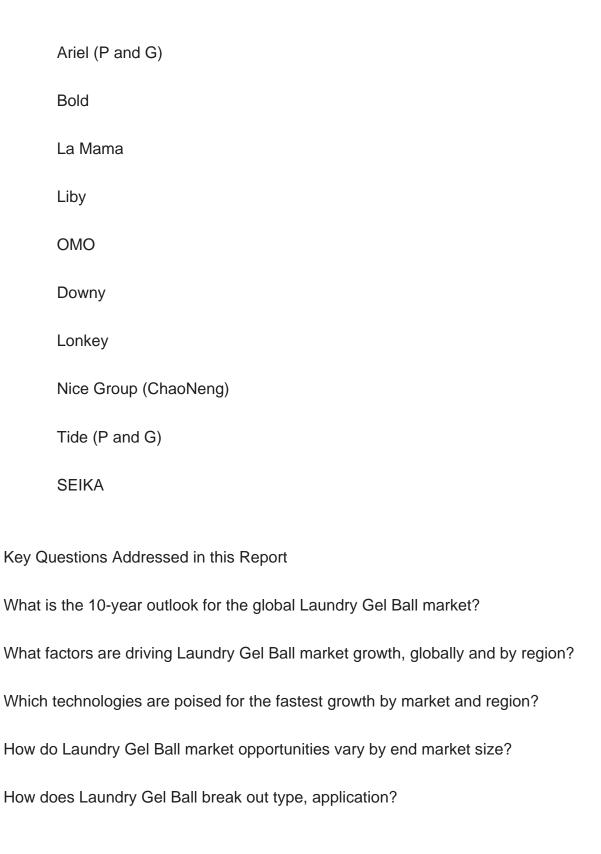
China





The below companies that are profiled have been selected based on inputs gathered from primary experts and analyzing the company's coverage, product portfolio, its market penetration.







Contents

1 SCOPE OF THE REPORT

- 1.1 Market Introduction
- 1.2 Years Considered
- 1.3 Research Objectives
- 1.4 Market Research Methodology
- 1.5 Research Process and Data Source
- 1.6 Economic Indicators
- 1.7 Currency Considered
- 1.8 Market Estimation Caveats

2 EXECUTIVE SUMMARY

- 2.1 World Market Overview
 - 2.1.1 Global Laundry Gel Ball Annual Sales 2019-2030
- 2.1.2 World Current & Future Analysis for Laundry Gel Ball by Geographic Region, 2019, 2023 & 2030
- 2.1.3 World Current & Future Analysis for Laundry Gel Ball by Country/Region, 2019, 2023 & 2030
- 2.2 Laundry Gel Ball Segment by Type
 - 2.2.1 Box Type
 - 2.2.2 Bag Type
- 2.3 Laundry Gel Ball Sales by Type
 - 2.3.1 Global Laundry Gel Ball Sales Market Share by Type (2019-2024)
 - 2.3.2 Global Laundry Gel Ball Revenue and Market Share by Type (2019-2024)
 - 2.3.3 Global Laundry Gel Ball Sale Price by Type (2019-2024)
- 2.4 Laundry Gel Ball Segment by Application
 - 2.4.1 Household
 - 2.4.2 Commercial
- 2.5 Laundry Gel Ball Sales by Application
 - 2.5.1 Global Laundry Gel Ball Sale Market Share by Application (2019-2024)
 - 2.5.2 Global Laundry Gel Ball Revenue and Market Share by Application (2019-2024)
 - 2.5.3 Global Laundry Gel Ball Sale Price by Application (2019-2024)

3 GLOBAL LAUNDRY GEL BALL BY COMPANY

3.1 Global Laundry Gel Ball Breakdown Data by Company



- 3.1.1 Global Laundry Gel Ball Annual Sales by Company (2019-2024)
- 3.1.2 Global Laundry Gel Ball Sales Market Share by Company (2019-2024)
- 3.2 Global Laundry Gel Ball Annual Revenue by Company (2019-2024)
 - 3.2.1 Global Laundry Gel Ball Revenue by Company (2019-2024)
- 3.2.2 Global Laundry Gel Ball Revenue Market Share by Company (2019-2024)
- 3.3 Global Laundry Gel Ball Sale Price by Company
- 3.4 Key Manufacturers Laundry Gel Ball Producing Area Distribution, Sales Area, Product Type
- 3.4.1 Key Manufacturers Laundry Gel Ball Product Location Distribution
- 3.4.2 Players Laundry Gel Ball Products Offered
- 3.5 Market Concentration Rate Analysis
 - 3.5.1 Competition Landscape Analysis
 - 3.5.2 Concentration Ratio (CR3, CR5 and CR10) & (2019-2024)
- 3.6 New Products and Potential Entrants
- 3.7 Mergers & Acquisitions, Expansion

4 WORLD HISTORIC REVIEW FOR LAUNDRY GEL BALL BY GEOGRAPHIC REGION

- 4.1 World Historic Laundry Gel Ball Market Size by Geographic Region (2019-2024)
 - 4.1.1 Global Laundry Gel Ball Annual Sales by Geographic Region (2019-2024)
- 4.1.2 Global Laundry Gel Ball Annual Revenue by Geographic Region (2019-2024)
- 4.2 World Historic Laundry Gel Ball Market Size by Country/Region (2019-2024)
- 4.2.1 Global Laundry Gel Ball Annual Sales by Country/Region (2019-2024)
- 4.2.2 Global Laundry Gel Ball Annual Revenue by Country/Region (2019-2024)
- 4.3 Americas Laundry Gel Ball Sales Growth
- 4.4 APAC Laundry Gel Ball Sales Growth
- 4.5 Europe Laundry Gel Ball Sales Growth
- 4.6 Middle East & Africa Laundry Gel Ball Sales Growth

5 AMERICAS

- 5.1 Americas Laundry Gel Ball Sales by Country
- 5.1.1 Americas Laundry Gel Ball Sales by Country (2019-2024)
- 5.1.2 Americas Laundry Gel Ball Revenue by Country (2019-2024)
- 5.2 Americas Laundry Gel Ball Sales by Type
- 5.3 Americas Laundry Gel Ball Sales by Application
- 5.4 United States
- 5.5 Canada



- 5.6 Mexico
- 5.7 Brazil

6 APAC

- 6.1 APAC Laundry Gel Ball Sales by Region
 - 6.1.1 APAC Laundry Gel Ball Sales by Region (2019-2024)
 - 6.1.2 APAC Laundry Gel Ball Revenue by Region (2019-2024)
- 6.2 APAC Laundry Gel Ball Sales by Type
- 6.3 APAC Laundry Gel Ball Sales by Application
- 6.4 China
- 6.5 Japan
- 6.6 South Korea
- 6.7 Southeast Asia
- 6.8 India
- 6.9 Australia
- 6.10 China Taiwan

7 EUROPE

- 7.1 Europe Laundry Gel Ball by Country
 - 7.1.1 Europe Laundry Gel Ball Sales by Country (2019-2024)
- 7.1.2 Europe Laundry Gel Ball Revenue by Country (2019-2024)
- 7.2 Europe Laundry Gel Ball Sales by Type
- 7.3 Europe Laundry Gel Ball Sales by Application
- 7.4 Germany
- 7.5 France
- 7.6 UK
- 7.7 Italy
- 7.8 Russia

8 MIDDLE EAST & AFRICA

- 8.1 Middle East & Africa Laundry Gel Ball by Country
 - 8.1.1 Middle East & Africa Laundry Gel Ball Sales by Country (2019-2024)
 - 8.1.2 Middle East & Africa Laundry Gel Ball Revenue by Country (2019-2024)
- 8.2 Middle East & Africa Laundry Gel Ball Sales by Type
- 8.3 Middle East & Africa Laundry Gel Ball Sales by Application
- 8.4 Egypt



- 8.5 South Africa
- 8.6 Israel
- 8.7 Turkey
- 8.8 GCC Countries

9 MARKET DRIVERS, CHALLENGES AND TRENDS

- 9.1 Market Drivers & Growth Opportunities
- 9.2 Market Challenges & Risks
- 9.3 Industry Trends

10 MANUFACTURING COST STRUCTURE ANALYSIS

- 10.1 Raw Material and Suppliers
- 10.2 Manufacturing Cost Structure Analysis of Laundry Gel Ball
- 10.3 Manufacturing Process Analysis of Laundry Gel Ball
- 10.4 Industry Chain Structure of Laundry Gel Ball

11 MARKETING, DISTRIBUTORS AND CUSTOMER

- 11.1 Sales Channel
 - 11.1.1 Direct Channels
 - 11.1.2 Indirect Channels
- 11.2 Laundry Gel Ball Distributors
- 11.3 Laundry Gel Ball Customer

12 WORLD FORECAST REVIEW FOR LAUNDRY GEL BALL BY GEOGRAPHIC REGION

- 12.1 Global Laundry Gel Ball Market Size Forecast by Region
 - 12.1.1 Global Laundry Gel Ball Forecast by Region (2025-2030)
- 12.1.2 Global Laundry Gel Ball Annual Revenue Forecast by Region (2025-2030)
- 12.2 Americas Forecast by Country
- 12.3 APAC Forecast by Region
- 12.4 Europe Forecast by Country
- 12.5 Middle East & Africa Forecast by Country
- 12.6 Global Laundry Gel Ball Forecast by Type
- 12.7 Global Laundry Gel Ball Forecast by Application



13 KEY PLAYERS ANALYSIS

1:	3.1	Ariel	(P and	G)

- 13.1.1 Ariel (P and G) Company Information
- 13.1.2 Ariel (P and G) Laundry Gel Ball Product Portfolios and Specifications
- 13.1.3 Ariel (P and G) Laundry Gel Ball Sales, Revenue, Price and Gross Margin (2019-2024)
 - 13.1.4 Ariel (P and G) Main Business Overview
 - 13.1.5 Ariel (P and G) Latest Developments

13.2 Bold

- 13.2.1 Bold Company Information
- 13.2.2 Bold Laundry Gel Ball Product Portfolios and Specifications
- 13.2.3 Bold Laundry Gel Ball Sales, Revenue, Price and Gross Margin (2019-2024)
- 13.2.4 Bold Main Business Overview
- 13.2.5 Bold Latest Developments

13.3 La Mama

- 13.3.1 La Mama Company Information
- 13.3.2 La Mama Laundry Gel Ball Product Portfolios and Specifications
- 13.3.3 La Mama Laundry Gel Ball Sales, Revenue, Price and Gross Margin (2019-2024)
 - 13.3.4 La Mama Main Business Overview
 - 13.3.5 La Mama Latest Developments

13.4 Liby

- 13.4.1 Liby Company Information
- 13.4.2 Liby Laundry Gel Ball Product Portfolios and Specifications
- 13.4.3 Liby Laundry Gel Ball Sales, Revenue, Price and Gross Margin (2019-2024)
- 13.4.4 Liby Main Business Overview
- 13.4.5 Liby Latest Developments

13.5 OMO

- 13.5.1 OMO Company Information
- 13.5.2 OMO Laundry Gel Ball Product Portfolios and Specifications
- 13.5.3 OMO Laundry Gel Ball Sales, Revenue, Price and Gross Margin (2019-2024)
- 13.5.4 OMO Main Business Overview
- 13.5.5 OMO Latest Developments

13.6 Downy

- 13.6.1 Downy Company Information
- 13.6.2 Downy Laundry Gel Ball Product Portfolios and Specifications
- 13.6.3 Downy Laundry Gel Ball Sales, Revenue, Price and Gross Margin (2019-2024)
- 13.6.4 Downy Main Business Overview



13.6.5 Downy Latest Developments

13.7 Lonkey

- 13.7.1 Lonkey Company Information
- 13.7.2 Lonkey Laundry Gel Ball Product Portfolios and Specifications
- 13.7.3 Lonkey Laundry Gel Ball Sales, Revenue, Price and Gross Margin (2019-2024)
- 13.7.4 Lonkey Main Business Overview
- 13.7.5 Lonkey Latest Developments
- 13.8 Nice Group (ChaoNeng)
 - 13.8.1 Nice Group (ChaoNeng) Company Information
- 13.8.2 Nice Group (ChaoNeng) Laundry Gel Ball Product Portfolios and Specifications
- 13.8.3 Nice Group (ChaoNeng) Laundry Gel Ball Sales, Revenue, Price and Gross

Margin (2019-2024)

- 13.8.4 Nice Group (ChaoNeng) Main Business Overview
- 13.8.5 Nice Group (ChaoNeng) Latest Developments
- 13.9 Tide (P and G)
 - 13.9.1 Tide (P and G) Company Information
 - 13.9.2 Tide (P and G) Laundry Gel Ball Product Portfolios and Specifications
- 13.9.3 Tide (P and G) Laundry Gel Ball Sales, Revenue, Price and Gross Margin (2019-2024)
 - 13.9.4 Tide (P and G) Main Business Overview
 - 13.9.5 Tide (P and G) Latest Developments
- 13.10 SEIKA
 - 13.10.1 SEIKA Company Information
 - 13.10.2 SEIKA Laundry Gel Ball Product Portfolios and Specifications
 - 13.10.3 SEIKA Laundry Gel Ball Sales, Revenue, Price and Gross Margin (2019-2024)
 - 13.10.4 SEIKA Main Business Overview
 - 13.10.5 SEIKA Latest Developments

14 RESEARCH FINDINGS AND CONCLUSION



List Of Tables

LIST OF TABLES

- Table 1. Laundry Gel Ball Annual Sales CAGR by Geographic Region (2019, 2023 & 2030) & (\$ millions)
- Table 2. Laundry Gel Ball Annual Sales CAGR by Country/Region (2019, 2023 & 2030) & (\$ millions)
- Table 3. Major Players of Box Type
- Table 4. Major Players of Bag Type
- Table 5. Global Laundry Gel Ball Sales by Type (2019-2024) & (K Units)
- Table 6. Global Laundry Gel Ball Sales Market Share by Type (2019-2024)
- Table 7. Global Laundry Gel Ball Revenue by Type (2019-2024) & (\$ million)
- Table 8. Global Laundry Gel Ball Revenue Market Share by Type (2019-2024)
- Table 9. Global Laundry Gel Ball Sale Price by Type (2019-2024) & (USD/Unit)
- Table 10. Global Laundry Gel Ball Sales by Application (2019-2024) & (K Units)
- Table 11. Global Laundry Gel Ball Sales Market Share by Application (2019-2024)
- Table 12. Global Laundry Gel Ball Revenue by Application (2019-2024)
- Table 13. Global Laundry Gel Ball Revenue Market Share by Application (2019-2024)
- Table 14. Global Laundry Gel Ball Sale Price by Application (2019-2024) & (USD/Unit)
- Table 15. Global Laundry Gel Ball Sales by Company (2019-2024) & (K Units)
- Table 16. Global Laundry Gel Ball Sales Market Share by Company (2019-2024)
- Table 17. Global Laundry Gel Ball Revenue by Company (2019-2024) (\$ Millions)
- Table 18. Global Laundry Gel Ball Revenue Market Share by Company (2019-2024)
- Table 19. Global Laundry Gel Ball Sale Price by Company (2019-2024) & (USD/Unit)
- Table 20. Key Manufacturers Laundry Gel Ball Producing Area Distribution and Sales Area
- Table 21. Players Laundry Gel Ball Products Offered
- Table 22. Laundry Gel Ball Concentration Ratio (CR3, CR5 and CR10) & (2019-2024)
- Table 23. New Products and Potential Entrants
- Table 24. Mergers & Acquisitions, Expansion
- Table 25. Global Laundry Gel Ball Sales by Geographic Region (2019-2024) & (K Units)
- Table 26. Global Laundry Gel Ball Sales Market Share Geographic Region (2019-2024)
- Table 27. Global Laundry Gel Ball Revenue by Geographic Region (2019-2024) & (\$ millions)
- Table 28. Global Laundry Gel Ball Revenue Market Share by Geographic Region (2019-2024)
- Table 29. Global Laundry Gel Ball Sales by Country/Region (2019-2024) & (K Units)
- Table 30. Global Laundry Gel Ball Sales Market Share by Country/Region (2019-2024)



- Table 31. Global Laundry Gel Ball Revenue by Country/Region (2019-2024) & (\$ millions)
- Table 32. Global Laundry Gel Ball Revenue Market Share by Country/Region (2019-2024)
- Table 33. Americas Laundry Gel Ball Sales by Country (2019-2024) & (K Units)
- Table 34. Americas Laundry Gel Ball Sales Market Share by Country (2019-2024)
- Table 35. Americas Laundry Gel Ball Revenue by Country (2019-2024) & (\$ Millions)
- Table 36. Americas Laundry Gel Ball Revenue Market Share by Country (2019-2024)
- Table 37. Americas Laundry Gel Ball Sales by Type (2019-2024) & (K Units)
- Table 38. Americas Laundry Gel Ball Sales by Application (2019-2024) & (K Units)
- Table 39. APAC Laundry Gel Ball Sales by Region (2019-2024) & (K Units)
- Table 40. APAC Laundry Gel Ball Sales Market Share by Region (2019-2024)
- Table 41. APAC Laundry Gel Ball Revenue by Region (2019-2024) & (\$ Millions)
- Table 42. APAC Laundry Gel Ball Revenue Market Share by Region (2019-2024)
- Table 43. APAC Laundry Gel Ball Sales by Type (2019-2024) & (K Units)
- Table 44. APAC Laundry Gel Ball Sales by Application (2019-2024) & (K Units)
- Table 45. Europe Laundry Gel Ball Sales by Country (2019-2024) & (K Units)
- Table 46. Europe Laundry Gel Ball Sales Market Share by Country (2019-2024)
- Table 47. Europe Laundry Gel Ball Revenue by Country (2019-2024) & (\$ Millions)
- Table 48. Europe Laundry Gel Ball Revenue Market Share by Country (2019-2024)
- Table 49. Europe Laundry Gel Ball Sales by Type (2019-2024) & (K Units)
- Table 50. Europe Laundry Gel Ball Sales by Application (2019-2024) & (K Units)
- Table 51. Middle East & Africa Laundry Gel Ball Sales by Country (2019-2024) & (K Units)
- Table 52. Middle East & Africa Laundry Gel Ball Sales Market Share by Country (2019-2024)
- Table 53. Middle East & Africa Laundry Gel Ball Revenue by Country (2019-2024) & (\$ Millions)
- Table 54. Middle East & Africa Laundry Gel Ball Revenue Market Share by Country (2019-2024)
- Table 55. Middle East & Africa Laundry Gel Ball Sales by Type (2019-2024) & (K Units)
- Table 56. Middle East & Africa Laundry Gel Ball Sales by Application (2019-2024) & (K Units)
- Table 57. Key Market Drivers & Growth Opportunities of Laundry Gel Ball
- Table 58. Key Market Challenges & Risks of Laundry Gel Ball
- Table 59. Key Industry Trends of Laundry Gel Ball
- Table 60. Laundry Gel Ball Raw Material
- Table 61. Key Suppliers of Raw Materials
- Table 62. Laundry Gel Ball Distributors List



- Table 63. Laundry Gel Ball Customer List
- Table 64. Global Laundry Gel Ball Sales Forecast by Region (2025-2030) & (K Units)
- Table 65. Global Laundry Gel Ball Revenue Forecast by Region (2025-2030) & (\$ millions)
- Table 66. Americas Laundry Gel Ball Sales Forecast by Country (2025-2030) & (K Units)
- Table 67. Americas Laundry Gel Ball Revenue Forecast by Country (2025-2030) & (\$ millions)
- Table 68. APAC Laundry Gel Ball Sales Forecast by Region (2025-2030) & (K Units)
- Table 69. APAC Laundry Gel Ball Revenue Forecast by Region (2025-2030) & (\$ millions)
- Table 70. Europe Laundry Gel Ball Sales Forecast by Country (2025-2030) & (K Units)
- Table 71. Europe Laundry Gel Ball Revenue Forecast by Country (2025-2030) & (\$ millions)
- Table 72. Middle East & Africa Laundry Gel Ball Sales Forecast by Country (2025-2030) & (K Units)
- Table 73. Middle East & Africa Laundry Gel Ball Revenue Forecast by Country (2025-2030) & (\$ millions)
- Table 74. Global Laundry Gel Ball Sales Forecast by Type (2025-2030) & (K Units)
- Table 75. Global Laundry Gel Ball Revenue Forecast by Type (2025-2030) & (\$ Millions)
- Table 76. Global Laundry Gel Ball Sales Forecast by Application (2025-2030) & (K Units)
- Table 77. Global Laundry Gel Ball Revenue Forecast by Application (2025-2030) & (\$ Millions)
- Table 78. Ariel (P and G) Basic Information, Laundry Gel Ball Manufacturing Base, Sales Area and Its Competitors
- Table 79. Ariel (P and G) Laundry Gel Ball Product Portfolios and Specifications
- Table 80. Ariel (P and G) Laundry Gel Ball Sales (K Units), Revenue (\$ Million), Price (USD/Unit) and Gross Margin (2019-2024)
- Table 81. Ariel (P and G) Main Business
- Table 82. Ariel (P and G) Latest Developments
- Table 83. Bold Basic Information, Laundry Gel Ball Manufacturing Base, Sales Area and Its Competitors
- Table 84. Bold Laundry Gel Ball Product Portfolios and Specifications
- Table 85. Bold Laundry Gel Ball Sales (K Units), Revenue (\$ Million), Price (USD/Unit) and Gross Margin (2019-2024)
- Table 86. Bold Main Business
- Table 87. Bold Latest Developments



Table 88. La Mama Basic Information, Laundry Gel Ball Manufacturing Base, Sales Area and Its Competitors

Table 89. La Mama Laundry Gel Ball Product Portfolios and Specifications

Table 90. La Mama Laundry Gel Ball Sales (K Units), Revenue (\$ Million), Price (USD/Unit) and Gross Margin (2019-2024)

Table 91. La Mama Main Business

Table 92. La Mama Latest Developments

Table 93. Liby Basic Information, Laundry Gel Ball Manufacturing Base, Sales Area and Its Competitors

Table 94. Liby Laundry Gel Ball Product Portfolios and Specifications

Table 95. Liby Laundry Gel Ball Sales (K Units), Revenue (\$ Million), Price (USD/Unit) and Gross Margin (2019-2024)

Table 96. Liby Main Business

Table 97. Liby Latest Developments

Table 98. OMO Basic Information, Laundry Gel Ball Manufacturing Base, Sales Area and Its Competitors

Table 99. OMO Laundry Gel Ball Product Portfolios and Specifications

Table 100. OMO Laundry Gel Ball Sales (K Units), Revenue (\$ Million), Price (USD/Unit) and Gross Margin (2019-2024)

Table 101. OMO Main Business

Table 102. OMO Latest Developments

Table 103. Downy Basic Information, Laundry Gel Ball Manufacturing Base, Sales Area and Its Competitors

Table 104. Downy Laundry Gel Ball Product Portfolios and Specifications

Table 105. Downy Laundry Gel Ball Sales (K Units), Revenue (\$ Million), Price (USD/Unit) and Gross Margin (2019-2024)

Table 106. Downy Main Business

Table 107. Downy Latest Developments

Table 108. Lonkey Basic Information, Laundry Gel Ball Manufacturing Base, Sales Area and Its Competitors

Table 109. Lonkey Laundry Gel Ball Product Portfolios and Specifications

Table 110. Lonkey Laundry Gel Ball Sales (K Units), Revenue (\$ Million), Price (USD/Unit) and Gross Margin (2019-2024)

Table 111. Lonkey Main Business

Table 112. Lonkey Latest Developments

Table 113. Nice Group (ChaoNeng) Basic Information, Laundry Gel Ball Manufacturing Base, Sales Area and Its Competitors

Table 114. Nice Group (ChaoNeng) Laundry Gel Ball Product Portfolios and Specifications



Table 115. Nice Group (ChaoNeng) Laundry Gel Ball Sales (K Units), Revenue (\$

Million), Price (USD/Unit) and Gross Margin (2019-2024)

Table 116. Nice Group (ChaoNeng) Main Business

Table 117. Nice Group (ChaoNeng) Latest Developments

Table 118. Tide (P and G) Basic Information, Laundry Gel Ball Manufacturing Base,

Sales Area and Its Competitors

Table 119. Tide (P and G) Laundry Gel Ball Product Portfolios and Specifications

Table 120. Tide (P and G) Laundry Gel Ball Sales (K Units), Revenue (\$ Million), Price

(USD/Unit) and Gross Margin (2019-2024)

Table 121. Tide (P and G) Main Business

Table 122. Tide (P and G) Latest Developments

Table 123. SEIKA Basic Information, Laundry Gel Ball Manufacturing Base, Sales Area

and Its Competitors

Table 124. SEIKA Laundry Gel Ball Product Portfolios and Specifications

Table 125. SEIKA Laundry Gel Ball Sales (K Units), Revenue (\$ Million), Price

(USD/Unit) and Gross Margin (2019-2024)

Table 126. SEIKA Main Business

Table 127. SEIKA Latest Developments



List Of Figures

LIST OF FIGURES

- Figure 1. Picture of Laundry Gel Ball
- Figure 2. Laundry Gel Ball Report Years Considered
- Figure 3. Research Objectives
- Figure 4. Research Methodology
- Figure 5. Research Process and Data Source
- Figure 6. Global Laundry Gel Ball Sales Growth Rate 2019-2030 (K Units)
- Figure 7. Global Laundry Gel Ball Revenue Growth Rate 2019-2030 (\$ Millions)
- Figure 8. Laundry Gel Ball Sales by Region (2019, 2023 & 2030) & (\$ Millions)
- Figure 9. Product Picture of Box Type
- Figure 10. Product Picture of Bag Type
- Figure 11. Global Laundry Gel Ball Sales Market Share by Type in 2023
- Figure 12. Global Laundry Gel Ball Revenue Market Share by Type (2019-2024)
- Figure 13. Laundry Gel Ball Consumed in Household
- Figure 14. Global Laundry Gel Ball Market: Household (2019-2024) & (K Units)
- Figure 15. Laundry Gel Ball Consumed in Commercial
- Figure 16. Global Laundry Gel Ball Market: Commercial (2019-2024) & (K Units)
- Figure 17. Global Laundry Gel Ball Sales Market Share by Application (2023)
- Figure 18. Global Laundry Gel Ball Revenue Market Share by Application in 2023
- Figure 19. Laundry Gel Ball Sales Market by Company in 2023 (K Units)
- Figure 20. Global Laundry Gel Ball Sales Market Share by Company in 2023
- Figure 21. Laundry Gel Ball Revenue Market by Company in 2023 (\$ Million)
- Figure 22. Global Laundry Gel Ball Revenue Market Share by Company in 2023
- Figure 23. Global Laundry Gel Ball Sales Market Share by Geographic Region (2019-2024)
- Figure 24. Global Laundry Gel Ball Revenue Market Share by Geographic Region in 2023
- Figure 25. Americas Laundry Gel Ball Sales 2019-2024 (K Units)
- Figure 26. Americas Laundry Gel Ball Revenue 2019-2024 (\$ Millions)
- Figure 27. APAC Laundry Gel Ball Sales 2019-2024 (K Units)
- Figure 28. APAC Laundry Gel Ball Revenue 2019-2024 (\$ Millions)
- Figure 29. Europe Laundry Gel Ball Sales 2019-2024 (K Units)
- Figure 30. Europe Laundry Gel Ball Revenue 2019-2024 (\$ Millions)
- Figure 31. Middle East & Africa Laundry Gel Ball Sales 2019-2024 (K Units)
- Figure 32. Middle East & Africa Laundry Gel Ball Revenue 2019-2024 (\$ Millions)
- Figure 33. Americas Laundry Gel Ball Sales Market Share by Country in 2023



- Figure 34. Americas Laundry Gel Ball Revenue Market Share by Country in 2023
- Figure 35. Americas Laundry Gel Ball Sales Market Share by Type (2019-2024)
- Figure 36. Americas Laundry Gel Ball Sales Market Share by Application (2019-2024)
- Figure 37. United States Laundry Gel Ball Revenue Growth 2019-2024 (\$ Millions)
- Figure 38. Canada Laundry Gel Ball Revenue Growth 2019-2024 (\$ Millions)
- Figure 39. Mexico Laundry Gel Ball Revenue Growth 2019-2024 (\$ Millions)
- Figure 40. Brazil Laundry Gel Ball Revenue Growth 2019-2024 (\$ Millions)
- Figure 41. APAC Laundry Gel Ball Sales Market Share by Region in 2023
- Figure 42. APAC Laundry Gel Ball Revenue Market Share by Regions in 2023
- Figure 43. APAC Laundry Gel Ball Sales Market Share by Type (2019-2024)
- Figure 44. APAC Laundry Gel Ball Sales Market Share by Application (2019-2024)
- Figure 45. China Laundry Gel Ball Revenue Growth 2019-2024 (\$ Millions)
- Figure 46. Japan Laundry Gel Ball Revenue Growth 2019-2024 (\$ Millions)
- Figure 47. South Korea Laundry Gel Ball Revenue Growth 2019-2024 (\$ Millions)
- Figure 48. Southeast Asia Laundry Gel Ball Revenue Growth 2019-2024 (\$ Millions)
- Figure 49. India Laundry Gel Ball Revenue Growth 2019-2024 (\$ Millions)
- Figure 50. Australia Laundry Gel Ball Revenue Growth 2019-2024 (\$ Millions)
- Figure 51. China Taiwan Laundry Gel Ball Revenue Growth 2019-2024 (\$ Millions)
- Figure 52. Europe Laundry Gel Ball Sales Market Share by Country in 2023
- Figure 53. Europe Laundry Gel Ball Revenue Market Share by Country in 2023
- Figure 54. Europe Laundry Gel Ball Sales Market Share by Type (2019-2024)
- Figure 55. Europe Laundry Gel Ball Sales Market Share by Application (2019-2024)
- Figure 56. Germany Laundry Gel Ball Revenue Growth 2019-2024 (\$ Millions)
- Figure 57. France Laundry Gel Ball Revenue Growth 2019-2024 (\$ Millions)
- Figure 58. UK Laundry Gel Ball Revenue Growth 2019-2024 (\$ Millions)
- Figure 59. Italy Laundry Gel Ball Revenue Growth 2019-2024 (\$ Millions)
- Figure 60. Russia Laundry Gel Ball Revenue Growth 2019-2024 (\$ Millions)
- Figure 61. Middle East & Africa Laundry Gel Ball Sales Market Share by Country in 2023
- Figure 62. Middle East & Africa Laundry Gel Ball Revenue Market Share by Country in 2023
- Figure 63. Middle East & Africa Laundry Gel Ball Sales Market Share by Type (2019-2024)
- Figure 64. Middle East & Africa Laundry Gel Ball Sales Market Share by Application (2019-2024)
- Figure 65. Egypt Laundry Gel Ball Revenue Growth 2019-2024 (\$ Millions)
- Figure 66. South Africa Laundry Gel Ball Revenue Growth 2019-2024 (\$ Millions)
- Figure 67. Israel Laundry Gel Ball Revenue Growth 2019-2024 (\$ Millions)
- Figure 68. Turkey Laundry Gel Ball Revenue Growth 2019-2024 (\$ Millions)



- Figure 69. GCC Country Laundry Gel Ball Revenue Growth 2019-2024 (\$ Millions)
- Figure 70. Manufacturing Cost Structure Analysis of Laundry Gel Ball in 2023
- Figure 71. Manufacturing Process Analysis of Laundry Gel Ball
- Figure 72. Industry Chain Structure of Laundry Gel Ball
- Figure 73. Channels of Distribution
- Figure 74. Global Laundry Gel Ball Sales Market Forecast by Region (2025-2030)
- Figure 75. Global Laundry Gel Ball Revenue Market Share Forecast by Region (2025-2030)
- Figure 76. Global Laundry Gel Ball Sales Market Share Forecast by Type (2025-2030)
- Figure 77. Global Laundry Gel Ball Revenue Market Share Forecast by Type (2025-2030)
- Figure 78. Global Laundry Gel Ball Sales Market Share Forecast by Application (2025-2030)
- Figure 79. Global Laundry Gel Ball Revenue Market Share Forecast by Application (2025-2030)



I would like to order

Product name: Global Laundry Gel Ball Market Growth 2024-2030

Product link: https://marketpublishers.com/r/G756C8CB74DEEN.html

Price: US\$ 3,660.00 (Single User License / Electronic Delivery)

If you want to order Corporate License or Hard Copy, please, contact our Customer

Service:

info@marketpublishers.com

Payment

To pay by Credit Card (Visa, MasterCard, American Express, PayPal), please, click button on product page https://marketpublishers.com/r/G756C8CB74DEEN.html

To pay by Wire Transfer, please, fill in your contact details in the form below:

First name:	
Last name:	
Email:	
Company:	
Address:	
City:	
Zip code:	
Country:	
Tel:	
Fax:	
Your message:	
	**All fields are required
	Custumer signature

Please, note that by ordering from marketpublishers.com you are agreeing to our Terms & Conditions at https://marketpublishers.com/docs/terms.html

To place an order via fax simply print this form, fill in the information below and fax the completed form to +44 20 7900 3970