

Global Launching Trollies Market Growth 2024-2030

https://marketpublishers.com/r/G43823FDD5EFEN.html

Date: June 2024

Pages: 132

Price: US\$ 3,660.00 (Single User License)

ID: G43823FDD5EFEN

Abstracts

The report requires updating with new data and is sent in 48 hours after order is placed.

According to our LPI (LP Information) latest study, the global Launching Trollies market size was valued at US\$ million in 2023. With growing demand in downstream market, the Launching Trollies is forecast to a readjusted size of US\$ million by 2030 with a CAGR of % during review period.

The research report highlights the growth potential of the global Launching Trollies market. Launching Trollies are expected to show stable growth in the future market. However, product differentiation, reducing costs, and supply chain optimization remain crucial for the widespread adoption of Launching Trollies. Market players need to invest in research and development, forge strategic partnerships, and align their offerings with evolving consumer preferences to capitalize on the immense opportunities presented by the Launching Trollies market.

A launching trolly is a device for launching small boats into the water.

Key Features:

The report on Launching Trollies market reflects various aspects and provide valuable insights into the industry.

Market Size and Growth: The research report provide an overview of the current size and growth of the Launching Trollies market. It may include historical data, market segmentation by Type (e.g., Foldable Launching Trollies, Unfoldable Launching Trollies), and regional breakdowns.

Market Drivers and Challenges: The report can identify and analyse the factors driving



the growth of the Launching Trollies market, such as government regulations, environmental concerns, technological advancements, and changing consumer preferences. It can also highlight the challenges faced by the industry, including infrastructure limitations, range anxiety, and high upfront costs.

Competitive Landscape: The research report provides analysis of the competitive landscape within the Launching Trollies market. It includes profiles of key players, their market share, strategies, and product offerings. The report can also highlight emerging players and their potential impact on the market.

Technological Developments: The research report can delve into the latest technological developments in the Launching Trollies industry. This include advancements in Launching Trollies technology, Launching Trollies new entrants, Launching Trollies new investment, and other innovations that are shaping the future of Launching Trollies.

Downstream Procumbent Preference: The report can shed light on customer procumbent behaviour and adoption trends in the Launching Trollies market. It includes factors influencing customer ' purchasing decisions, preferences for Launching Trollies product.

Government Policies and Incentives: The research report analyse the impact of government policies and incentives on the Launching Trollies market. This may include an assessment of regulatory frameworks, subsidies, tax incentives, and other measures aimed at promoting Launching Trollies market. The report also evaluates the effectiveness of these policies in driving market growth.

Environmental Impact and Sustainability: The research report assess the environmental impact and sustainability aspects of the Launching Trollies market.

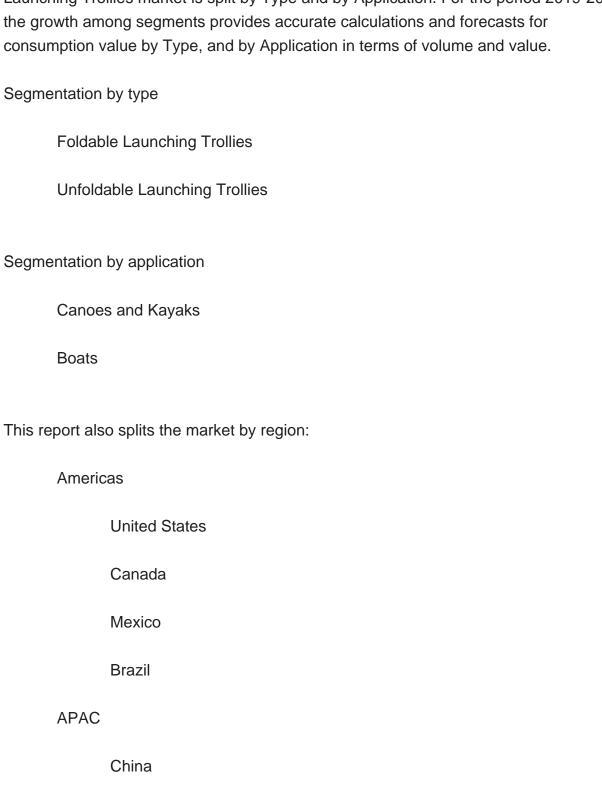
Market Forecasts and Future Outlook: Based on the analysis conducted, the research report provide market forecasts and outlook for the Launching Trollies industry. This includes projections of market size, growth rates, regional trends, and predictions on technological advancements and policy developments.

Recommendations and Opportunities: The report conclude with recommendations for industry stakeholders, policymakers, and investors. It highlights potential opportunities for market players to capitalize on emerging trends, overcome challenges, and contribute to the growth and development of the Launching Trollies market.



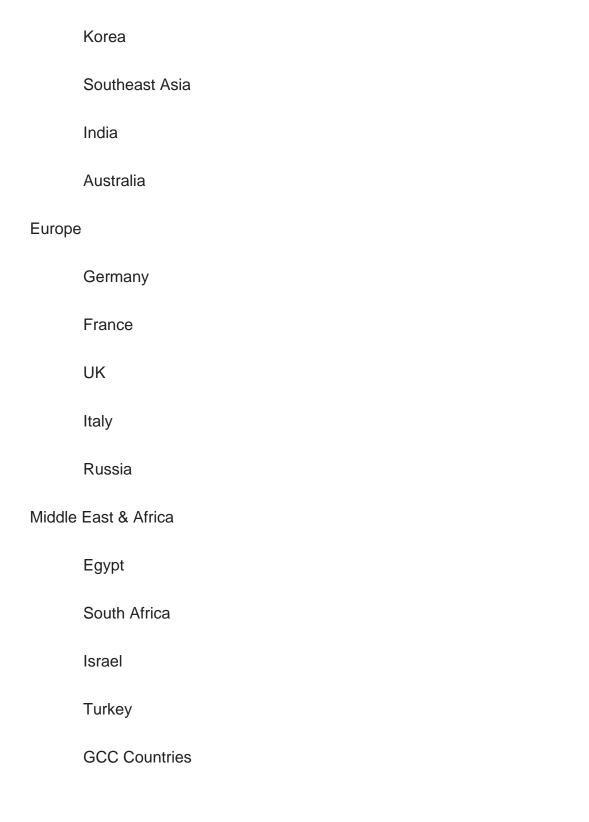
Market Segmentation:

Launching Trollies market is split by Type and by Application. For the period 2019-2030,



Japan

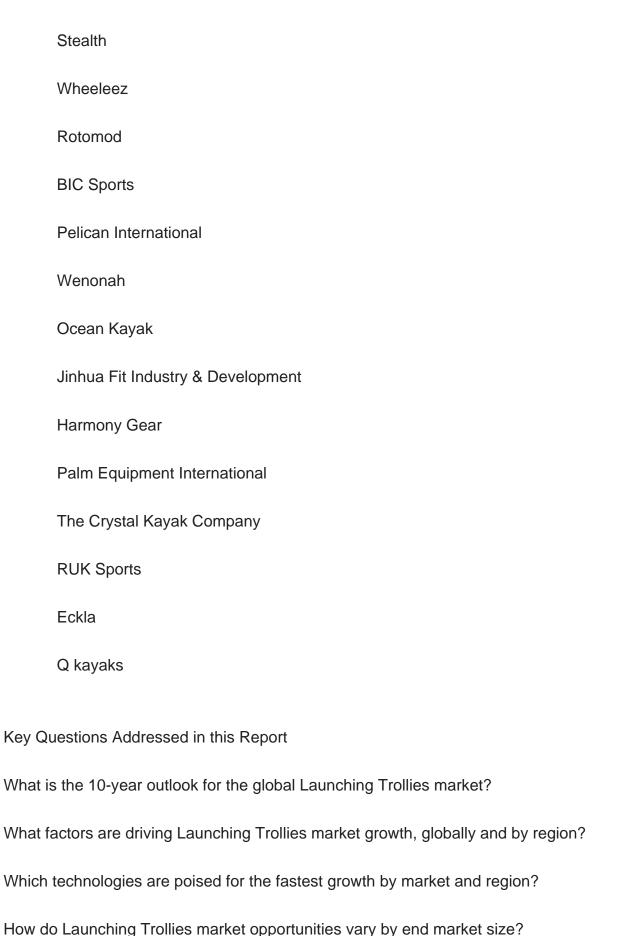




The below companies that are profiled have been selected based on inputs gathered from primary experts and analyzing the company's coverage, product portfolio, its market penetration.

AQUADESIGN







How does Launching Trollies break out type, application?



Contents

1 SCOPE OF THE REPORT

- 1.1 Market Introduction
- 1.2 Years Considered
- 1.3 Research Objectives
- 1.4 Market Research Methodology
- 1.5 Research Process and Data Source
- 1.6 Economic Indicators
- 1.7 Currency Considered
- 1.8 Market Estimation Caveats

2 EXECUTIVE SUMMARY

- 2.1 World Market Overview
- 2.1.1 Global Launching Trollies Annual Sales 2019-2030
- 2.1.2 World Current & Future Analysis for Launching Trollies by Geographic Region, 2019, 2023 & 2030
- 2.1.3 World Current & Future Analysis for Launching Trollies by Country/Region, 2019, 2023 & 2030
- 2.2 Launching Trollies Segment by Type
 - 2.2.1 Foldable Launching Trollies
 - 2.2.2 Unfoldable Launching Trollies
- 2.3 Launching Trollies Sales by Type
 - 2.3.1 Global Launching Trollies Sales Market Share by Type (2019-2024)
 - 2.3.2 Global Launching Trollies Revenue and Market Share by Type (2019-2024)
 - 2.3.3 Global Launching Trollies Sale Price by Type (2019-2024)
- 2.4 Launching Trollies Segment by Application
 - 2.4.1 Canoes and Kayaks
 - 2.4.2 Boats
- 2.5 Launching Trollies Sales by Application
 - 2.5.1 Global Launching Trollies Sale Market Share by Application (2019-2024)
- 2.5.2 Global Launching Trollies Revenue and Market Share by Application (2019-2024)
 - 2.5.3 Global Launching Trollies Sale Price by Application (2019-2024)

3 GLOBAL LAUNCHING TROLLIES BY COMPANY



- 3.1 Global Launching Trollies Breakdown Data by Company
 - 3.1.1 Global Launching Trollies Annual Sales by Company (2019-2024)
 - 3.1.2 Global Launching Trollies Sales Market Share by Company (2019-2024)
- 3.2 Global Launching Trollies Annual Revenue by Company (2019-2024)
 - 3.2.1 Global Launching Trollies Revenue by Company (2019-2024)
 - 3.2.2 Global Launching Trollies Revenue Market Share by Company (2019-2024)
- 3.3 Global Launching Trollies Sale Price by Company
- 3.4 Key Manufacturers Launching Trollies Producing Area Distribution, Sales Area, Product Type
 - 3.4.1 Key Manufacturers Launching Trollies Product Location Distribution
 - 3.4.2 Players Launching Trollies Products Offered
- 3.5 Market Concentration Rate Analysis
 - 3.5.1 Competition Landscape Analysis
 - 3.5.2 Concentration Ratio (CR3, CR5 and CR10) & (2019-2024)
- 3.6 New Products and Potential Entrants
- 3.7 Mergers & Acquisitions, Expansion

4 WORLD HISTORIC REVIEW FOR LAUNCHING TROLLIES BY GEOGRAPHIC REGION

- 4.1 World Historic Launching Trollies Market Size by Geographic Region (2019-2024)
- 4.1.1 Global Launching Trollies Annual Sales by Geographic Region (2019-2024)
- 4.1.2 Global Launching Trollies Annual Revenue by Geographic Region (2019-2024)
- 4.2 World Historic Launching Trollies Market Size by Country/Region (2019-2024)
 - 4.2.1 Global Launching Trollies Annual Sales by Country/Region (2019-2024)
 - 4.2.2 Global Launching Trollies Annual Revenue by Country/Region (2019-2024)
- 4.3 Americas Launching Trollies Sales Growth
- 4.4 APAC Launching Trollies Sales Growth
- 4.5 Europe Launching Trollies Sales Growth
- 4.6 Middle East & Africa Launching Trollies Sales Growth

5 AMERICAS

- 5.1 Americas Launching Trollies Sales by Country
 - 5.1.1 Americas Launching Trollies Sales by Country (2019-2024)
 - 5.1.2 Americas Launching Trollies Revenue by Country (2019-2024)
- 5.2 Americas Launching Trollies Sales by Type
- 5.3 Americas Launching Trollies Sales by Application
- 5.4 United States



- 5.5 Canada
- 5.6 Mexico
- 5.7 Brazil

6 APAC

- 6.1 APAC Launching Trollies Sales by Region
 - 6.1.1 APAC Launching Trollies Sales by Region (2019-2024)
 - 6.1.2 APAC Launching Trollies Revenue by Region (2019-2024)
- 6.2 APAC Launching Trollies Sales by Type
- 6.3 APAC Launching Trollies Sales by Application
- 6.4 China
- 6.5 Japan
- 6.6 South Korea
- 6.7 Southeast Asia
- 6.8 India
- 6.9 Australia
- 6.10 China Taiwan

7 EUROPE

- 7.1 Europe Launching Trollies by Country
 - 7.1.1 Europe Launching Trollies Sales by Country (2019-2024)
 - 7.1.2 Europe Launching Trollies Revenue by Country (2019-2024)
- 7.2 Europe Launching Trollies Sales by Type
- 7.3 Europe Launching Trollies Sales by Application
- 7.4 Germany
- 7.5 France
- 7.6 UK
- 7.7 Italy
- 7.8 Russia

8 MIDDLE EAST & AFRICA

- 8.1 Middle East & Africa Launching Trollies by Country
 - 8.1.1 Middle East & Africa Launching Trollies Sales by Country (2019-2024)
 - 8.1.2 Middle East & Africa Launching Trollies Revenue by Country (2019-2024)
- 8.2 Middle East & Africa Launching Trollies Sales by Type
- 8.3 Middle East & Africa Launching Trollies Sales by Application



- 8.4 Egypt
- 8.5 South Africa
- 8.6 Israel
- 8.7 Turkey
- 8.8 GCC Countries

9 MARKET DRIVERS, CHALLENGES AND TRENDS

- 9.1 Market Drivers & Growth Opportunities
- 9.2 Market Challenges & Risks
- 9.3 Industry Trends

10 MANUFACTURING COST STRUCTURE ANALYSIS

- 10.1 Raw Material and Suppliers
- 10.2 Manufacturing Cost Structure Analysis of Launching Trollies
- 10.3 Manufacturing Process Analysis of Launching Trollies
- 10.4 Industry Chain Structure of Launching Trollies

11 MARKETING, DISTRIBUTORS AND CUSTOMER

- 11.1 Sales Channel
 - 11.1.1 Direct Channels
 - 11.1.2 Indirect Channels
- 11.2 Launching Trollies Distributors
- 11.3 Launching Trollies Customer

12 WORLD FORECAST REVIEW FOR LAUNCHING TROLLIES BY GEOGRAPHIC REGION

- 12.1 Global Launching Trollies Market Size Forecast by Region
 - 12.1.1 Global Launching Trollies Forecast by Region (2025-2030)
 - 12.1.2 Global Launching Trollies Annual Revenue Forecast by Region (2025-2030)
- 12.2 Americas Forecast by Country
- 12.3 APAC Forecast by Region
- 12.4 Europe Forecast by Country
- 12.5 Middle East & Africa Forecast by Country
- 12.6 Global Launching Trollies Forecast by Type
- 12.7 Global Launching Trollies Forecast by Application



13 KEY PLAYERS ANALYSIS

13.1 AQUADESIGN

- 13.1.1 AQUADESIGN Company Information
- 13.1.2 AQUADESIGN Launching Trollies Product Portfolios and Specifications
- 13.1.3 AQUADESIGN Launching Trollies Sales, Revenue, Price and Gross Margin (2019-2024)
 - 13.1.4 AQUADESIGN Main Business Overview
 - 13.1.5 AQUADESIGN Latest Developments

13.2 Stealth

- 13.2.1 Stealth Company Information
- 13.2.2 Stealth Launching Trollies Product Portfolios and Specifications
- 13.2.3 Stealth Launching Trollies Sales, Revenue, Price and Gross Margin (2019-2024)
 - 13.2.4 Stealth Main Business Overview
 - 13.2.5 Stealth Latest Developments

13.3 Wheeleez

- 13.3.1 Wheeleez Company Information
- 13.3.2 Wheeleez Launching Trollies Product Portfolios and Specifications
- 13.3.3 Wheeleez Launching Trollies Sales, Revenue, Price and Gross Margin (2019-2024)
 - 13.3.4 Wheeleez Main Business Overview
 - 13.3.5 Wheeleez Latest Developments

13.4 Rotomod

- 13.4.1 Rotomod Company Information
- 13.4.2 Rotomod Launching Trollies Product Portfolios and Specifications
- 13.4.3 Rotomod Launching Trollies Sales, Revenue, Price and Gross Margin (2019-2024)
 - 13.4.4 Rotomod Main Business Overview
 - 13.4.5 Rotomod Latest Developments

13.5 BIC Sports

- 13.5.1 BIC Sports Company Information
- 13.5.2 BIC Sports Launching Trollies Product Portfolios and Specifications
- 13.5.3 BIC Sports Launching Trollies Sales, Revenue, Price and Gross Margin (2019-2024)
 - 13.5.4 BIC Sports Main Business Overview
 - 13.5.5 BIC Sports Latest Developments
- 13.6 Pelican International



- 13.6.1 Pelican International Company Information
- 13.6.2 Pelican International Launching Trollies Product Portfolios and Specifications
- 13.6.3 Pelican International Launching Trollies Sales, Revenue, Price and Gross Margin (2019-2024)
 - 13.6.4 Pelican International Main Business Overview
 - 13.6.5 Pelican International Latest Developments
- 13.7 Wenonah
 - 13.7.1 Wenonah Company Information
 - 13.7.2 Wenonah Launching Trollies Product Portfolios and Specifications
- 13.7.3 Wenonah Launching Trollies Sales, Revenue, Price and Gross Margin (2019-2024)
 - 13.7.4 Wenonah Main Business Overview
 - 13.7.5 Wenonah Latest Developments
- 13.8 Ocean Kayak
 - 13.8.1 Ocean Kayak Company Information
 - 13.8.2 Ocean Kayak Launching Trollies Product Portfolios and Specifications
- 13.8.3 Ocean Kayak Launching Trollies Sales, Revenue, Price and Gross Margin (2019-2024)
 - 13.8.4 Ocean Kayak Main Business Overview
 - 13.8.5 Ocean Kayak Latest Developments
- 13.9 Jinhua Fit Industry & Development
- 13.9.1 Jinhua Fit Industry & Development Company Information
- 13.9.2 Jinhua Fit Industry & Development Launching Trollies Product Portfolios and Specifications
- 13.9.3 Jinhua Fit Industry & Development Launching Trollies Sales, Revenue, Price and Gross Margin (2019-2024)
 - 13.9.4 Jinhua Fit Industry & Development Main Business Overview
 - 13.9.5 Jinhua Fit Industry & Development Latest Developments
- 13.10 Harmony Gear
 - 13.10.1 Harmony Gear Company Information
 - 13.10.2 Harmony Gear Launching Trollies Product Portfolios and Specifications
- 13.10.3 Harmony Gear Launching Trollies Sales, Revenue, Price and Gross Margin (2019-2024)
 - 13.10.4 Harmony Gear Main Business Overview
 - 13.10.5 Harmony Gear Latest Developments
- 13.11 Palm Equipment International
 - 13.11.1 Palm Equipment International Company Information
- 13.11.2 Palm Equipment International Launching Trollies Product Portfolios and Specifications



- 13.11.3 Palm Equipment International Launching Trollies Sales, Revenue, Price and Gross Margin (2019-2024)
 - 13.11.4 Palm Equipment International Main Business Overview
 - 13.11.5 Palm Equipment International Latest Developments
- 13.12 The Crystal Kayak Company
 - 13.12.1 The Crystal Kayak Company Company Information
- 13.12.2 The Crystal Kayak Company Launching Trollies Product Portfolios and Specifications
- 13.12.3 The Crystal Kayak Company Launching Trollies Sales, Revenue, Price and Gross Margin (2019-2024)
 - 13.12.4 The Crystal Kayak Company Main Business Overview
 - 13.12.5 The Crystal Kayak Company Latest Developments
- 13.13 RUK Sports
 - 13.13.1 RUK Sports Company Information
 - 13.13.2 RUK Sports Launching Trollies Product Portfolios and Specifications
- 13.13.3 RUK Sports Launching Trollies Sales, Revenue, Price and Gross Margin (2019-2024)
 - 13.13.4 RUK Sports Main Business Overview
 - 13.13.5 RUK Sports Latest Developments
- 13.14 Eckla
- 13.14.1 Eckla Company Information
- 13.14.2 Eckla Launching Trollies Product Portfolios and Specifications
- 13.14.3 Eckla Launching Trollies Sales, Revenue, Price and Gross Margin (2019-2024)
 - 13.14.4 Eckla Main Business Overview
 - 13.14.5 Eckla Latest Developments
- 13.15 Q kayaks
 - 13.15.1 Q kayaks Company Information
 - 13.15.2 Q kayaks Launching Trollies Product Portfolios and Specifications
- 13.15.3 Q kayaks Launching Trollies Sales, Revenue, Price and Gross Margin (2019-2024)
 - 13.15.4 Q kayaks Main Business Overview
 - 13.15.5 Q kayaks Latest Developments

14 RESEARCH FINDINGS AND CONCLUSION



List Of Tables

LIST OF TABLES

- Table 1. Launching Trollies Annual Sales CAGR by Geographic Region (2019, 2023 &
- 2030) & (\$ millions)
- Table 2. Launching Trollies Annual Sales CAGR by Country/Region (2019, 2023 &
- 2030) & (\$ millions)
- Table 3. Major Players of Foldable Launching Trollies
- Table 4. Major Players of Unfoldable Launching Trollies
- Table 5. Global Launching Trollies Sales by Type (2019-2024) & (K Units)
- Table 6. Global Launching Trollies Sales Market Share by Type (2019-2024)
- Table 7. Global Launching Trollies Revenue by Type (2019-2024) & (\$ million)
- Table 8. Global Launching Trollies Revenue Market Share by Type (2019-2024)
- Table 9. Global Launching Trollies Sale Price by Type (2019-2024) & (US\$/Unit)
- Table 10. Global Launching Trollies Sales by Application (2019-2024) & (K Units)
- Table 11. Global Launching Trollies Sales Market Share by Application (2019-2024)
- Table 12. Global Launching Trollies Revenue by Application (2019-2024)
- Table 13. Global Launching Trollies Revenue Market Share by Application (2019-2024)
- Table 14. Global Launching Trollies Sale Price by Application (2019-2024) & (US\$/Unit)
- Table 15. Global Launching Trollies Sales by Company (2019-2024) & (K Units)
- Table 16. Global Launching Trollies Sales Market Share by Company (2019-2024)
- Table 17. Global Launching Trollies Revenue by Company (2019-2024) (\$ Millions)
- Table 18. Global Launching Trollies Revenue Market Share by Company (2019-2024)
- Table 19. Global Launching Trollies Sale Price by Company (2019-2024) & (US\$/Unit)
- Table 20. Key Manufacturers Launching Trollies Producing Area Distribution and Sales Area
- Table 21. Players Launching Trollies Products Offered
- Table 22. Launching Trollies Concentration Ratio (CR3, CR5 and CR10) & (2019-2024)
- Table 23. New Products and Potential Entrants
- Table 24. Mergers & Acquisitions, Expansion
- Table 25. Global Launching Trollies Sales by Geographic Region (2019-2024) & (K Units)
- Table 26. Global Launching Trollies Sales Market Share Geographic Region (2019-2024)
- Table 27. Global Launching Trollies Revenue by Geographic Region (2019-2024) & (\$ millions)
- Table 28. Global Launching Trollies Revenue Market Share by Geographic Region (2019-2024)



- Table 29. Global Launching Trollies Sales by Country/Region (2019-2024) & (K Units)
- Table 30. Global Launching Trollies Sales Market Share by Country/Region (2019-2024)
- Table 31. Global Launching Trollies Revenue by Country/Region (2019-2024) & (\$ millions)
- Table 32. Global Launching Trollies Revenue Market Share by Country/Region (2019-2024)
- Table 33. Americas Launching Trollies Sales by Country (2019-2024) & (K Units)
- Table 34. Americas Launching Trollies Sales Market Share by Country (2019-2024)
- Table 35. Americas Launching Trollies Revenue by Country (2019-2024) & (\$ Millions)
- Table 36. Americas Launching Trollies Revenue Market Share by Country (2019-2024)
- Table 37. Americas Launching Trollies Sales by Type (2019-2024) & (K Units)
- Table 38. Americas Launching Trollies Sales by Application (2019-2024) & (K Units)
- Table 39. APAC Launching Trollies Sales by Region (2019-2024) & (K Units)
- Table 40. APAC Launching Trollies Sales Market Share by Region (2019-2024)
- Table 41. APAC Launching Trollies Revenue by Region (2019-2024) & (\$ Millions)
- Table 42. APAC Launching Trollies Revenue Market Share by Region (2019-2024)
- Table 43. APAC Launching Trollies Sales by Type (2019-2024) & (K Units)
- Table 44. APAC Launching Trollies Sales by Application (2019-2024) & (K Units)
- Table 45. Europe Launching Trollies Sales by Country (2019-2024) & (K Units)
- Table 46. Europe Launching Trollies Sales Market Share by Country (2019-2024)
- Table 47. Europe Launching Trollies Revenue by Country (2019-2024) & (\$ Millions)
- Table 48. Europe Launching Trollies Revenue Market Share by Country (2019-2024)
- Table 49. Europe Launching Trollies Sales by Type (2019-2024) & (K Units)
- Table 50. Europe Launching Trollies Sales by Application (2019-2024) & (K Units)
- Table 51. Middle East & Africa Launching Trollies Sales by Country (2019-2024) & (K Units)
- Table 52. Middle East & Africa Launching Trollies Sales Market Share by Country (2019-2024)
- Table 53. Middle East & Africa Launching Trollies Revenue by Country (2019-2024) & (\$ Millions)
- Table 54. Middle East & Africa Launching Trollies Revenue Market Share by Country (2019-2024)
- Table 55. Middle East & Africa Launching Trollies Sales by Type (2019-2024) & (K Units)
- Table 56. Middle East & Africa Launching Trollies Sales by Application (2019-2024) & (K Units)
- Table 57. Key Market Drivers & Growth Opportunities of Launching Trollies
- Table 58. Key Market Challenges & Risks of Launching Trollies



- Table 59. Key Industry Trends of Launching Trollies
- Table 60. Launching Trollies Raw Material
- Table 61. Key Suppliers of Raw Materials
- Table 62. Launching Trollies Distributors List
- Table 63. Launching Trollies Customer List
- Table 64. Global Launching Trollies Sales Forecast by Region (2025-2030) & (K Units)
- Table 65. Global Launching Trollies Revenue Forecast by Region (2025-2030) & (\$ millions)
- Table 66. Americas Launching Trollies Sales Forecast by Country (2025-2030) & (K Units)
- Table 67. Americas Launching Trollies Revenue Forecast by Country (2025-2030) & (\$ millions)
- Table 68. APAC Launching Trollies Sales Forecast by Region (2025-2030) & (K Units)
- Table 69. APAC Launching Trollies Revenue Forecast by Region (2025-2030) & (\$ millions)
- Table 70. Europe Launching Trollies Sales Forecast by Country (2025-2030) & (K Units)
- Table 71. Europe Launching Trollies Revenue Forecast by Country (2025-2030) & (\$ millions)
- Table 72. Middle East & Africa Launching Trollies Sales Forecast by Country (2025-2030) & (K Units)
- Table 73. Middle East & Africa Launching Trollies Revenue Forecast by Country (2025-2030) & (\$ millions)
- Table 74. Global Launching Trollies Sales Forecast by Type (2025-2030) & (K Units)
- Table 75. Global Launching Trollies Revenue Forecast by Type (2025-2030) & (\$ Millions)
- Table 76. Global Launching Trollies Sales Forecast by Application (2025-2030) & (K Units)
- Table 77. Global Launching Trollies Revenue Forecast by Application (2025-2030) & (\$ Millions)
- Table 78. AQUADESIGN Basic Information, Launching Trollies Manufacturing Base, Sales Area and Its Competitors
- Table 79. AQUADESIGN Launching Trollies Product Portfolios and Specifications
- Table 80. AQUADESIGN Launching Trollies Sales (K Units), Revenue (\$ Million), Price (US\$/Unit) and Gross Margin (2019-2024)
- Table 81. AQUADESIGN Main Business
- Table 82. AQUADESIGN Latest Developments
- Table 83. Stealth Basic Information, Launching Trollies Manufacturing Base, Sales Area and Its Competitors
- Table 84. Stealth Launching Trollies Product Portfolios and Specifications



Table 85. Stealth Launching Trollies Sales (K Units), Revenue (\$ Million), Price (US\$/Unit) and Gross Margin (2019-2024)

Table 86. Stealth Main Business

Table 87. Stealth Latest Developments

Table 88. Wheeleez Basic Information, Launching Trollies Manufacturing Base, Sales Area and Its Competitors

Table 89. Wheeleez Launching Trollies Product Portfolios and Specifications

Table 90. Wheeleez Launching Trollies Sales (K Units), Revenue (\$ Million), Price (US\$/Unit) and Gross Margin (2019-2024)

Table 91. Wheeleez Main Business

Table 92. Wheeleez Latest Developments

Table 93. Rotomod Basic Information, Launching Trollies Manufacturing Base, Sales Area and Its Competitors

Table 94. Rotomod Launching Trollies Product Portfolios and Specifications

Table 95. Rotomod Launching Trollies Sales (K Units), Revenue (\$ Million), Price (US\$/Unit) and Gross Margin (2019-2024)

Table 96. Rotomod Main Business

Table 97. Rotomod Latest Developments

Table 98. BIC Sports Basic Information, Launching Trollies Manufacturing Base, Sales Area and Its Competitors

Table 99. BIC Sports Launching Trollies Product Portfolios and Specifications

Table 100. BIC Sports Launching Trollies Sales (K Units), Revenue (\$ Million), Price (US\$/Unit) and Gross Margin (2019-2024)

Table 101. BIC Sports Main Business

Table 102. BIC Sports Latest Developments

Table 103. Pelican International Basic Information, Launching Trollies Manufacturing Base, Sales Area and Its Competitors

Table 104. Pelican International Launching Trollies Product Portfolios and

Specifications

Table 105. Pelican International Launching Trollies Sales (K Units), Revenue (\$ Million), Price (US\$/Unit) and Gross Margin (2019-2024)

Table 106. Pelican International Main Business

Table 107. Pelican International Latest Developments

Table 108. Wenonah Basic Information, Launching Trollies Manufacturing Base, Sales Area and Its Competitors

Table 109. Wenonah Launching Trollies Product Portfolios and Specifications

Table 110. Wenonah Launching Trollies Sales (K Units), Revenue (\$ Million), Price (US\$/Unit) and Gross Margin (2019-2024)

Table 111. Wenonah Main Business



Table 112. Wenonah Latest Developments

Table 113. Ocean Kayak Basic Information, Launching Trollies Manufacturing Base,

Sales Area and Its Competitors

Table 114. Ocean Kayak Launching Trollies Product Portfolios and Specifications

Table 115. Ocean Kayak Launching Trollies Sales (K Units), Revenue (\$ Million), Price

(US\$/Unit) and Gross Margin (2019-2024)

Table 116. Ocean Kayak Main Business

Table 117. Ocean Kayak Latest Developments

Table 118. Jinhua Fit Industry & Development Basic Information, Launching Trollies

Manufacturing Base, Sales Area and Its Competitors

Table 119. Jinhua Fit Industry & Development Launching Trollies Product Portfolios and

Specifications

Table 120. Jinhua Fit Industry & Development Launching Trollies Sales (K Units),

Revenue (\$ Million), Price (US\$/Unit) and Gross Margin (2019-2024)

Table 121. Jinhua Fit Industry & Development Main Business

Table 122. Jinhua Fit Industry & Development Latest Developments

Table 123. Harmony Gear Basic Information, Launching Trollies Manufacturing Base,

Sales Area and Its Competitors

Table 124. Harmony Gear Launching Trollies Product Portfolios and Specifications

Table 125. Harmony Gear Launching Trollies Sales (K Units), Revenue (\$ Million), Price

(US\$/Unit) and Gross Margin (2019-2024)

Table 126. Harmony Gear Main Business

Table 127. Harmony Gear Latest Developments

Table 128. Palm Equipment International Basic Information, Launching Trollies

Manufacturing Base, Sales Area and Its Competitors

Table 129. Palm Equipment International Launching Trollies Product Portfolios and

Specifications

Table 130. Palm Equipment International Launching Trollies Sales (K Units), Revenue

(\$ Million), Price (US\$/Unit) and Gross Margin (2019-2024)

Table 131. Palm Equipment International Main Business

Table 132. Palm Equipment International Latest Developments

Table 133. The Crystal Kayak Company Basic Information, Launching Trollies

Manufacturing Base, Sales Area and Its Competitors

Table 134. The Crystal Kayak Company Launching Trollies Product Portfolios and

Specifications

Table 135. The Crystal Kayak Company Launching Trollies Sales (K Units), Revenue (\$

Million), Price (US\$/Unit) and Gross Margin (2019-2024)

Table 136. The Crystal Kayak Company Main Business

Table 137. The Crystal Kayak Company Latest Developments



Table 138. RUK Sports Basic Information, Launching Trollies Manufacturing Base, Sales Area and Its Competitors

Table 139. RUK Sports Launching Trollies Product Portfolios and Specifications

Table 140. RUK Sports Launching Trollies Sales (K Units), Revenue (\$ Million), Price (US\$/Unit) and Gross Margin (2019-2024)

Table 141. RUK Sports Main Business

Table 142. RUK Sports Latest Developments

Table 143. Eckla Basic Information, Launching Trollies Manufacturing Base, Sales Area and Its Competitors

Table 144. Eckla Launching Trollies Product Portfolios and Specifications

Table 145. Eckla Launching Trollies Sales (K Units), Revenue (\$ Million), Price

(US\$/Unit) and Gross Margin (2019-2024)

Table 146. Eckla Main Business

Table 147. Eckla Latest Developments

Table 148. Q kayaks Basic Information, Launching Trollies Manufacturing Base, Sales Area and Its Competitors

Table 149. Q kayaks Launching Trollies Product Portfolios and Specifications

Table 150. Q kayaks Launching Trollies Sales (K Units), Revenue (\$ Million), Price

(US\$/Unit) and Gross Margin (2019-2024)

Table 151. Q kayaks Main Business

Table 152. Q kayaks Latest Developments



List Of Figures

LIST OF FIGURES

- Figure 1. Picture of Launching Trollies
- Figure 2. Launching Trollies Report Years Considered
- Figure 3. Research Objectives
- Figure 4. Research Methodology
- Figure 5. Research Process and Data Source
- Figure 6. Global Launching Trollies Sales Growth Rate 2019-2030 (K Units)
- Figure 7. Global Launching Trollies Revenue Growth Rate 2019-2030 (\$ Millions)
- Figure 8. Launching Trollies Sales by Region (2019, 2023 & 2030) & (\$ Millions)
- Figure 9. Product Picture of Foldable Launching Trollies
- Figure 10. Product Picture of Unfoldable Launching Trollies
- Figure 11. Global Launching Trollies Sales Market Share by Type in 2023
- Figure 12. Global Launching Trollies Revenue Market Share by Type (2019-2024)
- Figure 13. Launching Trollies Consumed in Canoes and Kayaks
- Figure 14. Global Launching Trollies Market: Canoes and Kayaks (2019-2024) & (K Units)
- Figure 15. Launching Trollies Consumed in Boats
- Figure 16. Global Launching Trollies Market: Boats (2019-2024) & (K Units)
- Figure 17. Global Launching Trollies Sales Market Share by Application (2023)
- Figure 18. Global Launching Trollies Revenue Market Share by Application in 2023
- Figure 19. Launching Trollies Sales Market by Company in 2023 (K Units)
- Figure 20. Global Launching Trollies Sales Market Share by Company in 2023
- Figure 21. Launching Trollies Revenue Market by Company in 2023 (\$ Million)
- Figure 22. Global Launching Trollies Revenue Market Share by Company in 2023
- Figure 23. Global Launching Trollies Sales Market Share by Geographic Region (2019-2024)
- Figure 24. Global Launching Trollies Revenue Market Share by Geographic Region in 2023
- Figure 25. Americas Launching Trollies Sales 2019-2024 (K Units)
- Figure 26. Americas Launching Trollies Revenue 2019-2024 (\$ Millions)
- Figure 27. APAC Launching Trollies Sales 2019-2024 (K Units)
- Figure 28. APAC Launching Trollies Revenue 2019-2024 (\$ Millions)
- Figure 29. Europe Launching Trollies Sales 2019-2024 (K Units)
- Figure 30. Europe Launching Trollies Revenue 2019-2024 (\$ Millions)
- Figure 31. Middle East & Africa Launching Trollies Sales 2019-2024 (K Units)
- Figure 32. Middle East & Africa Launching Trollies Revenue 2019-2024 (\$ Millions)



- Figure 33. Americas Launching Trollies Sales Market Share by Country in 2023
- Figure 34. Americas Launching Trollies Revenue Market Share by Country in 2023
- Figure 35. Americas Launching Trollies Sales Market Share by Type (2019-2024)
- Figure 36. Americas Launching Trollies Sales Market Share by Application (2019-2024)
- Figure 37. United States Launching Trollies Revenue Growth 2019-2024 (\$ Millions)
- Figure 38. Canada Launching Trollies Revenue Growth 2019-2024 (\$ Millions)
- Figure 39. Mexico Launching Trollies Revenue Growth 2019-2024 (\$ Millions)
- Figure 40. Brazil Launching Trollies Revenue Growth 2019-2024 (\$ Millions)
- Figure 41. APAC Launching Trollies Sales Market Share by Region in 2023
- Figure 42. APAC Launching Trollies Revenue Market Share by Regions in 2023
- Figure 43. APAC Launching Trollies Sales Market Share by Type (2019-2024)
- Figure 44. APAC Launching Trollies Sales Market Share by Application (2019-2024)
- Figure 45. China Launching Trollies Revenue Growth 2019-2024 (\$ Millions)
- Figure 46. Japan Launching Trollies Revenue Growth 2019-2024 (\$ Millions)
- Figure 47. South Korea Launching Trollies Revenue Growth 2019-2024 (\$ Millions)
- Figure 48. Southeast Asia Launching Trollies Revenue Growth 2019-2024 (\$ Millions)
- Figure 49. India Launching Trollies Revenue Growth 2019-2024 (\$ Millions)
- Figure 50. Australia Launching Trollies Revenue Growth 2019-2024 (\$ Millions)
- Figure 51. China Taiwan Launching Trollies Revenue Growth 2019-2024 (\$ Millions)
- Figure 52. Europe Launching Trollies Sales Market Share by Country in 2023
- Figure 53. Europe Launching Trollies Revenue Market Share by Country in 2023
- Figure 54. Europe Launching Trollies Sales Market Share by Type (2019-2024)
- Figure 55. Europe Launching Trollies Sales Market Share by Application (2019-2024)
- Figure 56. Germany Launching Trollies Revenue Growth 2019-2024 (\$ Millions)
- Figure 57. France Launching Trollies Revenue Growth 2019-2024 (\$ Millions)
- Figure 58. UK Launching Trollies Revenue Growth 2019-2024 (\$ Millions)
- Figure 59. Italy Launching Trollies Revenue Growth 2019-2024 (\$ Millions)
- Figure 60. Russia Launching Trollies Revenue Growth 2019-2024 (\$ Millions)
- Figure 61. Middle East & Africa Launching Trollies Sales Market Share by Country in 2023
- Figure 62. Middle East & Africa Launching Trollies Revenue Market Share by Country in 2023
- Figure 63. Middle East & Africa Launching Trollies Sales Market Share by Type (2019-2024)
- Figure 64. Middle East & Africa Launching Trollies Sales Market Share by Application (2019-2024)
- Figure 65. Egypt Launching Trollies Revenue Growth 2019-2024 (\$ Millions)
- Figure 66. South Africa Launching Trollies Revenue Growth 2019-2024 (\$ Millions)
- Figure 67. Israel Launching Trollies Revenue Growth 2019-2024 (\$ Millions)



- Figure 68. Turkey Launching Trollies Revenue Growth 2019-2024 (\$ Millions)
- Figure 69. GCC Country Launching Trollies Revenue Growth 2019-2024 (\$ Millions)
- Figure 70. Manufacturing Cost Structure Analysis of Launching Trollies in 2023
- Figure 71. Manufacturing Process Analysis of Launching Trollies
- Figure 72. Industry Chain Structure of Launching Trollies
- Figure 73. Channels of Distribution
- Figure 74. Global Launching Trollies Sales Market Forecast by Region (2025-2030)
- Figure 75. Global Launching Trollies Revenue Market Share Forecast by Region (2025-2030)
- Figure 76. Global Launching Trollies Sales Market Share Forecast by Type (2025-2030)
- Figure 77. Global Launching Trollies Revenue Market Share Forecast by Type (2025-2030)
- Figure 78. Global Launching Trollies Sales Market Share Forecast by Application (2025-2030)
- Figure 79. Global Launching Trollies Revenue Market Share Forecast by Application (2025-2030)



I would like to order

Product name: Global Launching Trollies Market Growth 2024-2030

Product link: https://marketpublishers.com/r/G43823FDD5EFEN.html

Price: US\$ 3,660.00 (Single User License / Electronic Delivery)

If you want to order Corporate License or Hard Copy, please, contact our Customer

Service:

info@marketpublishers.com

Payment

To pay by Credit Card (Visa, MasterCard, American Express, PayPal), please, click button on product page https://marketpublishers.com/r/G43823FDD5EFEN.html

To pay by Wire Transfer, please, fill in your contact details in the form below:

First name:	
Last name:	
Email:	
Company:	
Address:	
City:	
Zip code:	
Country:	
Tel:	
Fax:	
Your message:	
	**All fields are required
	Custumer signature

Please, note that by ordering from marketpublishers.com you are agreeing to our Terms & Conditions at https://marketpublishers.com/docs/terms.html

To place an order via fax simply print this form, fill in the information below and fax the completed form to +44 20 7900 3970