

Global Latex Sponge Puff Market Growth 2024-2030

https://marketpublishers.com/r/GD0E7510A411EN.html

Date: June 2024

Pages: 88

Price: US\$ 3,660.00 (Single User License)

ID: GD0E7510A411EN

Abstracts

The report requires updating with new data and is sent in 48 hours after order is placed.

According to our LPI (LP Information) latest study, the global Latex Sponge Puff market size was valued at US\$ million in 2023. With growing demand in downstream market, the Latex Sponge Puff is forecast to a readjusted size of US\$ million by 2030 with a CAGR of % during review period.

The research report highlights the growth potential of the global Latex Sponge Puff market. Latex Sponge Puff are expected to show stable growth in the future market. However, product differentiation, reducing costs, and supply chain optimization remain crucial for the widespread adoption of Latex Sponge Puff. Market players need to invest in research and development, forge strategic partnerships, and align their offerings with evolving consumer preferences to capitalize on the immense opportunities presented by the Latex Sponge Puff market.

The latex sponge puff is a tool used to apply liquid foundation or cream foundation to facilitate the application of makeup.

Key Features:

The report on Latex Sponge Puff market reflects various aspects and provide valuable insights into the industry.

Market Size and Growth: The research report provide an overview of the current size and growth of the Latex Sponge Puff market. It may include historical data, market segmentation by Type (e.g., NR Natural Latex, NBR Nitrile Latex), and regional breakdowns.



Market Drivers and Challenges: The report can identify and analyse the factors driving the growth of the Latex Sponge Puff market, such as government regulations, environmental concerns, technological advancements, and changing consumer preferences. It can also highlight the challenges faced by the industry, including infrastructure limitations, range anxiety, and high upfront costs.

Competitive Landscape: The research report provides analysis of the competitive landscape within the Latex Sponge Puff market. It includes profiles of key players, their market share, strategies, and product offerings. The report can also highlight emerging players and their potential impact on the market.

Technological Developments: The research report can delve into the latest technological developments in the Latex Sponge Puff industry. This include advancements in Latex Sponge Puff technology, Latex Sponge Puff new entrants, Latex Sponge Puff new investment, and other innovations that are shaping the future of Latex Sponge Puff.

Downstream Procumbent Preference: The report can shed light on customer procumbent behaviour and adoption trends in the Latex Sponge Puff market. It includes factors influencing customer 'purchasing decisions, preferences for Latex Sponge Puff product.

Government Policies and Incentives: The research report analyse the impact of government policies and incentives on the Latex Sponge Puff market. This may include an assessment of regulatory frameworks, subsidies, tax incentives, and other measures aimed at promoting Latex Sponge Puff market. The report also evaluates the effectiveness of these policies in driving market growth.

Environmental Impact and Sustainability: The research report assess the environmental impact and sustainability aspects of the Latex Sponge Puff market.

Market Forecasts and Future Outlook: Based on the analysis conducted, the research report provide market forecasts and outlook for the Latex Sponge Puff industry. This includes projections of market size, growth rates, regional trends, and predictions on technological advancements and policy developments.

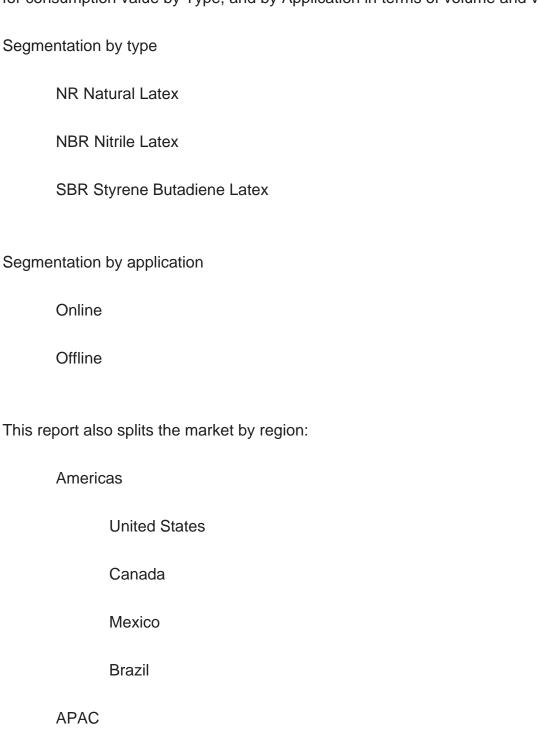
Recommendations and Opportunities: The report conclude with recommendations for industry stakeholders, policymakers, and investors. It highlights potential opportunities for market players to capitalize on emerging trends, overcome challenges, and



contribute to the growth and development of the Latex Sponge Puff market.

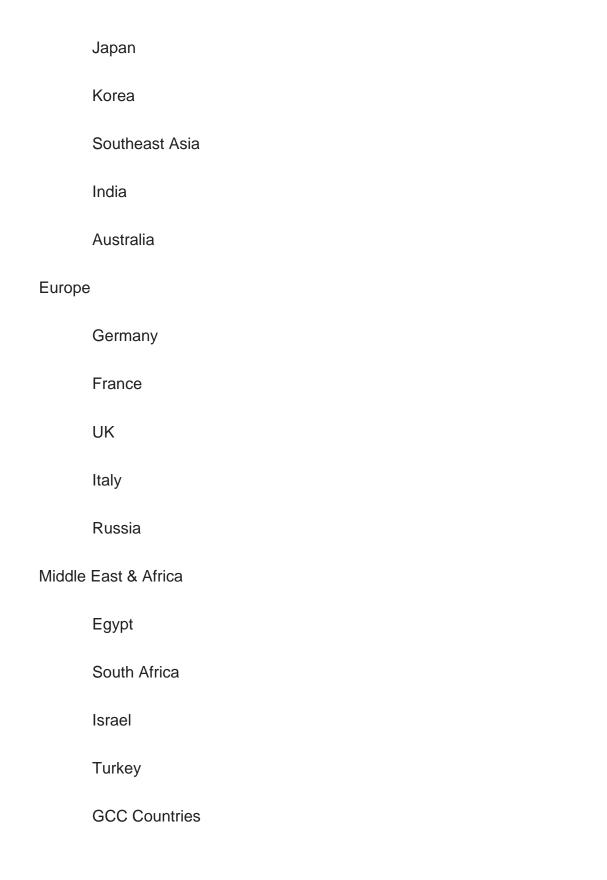
Market Segmentation:

Latex Sponge Puff market is split by Type and by Application. For the period 2019-2030, the growth among segments provides accurate calculations and forecasts for consumption value by Type, and by Application in terms of volume and value.



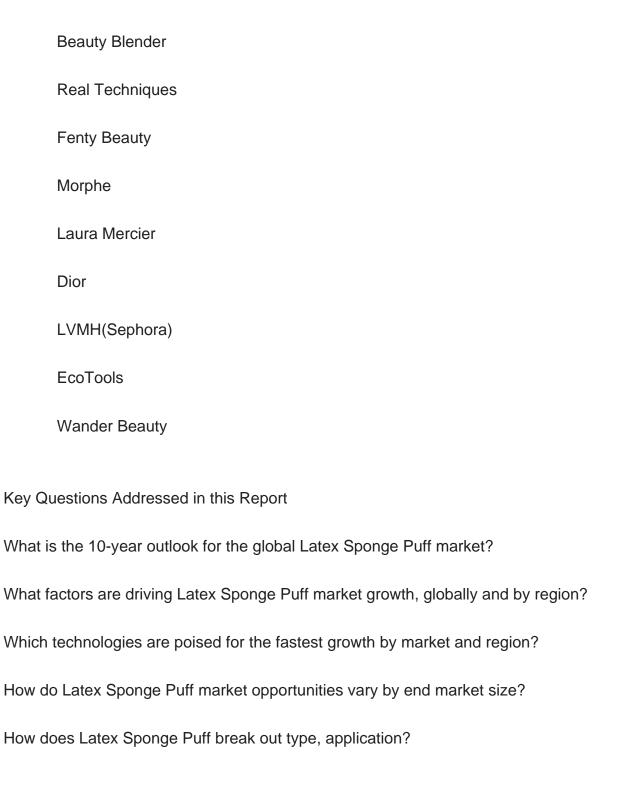
China





The below companies that are profiled have been selected based on inputs gathered from primary experts and analyzing the company's coverage, product portfolio, its market penetration.







Contents

1 SCOPE OF THE REPORT

- 1.1 Market Introduction
- 1.2 Years Considered
- 1.3 Research Objectives
- 1.4 Market Research Methodology
- 1.5 Research Process and Data Source
- 1.6 Economic Indicators
- 1.7 Currency Considered
- 1.8 Market Estimation Caveats

2 EXECUTIVE SUMMARY

- 2.1 World Market Overview
 - 2.1.1 Global Latex Sponge Puff Annual Sales 2019-2030
- 2.1.2 World Current & Future Analysis for Latex Sponge Puff by Geographic Region, 2019, 2023 & 2030
- 2.1.3 World Current & Future Analysis for Latex Sponge Puff by Country/Region, 2019, 2023 & 2030
- 2.2 Latex Sponge Puff Segment by Type
 - 2.2.1 NR Natural Latex
 - 2.2.2 NBR Nitrile Latex
 - 2.2.3 SBR Styrene Butadiene Latex
- 2.3 Latex Sponge Puff Sales by Type
 - 2.3.1 Global Latex Sponge Puff Sales Market Share by Type (2019-2024)
 - 2.3.2 Global Latex Sponge Puff Revenue and Market Share by Type (2019-2024)
 - 2.3.3 Global Latex Sponge Puff Sale Price by Type (2019-2024)
- 2.4 Latex Sponge Puff Segment by Application
 - 2.4.1 Online
 - 2.4.2 Offline
- 2.5 Latex Sponge Puff Sales by Application
 - 2.5.1 Global Latex Sponge Puff Sale Market Share by Application (2019-2024)
- 2.5.2 Global Latex Sponge Puff Revenue and Market Share by Application (2019-2024)
 - 2.5.3 Global Latex Sponge Puff Sale Price by Application (2019-2024)

3 GLOBAL LATEX SPONGE PUFF BY COMPANY



- 3.1 Global Latex Sponge Puff Breakdown Data by Company
- 3.1.1 Global Latex Sponge Puff Annual Sales by Company (2019-2024)
- 3.1.2 Global Latex Sponge Puff Sales Market Share by Company (2019-2024)
- 3.2 Global Latex Sponge Puff Annual Revenue by Company (2019-2024)
 - 3.2.1 Global Latex Sponge Puff Revenue by Company (2019-2024)
- 3.2.2 Global Latex Sponge Puff Revenue Market Share by Company (2019-2024)
- 3.3 Global Latex Sponge Puff Sale Price by Company
- 3.4 Key Manufacturers Latex Sponge Puff Producing Area Distribution, Sales Area, Product Type
 - 3.4.1 Key Manufacturers Latex Sponge Puff Product Location Distribution
 - 3.4.2 Players Latex Sponge Puff Products Offered
- 3.5 Market Concentration Rate Analysis
 - 3.5.1 Competition Landscape Analysis
 - 3.5.2 Concentration Ratio (CR3, CR5 and CR10) & (2019-2024)
- 3.6 New Products and Potential Entrants
- 3.7 Mergers & Acquisitions, Expansion

4 WORLD HISTORIC REVIEW FOR LATEX SPONGE PUFF BY GEOGRAPHIC REGION

- 4.1 World Historic Latex Sponge Puff Market Size by Geographic Region (2019-2024)
- 4.1.1 Global Latex Sponge Puff Annual Sales by Geographic Region (2019-2024)
- 4.1.2 Global Latex Sponge Puff Annual Revenue by Geographic Region (2019-2024)
- 4.2 World Historic Latex Sponge Puff Market Size by Country/Region (2019-2024)
- 4.2.1 Global Latex Sponge Puff Annual Sales by Country/Region (2019-2024)
- 4.2.2 Global Latex Sponge Puff Annual Revenue by Country/Region (2019-2024)
- 4.3 Americas Latex Sponge Puff Sales Growth
- 4.4 APAC Latex Sponge Puff Sales Growth
- 4.5 Europe Latex Sponge Puff Sales Growth
- 4.6 Middle East & Africa Latex Sponge Puff Sales Growth

5 AMERICAS

- 5.1 Americas Latex Sponge Puff Sales by Country
- 5.1.1 Americas Latex Sponge Puff Sales by Country (2019-2024)
- 5.1.2 Americas Latex Sponge Puff Revenue by Country (2019-2024)
- 5.2 Americas Latex Sponge Puff Sales by Type
- 5.3 Americas Latex Sponge Puff Sales by Application



- 5.4 United States
- 5.5 Canada
- 5.6 Mexico
- 5.7 Brazil

6 APAC

- 6.1 APAC Latex Sponge Puff Sales by Region
 - 6.1.1 APAC Latex Sponge Puff Sales by Region (2019-2024)
 - 6.1.2 APAC Latex Sponge Puff Revenue by Region (2019-2024)
- 6.2 APAC Latex Sponge Puff Sales by Type
- 6.3 APAC Latex Sponge Puff Sales by Application
- 6.4 China
- 6.5 Japan
- 6.6 South Korea
- 6.7 Southeast Asia
- 6.8 India
- 6.9 Australia
- 6.10 China Taiwan

7 EUROPE

- 7.1 Europe Latex Sponge Puff by Country
 - 7.1.1 Europe Latex Sponge Puff Sales by Country (2019-2024)
 - 7.1.2 Europe Latex Sponge Puff Revenue by Country (2019-2024)
- 7.2 Europe Latex Sponge Puff Sales by Type
- 7.3 Europe Latex Sponge Puff Sales by Application
- 7.4 Germany
- 7.5 France
- 7.6 UK
- 7.7 Italy
- 7.8 Russia

8 MIDDLE EAST & AFRICA

- 8.1 Middle East & Africa Latex Sponge Puff by Country
 - 8.1.1 Middle East & Africa Latex Sponge Puff Sales by Country (2019-2024)
- 8.1.2 Middle East & Africa Latex Sponge Puff Revenue by Country (2019-2024)
- 8.2 Middle East & Africa Latex Sponge Puff Sales by Type



- 8.3 Middle East & Africa Latex Sponge Puff Sales by Application
- 8.4 Egypt
- 8.5 South Africa
- 8.6 Israel
- 8.7 Turkey
- 8.8 GCC Countries

9 MARKET DRIVERS, CHALLENGES AND TRENDS

- 9.1 Market Drivers & Growth Opportunities
- 9.2 Market Challenges & Risks
- 9.3 Industry Trends

10 MANUFACTURING COST STRUCTURE ANALYSIS

- 10.1 Raw Material and Suppliers
- 10.2 Manufacturing Cost Structure Analysis of Latex Sponge Puff
- 10.3 Manufacturing Process Analysis of Latex Sponge Puff
- 10.4 Industry Chain Structure of Latex Sponge Puff

11 MARKETING, DISTRIBUTORS AND CUSTOMER

- 11.1 Sales Channel
 - 11.1.1 Direct Channels
 - 11.1.2 Indirect Channels
- 11.2 Latex Sponge Puff Distributors
- 11.3 Latex Sponge Puff Customer

12 WORLD FORECAST REVIEW FOR LATEX SPONGE PUFF BY GEOGRAPHIC REGION

- 12.1 Global Latex Sponge Puff Market Size Forecast by Region
 - 12.1.1 Global Latex Sponge Puff Forecast by Region (2025-2030)
 - 12.1.2 Global Latex Sponge Puff Annual Revenue Forecast by Region (2025-2030)
- 12.2 Americas Forecast by Country
- 12.3 APAC Forecast by Region
- 12.4 Europe Forecast by Country
- 12.5 Middle East & Africa Forecast by Country
- 12.6 Global Latex Sponge Puff Forecast by Type



12.7 Global Latex Sponge Puff Forecast by Application

13 KEY PLAYERS ANALYSIS

- 13.1 Beauty Blender
 - 13.1.1 Beauty Blender Company Information
 - 13.1.2 Beauty Blender Latex Sponge Puff Product Portfolios and Specifications
- 13.1.3 Beauty Blender Latex Sponge Puff Sales, Revenue, Price and Gross Margin (2019-2024)
 - 13.1.4 Beauty Blender Main Business Overview
 - 13.1.5 Beauty Blender Latest Developments
- 13.2 Real Techniques
 - 13.2.1 Real Techniques Company Information
 - 13.2.2 Real Techniques Latex Sponge Puff Product Portfolios and Specifications
- 13.2.3 Real Techniques Latex Sponge Puff Sales, Revenue, Price and Gross Margin (2019-2024)
 - 13.2.4 Real Techniques Main Business Overview
 - 13.2.5 Real Techniques Latest Developments
- 13.3 Fenty Beauty
 - 13.3.1 Fenty Beauty Company Information
 - 13.3.2 Fenty Beauty Latex Sponge Puff Product Portfolios and Specifications
- 13.3.3 Fenty Beauty Latex Sponge Puff Sales, Revenue, Price and Gross Margin (2019-2024)
 - 13.3.4 Fenty Beauty Main Business Overview
 - 13.3.5 Fenty Beauty Latest Developments
- 13.4 Morphe
 - 13.4.1 Morphe Company Information
 - 13.4.2 Morphe Latex Sponge Puff Product Portfolios and Specifications
- 13.4.3 Morphe Latex Sponge Puff Sales, Revenue, Price and Gross Margin (2019-2024)
 - 13.4.4 Morphe Main Business Overview
 - 13.4.5 Morphe Latest Developments
- 13.5 Laura Mercier
 - 13.5.1 Laura Mercier Company Information
 - 13.5.2 Laura Mercier Latex Sponge Puff Product Portfolios and Specifications
- 13.5.3 Laura Mercier Latex Sponge Puff Sales, Revenue, Price and Gross Margin (2019-2024)
 - 13.5.4 Laura Mercier Main Business Overview
 - 13.5.5 Laura Mercier Latest Developments



- 13.6 Dior
 - 13.6.1 Dior Company Information
 - 13.6.2 Dior Latex Sponge Puff Product Portfolios and Specifications
 - 13.6.3 Dior Latex Sponge Puff Sales, Revenue, Price and Gross Margin (2019-2024)
 - 13.6.4 Dior Main Business Overview
 - 13.6.5 Dior Latest Developments
- 13.7 LVMH(Sephora)
 - 13.7.1 LVMH(Sephora) Company Information
 - 13.7.2 LVMH(Sephora) Latex Sponge Puff Product Portfolios and Specifications
- 13.7.3 LVMH(Sephora) Latex Sponge Puff Sales, Revenue, Price and Gross Margin (2019-2024)
 - 13.7.4 LVMH(Sephora) Main Business Overview
 - 13.7.5 LVMH(Sephora) Latest Developments
- 13.8 EcoTools
 - 13.8.1 EcoTools Company Information
 - 13.8.2 EcoTools Latex Sponge Puff Product Portfolios and Specifications
- 13.8.3 EcoTools Latex Sponge Puff Sales, Revenue, Price and Gross Margin (2019-2024)
 - 13.8.4 EcoTools Main Business Overview
 - 13.8.5 EcoTools Latest Developments
- 13.9 Wander Beauty
 - 13.9.1 Wander Beauty Company Information
 - 13.9.2 Wander Beauty Latex Sponge Puff Product Portfolios and Specifications
- 13.9.3 Wander Beauty Latex Sponge Puff Sales, Revenue, Price and Gross Margin (2019-2024)
 - 13.9.4 Wander Beauty Main Business Overview
 - 13.9.5 Wander Beauty Latest Developments

14 RESEARCH FINDINGS AND CONCLUSION



List Of Tables

LIST OF TABLES

- Table 1. Latex Sponge Puff Annual Sales CAGR by Geographic Region (2019, 2023 &
- 2030) & (\$ millions)
- Table 2. Latex Sponge Puff Annual Sales CAGR by Country/Region (2019, 2023 &
- 2030) & (\$ millions)
- Table 3. Major Players of NR Natural Latex
- Table 4. Major Players of NBR Nitrile Latex
- Table 5. Major Players of SBR Styrene Butadiene Latex
- Table 6. Global Latex Sponge Puff Sales by Type (2019-2024) & (K Units)
- Table 7. Global Latex Sponge Puff Sales Market Share by Type (2019-2024)
- Table 8. Global Latex Sponge Puff Revenue by Type (2019-2024) & (\$ million)
- Table 9. Global Latex Sponge Puff Revenue Market Share by Type (2019-2024)
- Table 10. Global Latex Sponge Puff Sale Price by Type (2019-2024) & (US\$/Unit)
- Table 11. Global Latex Sponge Puff Sales by Application (2019-2024) & (K Units)
- Table 12. Global Latex Sponge Puff Sales Market Share by Application (2019-2024)
- Table 13. Global Latex Sponge Puff Revenue by Application (2019-2024)
- Table 14. Global Latex Sponge Puff Revenue Market Share by Application (2019-2024)
- Table 15. Global Latex Sponge Puff Sale Price by Application (2019-2024) & (US\$/Unit)
- Table 16. Global Latex Sponge Puff Sales by Company (2019-2024) & (K Units)
- Table 17. Global Latex Sponge Puff Sales Market Share by Company (2019-2024)
- Table 18. Global Latex Sponge Puff Revenue by Company (2019-2024) (\$ Millions)
- Table 19. Global Latex Sponge Puff Revenue Market Share by Company (2019-2024)
- Table 20. Global Latex Sponge Puff Sale Price by Company (2019-2024) & (US\$/Unit)
- Table 21. Key Manufacturers Latex Sponge Puff Producing Area Distribution and Sales Area
- Table 22. Players Latex Sponge Puff Products Offered
- Table 23. Latex Sponge Puff Concentration Ratio (CR3, CR5 and CR10) & (2019-2024)
- Table 24. New Products and Potential Entrants
- Table 25. Mergers & Acquisitions, Expansion
- Table 26. Global Latex Sponge Puff Sales by Geographic Region (2019-2024) & (K Units)
- Table 27. Global Latex Sponge Puff Sales Market Share Geographic Region (2019-2024)
- Table 28. Global Latex Sponge Puff Revenue by Geographic Region (2019-2024) & (\$ millions)
- Table 29. Global Latex Sponge Puff Revenue Market Share by Geographic Region



(2019-2024)

Table 30. Global Latex Sponge Puff Sales by Country/Region (2019-2024) & (K Units)

Table 31. Global Latex Sponge Puff Sales Market Share by Country/Region (2019-2024)

Table 32. Global Latex Sponge Puff Revenue by Country/Region (2019-2024) & (\$ millions)

Table 33. Global Latex Sponge Puff Revenue Market Share by Country/Region (2019-2024)

Table 34. Americas Latex Sponge Puff Sales by Country (2019-2024) & (K Units)

Table 35. Americas Latex Sponge Puff Sales Market Share by Country (2019-2024)

Table 36. Americas Latex Sponge Puff Revenue by Country (2019-2024) & (\$ Millions)

Table 37. Americas Latex Sponge Puff Revenue Market Share by Country (2019-2024)

Table 38. Americas Latex Sponge Puff Sales by Type (2019-2024) & (K Units)

Table 39. Americas Latex Sponge Puff Sales by Application (2019-2024) & (K Units)

Table 40. APAC Latex Sponge Puff Sales by Region (2019-2024) & (K Units)

Table 41. APAC Latex Sponge Puff Sales Market Share by Region (2019-2024)

Table 42. APAC Latex Sponge Puff Revenue by Region (2019-2024) & (\$ Millions)

Table 43. APAC Latex Sponge Puff Revenue Market Share by Region (2019-2024)

Table 44. APAC Latex Sponge Puff Sales by Type (2019-2024) & (K Units)

Table 45. APAC Latex Sponge Puff Sales by Application (2019-2024) & (K Units)

Table 46. Europe Latex Sponge Puff Sales by Country (2019-2024) & (K Units)

Table 47. Europe Latex Sponge Puff Sales Market Share by Country (2019-2024)

Table 48. Europe Latex Sponge Puff Revenue by Country (2019-2024) & (\$ Millions)

Table 49. Europe Latex Sponge Puff Revenue Market Share by Country (2019-2024)

Table 50. Europe Latex Sponge Puff Sales by Type (2019-2024) & (K Units)

Table 51. Europe Latex Sponge Puff Sales by Application (2019-2024) & (K Units)

Table 52. Middle East & Africa Latex Sponge Puff Sales by Country (2019-2024) & (K Units)

Table 53. Middle East & Africa Latex Sponge Puff Sales Market Share by Country (2019-2024)

Table 54. Middle East & Africa Latex Sponge Puff Revenue by Country (2019-2024) & (\$ Millions)

Table 55. Middle East & Africa Latex Sponge Puff Revenue Market Share by Country (2019-2024)

Table 56. Middle East & Africa Latex Sponge Puff Sales by Type (2019-2024) & (K Units)

Table 57. Middle East & Africa Latex Sponge Puff Sales by Application (2019-2024) & (K Units)

Table 58. Key Market Drivers & Growth Opportunities of Latex Sponge Puff



- Table 59. Key Market Challenges & Risks of Latex Sponge Puff
- Table 60. Key Industry Trends of Latex Sponge Puff
- Table 61. Latex Sponge Puff Raw Material
- Table 62. Key Suppliers of Raw Materials
- Table 63. Latex Sponge Puff Distributors List
- Table 64. Latex Sponge Puff Customer List
- Table 65. Global Latex Sponge Puff Sales Forecast by Region (2025-2030) & (K Units)
- Table 66. Global Latex Sponge Puff Revenue Forecast by Region (2025-2030) & (\$ millions)
- Table 67. Americas Latex Sponge Puff Sales Forecast by Country (2025-2030) & (K Units)
- Table 68. Americas Latex Sponge Puff Revenue Forecast by Country (2025-2030) & (\$ millions)
- Table 69. APAC Latex Sponge Puff Sales Forecast by Region (2025-2030) & (K Units)
- Table 70. APAC Latex Sponge Puff Revenue Forecast by Region (2025-2030) & (\$ millions)
- Table 71. Europe Latex Sponge Puff Sales Forecast by Country (2025-2030) & (K Units)
- Table 72. Europe Latex Sponge Puff Revenue Forecast by Country (2025-2030) & (\$ millions)
- Table 73. Middle East & Africa Latex Sponge Puff Sales Forecast by Country (2025-2030) & (K Units)
- Table 74. Middle East & Africa Latex Sponge Puff Revenue Forecast by Country (2025-2030) & (\$ millions)
- Table 75. Global Latex Sponge Puff Sales Forecast by Type (2025-2030) & (K Units)
- Table 76. Global Latex Sponge Puff Revenue Forecast by Type (2025-2030) & (\$ Millions)
- Table 77. Global Latex Sponge Puff Sales Forecast by Application (2025-2030) & (K Units)
- Table 78. Global Latex Sponge Puff Revenue Forecast by Application (2025-2030) & (\$ Millions)
- Table 79. Beauty Blender Basic Information, Latex Sponge Puff Manufacturing Base, Sales Area and Its Competitors
- Table 80. Beauty Blender Latex Sponge Puff Product Portfolios and Specifications
- Table 81. Beauty Blender Latex Sponge Puff Sales (K Units), Revenue (\$ Million), Price (US\$/Unit) and Gross Margin (2019-2024)
- Table 82. Beauty Blender Main Business
- Table 83. Beauty Blender Latest Developments
- Table 84. Real Techniques Basic Information, Latex Sponge Puff Manufacturing Base,



Sales Area and Its Competitors

Table 85. Real Techniques Latex Sponge Puff Product Portfolios and Specifications

Table 86. Real Techniques Latex Sponge Puff Sales (K Units), Revenue (\$ Million),

Price (US\$/Unit) and Gross Margin (2019-2024)

Table 87. Real Techniques Main Business

Table 88. Real Techniques Latest Developments

Table 89. Fenty Beauty Basic Information, Latex Sponge Puff Manufacturing Base,

Sales Area and Its Competitors

Table 90. Fenty Beauty Latex Sponge Puff Product Portfolios and Specifications

Table 91. Fenty Beauty Latex Sponge Puff Sales (K Units), Revenue (\$ Million), Price (US\$/Unit) and Gross Margin (2019-2024)

Table 92. Fenty Beauty Main Business

Table 93. Fenty Beauty Latest Developments

Table 94. Morphe Basic Information, Latex Sponge Puff Manufacturing Base, Sales

Area and Its Competitors

Table 95. Morphe Latex Sponge Puff Product Portfolios and Specifications

Table 96. Morphe Latex Sponge Puff Sales (K Units), Revenue (\$ Million), Price

(US\$/Unit) and Gross Margin (2019-2024)

Table 97. Morphe Main Business

Table 98. Morphe Latest Developments

Table 99. Laura Mercier Basic Information, Latex Sponge Puff Manufacturing Base,

Sales Area and Its Competitors

Table 100. Laura Mercier Latex Sponge Puff Product Portfolios and Specifications

Table 101. Laura Mercier Latex Sponge Puff Sales (K Units), Revenue (\$ Million), Price

(US\$/Unit) and Gross Margin (2019-2024)

Table 102. Laura Mercier Main Business

Table 103. Laura Mercier Latest Developments

Table 104. Dior Basic Information, Latex Sponge Puff Manufacturing Base, Sales Area

and Its Competitors

Table 105. Dior Latex Sponge Puff Product Portfolios and Specifications

Table 106. Dior Latex Sponge Puff Sales (K Units), Revenue (\$ Million), Price

(US\$/Unit) and Gross Margin (2019-2024)

Table 107. Dior Main Business

Table 108. Dior Latest Developments

Table 109. LVMH(Sephora) Basic Information, Latex Sponge Puff Manufacturing Base,

Sales Area and Its Competitors

Table 110. LVMH(Sephora) Latex Sponge Puff Product Portfolios and Specifications

Table 111. LVMH(Sephora) Latex Sponge Puff Sales (K Units), Revenue (\$ Million),

Price (US\$/Unit) and Gross Margin (2019-2024)



Table 112. LVMH(Sephora) Main Business

Table 113. LVMH(Sephora) Latest Developments

Table 114. EcoTools Basic Information, Latex Sponge Puff Manufacturing Base, Sales Area and Its Competitors

Table 115. EcoTools Latex Sponge Puff Product Portfolios and Specifications

Table 116. EcoTools Latex Sponge Puff Sales (K Units), Revenue (\$ Million), Price

(US\$/Unit) and Gross Margin (2019-2024)

Table 117. EcoTools Main Business

Table 118. EcoTools Latest Developments

Table 119. Wander Beauty Basic Information, Latex Sponge Puff Manufacturing Base,

Sales Area and Its Competitors

Table 120. Wander Beauty Latex Sponge Puff Product Portfolios and Specifications

Table 121. Wander Beauty Latex Sponge Puff Sales (K Units), Revenue (\$ Million),

Price (US\$/Unit) and Gross Margin (2019-2024)

Table 122. Wander Beauty Main Business

Table 123. Wander Beauty Latest Developments



List Of Figures

LIST OF FIGURES

- Figure 1. Picture of Latex Sponge Puff
- Figure 2. Latex Sponge Puff Report Years Considered
- Figure 3. Research Objectives
- Figure 4. Research Methodology
- Figure 5. Research Process and Data Source
- Figure 6. Global Latex Sponge Puff Sales Growth Rate 2019-2030 (K Units)
- Figure 7. Global Latex Sponge Puff Revenue Growth Rate 2019-2030 (\$ Millions)
- Figure 8. Latex Sponge Puff Sales by Region (2019, 2023 & 2030) & (\$ Millions)
- Figure 9. Product Picture of NR Natural Latex
- Figure 10. Product Picture of NBR Nitrile Latex
- Figure 11. Product Picture of SBR Styrene Butadiene Latex
- Figure 12. Global Latex Sponge Puff Sales Market Share by Type in 2023
- Figure 13. Global Latex Sponge Puff Revenue Market Share by Type (2019-2024)
- Figure 14. Latex Sponge Puff Consumed in Online
- Figure 15. Global Latex Sponge Puff Market: Online (2019-2024) & (K Units)
- Figure 16. Latex Sponge Puff Consumed in Offline
- Figure 17. Global Latex Sponge Puff Market: Offline (2019-2024) & (K Units)
- Figure 18. Global Latex Sponge Puff Sales Market Share by Application (2023)
- Figure 19. Global Latex Sponge Puff Revenue Market Share by Application in 2023
- Figure 20. Latex Sponge Puff Sales Market by Company in 2023 (K Units)
- Figure 21. Global Latex Sponge Puff Sales Market Share by Company in 2023
- Figure 22. Latex Sponge Puff Revenue Market by Company in 2023 (\$ Million)
- Figure 23. Global Latex Sponge Puff Revenue Market Share by Company in 2023
- Figure 24. Global Latex Sponge Puff Sales Market Share by Geographic Region (2019-2024)
- Figure 25. Global Latex Sponge Puff Revenue Market Share by Geographic Region in 2023
- Figure 26. Americas Latex Sponge Puff Sales 2019-2024 (K Units)
- Figure 27. Americas Latex Sponge Puff Revenue 2019-2024 (\$ Millions)
- Figure 28. APAC Latex Sponge Puff Sales 2019-2024 (K Units)
- Figure 29. APAC Latex Sponge Puff Revenue 2019-2024 (\$ Millions)
- Figure 30. Europe Latex Sponge Puff Sales 2019-2024 (K Units)
- Figure 31. Europe Latex Sponge Puff Revenue 2019-2024 (\$ Millions)
- Figure 32. Middle East & Africa Latex Sponge Puff Sales 2019-2024 (K Units)
- Figure 33. Middle East & Africa Latex Sponge Puff Revenue 2019-2024 (\$ Millions)



- Figure 34. Americas Latex Sponge Puff Sales Market Share by Country in 2023
- Figure 35. Americas Latex Sponge Puff Revenue Market Share by Country in 2023
- Figure 36. Americas Latex Sponge Puff Sales Market Share by Type (2019-2024)
- Figure 37. Americas Latex Sponge Puff Sales Market Share by Application (2019-2024)
- Figure 38. United States Latex Sponge Puff Revenue Growth 2019-2024 (\$ Millions)
- Figure 39. Canada Latex Sponge Puff Revenue Growth 2019-2024 (\$ Millions)
- Figure 40. Mexico Latex Sponge Puff Revenue Growth 2019-2024 (\$ Millions)
- Figure 41. Brazil Latex Sponge Puff Revenue Growth 2019-2024 (\$ Millions)
- Figure 42. APAC Latex Sponge Puff Sales Market Share by Region in 2023
- Figure 43. APAC Latex Sponge Puff Revenue Market Share by Regions in 2023
- Figure 44. APAC Latex Sponge Puff Sales Market Share by Type (2019-2024)
- Figure 45. APAC Latex Sponge Puff Sales Market Share by Application (2019-2024)
- Figure 46. China Latex Sponge Puff Revenue Growth 2019-2024 (\$ Millions)
- Figure 47. Japan Latex Sponge Puff Revenue Growth 2019-2024 (\$ Millions)
- Figure 48. South Korea Latex Sponge Puff Revenue Growth 2019-2024 (\$ Millions)
- Figure 49. Southeast Asia Latex Sponge Puff Revenue Growth 2019-2024 (\$ Millions)
- Figure 50. India Latex Sponge Puff Revenue Growth 2019-2024 (\$ Millions)
- Figure 51. Australia Latex Sponge Puff Revenue Growth 2019-2024 (\$ Millions)
- Figure 52. China Taiwan Latex Sponge Puff Revenue Growth 2019-2024 (\$ Millions)
- Figure 53. Europe Latex Sponge Puff Sales Market Share by Country in 2023
- Figure 54. Europe Latex Sponge Puff Revenue Market Share by Country in 2023
- Figure 55. Europe Latex Sponge Puff Sales Market Share by Type (2019-2024)
- Figure 56. Europe Latex Sponge Puff Sales Market Share by Application (2019-2024)
- Figure 57. Germany Latex Sponge Puff Revenue Growth 2019-2024 (\$ Millions)
- Figure 58. France Latex Sponge Puff Revenue Growth 2019-2024 (\$ Millions)
- Figure 59. UK Latex Sponge Puff Revenue Growth 2019-2024 (\$ Millions)
- Figure 60. Italy Latex Sponge Puff Revenue Growth 2019-2024 (\$ Millions)
- Figure 61. Russia Latex Sponge Puff Revenue Growth 2019-2024 (\$ Millions)
- Figure 62. Middle East & Africa Latex Sponge Puff Sales Market Share by Country in 2023
- Figure 63. Middle East & Africa Latex Sponge Puff Revenue Market Share by Country in 2023
- Figure 64. Middle East & Africa Latex Sponge Puff Sales Market Share by Type (2019-2024)
- Figure 65. Middle East & Africa Latex Sponge Puff Sales Market Share by Application (2019-2024)
- Figure 66. Egypt Latex Sponge Puff Revenue Growth 2019-2024 (\$ Millions)
- Figure 67. South Africa Latex Sponge Puff Revenue Growth 2019-2024 (\$ Millions)
- Figure 68. Israel Latex Sponge Puff Revenue Growth 2019-2024 (\$ Millions)



- Figure 69. Turkey Latex Sponge Puff Revenue Growth 2019-2024 (\$ Millions)
- Figure 70. GCC Country Latex Sponge Puff Revenue Growth 2019-2024 (\$ Millions)
- Figure 71. Manufacturing Cost Structure Analysis of Latex Sponge Puff in 2023
- Figure 72. Manufacturing Process Analysis of Latex Sponge Puff
- Figure 73. Industry Chain Structure of Latex Sponge Puff
- Figure 74. Channels of Distribution
- Figure 75. Global Latex Sponge Puff Sales Market Forecast by Region (2025-2030)
- Figure 76. Global Latex Sponge Puff Revenue Market Share Forecast by Region (2025-2030)
- Figure 77. Global Latex Sponge Puff Sales Market Share Forecast by Type (2025-2030)
- Figure 78. Global Latex Sponge Puff Revenue Market Share Forecast by Type (2025-2030)
- Figure 79. Global Latex Sponge Puff Sales Market Share Forecast by Application (2025-2030)
- Figure 80. Global Latex Sponge Puff Revenue Market Share Forecast by Application (2025-2030)



I would like to order

Product name: Global Latex Sponge Puff Market Growth 2024-2030

Product link: https://marketpublishers.com/r/GD0E7510A411EN.html

Price: US\$ 3,660.00 (Single User License / Electronic Delivery)

If you want to order Corporate License or Hard Copy, please, contact our Customer

Service:

info@marketpublishers.com

Payment

To pay by Credit Card (Visa, MasterCard, American Express, PayPal), please, click button on product page https://marketpublishers.com/r/GD0E7510A411EN.html

To pay by Wire Transfer, please, fill in your contact details in the form below:

First name:		
Last name:		
Email:		
Company:		
Address:		
City:		
Zip code:		
Country:		
Tel:		
Fax:		
Your message:		
	**All fields are required	
	Custumer signature	

To place an order via fax simply print this form, fill in the information below and fax the completed form to +44 20 7900 3970

& Conditions at https://marketpublishers.com/docs/terms.html

Please, note that by ordering from marketpublishers.com you are agreeing to our Terms