

Global Laser Cleaning Workstations Market Growth 2024-2030

https://marketpublishers.com/r/GC5296F1C798EN.html

Date: June 2024

Pages: 111

Price: US\$ 3,660.00 (Single User License)

ID: GC5296F1C798EN

Abstracts

The report requires updating with new data and is sent in 48 hours after order is placed.

According to our LPI (LP Information) latest study, the global Laser Cleaning Workstations market size was valued at US\$ million in 2023. With growing demand in downstream market, the Laser Cleaning Workstations is forecast to a readjusted size of US\$ million by 2030 with a CAGR of % during review period.

The research report highlights the growth potential of the global Laser Cleaning Workstations market. Laser Cleaning Workstations are expected to show stable growth in the future market. However, product differentiation, reducing costs, and supply chain optimization remain crucial for the widespread adoption of Laser Cleaning Workstations. Market players need to invest in research and development, forge strategic partnerships, and align their offerings with evolving consumer preferences to capitalize on the immense opportunities presented by the Laser Cleaning Workstations market.

Rotary Laser Cleaning Workstations

Key Features:

The report on Laser Cleaning Workstations market reflects various aspects and provide valuable insights into the industry.

Market Size and Growth: The research report provide an overview of the current size and growth of the Laser Cleaning Workstations market. It may include historical data, market segmentation by Type (e.g., XY Direction, Rotary), and regional breakdowns.



Market Drivers and Challenges: The report can identify and analyse the factors driving the growth of the Laser Cleaning Workstations market, such as government regulations, environmental concerns, technological advancements, and changing consumer preferences. It can also highlight the challenges faced by the industry, including infrastructure limitations, range anxiety, and high upfront costs.

Competitive Landscape: The research report provides analysis of the competitive landscape within the Laser Cleaning Workstations market. It includes profiles of key players, their market share, strategies, and product offerings. The report can also highlight emerging players and their potential impact on the market.

Technological Developments: The research report can delve into the latest technological developments in the Laser Cleaning Workstations industry. This include advancements in Laser Cleaning Workstations technology, Laser Cleaning Workstations new entrants, Laser Cleaning Workstations new investment, and other innovations that are shaping the future of Laser Cleaning Workstations.

Downstream Procumbent Preference: The report can shed light on customer procumbent behaviour and adoption trends in the Laser Cleaning Workstations market. It includes factors influencing customer 'purchasing decisions, preferences for Laser Cleaning Workstations product.

Government Policies and Incentives: The research report analyse the impact of government policies and incentives on the Laser Cleaning Workstations market. This may include an assessment of regulatory frameworks, subsidies, tax incentives, and other measures aimed at promoting Laser Cleaning Workstations market. The report also evaluates the effectiveness of these policies in driving market growth.

Environmental Impact and Sustainability: The research report assess the environmental impact and sustainability aspects of the Laser Cleaning Workstations market.

Market Forecasts and Future Outlook: Based on the analysis conducted, the research report provide market forecasts and outlook for the Laser Cleaning Workstations industry. This includes projections of market size, growth rates, regional trends, and predictions on technological advancements and policy developments.

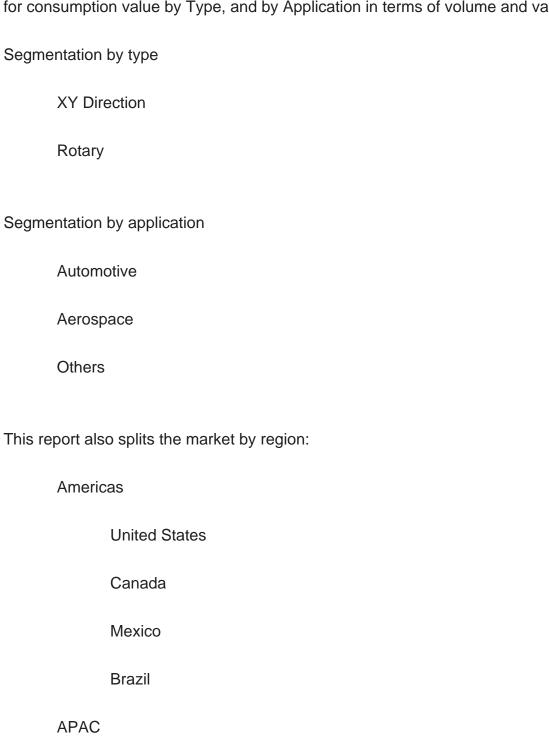
Recommendations and Opportunities: The report conclude with recommendations for industry stakeholders, policymakers, and investors. It highlights potential opportunities for market players to capitalize on emerging trends, overcome challenges, and



contribute to the growth and development of the Laser Cleaning Workstations market.

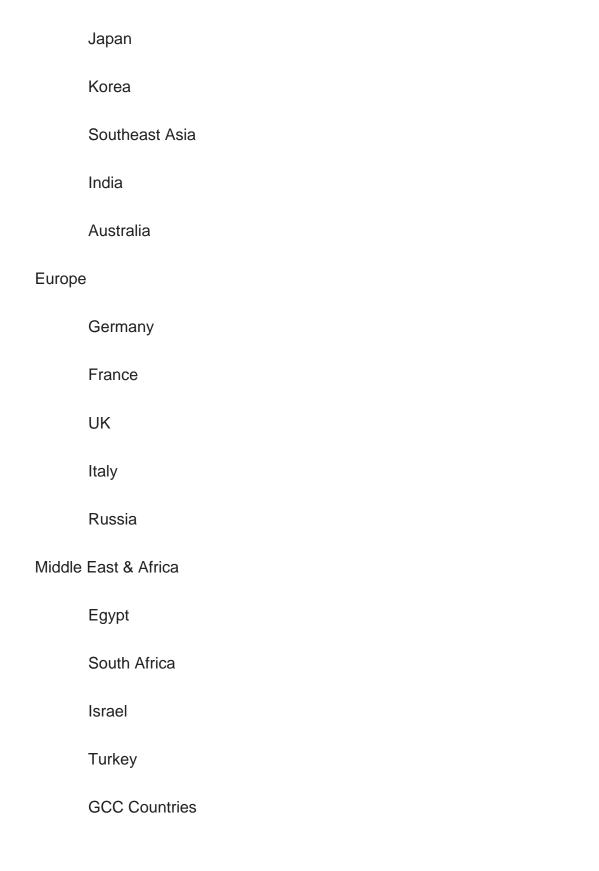
Market Segmentation:

Laser Cleaning Workstations market is split by Type and by Application. For the period 2019-2030, the growth among segments provides accurate calculations and forecasts for consumption value by Type, and by Application in terms of volume and value.



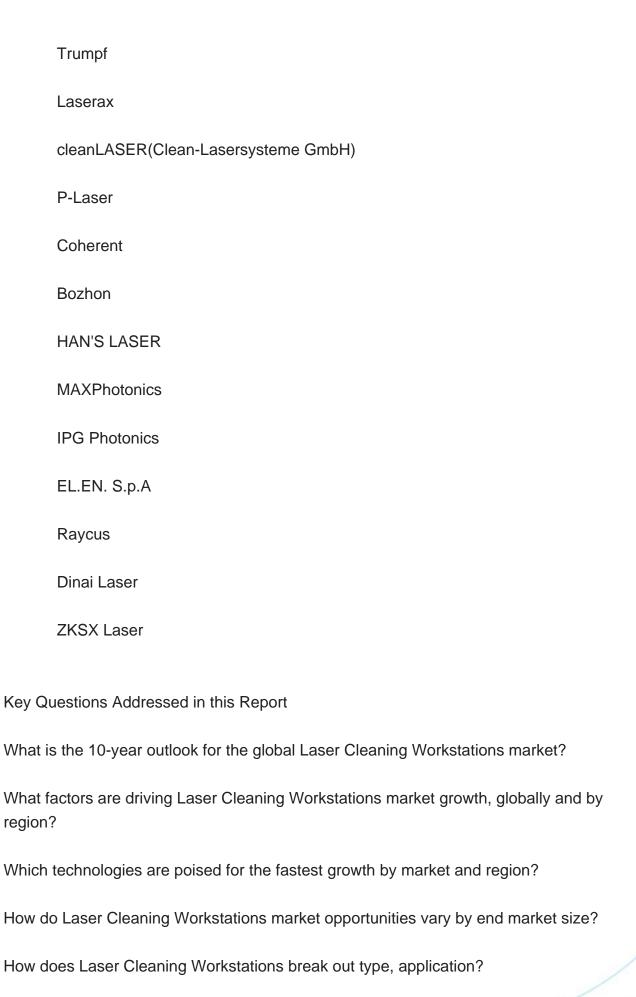
China





The below companies that are profiled have been selected based on inputs gathered from primary experts and analyzing the company's coverage, product portfolio, its market penetration.







Contents

1 SCOPE OF THE REPORT

- 1.1 Market Introduction
- 1.2 Years Considered
- 1.3 Research Objectives
- 1.4 Market Research Methodology
- 1.5 Research Process and Data Source
- 1.6 Economic Indicators
- 1.7 Currency Considered
- 1.8 Market Estimation Caveats

2 EXECUTIVE SUMMARY

- 2.1 World Market Overview
 - 2.1.1 Global Laser Cleaning Workstations Annual Sales 2019-2030
- 2.1.2 World Current & Future Analysis for Laser Cleaning Workstations by Geographic Region, 2019, 2023 & 2030
- 2.1.3 World Current & Future Analysis for Laser Cleaning Workstations by Country/Region, 2019, 2023 & 2030
- 2.2 Laser Cleaning Workstations Segment by Type
 - 2.2.1 XY Direction
 - 2.2.2 Rotary
- 2.3 Laser Cleaning Workstations Sales by Type
 - 2.3.1 Global Laser Cleaning Workstations Sales Market Share by Type (2019-2024)
- 2.3.2 Global Laser Cleaning Workstations Revenue and Market Share by Type (2019-2024)
- 2.3.3 Global Laser Cleaning Workstations Sale Price by Type (2019-2024)
- 2.4 Laser Cleaning Workstations Segment by Application
 - 2.4.1 Automotive
 - 2.4.2 Aerospace
 - 2.4.3 Others
- 2.5 Laser Cleaning Workstations Sales by Application
- 2.5.1 Global Laser Cleaning Workstations Sale Market Share by Application (2019-2024)
- 2.5.2 Global Laser Cleaning Workstations Revenue and Market Share by Application (2019-2024)
- 2.5.3 Global Laser Cleaning Workstations Sale Price by Application (2019-2024)



3 GLOBAL LASER CLEANING WORKSTATIONS BY COMPANY

- 3.1 Global Laser Cleaning Workstations Breakdown Data by Company
 - 3.1.1 Global Laser Cleaning Workstations Annual Sales by Company (2019-2024)
- 3.1.2 Global Laser Cleaning Workstations Sales Market Share by Company (2019-2024)
- 3.2 Global Laser Cleaning Workstations Annual Revenue by Company (2019-2024)
 - 3.2.1 Global Laser Cleaning Workstations Revenue by Company (2019-2024)
- 3.2.2 Global Laser Cleaning Workstations Revenue Market Share by Company (2019-2024)
- 3.3 Global Laser Cleaning Workstations Sale Price by Company
- 3.4 Key Manufacturers Laser Cleaning Workstations Producing Area Distribution, Sales Area, Product Type
 - 3.4.1 Key Manufacturers Laser Cleaning Workstations Product Location Distribution
 - 3.4.2 Players Laser Cleaning Workstations Products Offered
- 3.5 Market Concentration Rate Analysis
 - 3.5.1 Competition Landscape Analysis
 - 3.5.2 Concentration Ratio (CR3, CR5 and CR10) & (2019-2024)
- 3.6 New Products and Potential Entrants
- 3.7 Mergers & Acquisitions, Expansion

4 WORLD HISTORIC REVIEW FOR LASER CLEANING WORKSTATIONS BY GEOGRAPHIC REGION

- 4.1 World Historic Laser Cleaning Workstations Market Size by Geographic Region (2019-2024)
- 4.1.1 Global Laser Cleaning Workstations Annual Sales by Geographic Region (2019-2024)
- 4.1.2 Global Laser Cleaning Workstations Annual Revenue by Geographic Region (2019-2024)
- 4.2 World Historic Laser Cleaning Workstations Market Size by Country/Region (2019-2024)
- 4.2.1 Global Laser Cleaning Workstations Annual Sales by Country/Region (2019-2024)
- 4.2.2 Global Laser Cleaning Workstations Annual Revenue by Country/Region (2019-2024)
- 4.3 Americas Laser Cleaning Workstations Sales Growth
- 4.4 APAC Laser Cleaning Workstations Sales Growth



- 4.5 Europe Laser Cleaning Workstations Sales Growth
- 4.6 Middle East & Africa Laser Cleaning Workstations Sales Growth

5 AMERICAS

- 5.1 Americas Laser Cleaning Workstations Sales by Country
- 5.1.1 Americas Laser Cleaning Workstations Sales by Country (2019-2024)
- 5.1.2 Americas Laser Cleaning Workstations Revenue by Country (2019-2024)
- 5.2 Americas Laser Cleaning Workstations Sales by Type
- 5.3 Americas Laser Cleaning Workstations Sales by Application
- 5.4 United States
- 5.5 Canada
- 5.6 Mexico
- 5.7 Brazil

6 APAC

- 6.1 APAC Laser Cleaning Workstations Sales by Region
 - 6.1.1 APAC Laser Cleaning Workstations Sales by Region (2019-2024)
 - 6.1.2 APAC Laser Cleaning Workstations Revenue by Region (2019-2024)
- 6.2 APAC Laser Cleaning Workstations Sales by Type
- 6.3 APAC Laser Cleaning Workstations Sales by Application
- 6.4 China
- 6.5 Japan
- 6.6 South Korea
- 6.7 Southeast Asia
- 6.8 India
- 6.9 Australia
- 6.10 China Taiwan

7 EUROPE

- 7.1 Europe Laser Cleaning Workstations by Country
 - 7.1.1 Europe Laser Cleaning Workstations Sales by Country (2019-2024)
 - 7.1.2 Europe Laser Cleaning Workstations Revenue by Country (2019-2024)
- 7.2 Europe Laser Cleaning Workstations Sales by Type
- 7.3 Europe Laser Cleaning Workstations Sales by Application
- 7.4 Germany
- 7.5 France



- 7.6 UK
- 7.7 Italy
- 7.8 Russia

8 MIDDLE EAST & AFRICA

- 8.1 Middle East & Africa Laser Cleaning Workstations by Country
 - 8.1.1 Middle East & Africa Laser Cleaning Workstations Sales by Country (2019-2024)
- 8.1.2 Middle East & Africa Laser Cleaning Workstations Revenue by Country (2019-2024)
- 8.2 Middle East & Africa Laser Cleaning Workstations Sales by Type
- 8.3 Middle East & Africa Laser Cleaning Workstations Sales by Application
- 8.4 Egypt
- 8.5 South Africa
- 8.6 Israel
- 8.7 Turkey
- 8.8 GCC Countries

9 MARKET DRIVERS, CHALLENGES AND TRENDS

- 9.1 Market Drivers & Growth Opportunities
- 9.2 Market Challenges & Risks
- 9.3 Industry Trends

10 MANUFACTURING COST STRUCTURE ANALYSIS

- 10.1 Raw Material and Suppliers
- 10.2 Manufacturing Cost Structure Analysis of Laser Cleaning Workstations
- 10.3 Manufacturing Process Analysis of Laser Cleaning Workstations
- 10.4 Industry Chain Structure of Laser Cleaning Workstations

11 MARKETING, DISTRIBUTORS AND CUSTOMER

- 11.1 Sales Channel
 - 11.1.1 Direct Channels
 - 11.1.2 Indirect Channels
- 11.2 Laser Cleaning Workstations Distributors
- 11.3 Laser Cleaning Workstations Customer



12 WORLD FORECAST REVIEW FOR LASER CLEANING WORKSTATIONS BY GEOGRAPHIC REGION

- 12.1 Global Laser Cleaning Workstations Market Size Forecast by Region
- 12.1.1 Global Laser Cleaning Workstations Forecast by Region (2025-2030)
- 12.1.2 Global Laser Cleaning Workstations Annual Revenue Forecast by Region (2025-2030)
- 12.2 Americas Forecast by Country
- 12.3 APAC Forecast by Region
- 12.4 Europe Forecast by Country
- 12.5 Middle East & Africa Forecast by Country
- 12.6 Global Laser Cleaning Workstations Forecast by Type
- 12.7 Global Laser Cleaning Workstations Forecast by Application

13 KEY PLAYERS ANALYSIS

- 13.1 Trumpf
 - 13.1.1 Trumpf Company Information
 - 13.1.2 Trumpf Laser Cleaning Workstations Product Portfolios and Specifications
- 13.1.3 Trumpf Laser Cleaning Workstations Sales, Revenue, Price and Gross Margin (2019-2024)
 - 13.1.4 Trumpf Main Business Overview
 - 13.1.5 Trumpf Latest Developments
- 13.2 Laserax
 - 13.2.1 Laserax Company Information
 - 13.2.2 Laserax Laser Cleaning Workstations Product Portfolios and Specifications
- 13.2.3 Laserax Laser Cleaning Workstations Sales, Revenue, Price and Gross Margin (2019-2024)
 - 13.2.4 Laserax Main Business Overview
 - 13.2.5 Laserax Latest Developments
- 13.3 cleanLASER(Clean-Lasersysteme GmbH)
 - 13.3.1 cleanLASER(Clean-Lasersysteme GmbH) Company Information
 - 13.3.2 cleanLASER(Clean-Lasersysteme GmbH) Laser Cleaning Workstations
- **Product Portfolios and Specifications**
- 13.3.3 cleanLASER(Clean-Lasersysteme GmbH) Laser Cleaning Workstations Sales, Revenue, Price and Gross Margin (2019-2024)
 - 13.3.4 cleanLASER(Clean-Lasersysteme GmbH) Main Business Overview
- 13.3.5 cleanLASER(Clean-Lasersysteme GmbH) Latest Developments
- 13.4 P-Laser



- 13.4.1 P-Laser Company Information
- 13.4.2 P-Laser Laser Cleaning Workstations Product Portfolios and Specifications
- 13.4.3 P-Laser Laser Cleaning Workstations Sales, Revenue, Price and Gross Margin (2019-2024)
 - 13.4.4 P-Laser Main Business Overview
 - 13.4.5 P-Laser Latest Developments
- 13.5 Coherent
 - 13.5.1 Coherent Company Information
 - 13.5.2 Coherent Laser Cleaning Workstations Product Portfolios and Specifications
- 13.5.3 Coherent Laser Cleaning Workstations Sales, Revenue, Price and Gross
- Margin (2019-2024)
 - 13.5.4 Coherent Main Business Overview
 - 13.5.5 Coherent Latest Developments
- 13.6 Bozhon
 - 13.6.1 Bozhon Company Information
 - 13.6.2 Bozhon Laser Cleaning Workstations Product Portfolios and Specifications
- 13.6.3 Bozhon Laser Cleaning Workstations Sales, Revenue, Price and Gross Margin (2019-2024)
 - 13.6.4 Bozhon Main Business Overview
 - 13.6.5 Bozhon Latest Developments
- 13.7 HAN'S LASER
 - 13.7.1 HAN'S LASER Company Information
 - 13.7.2 HAN'S LASER Laser Cleaning Workstations Product Portfolios and

Specifications

- 13.7.3 HAN'S LASER Laser Cleaning Workstations Sales, Revenue, Price and Gross Margin (2019-2024)
 - 13.7.4 HAN'S LASER Main Business Overview
 - 13.7.5 HAN'S LASER Latest Developments
- 13.8 MAXPhotonics
- 13.8.1 MAXPhotonics Company Information
- 13.8.2 MAXPhotonics Laser Cleaning Workstations Product Portfolios and

Specifications

- 13.8.3 MAXPhotonics Laser Cleaning Workstations Sales, Revenue, Price and Gross Margin (2019-2024)
 - 13.8.4 MAXPhotonics Main Business Overview
 - 13.8.5 MAXPhotonics Latest Developments
- 13.9 IPG Photonics
 - 13.9.1 IPG Photonics Company Information
 - 13.9.2 IPG Photonics Laser Cleaning Workstations Product Portfolios and



Specifications

- 13.9.3 IPG Photonics Laser Cleaning Workstations Sales, Revenue, Price and Gross Margin (2019-2024)
 - 13.9.4 IPG Photonics Main Business Overview
 - 13.9.5 IPG Photonics Latest Developments
- 13.10 EL.EN. S.p.A
 - 13.10.1 EL.EN. S.p.A Company Information
- 13.10.2 EL.EN. S.p.A Laser Cleaning Workstations Product Portfolios and Specifications
- 13.10.3 EL.EN. S.p.A Laser Cleaning Workstations Sales, Revenue, Price and Gross Margin (2019-2024)
 - 13.10.4 EL.EN. S.p.A Main Business Overview
 - 13.10.5 EL.EN. S.p.A Latest Developments
- 13.11 Raycus
 - 13.11.1 Raycus Company Information
- 13.11.2 Raycus Laser Cleaning Workstations Product Portfolios and Specifications
- 13.11.3 Raycus Laser Cleaning Workstations Sales, Revenue, Price and Gross Margin (2019-2024)
 - 13.11.4 Raycus Main Business Overview
 - 13.11.5 Raycus Latest Developments
- 13.12 Dinai Laser
 - 13.12.1 Dinai Laser Company Information
 - 13.12.2 Dinai Laser Laser Cleaning Workstations Product Portfolios and Specifications
- 13.12.3 Dinai Laser Laser Cleaning Workstations Sales, Revenue, Price and Gross Margin (2019-2024)
 - 13.12.4 Dinai Laser Main Business Overview
 - 13.12.5 Dinai Laser Latest Developments
- 13.13 ZKSX Laser
 - 13.13.1 ZKSX Laser Company Information
- 13.13.2 ZKSX Laser Laser Cleaning Workstations Product Portfolios and

Specifications

- 13.13.3 ZKSX Laser Laser Cleaning Workstations Sales, Revenue, Price and Gross Margin (2019-2024)
 - 13.13.4 ZKSX Laser Main Business Overview
 - 13.13.5 ZKSX Laser Latest Developments

14 RESEARCH FINDINGS AND CONCLUSION



List Of Tables

LIST OF TABLES

- Table 1. Laser Cleaning Workstations Annual Sales CAGR by Geographic Region (2019, 2023 & 2030) & (\$ millions)
- Table 2. Laser Cleaning Workstations Annual Sales CAGR by Country/Region (2019, 2023 & 2030) & (\$ millions)
- Table 3. Major Players of XY Direction
- Table 4. Major Players of Rotary
- Table 5. Global Laser Cleaning Workstations Sales by Type (2019-2024) & (K Units)
- Table 6. Global Laser Cleaning Workstations Sales Market Share by Type (2019-2024)
- Table 7. Global Laser Cleaning Workstations Revenue by Type (2019-2024) & (\$million)
- Table 8. Global Laser Cleaning Workstations Revenue Market Share by Type (2019-2024)
- Table 9. Global Laser Cleaning Workstations Sale Price by Type (2019-2024) & (USD/Unit)
- Table 10. Global Laser Cleaning Workstations Sales by Application (2019-2024) & (K Units)
- Table 11. Global Laser Cleaning Workstations Sales Market Share by Application (2019-2024)
- Table 12. Global Laser Cleaning Workstations Revenue by Application (2019-2024)
- Table 13. Global Laser Cleaning Workstations Revenue Market Share by Application (2019-2024)
- Table 14. Global Laser Cleaning Workstations Sale Price by Application (2019-2024) & (USD/Unit)
- Table 15. Global Laser Cleaning Workstations Sales by Company (2019-2024) & (K Units)
- Table 16. Global Laser Cleaning Workstations Sales Market Share by Company (2019-2024)
- Table 17. Global Laser Cleaning Workstations Revenue by Company (2019-2024) (\$ Millions)
- Table 18. Global Laser Cleaning Workstations Revenue Market Share by Company (2019-2024)
- Table 19. Global Laser Cleaning Workstations Sale Price by Company (2019-2024) & (USD/Unit)
- Table 20. Key Manufacturers Laser Cleaning Workstations Producing Area Distribution and Sales Area



- Table 21. Players Laser Cleaning Workstations Products Offered
- Table 22. Laser Cleaning Workstations Concentration Ratio (CR3, CR5 and CR10) & (2019-2024)
- Table 23. New Products and Potential Entrants
- Table 24. Mergers & Acquisitions, Expansion
- Table 25. Global Laser Cleaning Workstations Sales by Geographic Region (2019-2024) & (K Units)
- Table 26. Global Laser Cleaning Workstations Sales Market Share Geographic Region (2019-2024)
- Table 27. Global Laser Cleaning Workstations Revenue by Geographic Region (2019-2024) & (\$ millions)
- Table 28. Global Laser Cleaning Workstations Revenue Market Share by Geographic Region (2019-2024)
- Table 29. Global Laser Cleaning Workstations Sales by Country/Region (2019-2024) & (K Units)
- Table 30. Global Laser Cleaning Workstations Sales Market Share by Country/Region (2019-2024)
- Table 31. Global Laser Cleaning Workstations Revenue by Country/Region (2019-2024) & (\$ millions)
- Table 32. Global Laser Cleaning Workstations Revenue Market Share by Country/Region (2019-2024)
- Table 33. Americas Laser Cleaning Workstations Sales by Country (2019-2024) & (K Units)
- Table 34. Americas Laser Cleaning Workstations Sales Market Share by Country (2019-2024)
- Table 35. Americas Laser Cleaning Workstations Revenue by Country (2019-2024) & (\$ Millions)
- Table 36. Americas Laser Cleaning Workstations Revenue Market Share by Country (2019-2024)
- Table 37. Americas Laser Cleaning Workstations Sales by Type (2019-2024) & (K Units)
- Table 38. Americas Laser Cleaning Workstations Sales by Application (2019-2024) & (K Units)
- Table 39. APAC Laser Cleaning Workstations Sales by Region (2019-2024) & (K Units)
- Table 40. APAC Laser Cleaning Workstations Sales Market Share by Region (2019-2024)
- Table 41. APAC Laser Cleaning Workstations Revenue by Region (2019-2024) & (\$ Millions)
- Table 42. APAC Laser Cleaning Workstations Revenue Market Share by Region



(2019-2024)

Table 43. APAC Laser Cleaning Workstations Sales by Type (2019-2024) & (K Units)

Table 44. APAC Laser Cleaning Workstations Sales by Application (2019-2024) & (K Units)

Table 45. Europe Laser Cleaning Workstations Sales by Country (2019-2024) & (K Units)

Table 46. Europe Laser Cleaning Workstations Sales Market Share by Country (2019-2024)

Table 47. Europe Laser Cleaning Workstations Revenue by Country (2019-2024) & (\$ Millions)

Table 48. Europe Laser Cleaning Workstations Revenue Market Share by Country (2019-2024)

Table 49. Europe Laser Cleaning Workstations Sales by Type (2019-2024) & (K Units)

Table 50. Europe Laser Cleaning Workstations Sales by Application (2019-2024) & (K Units)

Table 51. Middle East & Africa Laser Cleaning Workstations Sales by Country (2019-2024) & (K Units)

Table 52. Middle East & Africa Laser Cleaning Workstations Sales Market Share by Country (2019-2024)

Table 53. Middle East & Africa Laser Cleaning Workstations Revenue by Country (2019-2024) & (\$ Millions)

Table 54. Middle East & Africa Laser Cleaning Workstations Revenue Market Share by Country (2019-2024)

Table 55. Middle East & Africa Laser Cleaning Workstations Sales by Type (2019-2024) & (K Units)

Table 56. Middle East & Africa Laser Cleaning Workstations Sales by Application (2019-2024) & (K Units)

Table 57. Key Market Drivers & Growth Opportunities of Laser Cleaning Workstations

Table 58. Key Market Challenges & Risks of Laser Cleaning Workstations

Table 59. Key Industry Trends of Laser Cleaning Workstations

Table 60. Laser Cleaning Workstations Raw Material

Table 61. Key Suppliers of Raw Materials

Table 62. Laser Cleaning Workstations Distributors List

Table 63. Laser Cleaning Workstations Customer List

Table 64. Global Laser Cleaning Workstations Sales Forecast by Region (2025-2030) & (K Units)

Table 65. Global Laser Cleaning Workstations Revenue Forecast by Region (2025-2030) & (\$ millions)

Table 66. Americas Laser Cleaning Workstations Sales Forecast by Country



(2025-2030) & (K Units)

Table 67. Americas Laser Cleaning Workstations Revenue Forecast by Country (2025-2030) & (\$ millions)

Table 68. APAC Laser Cleaning Workstations Sales Forecast by Region (2025-2030) & (K Units)

Table 69. APAC Laser Cleaning Workstations Revenue Forecast by Region (2025-2030) & (\$ millions)

Table 70. Europe Laser Cleaning Workstations Sales Forecast by Country (2025-2030) & (K Units)

Table 71. Europe Laser Cleaning Workstations Revenue Forecast by Country (2025-2030) & (\$ millions)

Table 72. Middle East & Africa Laser Cleaning Workstations Sales Forecast by Country (2025-2030) & (K Units)

Table 73. Middle East & Africa Laser Cleaning Workstations Revenue Forecast by Country (2025-2030) & (\$ millions)

Table 74. Global Laser Cleaning Workstations Sales Forecast by Type (2025-2030) & (K Units)

Table 75. Global Laser Cleaning Workstations Revenue Forecast by Type (2025-2030) & (\$ Millions)

Table 76. Global Laser Cleaning Workstations Sales Forecast by Application (2025-2030) & (K Units)

Table 77. Global Laser Cleaning Workstations Revenue Forecast by Application (2025-2030) & (\$ Millions)

Table 78. Trumpf Basic Information, Laser Cleaning Workstations Manufacturing Base, Sales Area and Its Competitors

Table 79. Trumpf Laser Cleaning Workstations Product Portfolios and Specifications

Table 80. Trumpf Laser Cleaning Workstations Sales (K Units), Revenue (\$ Million),

Price (USD/Unit) and Gross Margin (2019-2024)

Table 81. Trumpf Main Business

Table 82. Trumpf Latest Developments

Table 83. Laserax Basic Information, Laser Cleaning Workstations Manufacturing Base, Sales Area and Its Competitors

Table 84. Laserax Laser Cleaning Workstations Product Portfolios and Specifications

Table 85. Laserax Laser Cleaning Workstations Sales (K Units), Revenue (\$ Million),

Price (USD/Unit) and Gross Margin (2019-2024)

Table 86. Laserax Main Business

Table 87. Laserax Latest Developments

Table 88. cleanLASER(Clean-Lasersysteme GmbH) Basic Information, Laser Cleaning Workstations Manufacturing Base, Sales Area and Its Competitors



Table 89. cleanLASER(Clean-Lasersysteme GmbH) Laser Cleaning Workstations Product Portfolios and Specifications

Table 90. cleanLASER(Clean-Lasersysteme GmbH) Laser Cleaning Workstations Sales

(K Units), Revenue (\$ Million), Price (USD/Unit) and Gross Margin (2019-2024)

Table 91. cleanLASER(Clean-Lasersysteme GmbH) Main Business

Table 92. cleanLASER(Clean-Lasersysteme GmbH) Latest Developments

Table 93. P-Laser Basic Information, Laser Cleaning Workstations Manufacturing Base,

Sales Area and Its Competitors

Table 94. P-Laser Laser Cleaning Workstations Product Portfolios and Specifications

Table 95. P-Laser Laser Cleaning Workstations Sales (K Units), Revenue (\$ Million),

Price (USD/Unit) and Gross Margin (2019-2024)

Table 96. P-Laser Main Business

Table 97. P-Laser Latest Developments

Table 98. Coherent Basic Information, Laser Cleaning Workstations Manufacturing

Base, Sales Area and Its Competitors

Table 99. Coherent Laser Cleaning Workstations Product Portfolios and Specifications

Table 100. Coherent Laser Cleaning Workstations Sales (K Units), Revenue (\$ Million),

Price (USD/Unit) and Gross Margin (2019-2024)

Table 101. Coherent Main Business

Table 102. Coherent Latest Developments

Table 103. Bozhon Basic Information, Laser Cleaning Workstations Manufacturing

Base, Sales Area and Its Competitors

Table 104. Bozhon Laser Cleaning Workstations Product Portfolios and Specifications

Table 105. Bozhon Laser Cleaning Workstations Sales (K Units), Revenue (\$ Million),

Price (USD/Unit) and Gross Margin (2019-2024)

Table 106. Bozhon Main Business

Table 107. Bozhon Latest Developments

Table 108. HAN'S LASER Basic Information, Laser Cleaning Workstations

Manufacturing Base, Sales Area and Its Competitors

Table 109. HAN'S LASER Laser Cleaning Workstations Product Portfolios and Specifications

Table 110. HAN'S LASER Laser Cleaning Workstations Sales (K Units), Revenue (\$

Million), Price (USD/Unit) and Gross Margin (2019-2024)

Table 111. HAN'S LASER Main Business

Table 112. HAN'S LASER Latest Developments

Table 113. MAXPhotonics Basic Information, Laser Cleaning Workstations

Manufacturing Base, Sales Area and Its Competitors

Table 114. MAXPhotonics Laser Cleaning Workstations Product Portfolios and Specifications



Table 115. MAXPhotonics Laser Cleaning Workstations Sales (K Units), Revenue (\$

Million), Price (USD/Unit) and Gross Margin (2019-2024)

Table 116. MAXPhotonics Main Business

Table 117. MAXPhotonics Latest Developments

Table 118. IPG Photonics Basic Information, Laser Cleaning Workstations

Manufacturing Base, Sales Area and Its Competitors

Table 119. IPG Photonics Laser Cleaning Workstations Product Portfolios and

Specifications

Table 120. IPG Photonics Laser Cleaning Workstations Sales (K Units), Revenue (\$

Million), Price (USD/Unit) and Gross Margin (2019-2024)

Table 121. IPG Photonics Main Business

Table 122. IPG Photonics Latest Developments

Table 123. EL.EN. S.p.A Basic Information, Laser Cleaning Workstations Manufacturing

Base, Sales Area and Its Competitors

Table 124. EL.EN. S.p.A Laser Cleaning Workstations Product Portfolios and

Specifications

Table 125. EL.EN. S.p.A Laser Cleaning Workstations Sales (K Units), Revenue (\$

Million), Price (USD/Unit) and Gross Margin (2019-2024)

Table 126. EL.EN. S.p.A Main Business

Table 127. EL.EN. S.p.A Latest Developments

Table 128. Raycus Basic Information, Laser Cleaning Workstations Manufacturing

Base, Sales Area and Its Competitors

Table 129. Raycus Laser Cleaning Workstations Product Portfolios and Specifications

Table 130. Raycus Laser Cleaning Workstations Sales (K Units), Revenue (\$ Million),

Price (USD/Unit) and Gross Margin (2019-2024)

Table 131. Raycus Main Business

Table 132. Raycus Latest Developments

Table 133. Dinai Laser Basic Information, Laser Cleaning Workstations Manufacturing

Base, Sales Area and Its Competitors

Table 134. Dinai Laser Laser Cleaning Workstations Product Portfolios and

Specifications

Table 135. Dinai Laser Laser Cleaning Workstations Sales (K Units), Revenue (\$

Million), Price (USD/Unit) and Gross Margin (2019-2024)

Table 136. Dinai Laser Main Business

Table 137. Dinai Laser Latest Developments

Table 138. ZKSX Laser Basic Information, Laser Cleaning Workstations Manufacturing

Base, Sales Area and Its Competitors

Table 139. ZKSX Laser Laser Cleaning Workstations Product Portfolios and

Specifications



Table 140. ZKSX Laser Laser Cleaning Workstations Sales (K Units), Revenue (\$ Million), Price (USD/Unit) and Gross Margin (2019-2024)

Table 141. ZKSX Laser Main Business

Table 142. ZKSX Laser Latest Developments



List Of Figures

LIST OF FIGURES

- Figure 1. Picture of Laser Cleaning Workstations
- Figure 2. Laser Cleaning Workstations Report Years Considered
- Figure 3. Research Objectives
- Figure 4. Research Methodology
- Figure 5. Research Process and Data Source
- Figure 6. Global Laser Cleaning Workstations Sales Growth Rate 2019-2030 (K Units)
- Figure 7. Global Laser Cleaning Workstations Revenue Growth Rate 2019-2030 (\$ Millions)
- Figure 8. Laser Cleaning Workstations Sales by Region (2019, 2023 & 2030) & (\$ Millions)
- Figure 9. Product Picture of XY Direction
- Figure 10. Product Picture of Rotary
- Figure 11. Global Laser Cleaning Workstations Sales Market Share by Type in 2023
- Figure 12. Global Laser Cleaning Workstations Revenue Market Share by Type (2019-2024)
- Figure 13. Laser Cleaning Workstations Consumed in Automotive
- Figure 14. Global Laser Cleaning Workstations Market: Automotive (2019-2024) & (K Units)
- Figure 15. Laser Cleaning Workstations Consumed in Aerospace
- Figure 16. Global Laser Cleaning Workstations Market: Aerospace (2019-2024) & (K Units)
- Figure 17. Laser Cleaning Workstations Consumed in Others
- Figure 18. Global Laser Cleaning Workstations Market: Others (2019-2024) & (K Units)
- Figure 19. Global Laser Cleaning Workstations Sales Market Share by Application (2023)
- Figure 20. Global Laser Cleaning Workstations Revenue Market Share by Application in 2023
- Figure 21. Laser Cleaning Workstations Sales Market by Company in 2023 (K Units)
- Figure 22. Global Laser Cleaning Workstations Sales Market Share by Company in 2023
- Figure 23. Laser Cleaning Workstations Revenue Market by Company in 2023 (\$ Million)
- Figure 24. Global Laser Cleaning Workstations Revenue Market Share by Company in 2023
- Figure 25. Global Laser Cleaning Workstations Sales Market Share by Geographic



Region (2019-2024)

Figure 26. Global Laser Cleaning Workstations Revenue Market Share by Geographic Region in 2023

Figure 27. Americas Laser Cleaning Workstations Sales 2019-2024 (K Units)

Figure 28. Americas Laser Cleaning Workstations Revenue 2019-2024 (\$ Millions)

Figure 29. APAC Laser Cleaning Workstations Sales 2019-2024 (K Units)

Figure 30. APAC Laser Cleaning Workstations Revenue 2019-2024 (\$ Millions)

Figure 31. Europe Laser Cleaning Workstations Sales 2019-2024 (K Units)

Figure 32. Europe Laser Cleaning Workstations Revenue 2019-2024 (\$ Millions)

Figure 33. Middle East & Africa Laser Cleaning Workstations Sales 2019-2024 (K Units)

Figure 34. Middle East & Africa Laser Cleaning Workstations Revenue 2019-2024 (\$ Millions)

Figure 35. Americas Laser Cleaning Workstations Sales Market Share by Country in 2023

Figure 36. Americas Laser Cleaning Workstations Revenue Market Share by Country in 2023

Figure 37. Americas Laser Cleaning Workstations Sales Market Share by Type (2019-2024)

Figure 38. Americas Laser Cleaning Workstations Sales Market Share by Application (2019-2024)

Figure 39. United States Laser Cleaning Workstations Revenue Growth 2019-2024 (\$ Millions)

Figure 40. Canada Laser Cleaning Workstations Revenue Growth 2019-2024 (\$ Millions)

Figure 41. Mexico Laser Cleaning Workstations Revenue Growth 2019-2024 (\$ Millions)

Figure 42. Brazil Laser Cleaning Workstations Revenue Growth 2019-2024 (\$ Millions)

Figure 43. APAC Laser Cleaning Workstations Sales Market Share by Region in 2023

Figure 44. APAC Laser Cleaning Workstations Revenue Market Share by Regions in 2023

Figure 45. APAC Laser Cleaning Workstations Sales Market Share by Type (2019-2024)

Figure 46. APAC Laser Cleaning Workstations Sales Market Share by Application (2019-2024)

Figure 47. China Laser Cleaning Workstations Revenue Growth 2019-2024 (\$ Millions)

Figure 48. Japan Laser Cleaning Workstations Revenue Growth 2019-2024 (\$ Millions)

Figure 49. South Korea Laser Cleaning Workstations Revenue Growth 2019-2024 (\$ Millions)

Figure 50. Southeast Asia Laser Cleaning Workstations Revenue Growth 2019-2024 (\$ Millions)



- Figure 51. India Laser Cleaning Workstations Revenue Growth 2019-2024 (\$ Millions)
- Figure 52. Australia Laser Cleaning Workstations Revenue Growth 2019-2024 (\$ Millions)
- Figure 53. China Taiwan Laser Cleaning Workstations Revenue Growth 2019-2024 (\$ Millions)
- Figure 54. Europe Laser Cleaning Workstations Sales Market Share by Country in 2023
- Figure 55. Europe Laser Cleaning Workstations Revenue Market Share by Country in 2023
- Figure 56. Europe Laser Cleaning Workstations Sales Market Share by Type (2019-2024)
- Figure 57. Europe Laser Cleaning Workstations Sales Market Share by Application (2019-2024)
- Figure 58. Germany Laser Cleaning Workstations Revenue Growth 2019-2024 (\$ Millions)
- Figure 59. France Laser Cleaning Workstations Revenue Growth 2019-2024 (\$ Millions)
- Figure 60. UK Laser Cleaning Workstations Revenue Growth 2019-2024 (\$ Millions)
- Figure 61. Italy Laser Cleaning Workstations Revenue Growth 2019-2024 (\$ Millions)
- Figure 62. Russia Laser Cleaning Workstations Revenue Growth 2019-2024 (\$ Millions)
- Figure 63. Middle East & Africa Laser Cleaning Workstations Sales Market Share by Country in 2023
- Figure 64. Middle East & Africa Laser Cleaning Workstations Revenue Market Share by Country in 2023
- Figure 65. Middle East & Africa Laser Cleaning Workstations Sales Market Share by Type (2019-2024)
- Figure 66. Middle East & Africa Laser Cleaning Workstations Sales Market Share by Application (2019-2024)
- Figure 67. Egypt Laser Cleaning Workstations Revenue Growth 2019-2024 (\$ Millions)
- Figure 68. South Africa Laser Cleaning Workstations Revenue Growth 2019-2024 (\$ Millions)
- Figure 69. Israel Laser Cleaning Workstations Revenue Growth 2019-2024 (\$ Millions)
- Figure 70. Turkey Laser Cleaning Workstations Revenue Growth 2019-2024 (\$ Millions)
- Figure 71. GCC Country Laser Cleaning Workstations Revenue Growth 2019-2024 (\$ Millions)
- Figure 72. Manufacturing Cost Structure Analysis of Laser Cleaning Workstations in 2023
- Figure 73. Manufacturing Process Analysis of Laser Cleaning Workstations
- Figure 74. Industry Chain Structure of Laser Cleaning Workstations
- Figure 75. Channels of Distribution
- Figure 76. Global Laser Cleaning Workstations Sales Market Forecast by Region



(2025-2030)

Figure 77. Global Laser Cleaning Workstations Revenue Market Share Forecast by Region (2025-2030)

Figure 78. Global Laser Cleaning Workstations Sales Market Share Forecast by Type (2025-2030)

Figure 79. Global Laser Cleaning Workstations Revenue Market Share Forecast by Type (2025-2030)

Figure 80. Global Laser Cleaning Workstations Sales Market Share Forecast by Application (2025-2030)

Figure 81. Global Laser Cleaning Workstations Revenue Market Share Forecast by Application (2025-2030)



I would like to order

Product name: Global Laser Cleaning Workstations Market Growth 2024-2030

Product link: https://marketpublishers.com/r/GC5296F1C798EN.html

Price: US\$ 3,660.00 (Single User License / Electronic Delivery)

If you want to order Corporate License or Hard Copy, please, contact our Customer

Service:

info@marketpublishers.com

Payment

First name: Last name:

To pay by Credit Card (Visa, MasterCard, American Express, PayPal), please, click button on product page https://marketpublishers.com/r/GC5296F1C798EN.html

To pay by Wire Transfer, please, fill in your contact details in the form below:

Email:	
Company:	
Address:	
City:	
Zip code:	
Country:	
Tel:	
Fax:	
Your message:	
	**All fields are required
	Custumer signature

To place an order via fax simply print this form, fill in the information below and fax the completed form to +44 20 7900 3970

& Conditions at https://marketpublishers.com/docs/terms.html

Please, note that by ordering from marketpublishers.com you are agreeing to our Terms