

Global Large Diameter Steel Pipes Market Growth 2020-2025

https://marketpublishers.com/r/G9818B5F6C1DEN.html

Date: January 2021

Pages: 161

Price: US\$ 3,660.00 (Single User License)

ID: G9818B5F6C1DEN

Abstracts

The report requires updating with new data and is sent in 48 hours after order is placed.

According to this study, over the next five years the Large Diameter Steel Pipes market will register a xx%% CAGR in terms of revenue, the global market size will reach \$ xx million by 2025, from \$ xx million in 2019. In particular, this report presents the global market share (sales and revenue) of key companies in Large Diameter Steel Pipes business, shared in Chapter 3.

This report presents a comprehensive overview, market shares, and growth opportunities of Large Diameter Steel Pipes market by product type, application, key manufacturers and key regions and countries.

This study specially analyses the impact of Covid-19 outbreak on the Large Diameter Steel Pipes, covering the supply chain analysis, impact assessment to the Large Diameter Steel Pipes market size growth rate in several scenarios, and the measures to be undertaken by Large Diameter Steel Pipes companies in response to the COVID-19 epidemic.

Segmentation by type: breakdown data from 2015 to 2020, in Section 2.3; and forecast to 2025 in section 11.7.

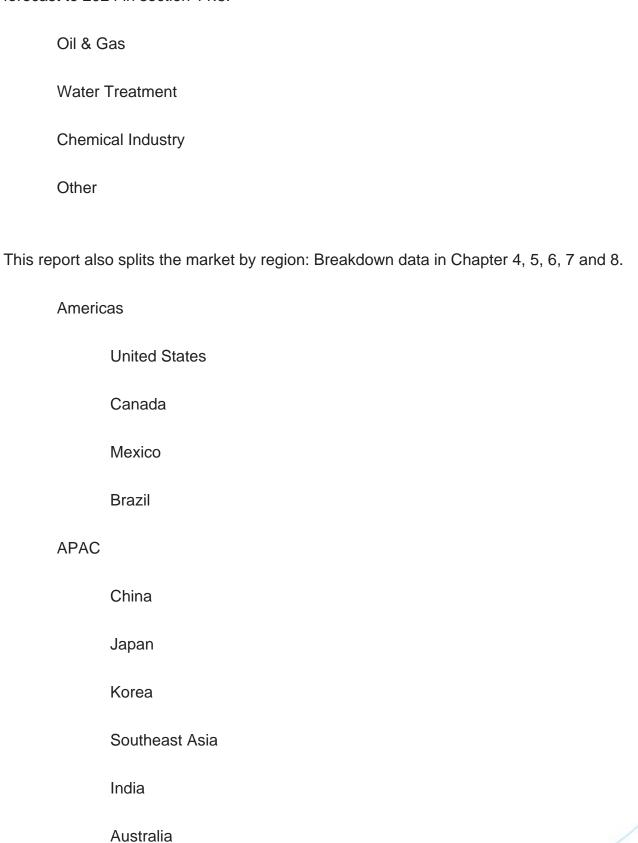
LSAW Pipes

SSAW Pipes

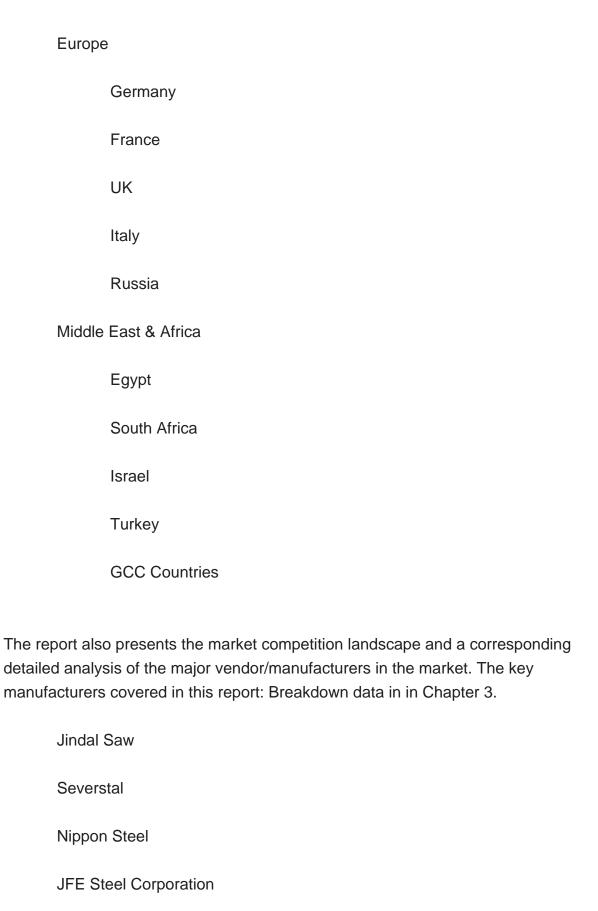
Other



Segmentation by application: breakdown data from 2015 to 2020, in Section 2.4; and forecast to 2024 in section 11.8.

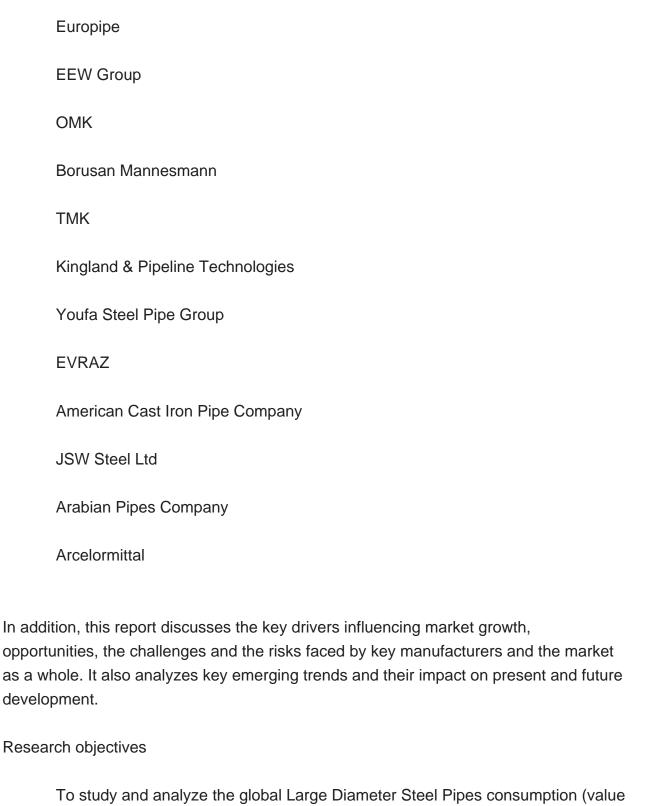






ChelPipe Group





To understand the structure of Large Diameter Steel Pipes market by identifying its various subsegments.

& volume) by key regions/countries, type and application, history data from 2015

to 2019, and forecast to 2025.



Focuses on the key global Large Diameter Steel Pipes manufacturers, to define, describe and analyze the sales volume, value, market share, market competition landscape, SWOT analysis and development plans in next few years.

To analyze the Large Diameter Steel Pipes with respect to individual growth trends, future prospects, and their contribution to the total market.

To share detailed information about the key factors influencing the growth of the market (growth potential, opportunities, drivers, industry-specific challenges and risks).

To project the consumption of Large Diameter Steel Pipes submarkets, with respect to key regions (along with their respective key countries).

To analyze competitive developments such as expansions, agreements, new product launches, and acquisitions in the market.

To strategically profile the key players and comprehensively analyze their growth strategies.



Contents

1 SCOPE OF THE REPORT

- 1.1 Market Introduction
- 1.2 Research Objectives
- 1.3 Years Considered
- 1.4 Market Research Methodology
- 1.5 Data Source
- 1.6 Economic Indicators
- 1.7 Currency Considered

2 EXECUTIVE SUMMARY

- 2.1 World Market Overview
 - 2.1.1 Global Large Diameter Steel Pipes Consumption 2015-2025
- 2.1.2 Large Diameter Steel Pipes Consumption CAGR by Region
- 2.2 Large Diameter Steel Pipes Segment by Type
 - 2.2.1 LSAW Pipes
 - 2.2.2 SSAW Pipes
 - 2.2.3 Other
- 2.3 Large Diameter Steel Pipes Consumption by Type
- 2.3.1 Global Large Diameter Steel Pipes Consumption Market Share by Type (2015-2020)
- 2.3.2 Global Large Diameter Steel Pipes Revenue and Market Share by Type (2015-2020)
 - 2.3.3 Global Large Diameter Steel Pipes Sale Price by Type (2015-2020)
- 2.4 Large Diameter Steel Pipes Segment by Application
 - 2.4.1 Oil & Gas
 - 2.4.2 Water Treatment
 - 2.4.3 Chemical Industry
 - 2.4.4 Other
- 2.5 Large Diameter Steel Pipes Consumption by Application
- 2.5.1 Global Large Diameter Steel Pipes Consumption Market Share by Type (2015-2020)
- 2.5.2 Global Large Diameter Steel Pipes Value and Market Share by Type (2015-2020)
 - 2.5.3 Global Large Diameter Steel Pipes Sale Price by Type (2015-2020)



3 GLOBAL LARGE DIAMETER STEEL PIPES BY COMPANY

- 3.1 Global Large Diameter Steel Pipes Sales Market Share by Company
 - 3.1.1 Global Large Diameter Steel Pipes Sales by Company (2018-2020)
- 3.1.2 Global Large Diameter Steel Pipes Sales Market Share by Company (2018-2020)
- 3.2 Global Large Diameter Steel Pipes Revenue Market Share by Company
- 3.2.1 Global Large Diameter Steel Pipes Revenue by Company (2018-2020)
- 3.2.2 Global Large Diameter Steel Pipes Revenue Market Share by Company (2018-2020)
- 3.3 Global Large Diameter Steel Pipes Sale Price by Company
- 3.4 Global Large Diameter Steel Pipes Manufacturing Base Distribution, Sales Area, Type by Company
- 3.4.1 Global Large Diameter Steel Pipes Manufacturing Base Distribution and Sales Area by Company
 - 3.4.2 Players Large Diameter Steel Pipes Products Offered
- 3.5 Market Concentration Rate Analysis
 - 3.5.1 Competition Landscape Analysis
 - 3.5.2 Concentration Ratio (CR3, CR5 and CR10) (2018-2020)
- 3.6 New Products and Potential Entrants
- 3.7 Mergers & Acquisitions, Expansion

4 LARGE DIAMETER STEEL PIPES BY REGIONS

- 4.1 Large Diameter Steel Pipes by Regions
- 4.2 Americas Large Diameter Steel Pipes Consumption Growth
- 4.3 APAC Large Diameter Steel Pipes Consumption Growth
- 4.4 Europe Large Diameter Steel Pipes Consumption Growth
- 4.5 Middle East & Africa Large Diameter Steel Pipes Consumption Growth

5 AMERICAS

- 5.1 Americas Large Diameter Steel Pipes Consumption by Countries
 - 5.1.1 Americas Large Diameter Steel Pipes Consumption by Countries (2015-2020)
 - 5.1.2 Americas Large Diameter Steel Pipes Value by Countries (2015-2020)
- 5.2 Americas Large Diameter Steel Pipes Consumption by Type
- 5.3 Americas Large Diameter Steel Pipes Consumption by Application
- 5.4 United States
- 5.5 Canada



- 5.6 Mexico
- 5.7 Brazil
- 5.8 Key Economic Indicators of Few Americas Countries

6 APAC

- 6.1 APAC Large Diameter Steel Pipes Consumption by Regions
 - 6.1.1 APAC Large Diameter Steel Pipes Consumption by Regions (2015-2020)
 - 6.1.2 APAC Large Diameter Steel Pipes Value by Regions (2015-2020)
- 6.2 APAC Large Diameter Steel Pipes Consumption by Type
- 6.3 APAC Large Diameter Steel Pipes Consumption by Application
- 6.4 China
- 6.5 Japan
- 6.6 Korea
- 6.7 Southeast Asia
- 6.8 India
- 6.9 Australia
- 6.10 Key Economic Indicators of Few APAC Regions

7 EUROPE

- 7.1 Europe Large Diameter Steel Pipes by Countries
 - 7.1.1 Europe Large Diameter Steel Pipes Consumption by Countries (2015-2020)
 - 7.1.2 Europe Large Diameter Steel Pipes Value by Countries (2015-2020)
- 7.2 Europe Large Diameter Steel Pipes Consumption by Type
- 7.3 Europe Large Diameter Steel Pipes Consumption by Application
- 7.4 Germany
- 7.5 France
- 7.6 UK
- 7.7 Italy
- 7.8 Russia
- 7.9 Key Economic Indicators of Few Europe Countries

8 MIDDLE EAST & AFRICA

- 8.1 Middle East & Africa Large Diameter Steel Pipes by Countries
- 8.1.1 Middle East & Africa Large Diameter Steel Pipes Consumption by Countries (2015-2020)
- 8.1.2 Middle East & Africa Large Diameter Steel Pipes Value by Countries



(2015-2020)

- 8.2 Middle East & Africa Large Diameter Steel Pipes Consumption by Type
- 8.3 Middle East & Africa Large Diameter Steel Pipes Consumption by Application
- 8.4 Egypt
- 8.5 South Africa
- 8.6 Israel
- 8.7 Turkey
- 8.8 GCC Countries

9 MARKET DRIVERS, CHALLENGES AND TRENDS

- 9.1 Market Drivers and Impact
 - 9.1.1 Growing Demand from Key Regions
 - 9.1.2 Growing Demand from Key Applications and Potential Industries
- 9.2 Market Challenges and Impact
- 9.3 Market Trends

10 MARKETING, DISTRIBUTORS AND CUSTOMER

- 10.1 Sales Channel
 - 10.1.1 Direct Channels
 - 10.1.2 Indirect Channels
- 10.2 Large Diameter Steel Pipes Distributors
- 10.3 Large Diameter Steel Pipes Customer

11 GLOBAL LARGE DIAMETER STEEL PIPES MARKET FORECAST

- 11.1 Global Large Diameter Steel Pipes Consumption Forecast (2021-2025)
- 11.2 Global Large Diameter Steel Pipes Forecast by Regions
- 11.2.1 Global Large Diameter Steel Pipes Forecast by Regions (2021-2025)
- 11.2.2 Global Large Diameter Steel Pipes Value Forecast by Regions (2021-2025)
- 11.2.3 Americas Consumption Forecast
- 11.2.4 APAC Consumption Forecast
- 11.2.5 Europe Consumption Forecast
- 11.2.6 Middle East & Africa Consumption Forecast
- 11.3 Americas Forecast by Countries
 - 11.3.1 United States Market Forecast
 - 11.3.2 Canada Market Forecast
 - 11.3.3 Mexico Market Forecast



- 11.3.4 Brazil Market Forecast
- 11.4 APAC Forecast by Regions
 - 11.4.1 China Market Forecast
 - 11.4.2 Japan Market Forecast
 - 11.4.3 Korea Market Forecast
- 11.4.4 Southeast Asia Market Forecast
- 11.4.5 India Market Forecast
- 11.4.6 Australia Market Forecast
- 11.5 Europe Forecast by Countries
 - 11.5.1 Germany Market Forecast
 - 11.5.2 France Market Forecast
 - 11.5.3 UK Market Forecast
 - 11.5.4 Italy Market Forecast
 - 11.5.5 Russia Market Forecast
- 11.6 Middle East & Africa Forecast by Countries
 - 11.6.1 Egypt Market Forecast
 - 11.6.2 South Africa Market Forecast
 - 11.6.3 Israel Market Forecast
 - 11.6.4 Turkey Market Forecast
 - 11.6.5 GCC Countries Market Forecast
- 11.7 Global Large Diameter Steel Pipes Forecast by Type
- 11.8 Global Large Diameter Steel Pipes Forecast by Application

12 KEY PLAYERS ANALYSIS

- 12.1 Jindal Saw
 - 12.1.1 Company Information
 - 12.1.2 Large Diameter Steel Pipes Product Offered
- 12.1.3 Jindal Saw Large Diameter Steel Pipes Sales, Revenue, Price and Gross Margin (2018-2020)
 - 12.1.4 Main Business Overview
 - 12.1.5 Jindal Saw Latest Developments
- 12.2 Severstal
 - 12.2.1 Company Information
 - 12.2.2 Large Diameter Steel Pipes Product Offered
- 12.2.3 Severstal Large Diameter Steel Pipes Sales, Revenue, Price and Gross Margin (2018-2020)
 - 12.2.4 Main Business Overview
 - 12.2.5 Severstal Latest Developments



- 12.3 Nippon Steel
 - 12.3.1 Company Information
 - 12.3.2 Large Diameter Steel Pipes Product Offered
- 12.3.3 Nippon Steel Large Diameter Steel Pipes Sales, Revenue, Price and Gross Margin (2018-2020)
 - 12.3.4 Main Business Overview
 - 12.3.5 Nippon Steel Latest Developments
- 12.4 JFE Steel Corporation
 - 12.4.1 Company Information
 - 12.4.2 Large Diameter Steel Pipes Product Offered
- 12.4.3 JFE Steel Corporation Large Diameter Steel Pipes Sales, Revenue, Price and Gross Margin (2018-2020)
 - 12.4.4 Main Business Overview
 - 12.4.5 JFE Steel Corporation Latest Developments
- 12.5 ChelPipe Group
 - 12.5.1 Company Information
 - 12.5.2 Large Diameter Steel Pipes Product Offered
- 12.5.3 ChelPipe Group Large Diameter Steel Pipes Sales, Revenue, Price and Gross Margin (2018-2020)
 - 12.5.4 Main Business Overview
 - 12.5.5 ChelPipe Group Latest Developments
- 12.6 Europipe
 - 12.6.1 Company Information
 - 12.6.2 Large Diameter Steel Pipes Product Offered
- 12.6.3 Europipe Large Diameter Steel Pipes Sales, Revenue, Price and Gross Margin (2018-2020)
 - 12.6.4 Main Business Overview
 - 12.6.5 Europipe Latest Developments
- 12.7 EEW Group
 - 12.7.1 Company Information
 - 12.7.2 Large Diameter Steel Pipes Product Offered
- 12.7.3 EEW Group Large Diameter Steel Pipes Sales, Revenue, Price and Gross Margin (2018-2020)
 - 12.7.4 Main Business Overview
 - 12.7.5 EEW Group Latest Developments
- 12.8 OMK
- 12.8.1 Company Information
- 12.8.2 Large Diameter Steel Pipes Product Offered
- 12.8.3 OMK Large Diameter Steel Pipes Sales, Revenue, Price and Gross Margin



(2018-2020)

- 12.8.4 Main Business Overview
- 12.8.5 OMK Latest Developments
- 12.9 Borusan Mannesmann
 - 12.9.1 Company Information
 - 12.9.2 Large Diameter Steel Pipes Product Offered
- 12.9.3 Borusan Mannesmann Large Diameter Steel Pipes Sales, Revenue, Price and Gross Margin (2018-2020)
 - 12.9.4 Main Business Overview
 - 12.9.5 Borusan Mannesmann Latest Developments
- 12.10 TMK
 - 12.10.1 Company Information
 - 12.10.2 Large Diameter Steel Pipes Product Offered
- 12.10.3 TMK Large Diameter Steel Pipes Sales, Revenue, Price and Gross Margin (2018-2020)
 - 12.10.4 Main Business Overview
 - 12.10.5 TMK Latest Developments
- 12.11 Kingland & Pipeline Technologies
 - 12.11.1 Company Information
 - 12.11.2 Large Diameter Steel Pipes Product Offered
 - 12.11.3 Kingland & Pipeline Technologies Large Diameter Steel Pipes Sales,

Revenue, Price and Gross Margin (2018-2020)

- 12.11.4 Main Business Overview
- 12.11.5 Kingland & Pipeline Technologies Latest Developments
- 12.12 Youfa Steel Pipe Group
 - 12.12.1 Company Information
 - 12.12.2 Large Diameter Steel Pipes Product Offered
- 12.12.3 Youfa Steel Pipe Group Large Diameter Steel Pipes Sales, Revenue, Price and Gross Margin (2018-2020)
 - 12.12.4 Main Business Overview
 - 12.12.5 Youfa Steel Pipe Group Latest Developments
- 12.13 EVRAZ
 - 12.13.1 Company Information
 - 12.13.2 Large Diameter Steel Pipes Product Offered
- 12.13.3 EVRAZ Large Diameter Steel Pipes Sales, Revenue, Price and Gross Margin (2018-2020)
 - 12.13.4 Main Business Overview
 - 12.13.5 EVRAZ Latest Developments
- 12.14 American Cast Iron Pipe Company



- 12.14.1 Company Information
- 12.14.2 Large Diameter Steel Pipes Product Offered
- 12.14.3 American Cast Iron Pipe Company Large Diameter Steel Pipes Sales,

Revenue, Price and Gross Margin (2018-2020)

- 12.14.4 Main Business Overview
- 12.14.5 American Cast Iron Pipe Company Latest Developments
- 12.15 JSW Steel Ltd
 - 12.15.1 Company Information
 - 12.15.2 Large Diameter Steel Pipes Product Offered
- 12.15.3 JSW Steel Ltd Large Diameter Steel Pipes Sales, Revenue, Price and Gross Margin (2018-2020)
 - 12.15.4 Main Business Overview
 - 12.15.5 JSW Steel Ltd Latest Developments
- 12.16 Arabian Pipes Company
 - 12.16.1 Company Information
 - 12.16.2 Large Diameter Steel Pipes Product Offered
- 12.16.3 Arabian Pipes Company Large Diameter Steel Pipes Sales, Revenue, Price and Gross Margin (2018-2020)
 - 12.16.4 Main Business Overview
 - 12.16.5 Arabian Pipes Company Latest Developments
- 12.17 Arcelormittal
 - 12.17.1 Company Information
 - 12.17.2 Large Diameter Steel Pipes Product Offered
- 12.17.3 Arcelormittal Large Diameter Steel Pipes Sales, Revenue, Price and Gross Margin (2018-2020)
 - 12.17.4 Main Business Overview
 - 12.17.5 Arcelormittal Latest Developments

13 RESEARCH FINDINGS AND CONCLUSION



List Of Tables

LIST OF TABLES

- Table 1. Research Methodology
- Table 2. Data Source
- Table 3. Large Diameter Steel Pipes Consumption CAGR by Region 2015-2025 (\$ Millions)
- Table 4. Major Players of LSAW Pipes
- Table 5. Major Players of SSAW Pipes
- Table 6. Major Players of Other
- Table 7. Global Consumption Sales by Type (2015-2020)
- Table 8. Global Large Diameter Steel Pipes Consumption Market Share by Type (2015-2020)
- Table 9. Global Large Diameter Steel Pipes Revenue by Type (2015-2020) (\$ million)
- Table 10. Global Large Diameter Steel Pipes Value Market Share by Type (2015-2020) (\$ Millions)
- Table 11. Global Large Diameter Steel Pipes Sale Price by Type (2015-2020)
- Table 12. Global Consumption Sales by Application (2015-2020)
- Table 13. Global Large Diameter Steel Pipes Consumption Market Share by Application (2015-2020)
- Table 14. Global Large Diameter Steel Pipes Value by Application (2015-2020)
- Table 15. Global Large Diameter Steel Pipes Value Market Share by Application (2015-2020)
- Table 16. Global Large Diameter Steel Pipes Sale Price by Application (2015-2020)
- Table 17. Global Large Diameter Steel Pipes Sales by Company (2017-2019) (K MT)
- Table 18. Global Large Diameter Steel Pipes Sales Market Share by Company (2017-2019)
- Table 19. Global Large Diameter Steel Pipes Revenue by Company (2017-2019) (\$ Millions)
- Table 20. Global Large Diameter Steel Pipes Revenue Market Share by Company (2017-2019)
- Table 21. Global Large Diameter Steel Pipes Sale Price by Company (2017-2019)
- Table 22. Global Large Diameter Steel Pipes Manufacturing Base Distribution and Sales Area by Manufacturers
- Table 23. Players Large Diameter Steel Pipes Products Offered
- Table 24. Large Diameter Steel Pipes Concentration Ratio (CR3, CR5 and CR10) (2017-2019)
- Table 25. Global Large Diameter Steel Pipes Consumption by Regions 2015-2020 (K



MT)

- Table 26. Global Large Diameter Steel Pipes Consumption Market Share by Regions 2015-2020
- Table 27. Global Large Diameter Steel Pipes Value by Regions 2015-2020 (\$ Millions)
- Table 28. Global Large Diameter Steel Pipes Value Market Share by Regions 2015-2020
- Table 29. Americas Large Diameter Steel Pipes Consumption by Countries (2015-2020) (K MT)
- Table 30. Americas Large Diameter Steel Pipes Consumption Market Share by Countries (2015-2020)
- Table 31. Americas Large Diameter Steel Pipes Value by Countries (2015-2020) (\$ Millions)
- Table 32. Americas Large Diameter Steel Pipes Value Market Share by Countries (2015-2020)
- Table 33. Americas Large Diameter Steel Pipes Consumption by Type (2015-2020) (K MT)
- Table 34. Americas Large Diameter Steel Pipes Consumption Market Share by Type (2015-2020)
- Table 35. Americas Large Diameter Steel Pipes Consumption by Application (2015-2020) (K MT)
- Table 36. Americas Large Diameter Steel Pipes Consumption Market Share by Application (2015-2020)
- Table 37. APAC Large Diameter Steel Pipes Consumption by Regions (2015-2020) (K MT)
- Table 38. APAC Large Diameter Steel Pipes Consumption Market Share by Regions (2015-2020)
- Table 39. APAC Large Diameter Steel Pipes Value by Regions (2015-2020) (\$ Millions)
- Table 40. APAC Large Diameter Steel Pipes Value Market Share by Regions (2015-2020)
- Table 41. APAC Large Diameter Steel Pipes Consumption by Type (2015-2020) (K MT)
- Table 42. APAC Large Diameter Steel Pipes Consumption Market Share by Type (2015-2020)
- Table 43. APAC Large Diameter Steel Pipes Consumption by Application (2015-2020) (K MT)
- Table 44. APAC Large Diameter Steel Pipes Consumption Market Share by Application (2015-2020)
- Table 45. Europe Large Diameter Steel Pipes Consumption by Countries (2015-2020) (K MT)
- Table 46. Europe Large Diameter Steel Pipes Consumption Market Share by Countries



(2015-2020)

Table 47. Europe Large Diameter Steel Pipes Value by Countries (2015-2020) (\$ Millions)

Table 48. Europe Large Diameter Steel Pipes Value Market Share by Countries (2015-2020)

Table 49. Europe Large Diameter Steel Pipes Consumption by Type (2015-2020) (K MT)

Table 50. Europe Large Diameter Steel Pipes Consumption Market Share by Type (2015-2020)

Table 51. Europe Large Diameter Steel Pipes Consumption by Application (2015-2020) (K MT)

Table 52. Europe Large Diameter Steel Pipes Consumption Market Share by Application (2015-2020)

Table 53. Middle East & Africa Large Diameter Steel Pipes Consumption by Countries (2015-2020) (K MT)

Table 54. Middle East & Africa Large Diameter Steel Pipes Consumption Market Share by Countries (2015-2020)

Table 55. Middle East & Africa Large Diameter Steel Pipes Value by Countries (2015-2020) (\$ Millions)

Table 56. Middle East & Africa Large Diameter Steel Pipes Value Market Share by Countries (2015-2020)

Table 57. Middle East & Africa Large Diameter Steel Pipes Consumption by Type (2015-2020) (K MT)

Table 58. Middle East & Africa Large Diameter Steel Pipes Consumption Market Share by Type (2015-2020)

Table 59. Middle East & Africa Large Diameter Steel Pipes Consumption by Application (2015-2020) (K MT)

Table 60. Middle East & Africa Large Diameter Steel Pipes Consumption Market Share by Application (2015-2020)

Table 61. Large Diameter Steel Pipes Distributors List

Table 62. Large Diameter Steel Pipes Customer List

Table 63. Global Large Diameter Steel Pipes Consumption Forecast by Countries (2021-2025) (K MT)

Table 64. Global Large Diameter Steel Pipes Consumption Market Forecast by Regions Table 65. Global Large Diameter Steel Pipes Value Forecast by Countries (2021-2025) (\$ Millions)

Table 66. Global Large Diameter Steel Pipes Value Market Share Forecast by Regions Table 67. Global Large Diameter Steel Pipes Consumption Forecast by Type (2021-2025) (K MT)



Table 68. Global Large Diameter Steel Pipes Consumption Market Share Forecast by Type (2021-2025)

Table 69. Global Large Diameter Steel Pipes Value Forecast by Type (2021-2025) (\$ Millions)

Table 70. Global Large Diameter Steel Pipes Value Market Share Forecast by Type (2021-2025)

Table 71. Global Large Diameter Steel Pipes Consumption Forecast by Application (2021-2025) (K MT)

Table 72. Global Large Diameter Steel Pipes Consumption Market Share Forecast by Application (2021-2025)

Table 73. Global Large Diameter Steel Pipes Value Forecast by Application (2021-2025) (\$ Millions)

Table 74. Global Large Diameter Steel Pipes Value Market Share Forecast by Application (2021-2025)

Table 75. Jindal Saw Product Offered

Table 76. Jindal Saw Large Diameter Steel Pipes Sales (K MT), Revenue (\$ Million),

Price (USD/MT) and Gross Margin (2018-2020E)

Table 77. Jindal Saw Main Business

Table 78. Jindal Saw Latest Developments

Table 79. Jindal Saw Basic Information, Company Total Revenue (in \$ million), Large

Diameter Steel Pipes Manufacturing Base, Sales Area and Its Competitors

Table 80. Severstal Product Offered

Table 81. Severstal Large Diameter Steel Pipes Sales (K MT), Revenue (\$ Million),

Price (USD/MT) and Gross Margin (2018-2020E)

Table 82. Severstal Main Business

Table 83. Severstal Latest Developments

Table 84. Severstal Basic Information, Company Total Revenue (in \$ million), Large

Diameter Steel Pipes Manufacturing Base, Sales Area and Its Competitors

Table 85. Nippon Steel Product Offered

Table 86. Nippon Steel Large Diameter Steel Pipes Sales (K MT), Revenue (\$ Million),

Price (USD/MT) and Gross Margin (2018-2020E)

Table 87. Nippon Steel Main Business

Table 88. Nippon Steel Latest Developments

Table 89. Nippon Steel Basic Information, Company Total Revenue (in \$ million), Large

Diameter Steel Pipes Manufacturing Base, Sales Area and Its Competitors

Table 90. JFE Steel Corporation Product Offered

Table 91. JFE Steel Corporation Large Diameter Steel Pipes Sales (K MT), Revenue (\$

Million), Price (USD/MT) and Gross Margin (2018-2020E)

Table 92. JFE Steel Corporation Main Business



Table 93. JFE Steel Corporation Latest Developments

Table 94. JFE Steel Corporation Basic Information, Company Total Revenue (in \$ million), Large Diameter Steel Pipes Manufacturing Base, Sales Area and Its Competitors

Table 95. ChelPipe Group Product Offered

Table 96. ChelPipe Group Large Diameter Steel Pipes Sales (K MT), Revenue (\$ Million), Price (USD/MT) and Gross Margin (2018-2020E)

Table 97. ChelPipe Group Main Business

Table 98. ChelPipe Group Latest Developments

Table 99. ChelPipe Group Basic Information, Company Total Revenue (in \$ million),

Large Diameter Steel Pipes Manufacturing Base, Sales Area and Its Competitors

Table 100. Europipe Product Offered

Table 101. Europipe Large Diameter Steel Pipes Sales (K MT), Revenue (\$ Million),

Price (USD/MT) and Gross Margin (2018-2020E)

Table 102. Europipe Main Business

Table 103. Europipe Latest Developments

Table 104. Europipe Basic Information, Company Total Revenue (in \$ million), Large

Diameter Steel Pipes Manufacturing Base, Sales Area and Its Competitors

Table 105. EEW Group Product Offered

Table 106. EEW Group Basic Information, Company Total Revenue (in \$ million), Large

Diameter Steel Pipes Manufacturing Base, Sales Area and Its Competitors

Table 107. EEW Group Main Business

Table 108. EEW Group Latest Developments

Table 109. EEW Group Large Diameter Steel Pipes Sales (K MT), Revenue (\$ Million),

Price (USD/MT) and Gross Margin (2018-2020E)

Table 110. OMK Product Offered

Table 111. OMK Large Diameter Steel Pipes Sales (K MT), Revenue (\$ Million), Price

(USD/MT) and Gross Margin (2018-2020E)

Table 112. OMK Main Business

Table 113. OMK Latest Developments

Table 114. OMK Basic Information, Company Total Revenue (in \$ million), Large

Diameter Steel Pipes Manufacturing Base, Sales Area and Its Competitors

Table 115. Borusan Mannesmann Product Offered

Table 116. Borusan Mannesmann Large Diameter Steel Pipes Sales (K MT), Revenue

(\$ Million), Price (USD/MT) and Gross Margin (2018-2020E)

Table 117. Borusan Mannesmann Main Business

Table 118. Borusan Mannesmann Latest Developments

Table 119. Borusan Mannesmann Basic Information, Company Total Revenue (in \$

million), Large Diameter Steel Pipes Manufacturing Base, Sales Area and Its



Competitors

Table 120. TMK Product Offered

Table 121. TMK Large Diameter Steel Pipes Sales (K MT), Revenue (\$ Million), Price (USD/MT) and Gross Margin (2018-2020E)

Table 122. TMK Main Business

Table 123. TMK Latest Developments

Table 124. TMK Basic Information, Company Total Revenue (in \$ million), Large

Diameter Steel Pipes Manufacturing Base, Sales Area and Its Competitors

Table 125. Kingland & Pipeline Technologies Product Offered

Table 126. Kingland & Pipeline Technologies Large Diameter Steel Pipes Sales (K MT),

Revenue (\$ Million), Price (USD/MT) and Gross Margin (2018-2020E)

Table 127. Kingland & Pipeline Technologies Main Business

Table 128. Kingland & Pipeline Technologies Basic Information, Manufacturing Base,

Sales Area and Its Competitors

Table 129. Kingland & Pipeline Technologies Latest Developments

Table 130. Youfa Steel Pipe Group Product Offered

Table 131. Youfa Steel Pipe Group Large Diameter Steel Pipes Sales (K MT), Revenue

(\$ Million), Price (USD/MT) and Gross Margin (2018-2020E)

Table 132. Youfa Steel Pipe Group Main Business

Table 133. Youfa Steel Pipe Group Basic Information, Manufacturing Base, Sales Area and Its Competitors

Table 134. Youfa Steel Pipe Group Latest Developments

Table 135. EVRAZ Product Offered

Table 136. EVRAZ Large Diameter Steel Pipes Sales (K MT), Revenue (\$ Million), Price

(USD/MT) and Gross Margin (2018-2020E)

Table 137. EVRAZ Main Business

Table 138. EVRAZ Latest Developments

Table 139. EVRAZ Basic Information, Manufacturing Base, Sales Area and Its

Competitors

Table 140. American Cast Iron Pipe Company Product Offered

Table 141. American Cast Iron Pipe Company Large Diameter Steel Pipes Sales (K

MT), Revenue (\$ Million), Price (USD/MT) and Gross Margin (2018-2020E)

Table 142. American Cast Iron Pipe Company Main Business

Table 143. American Cast Iron Pipe Company Latest Developments

Table 144. American Cast Iron Pipe Company Basic Information, Manufacturing Base,

Sales Area and Its Competitors

Table 145. JSW Steel Ltd Product Offered

Table 146. JSW Steel Ltd Large Diameter Steel Pipes Sales (K MT), Revenue (\$

Million), Price (USD/MT) and Gross Margin (2018-2020E)



Table 147. JSW Steel Ltd Main Business

Table 148. JSW Steel Ltd Latest Developments

Table 149. JSW Steel Ltd Basic Information, Manufacturing Base, Sales Area and Its Competitors

Table 150. Arabian Pipes Company Product Offered

Table 151. Arabian Pipes Company Large Diameter Steel Pipes Sales (K MT), Revenue

(\$ Million), Price (USD/MT) and Gross Margin (2018-2020E)

Table 152. Arabian Pipes Company Main Business

Table 153. Arabian Pipes Company Latest Developments

Table 154. Arabian Pipes Company Basic Information, Manufacturing Base, Sales Area and Its Competitors

Table 155. Arcelormittal Product Offered

Table 156. Arcelormittal Large Diameter Steel Pipes Sales (K MT), Revenue (\$ Million),

Price (USD/MT) and Gross Margin (2018-2020E)

Table 157. Arcelormittal Main Business

Table 158. Arcelormittal Latest Developments

Table 159. Arcelormittal Basic Information, Manufacturing Base, Sales Area and Its Competitors



List Of Figures

LIST OF FIGURES

- Figure 1. Picture of Large Diameter Steel Pipes
- Figure 2. Large Diameter Steel Pipes Report Years Considered
- Figure 3. Market Research Methodology
- Figure 4. Global Large Diameter Steel Pipes Consumption Growth Rate 2015-2025 (K MT)
- Figure 5. Global Large Diameter Steel Pipes Value Growth Rate 2015-2025 (\$ Millions)
- Figure 6. Product Picture of LSAW Pipes
- Figure 7. Product Picture of SSAW Pipes
- Figure 8. Product Picture of Other
- Figure 9. Global Large Diameter Steel Pipes Consumption Market Share by Type (2015-2020)
- Figure 10. Global Large Diameter Steel Pipes Value Market Share by Type (2015-2020)
- Figure 11. Large Diameter Steel Pipes Consumed in Oil & Gas
- Figure 12. Global Large Diameter Steel Pipes Market: Oil & Gas (2015-2020) (K MT)
- Figure 13. Global Large Diameter Steel Pipes Market: Oil & Gas (2015-2020) (\$ Millions)
- Figure 14. Large Diameter Steel Pipes Consumed in Water Treatment
- Figure 15. Global Large Diameter Steel Pipes Market: Water Treatment (2015-2020) (K MT)
- Figure 16. Global Large Diameter Steel Pipes Market: Water Treatment (2015-2020) (\$ Millions)
- Figure 17. Large Diameter Steel Pipes Consumed in Chemical Industry
- Figure 18. Global Large Diameter Steel Pipes Market: Chemical Industry (2015-2020) (K MT)
- Figure 19. Global Large Diameter Steel Pipes Market: Chemical Industry (2015-2020) (\$ Millions)
- Figure 20. Large Diameter Steel Pipes Consumed in Other
- Figure 21. Global Large Diameter Steel Pipes Market: Other (2015-2020) (K MT)
- Figure 22. Global Large Diameter Steel Pipes Market: Other (2015-2020) (\$ Millions)
- Figure 23. Global Large Diameter Steel Pipes Consumption Market Share by Application (2015-2020)
- Figure 24. Global Large Diameter Steel Pipes Value Market Share by Application (2015-2020)
- Figure 25. Global Large Diameter Steel Pipes Sales Market Share by Company in 2017
- Figure 26. Global Large Diameter Steel Pipes Sales Market Share by Company in 2019



- Figure 27. Global Large Diameter Steel Pipes Revenue Market Share by Company in 2017
- Figure 28. Global Large Diameter Steel Pipes Revenue Market Share by Company in 2019
- Figure 29. Global Large Diameter Steel Pipes Sale Price by Company in 2019
- Figure 30. Global Large Diameter Steel Pipes Consumption Market Share by Regions 2015-2020
- Figure 31. Global Large Diameter Steel Pipes Value Market Share by Regions 2015-2020
- Figure 32. Americas Large Diameter Steel Pipes Consumption 2015-2020 (K MT)
- Figure 33. Americas Large Diameter Steel Pipes Value 2015-2020 (\$ Millions)
- Figure 34. APAC Large Diameter Steel Pipes Consumption 2015-2020 (K MT)
- Figure 35. APAC Large Diameter Steel Pipes Value 2015-2020 (\$ Millions)
- Figure 36. Europe Large Diameter Steel Pipes Consumption 2015-2020 (K MT)
- Figure 37. Europe Large Diameter Steel Pipes Value 2015-2020 (\$ Millions)
- Figure 38. Middle East & Africa Large Diameter Steel Pipes Consumption 2015-2020 (K MT)
- Figure 39. Middle East & Africa Large Diameter Steel Pipes Value 2015-2020 (\$ Millions)
- Figure 40. Americas Large Diameter Steel Pipes Consumption Market Share by Countries in 2019
- Figure 41. Americas Large Diameter Steel Pipes Value Market Share by Countries in 2019
- Figure 42. Americas Large Diameter Steel Pipes Consumption Market Share by Type in 2019
- Figure 43. Americas Large Diameter Steel Pipes Consumption Market Share by Application in 2019
- Figure 44. United States Large Diameter Steel Pipes Consumption Growth 2015-2020 (K MT)
- Figure 45. United States Large Diameter Steel Pipes Value Growth 2015-2020 (\$ Millions)
- Figure 46. Canada Large Diameter Steel Pipes Consumption Growth 2015-2020 (K MT)
- Figure 47. Canada Large Diameter Steel Pipes Value Growth 2015-2020 (\$ Millions)
- Figure 48. Mexico Large Diameter Steel Pipes Consumption Growth 2015-2020 (K MT)
- Figure 49. Mexico Large Diameter Steel Pipes Value Growth 2015-2020 (\$ Millions)
- Figure 50. APAC Large Diameter Steel Pipes Consumption Market Share by Countries in 2019
- Figure 51. APAC Large Diameter Steel Pipes Value Market Share by Regions in 2019
- Figure 52. APAC Large Diameter Steel Pipes Consumption Market Share by Type in



2019

- Figure 53. APAC Large Diameter Steel Pipes Consumption Market Share by Application in 2019
- Figure 54. China Large Diameter Steel Pipes Consumption Growth 2015-2020 (K MT)
- Figure 55. China Large Diameter Steel Pipes Value Growth 2015-2020 (\$ Millions)
- Figure 56. Japan Large Diameter Steel Pipes Consumption Growth 2015-2020 (K MT)
- Figure 57. Japan Large Diameter Steel Pipes Value Growth 2015-2020 (\$ Millions)
- Figure 58. Korea Large Diameter Steel Pipes Consumption Growth 2015-2020 (K MT)
- Figure 59. Korea Large Diameter Steel Pipes Value Growth 2015-2020 (\$ Millions)
- Figure 60. Southeast Asia Large Diameter Steel Pipes Consumption Growth 2015-2020 (K MT)
- Figure 61. Southeast Asia Large Diameter Steel Pipes Value Growth 2015-2020 (\$ Millions)
- Figure 62. India Large Diameter Steel Pipes Consumption Growth 2015-2020 (K MT)
- Figure 63. India Large Diameter Steel Pipes Value Growth 2015-2020 (\$ Millions)
- Figure 64. Australia Large Diameter Steel Pipes Consumption Growth 2015-2020 (K MT)
- Figure 65. Australia Large Diameter Steel Pipes Value Growth 2015-2020 (\$ Millions)
- Figure 66. Europe Large Diameter Steel Pipes Consumption Market Share by Countries in 2019
- Figure 67. Europe Large Diameter Steel Pipes Value Market Share by Countries in 2019
- Figure 68. Europe Large Diameter Steel Pipes Consumption Market Share by Type in 2019
- Figure 69. Europe Large Diameter Steel Pipes Consumption Market Share by Application in 2019
- Figure 70. Germany Large Diameter Steel Pipes Consumption Growth 2015-2020 (K MT)
- Figure 71. Germany Large Diameter Steel Pipes Value Growth 2015-2020 (\$ Millions)
- Figure 72. France Large Diameter Steel Pipes Consumption Growth 2015-2020 (K MT)
- Figure 73. France Large Diameter Steel Pipes Value Growth 2015-2020 (\$ Millions)
- Figure 74. UK Large Diameter Steel Pipes Consumption Growth 2015-2020 (K MT)
- Figure 75. UK Large Diameter Steel Pipes Value Growth 2015-2020 (\$ Millions)
- Figure 76. Italy Large Diameter Steel Pipes Consumption Growth 2015-2020 (K MT)
- Figure 77. Italy Large Diameter Steel Pipes Value Growth 2015-2020 (\$ Millions)
- Figure 78. Russia Large Diameter Steel Pipes Consumption Growth 2015-2020 (K MT)
- Figure 79. Russia Large Diameter Steel Pipes Value Growth 2015-2020 (\$ Millions)
- Figure 80. Middle East & Africa Large Diameter Steel Pipes Consumption Market Share by Countries in 2019



Figure 81. Middle East & Africa Large Diameter Steel Pipes Value Market Share by Countries in 2019

Figure 82. Middle East & Africa Large Diameter Steel Pipes Consumption Market Share by Type in 2019

Figure 83. Middle East & Africa Large Diameter Steel Pipes Consumption Market Share by Application in 2019

Figure 84. Egypt Large Diameter Steel Pipes Consumption Growth 2015-2020 (K MT)

Figure 85. Egypt Large Diameter Steel Pipes Value Growth 2015-2020 (\$ Millions)

Figure 86. South Africa Large Diameter Steel Pipes Consumption Growth 2015-2020 (K MT)

Figure 87. South Africa Large Diameter Steel Pipes Value Growth 2015-2020 (\$ Millions)

Figure 88. Israel Large Diameter Steel Pipes Consumption Growth 2015-2020 (K MT)

Figure 89. Israel Large Diameter Steel Pipes Value Growth 2015-2020 (\$ Millions)

Figure 90. Turkey Large Diameter Steel Pipes Consumption Growth 2015-2020 (K MT)

Figure 91. Turkey Large Diameter Steel Pipes Value Growth 2015-2020 (\$ Millions)

Figure 92. GCC Countries Large Diameter Steel Pipes Consumption Growth 2015-2020 (K MT)

Figure 93. GCC Countries Large Diameter Steel Pipes Value Growth 2015-2020 (\$ Millions)

Figure 94. Global Large Diameter Steel Pipes Consumption Growth Rate Forecast (2021-2025) (K MT)

Figure 95. Global Large Diameter Steel Pipes Value Growth Rate Forecast (2021-2025) (\$ Millions)

Figure 96. Americas Large Diameter Steel Pipes Consumption 2021-2025 (K MT)

Figure 97. Americas Large Diameter Steel Pipes Value 2021-2025 (\$ Millions)

Figure 98. APAC Large Diameter Steel Pipes Consumption 2021-2025 (K MT)

Figure 99. APAC Large Diameter Steel Pipes Value 2021-2025 (\$ Millions)

Figure 100. Europe Large Diameter Steel Pipes Consumption 2021-2025 (K MT)

Figure 101. Europe Large Diameter Steel Pipes Value 2021-2025 (\$ Millions)

Figure 102. Middle East & Africa Large Diameter Steel Pipes Consumption 2021-2025 (K MT)

Figure 103. Middle East & Africa Large Diameter Steel Pipes Value 2021-2025 (\$ Millions)

Figure 104. United States Large Diameter Steel Pipes Consumption 2021-2025 (K MT)

Figure 105. United States Large Diameter Steel Pipes Value 2021-2025 (\$ Millions)

Figure 106. Canada Large Diameter Steel Pipes Consumption 2021-2025 (K MT)

Figure 107. Canada Large Diameter Steel Pipes Value 2021-2025 (\$ Millions)

Figure 108. Mexico Large Diameter Steel Pipes Consumption 2021-2025 (K MT)



- Figure 109. Mexico Large Diameter Steel Pipes Value 2021-2025 (\$ Millions)
- Figure 110. Brazil Large Diameter Steel Pipes Consumption 2021-2025 (K MT)
- Figure 111. Brazil Large Diameter Steel Pipes Value 2021-2025 (\$ Millions)
- Figure 112. China Large Diameter Steel Pipes Consumption 2021-2025 (K MT)
- Figure 113. China Large Diameter Steel Pipes Value 2021-2025 (\$ Millions)
- Figure 114. Japan Large Diameter Steel Pipes Consumption 2021-2025 (K MT)
- Figure 115. Japan Large Diameter Steel Pipes Value 2021-2025 (\$ Millions)
- Figure 116. Korea Large Diameter Steel Pipes Consumption 2021-2025 (K MT)
- Figure 117. Korea Large Diameter Steel Pipes Value 2021-2025 (\$ Millions)
- Figure 118. Southeast Asia Large Diameter Steel Pipes Consumption 2021-2025 (K MT)
- Figure 119. Southeast Asia Large Diameter Steel Pipes Value 2021-2025 (\$ Millions)
- Figure 120. India Large Diameter Steel Pipes Consumption 2021-2025 (K MT)
- Figure 121. India Large Diameter Steel Pipes Value 2021-2025 (\$ Millions)
- Figure 122. Australia Large Diameter Steel Pipes Consumption 2021-2025 (K MT)
- Figure 123. Australia Large Diameter Steel Pipes Value 2021-2025 (\$ Millions)
- Figure 124. Germany Large Diameter Steel Pipes Consumption 2021-2025 (K MT)
- Figure 125. Germany Large Diameter Steel Pipes Value 2021-2025 (\$ Millions)
- Figure 126. France Large Diameter Steel Pipes Consumption 2021-2025 (K MT)
- Figure 127. France Large Diameter Steel Pipes Value 2021-2025 (\$ Millions)
- Figure 128. UK Large Diameter Steel Pipes Consumption 2021-2025 (K MT)
- Figure 129. UK Large Diameter Steel Pipes Value 2021-2025 (\$ Millions)
- Figure 130. Italy Large Diameter Steel Pipes Consumption 2021-2025 (K MT)
- Figure 131. Italy Large Diameter Steel Pipes Value 2021-2025 (\$ Millions)
- Figure 132. Russia Large Diameter Steel Pipes Consumption 2021-2025 (K MT)
- Figure 133. Russia Large Diameter Steel Pipes Value 2021-2025 (\$ Millions)
- Figure 134. Spain Large Diameter Steel Pipes Consumption 2021-2025 (K MT)
- Figure 135. Spain Large Diameter Steel Pipes Value 2021-2025 (\$ Millions)
- Figure 136. Egypt Large Diameter Steel Pipes Consumption 2021-2025 (K MT)
- Figure 137. Egypt Large Diameter Steel Pipes Value 2021-2025 (\$ Millions)
- Figure 138. South Africa Large Diameter Steel Pipes Consumption 2021-2025 (K MT)
- Figure 139. South Africa Large Diameter Steel Pipes Value 2021-2025 (\$ Millions)
- Figure 140. Israel Large Diameter Steel Pipes Consumption 2021-2025 (K MT)
- Figure 141. Israel Large Diameter Steel Pipes Value 2021-2025 (\$ Millions)
- Figure 142. Turkey Large Diameter Steel Pipes Consumption 2021-2025 (K MT)
- Figure 143. Turkey Large Diameter Steel Pipes Value 2021-2025 (\$ Millions)
- Figure 144. GCC Countries Large Diameter Steel Pipes Consumption 2021-2025 (K MT)
- Figure 145. GCC Countries Large Diameter Steel Pipes Value 2021-2025 (\$ Millions)



- Figure 146. Jindal Saw Large Diameter Steel Pipes Market Share (2018-2020)
- Figure 147. Severstal Large Diameter Steel Pipes Market Share (2018-2020)
- Figure 148. Nippon Steel Large Diameter Steel Pipes Market Share (2018-2020)
- Figure 149. JFE Steel Corporation Large Diameter Steel Pipes Market Share (2018-2020)
- Figure 150. ChelPipe Group Large Diameter Steel Pipes Market Share (2018-2020)
- Figure 151. Europipe Large Diameter Steel Pipes Market Share (2018-2020)
- Figure 152. EEW Group Large Diameter Steel Pipes Market Share (2018-2020)
- Figure 153. OMK Large Diameter Steel Pipes Market Share (2018-2020)
- Figure 154. Borusan Mannesmann Large Diameter Steel Pipes Market Share (2018-2020)
- Figure 155. TMK Large Diameter Steel Pipes Market Share (2018-2020)
- Figure 156. Kingland & Pipeline Technologies Large Diameter Steel Pipes Market Share (2018-2020)
- Figure 157. Youfa Steel Pipe Group Large Diameter Steel Pipes Market Share (2018-2020)
- Figure 158. EVRAZ Large Diameter Steel Pipes Market Share (2018-2020)
- Figure 159. American Cast Iron Pipe Company Large Diameter Steel Pipes Market Share (2018-2020)
- Figure 160. JSW Steel Ltd Large Diameter Steel Pipes Market Share (2018-2020)
- Figure 161. Arabian Pipes Company Large Diameter Steel Pipes Market Share (2018-2020)
- Figure 162. Arcelormittal Large Diameter Steel Pipes Market Share (2018-2020)



I would like to order

Product name: Global Large Diameter Steel Pipes Market Growth 2020-2025

Product link: https://marketpublishers.com/r/G9818B5F6C1DEN.html

Price: US\$ 3,660.00 (Single User License / Electronic Delivery)

If you want to order Corporate License or Hard Copy, please, contact our Customer

Service:

info@marketpublishers.com

Payment

First name:

To pay by Credit Card (Visa, MasterCard, American Express, PayPal), please, click button on product page https://marketpublishers.com/r/G9818B5F6C1DEN.html

To pay by Wire Transfer, please, fill in your contact details in the form below:

Last name:	
Email:	
Company:	
Address:	
City:	
Zip code:	
Country:	
Tel:	
Fax:	
Your message:	
	**All fields are required
	Custumer signature

Please, note that by ordering from marketpublishers.com you are agreeing to our Terms & Conditions at https://marketpublishers.com/docs/terms.html

To place an order via fax simply print this form, fill in the information below and fax the completed form to +44 20 7900 3970