

# Global Kitesurfing Traction Belt Market Growth 2023-2029

https://marketpublishers.com/r/G765B32C17ECEN.html

Date: October 2023

Pages: 117

Price: US\$ 3,660.00 (Single User License)

ID: G765B32C17ECEN

#### **Abstracts**

The report requires updating with new data and is sent in 48 hours after order is placed.

According to our LPI (LP Information) latest study, the global Kitesurfing Traction Belt market size was valued at US\$ million in 2022. With growing demand in downstream market, the Kitesurfing Traction Belt is forecast to a readjusted size of US\$ million by 2029 with a CAGR of % during review period.

The research report highlights the growth potential of the global Kitesurfing Traction Belt market. Kitesurfing Traction Belt are expected to show stable growth in the future market. However, product differentiation, reducing costs, and supply chain optimization remain crucial for the widespread adoption of Kitesurfing Traction Belt. Market players need to invest in research and development, forge strategic partnerships, and align their offerings with evolving consumer preferences to capitalize on the immense opportunities presented by the Kitesurfing Traction Belt market.

#### Key Features:

The report on Kitesurfing Traction Belt market reflects various aspects and provide valuable insights into the industry.

Market Size and Growth: The research report provide an overview of the current size and growth of the Kitesurfing Traction Belt market. It may include historical data, market segmentation by Type (e.g., Waist Harness, Seat Harness), and regional breakdowns.

Market Drivers and Challenges: The report can identify and analyse the factors driving the growth of the Kitesurfing Traction Belt market, such as government regulations,



environmental concerns, technological advancements, and changing consumer preferences. It can also highlight the challenges faced by the industry, including infrastructure limitations, range anxiety, and high upfront costs.

Competitive Landscape: The research report provides analysis of the competitive landscape within the Kitesurfing Traction Belt market. It includes profiles of key players, their market share, strategies, and product offerings. The report can also highlight emerging players and their potential impact on the market.

Technological Developments: The research report can delve into the latest technological developments in the Kitesurfing Traction Belt industry. This include advancements in Kitesurfing Traction Belt technology, Kitesurfing Traction Belt new entrants, Kitesurfing Traction Belt new investment, and other innovations that are shaping the future of Kitesurfing Traction Belt.

Downstream Procumbent Preference: The report can shed light on customer procumbent behaviour and adoption trends in the Kitesurfing Traction Belt market. It includes factors influencing customer 'purchasing decisions, preferences for Kitesurfing Traction Belt product.

Government Policies and Incentives: The research report analyse the impact of government policies and incentives on the Kitesurfing Traction Belt market. This may include an assessment of regulatory frameworks, subsidies, tax incentives, and other measures aimed at promoting Kitesurfing Traction Belt market. The report also evaluates the effectiveness of these policies in driving market growth.

Environmental Impact and Sustainability: The research report assess the environmental impact and sustainability aspects of the Kitesurfing Traction Belt market.

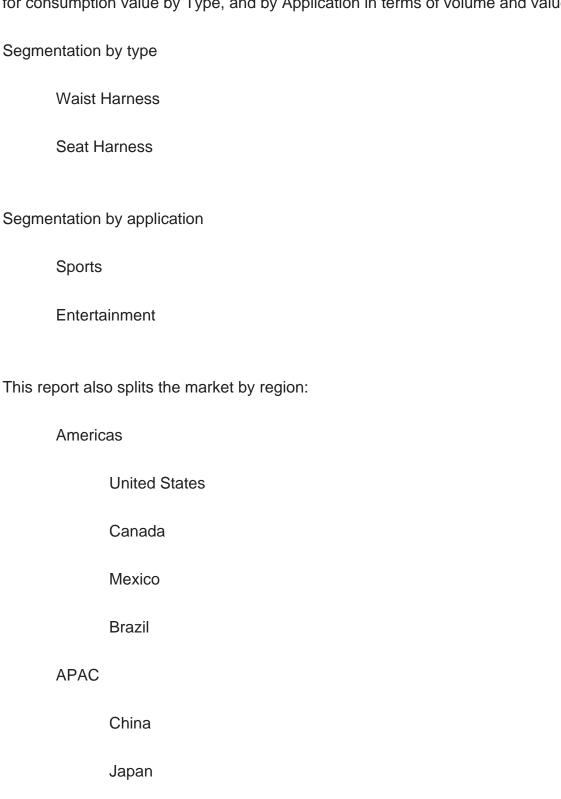
Market Forecasts and Future Outlook: Based on the analysis conducted, the research report provide market forecasts and outlook for the Kitesurfing Traction Belt industry. This includes projections of market size, growth rates, regional trends, and predictions on technological advancements and policy developments.

Recommendations and Opportunities: The report conclude with recommendations for industry stakeholders, policymakers, and investors. It highlights potential opportunities for market players to capitalize on emerging trends, overcome challenges, and contribute to the growth and development of the Kitesurfing Traction Belt market.




#### Market Segmentation:

Kitesurfing Traction Belt market is split by Type and by Application. For the period 2018-2029, the growth among segments provides accurate calculations and forecasts for consumption value by Type, and by Application in terms of volume and value.



Korea



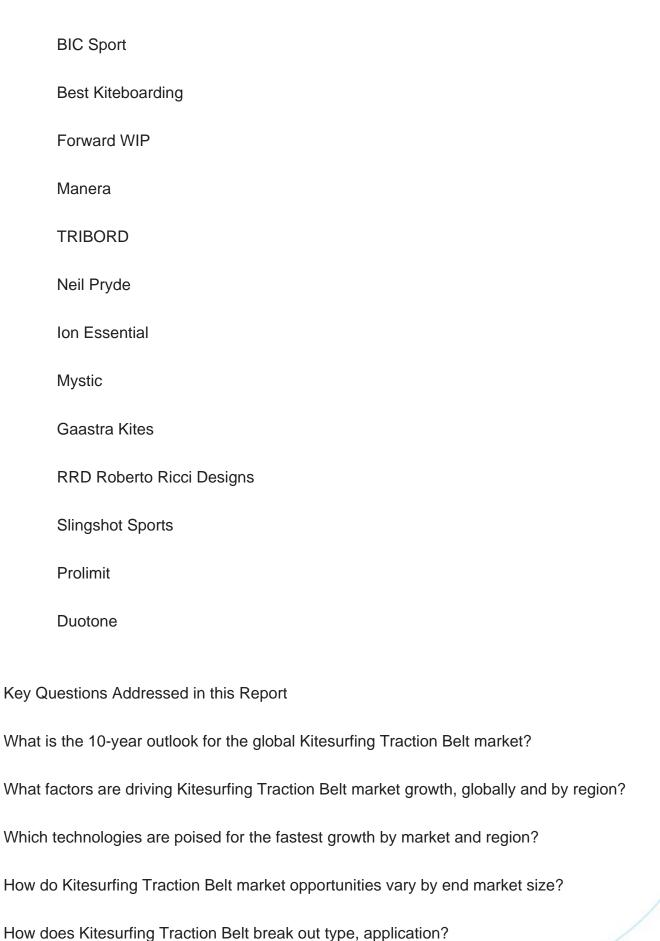


The below companies that are profiled have been selected based on inputs gathered from primary experts and analyzing the company's coverage, product portfolio, its market penetration.

**GAASTRA SAILS** 

SESTAR LIMITED







#### **Contents**

#### 1 SCOPE OF THE REPORT

- 1.1 Market Introduction
- 1.2 Years Considered
- 1.3 Research Objectives
- 1.4 Market Research Methodology
- 1.5 Research Process and Data Source
- 1.6 Economic Indicators
- 1.7 Currency Considered
- 1.8 Market Estimation Caveats

#### 2 EXECUTIVE SUMMARY

- 2.1 World Market Overview
- 2.1.1 Global Kitesurfing Traction Belt Annual Sales 2018-2029
- 2.1.2 World Current & Future Analysis for Kitesurfing Traction Belt by Geographic Region, 2018, 2022 & 2029
- 2.1.3 World Current & Future Analysis for Kitesurfing Traction Belt by Country/Region, 2018, 2022 & 2029
- 2.2 Kitesurfing Traction Belt Segment by Type
  - 2.2.1 Waist Harness
  - 2.2.2 Seat Harness
- 2.3 Kitesurfing Traction Belt Sales by Type
  - 2.3.1 Global Kitesurfing Traction Belt Sales Market Share by Type (2018-2023)
  - 2.3.2 Global Kitesurfing Traction Belt Revenue and Market Share by Type (2018-2023)
  - 2.3.3 Global Kitesurfing Traction Belt Sale Price by Type (2018-2023)
- 2.4 Kitesurfing Traction Belt Segment by Application
  - 2.4.1 Sports
  - 2.4.2 Entertainment
- 2.5 Kitesurfing Traction Belt Sales by Application
  - 2.5.1 Global Kitesurfing Traction Belt Sale Market Share by Application (2018-2023)
- 2.5.2 Global Kitesurfing Traction Belt Revenue and Market Share by Application (2018-2023)
  - 2.5.3 Global Kitesurfing Traction Belt Sale Price by Application (2018-2023)

#### 3 GLOBAL KITESURFING TRACTION BELT BY COMPANY



- 3.1 Global Kitesurfing Traction Belt Breakdown Data by Company
  - 3.1.1 Global Kitesurfing Traction Belt Annual Sales by Company (2018-2023)
  - 3.1.2 Global Kitesurfing Traction Belt Sales Market Share by Company (2018-2023)
- 3.2 Global Kitesurfing Traction Belt Annual Revenue by Company (2018-2023)
  - 3.2.1 Global Kitesurfing Traction Belt Revenue by Company (2018-2023)
- 3.2.2 Global Kitesurfing Traction Belt Revenue Market Share by Company (2018-2023)
- 3.3 Global Kitesurfing Traction Belt Sale Price by Company
- 3.4 Key Manufacturers Kitesurfing Traction Belt Producing Area Distribution, Sales Area, Product Type
  - 3.4.1 Key Manufacturers Kitesurfing Traction Belt Product Location Distribution
  - 3.4.2 Players Kitesurfing Traction Belt Products Offered
- 3.5 Market Concentration Rate Analysis
  - 3.5.1 Competition Landscape Analysis
  - 3.5.2 Concentration Ratio (CR3, CR5 and CR10) & (2018-2023)
- 3.6 New Products and Potential Entrants
- 3.7 Mergers & Acquisitions, Expansion

# 4 WORLD HISTORIC REVIEW FOR KITESURFING TRACTION BELT BY GEOGRAPHIC REGION

- 4.1 World Historic Kitesurfing Traction Belt Market Size by Geographic Region (2018-2023)
  - 4.1.1 Global Kitesurfing Traction Belt Annual Sales by Geographic Region (2018-2023)
- 4.1.2 Global Kitesurfing Traction Belt Annual Revenue by Geographic Region (2018-2023)
- 4.2 World Historic Kitesurfing Traction Belt Market Size by Country/Region (2018-2023)
- 4.2.1 Global Kitesurfing Traction Belt Annual Sales by Country/Region (2018-2023)
- 4.2.2 Global Kitesurfing Traction Belt Annual Revenue by Country/Region (2018-2023)
- 4.3 Americas Kitesurfing Traction Belt Sales Growth
- 4.4 APAC Kitesurfing Traction Belt Sales Growth
- 4.5 Europe Kitesurfing Traction Belt Sales Growth
- 4.6 Middle East & Africa Kitesurfing Traction Belt Sales Growth

#### **5 AMERICAS**

- 5.1 Americas Kitesurfing Traction Belt Sales by Country
- 5.1.1 Americas Kitesurfing Traction Belt Sales by Country (2018-2023)
- 5.1.2 Americas Kitesurfing Traction Belt Revenue by Country (2018-2023)



- 5.2 Americas Kitesurfing Traction Belt Sales by Type
- 5.3 Americas Kitesurfing Traction Belt Sales by Application
- 5.4 United States
- 5.5 Canada
- 5.6 Mexico
- 5.7 Brazil

#### 6 APAC

- 6.1 APAC Kitesurfing Traction Belt Sales by Region
  - 6.1.1 APAC Kitesurfing Traction Belt Sales by Region (2018-2023)
- 6.1.2 APAC Kitesurfing Traction Belt Revenue by Region (2018-2023)
- 6.2 APAC Kitesurfing Traction Belt Sales by Type
- 6.3 APAC Kitesurfing Traction Belt Sales by Application
- 6.4 China
- 6.5 Japan
- 6.6 South Korea
- 6.7 Southeast Asia
- 6.8 India
- 6.9 Australia
- 6.10 China Taiwan

#### **7 EUROPE**

- 7.1 Europe Kitesurfing Traction Belt by Country
- 7.1.1 Europe Kitesurfing Traction Belt Sales by Country (2018-2023)
- 7.1.2 Europe Kitesurfing Traction Belt Revenue by Country (2018-2023)
- 7.2 Europe Kitesurfing Traction Belt Sales by Type
- 7.3 Europe Kitesurfing Traction Belt Sales by Application
- 7.4 Germany
- 7.5 France
- 7.6 UK
- 7.7 Italy
- 7.8 Russia

#### **8 MIDDLE EAST & AFRICA**

- 8.1 Middle East & Africa Kitesurfing Traction Belt by Country
  - 8.1.1 Middle East & Africa Kitesurfing Traction Belt Sales by Country (2018-2023)



- 8.1.2 Middle East & Africa Kitesurfing Traction Belt Revenue by Country (2018-2023)
- 8.2 Middle East & Africa Kitesurfing Traction Belt Sales by Type
- 8.3 Middle East & Africa Kitesurfing Traction Belt Sales by Application
- 8.4 Egypt
- 8.5 South Africa
- 8.6 Israel
- 8.7 Turkey
- 8.8 GCC Countries

#### 9 MARKET DRIVERS, CHALLENGES AND TRENDS

- 9.1 Market Drivers & Growth Opportunities
- 9.2 Market Challenges & Risks
- 9.3 Industry Trends

#### 10 MANUFACTURING COST STRUCTURE ANALYSIS

- 10.1 Raw Material and Suppliers
- 10.2 Manufacturing Cost Structure Analysis of Kitesurfing Traction Belt
- 10.3 Manufacturing Process Analysis of Kitesurfing Traction Belt
- 10.4 Industry Chain Structure of Kitesurfing Traction Belt

#### 11 MARKETING, DISTRIBUTORS AND CUSTOMER

- 11.1 Sales Channel
  - 11.1.1 Direct Channels
  - 11.1.2 Indirect Channels
- 11.2 Kitesurfing Traction Belt Distributors
- 11.3 Kitesurfing Traction Belt Customer

## 12 WORLD FORECAST REVIEW FOR KITESURFING TRACTION BELT BY GEOGRAPHIC REGION

- 12.1 Global Kitesurfing Traction Belt Market Size Forecast by Region
  - 12.1.1 Global Kitesurfing Traction Belt Forecast by Region (2024-2029)
- 12.1.2 Global Kitesurfing Traction Belt Annual Revenue Forecast by Region (2024-2029)
- 12.2 Americas Forecast by Country
- 12.3 APAC Forecast by Region



- 12.4 Europe Forecast by Country
- 12.5 Middle East & Africa Forecast by Country
- 12.6 Global Kitesurfing Traction Belt Forecast by Type
- 12.7 Global Kitesurfing Traction Belt Forecast by Application

#### 13 KEY PLAYERS ANALYSIS

- 13.1 GAASTRA SAILS
  - 13.1.1 GAASTRA SAILS Company Information
  - 13.1.2 GAASTRA SAILS Kitesurfing Traction Belt Product Portfolios and Specifications
- 13.1.3 GAASTRA SAILS Kitesurfing Traction Belt Sales, Revenue, Price and Gross Margin (2018-2023)
  - 13.1.4 GAASTRA SAILS Main Business Overview
  - 13.1.5 GAASTRA SAILS Latest Developments
- 13.2 SESTAR LIMITED
- 13.2.1 SESTAR LIMITED Company Information
- 13.2.2 SESTAR LIMITED Kitesurfing Traction Belt Product Portfolios and Specifications
- 13.2.3 SESTAR LIMITED Kitesurfing Traction Belt Sales, Revenue, Price and Gross Margin (2018-2023)
  - 13.2.4 SESTAR LIMITED Main Business Overview
  - 13.2.5 SESTAR LIMITED Latest Developments
- 13.3 BIC Sport
  - 13.3.1 BIC Sport Company Information
  - 13.3.2 BIC Sport Kitesurfing Traction Belt Product Portfolios and Specifications
- 13.3.3 BIC Sport Kitesurfing Traction Belt Sales, Revenue, Price and Gross Margin (2018-2023)
  - 13.3.4 BIC Sport Main Business Overview
  - 13.3.5 BIC Sport Latest Developments
- 13.4 Best Kiteboarding
  - 13.4.1 Best Kiteboarding Company Information
  - 13.4.2 Best Kiteboarding Kitesurfing Traction Belt Product Portfolios and Specifications
- 13.4.3 Best Kiteboarding Kitesurfing Traction Belt Sales, Revenue, Price and Gross Margin (2018-2023)
  - 13.4.4 Best Kiteboarding Main Business Overview
  - 13.4.5 Best Kiteboarding Latest Developments
- 13.5 Forward WIP
- 13.5.1 Forward WIP Company Information
- 13.5.2 Forward WIP Kitesurfing Traction Belt Product Portfolios and Specifications



- 13.5.3 Forward WIP Kitesurfing Traction Belt Sales, Revenue, Price and Gross Margin (2018-2023)
  - 13.5.4 Forward WIP Main Business Overview
  - 13.5.5 Forward WIP Latest Developments
- 13.6 Manera
  - 13.6.1 Manera Company Information
  - 13.6.2 Manera Kitesurfing Traction Belt Product Portfolios and Specifications
- 13.6.3 Manera Kitesurfing Traction Belt Sales, Revenue, Price and Gross Margin (2018-2023)
  - 13.6.4 Manera Main Business Overview
  - 13.6.5 Manera Latest Developments
- 13.7 TRIBORD
  - 13.7.1 TRIBORD Company Information
  - 13.7.2 TRIBORD Kitesurfing Traction Belt Product Portfolios and Specifications
- 13.7.3 TRIBORD Kitesurfing Traction Belt Sales, Revenue, Price and Gross Margin (2018-2023)
  - 13.7.4 TRIBORD Main Business Overview
  - 13.7.5 TRIBORD Latest Developments
- 13.8 Neil Pryde
  - 13.8.1 Neil Pryde Company Information
  - 13.8.2 Neil Pryde Kitesurfing Traction Belt Product Portfolios and Specifications
- 13.8.3 Neil Pryde Kitesurfing Traction Belt Sales, Revenue, Price and Gross Margin (2018-2023)
  - 13.8.4 Neil Pryde Main Business Overview
  - 13.8.5 Neil Pryde Latest Developments
- 13.9 Ion Essential
  - 13.9.1 Ion Essential Company Information
  - 13.9.2 Ion Essential Kitesurfing Traction Belt Product Portfolios and Specifications
- 13.9.3 Ion Essential Kitesurfing Traction Belt Sales, Revenue, Price and Gross Margin (2018-2023)
  - 13.9.4 Ion Essential Main Business Overview
  - 13.9.5 Ion Essential Latest Developments
- 13.10 Mystic
  - 13.10.1 Mystic Company Information
  - 13.10.2 Mystic Kitesurfing Traction Belt Product Portfolios and Specifications
- 13.10.3 Mystic Kitesurfing Traction Belt Sales, Revenue, Price and Gross Margin (2018-2023)
  - 13.10.4 Mystic Main Business Overview
  - 13.10.5 Mystic Latest Developments



- 13.11 Gaastra Kites
  - 13.11.1 Gaastra Kites Company Information
  - 13.11.2 Gaastra Kites Kitesurfing Traction Belt Product Portfolios and Specifications
- 13.11.3 Gaastra Kites Kitesurfing Traction Belt Sales, Revenue, Price and Gross Margin (2018-2023)
  - 13.11.4 Gaastra Kites Main Business Overview
  - 13.11.5 Gaastra Kites Latest Developments
- 13.12 RRD Roberto Ricci Designs
- 13.12.1 RRD Roberto Ricci Designs Company Information
- 13.12.2 RRD Roberto Ricci Designs Kitesurfing Traction Belt Product Portfolios and Specifications
- 13.12.3 RRD Roberto Ricci Designs Kitesurfing Traction Belt Sales, Revenue, Price and Gross Margin (2018-2023)
  - 13.12.4 RRD Roberto Ricci Designs Main Business Overview
  - 13.12.5 RRD Roberto Ricci Designs Latest Developments
- 13.13 Slingshot Sports
  - 13.13.1 Slingshot Sports Company Information
  - 13.13.2 Slingshot Sports Kitesurfing Traction Belt Product Portfolios and Specifications
- 13.13.3 Slingshot Sports Kitesurfing Traction Belt Sales, Revenue, Price and Gross Margin (2018-2023)
  - 13.13.4 Slingshot Sports Main Business Overview
  - 13.13.5 Slingshot Sports Latest Developments
- 13.14 Prolimit
  - 13.14.1 Prolimit Company Information
  - 13.14.2 Prolimit Kitesurfing Traction Belt Product Portfolios and Specifications
- 13.14.3 Prolimit Kitesurfing Traction Belt Sales, Revenue, Price and Gross Margin (2018-2023)
  - 13.14.4 Prolimit Main Business Overview
  - 13.14.5 Prolimit Latest Developments
- 13.15 Duotone
  - 13.15.1 Duotone Company Information
  - 13.15.2 Duotone Kitesurfing Traction Belt Product Portfolios and Specifications
- 13.15.3 Duotone Kitesurfing Traction Belt Sales, Revenue, Price and Gross Margin (2018-2023)
  - 13.15.4 Duotone Main Business Overview
  - 13.15.5 Duotone Latest Developments

#### 14 RESEARCH FINDINGS AND CONCLUSION







#### **List Of Tables**

#### LIST OF TABLES

- Table 1. Kitesurfing Traction Belt Annual Sales CAGR by Geographic Region (2018, 2022 & 2029) & (\$ millions)
- Table 2. Kitesurfing Traction Belt Annual Sales CAGR by Country/Region (2018, 2022 & 2029) & (\$ millions)
- Table 3. Major Players of Waist Harness
- Table 4. Major Players of Seat Harness
- Table 5. Global Kitesurfing Traction Belt Sales by Type (2018-2023) & (K Units)
- Table 6. Global Kitesurfing Traction Belt Sales Market Share by Type (2018-2023)
- Table 7. Global Kitesurfing Traction Belt Revenue by Type (2018-2023) & (\$ million)
- Table 8. Global Kitesurfing Traction Belt Revenue Market Share by Type (2018-2023)
- Table 9. Global Kitesurfing Traction Belt Sale Price by Type (2018-2023) & (US\$/Unit)
- Table 10. Global Kitesurfing Traction Belt Sales by Application (2018-2023) & (K Units)
- Table 11. Global Kitesurfing Traction Belt Sales Market Share by Application (2018-2023)
- Table 12. Global Kitesurfing Traction Belt Revenue by Application (2018-2023)
- Table 13. Global Kitesurfing Traction Belt Revenue Market Share by Application (2018-2023)
- Table 14. Global Kitesurfing Traction Belt Sale Price by Application (2018-2023) & (US\$/Unit)
- Table 15. Global Kitesurfing Traction Belt Sales by Company (2018-2023) & (K Units)
- Table 16. Global Kitesurfing Traction Belt Sales Market Share by Company (2018-2023)
- Table 17. Global Kitesurfing Traction Belt Revenue by Company (2018-2023) (\$ Millions)
- Table 18. Global Kitesurfing Traction Belt Revenue Market Share by Company (2018-2023)
- Table 19. Global Kitesurfing Traction Belt Sale Price by Company (2018-2023) & (US\$/Unit)
- Table 20. Key Manufacturers Kitesurfing Traction Belt Producing Area Distribution and Sales Area
- Table 21. Players Kitesurfing Traction Belt Products Offered
- Table 22. Kitesurfing Traction Belt Concentration Ratio (CR3, CR5 and CR10) & (2018-2023)
- Table 23. New Products and Potential Entrants
- Table 24. Mergers & Acquisitions, Expansion
- Table 25. Global Kitesurfing Traction Belt Sales by Geographic Region (2018-2023) &



(K Units)

- Table 26. Global Kitesurfing Traction Belt Sales Market Share Geographic Region (2018-2023)
- Table 27. Global Kitesurfing Traction Belt Revenue by Geographic Region (2018-2023) & (\$ millions)
- Table 28. Global Kitesurfing Traction Belt Revenue Market Share by Geographic Region (2018-2023)
- Table 29. Global Kitesurfing Traction Belt Sales by Country/Region (2018-2023) & (K Units)
- Table 30. Global Kitesurfing Traction Belt Sales Market Share by Country/Region (2018-2023)
- Table 31. Global Kitesurfing Traction Belt Revenue by Country/Region (2018-2023) & (\$ millions)
- Table 32. Global Kitesurfing Traction Belt Revenue Market Share by Country/Region (2018-2023)
- Table 33. Americas Kitesurfing Traction Belt Sales by Country (2018-2023) & (K Units)
- Table 34. Americas Kitesurfing Traction Belt Sales Market Share by Country (2018-2023)
- Table 35. Americas Kitesurfing Traction Belt Revenue by Country (2018-2023) & (\$ Millions)
- Table 36. Americas Kitesurfing Traction Belt Revenue Market Share by Country (2018-2023)
- Table 37. Americas Kitesurfing Traction Belt Sales by Type (2018-2023) & (K Units)
- Table 38. Americas Kitesurfing Traction Belt Sales by Application (2018-2023) & (K Units)
- Table 39. APAC Kitesurfing Traction Belt Sales by Region (2018-2023) & (K Units)
- Table 40. APAC Kitesurfing Traction Belt Sales Market Share by Region (2018-2023)
- Table 41. APAC Kitesurfing Traction Belt Revenue by Region (2018-2023) & (\$ Millions)
- Table 42. APAC Kitesurfing Traction Belt Revenue Market Share by Region (2018-2023)
- Table 43. APAC Kitesurfing Traction Belt Sales by Type (2018-2023) & (K Units)
- Table 44. APAC Kitesurfing Traction Belt Sales by Application (2018-2023) & (K Units)
- Table 45. Europe Kitesurfing Traction Belt Sales by Country (2018-2023) & (K Units)
- Table 46. Europe Kitesurfing Traction Belt Sales Market Share by Country (2018-2023)
- Table 47. Europe Kitesurfing Traction Belt Revenue by Country (2018-2023) & (\$ Millions)
- Table 48. Europe Kitesurfing Traction Belt Revenue Market Share by Country (2018-2023)
- Table 49. Europe Kitesurfing Traction Belt Sales by Type (2018-2023) & (K Units)



- Table 50. Europe Kitesurfing Traction Belt Sales by Application (2018-2023) & (K Units)
- Table 51. Middle East & Africa Kitesurfing Traction Belt Sales by Country (2018-2023) & (K Units)
- Table 52. Middle East & Africa Kitesurfing Traction Belt Sales Market Share by Country (2018-2023)
- Table 53. Middle East & Africa Kitesurfing Traction Belt Revenue by Country (2018-2023) & (\$ Millions)
- Table 54. Middle East & Africa Kitesurfing Traction Belt Revenue Market Share by Country (2018-2023)
- Table 55. Middle East & Africa Kitesurfing Traction Belt Sales by Type (2018-2023) & (K Units)
- Table 56. Middle East & Africa Kitesurfing Traction Belt Sales by Application (2018-2023) & (K Units)
- Table 57. Key Market Drivers & Growth Opportunities of Kitesurfing Traction Belt
- Table 58. Key Market Challenges & Risks of Kitesurfing Traction Belt
- Table 59. Key Industry Trends of Kitesurfing Traction Belt
- Table 60. Kitesurfing Traction Belt Raw Material
- Table 61. Key Suppliers of Raw Materials
- Table 62. Kitesurfing Traction Belt Distributors List
- Table 63. Kitesurfing Traction Belt Customer List
- Table 64. Global Kitesurfing Traction Belt Sales Forecast by Region (2024-2029) & (K Units)
- Table 65. Global Kitesurfing Traction Belt Revenue Forecast by Region (2024-2029) & (\$ millions)
- Table 66. Americas Kitesurfing Traction Belt Sales Forecast by Country (2024-2029) & (K Units)
- Table 67. Americas Kitesurfing Traction Belt Revenue Forecast by Country (2024-2029) & (\$ millions)
- Table 68. APAC Kitesurfing Traction Belt Sales Forecast by Region (2024-2029) & (K Units)
- Table 69. APAC Kitesurfing Traction Belt Revenue Forecast by Region (2024-2029) & (\$ millions)
- Table 70. Europe Kitesurfing Traction Belt Sales Forecast by Country (2024-2029) & (K Units)
- Table 71. Europe Kitesurfing Traction Belt Revenue Forecast by Country (2024-2029) & (\$ millions)
- Table 72. Middle East & Africa Kitesurfing Traction Belt Sales Forecast by Country (2024-2029) & (K Units)
- Table 73. Middle East & Africa Kitesurfing Traction Belt Revenue Forecast by Country



(2024-2029) & (\$ millions)

Table 74. Global Kitesurfing Traction Belt Sales Forecast by Type (2024-2029) & (K Units)

Table 75. Global Kitesurfing Traction Belt Revenue Forecast by Type (2024-2029) & (\$ Millions)

Table 76. Global Kitesurfing Traction Belt Sales Forecast by Application (2024-2029) & (K Units)

Table 77. Global Kitesurfing Traction Belt Revenue Forecast by Application (2024-2029) & (\$ Millions)

Table 78. GAASTRA SAILS Basic Information, Kitesurfing Traction Belt Manufacturing Base, Sales Area and Its Competitors

Table 79. GAASTRA SAILS Kitesurfing Traction Belt Product Portfolios and Specifications

Table 80. GAASTRA SAILS Kitesurfing Traction Belt Sales (K Units), Revenue (\$ Million), Price (US\$/Unit) and Gross Margin (2018-2023)

Table 81. GAASTRA SAILS Main Business

Table 82. GAASTRA SAILS Latest Developments

Table 83. SESTAR LIMITED Basic Information, Kitesurfing Traction Belt Manufacturing Base, Sales Area and Its Competitors

Table 84. SESTAR LIMITED Kitesurfing Traction Belt Product Portfolios and Specifications

Table 85. SESTAR LIMITED Kitesurfing Traction Belt Sales (K Units), Revenue (\$ Million), Price (US\$/Unit) and Gross Margin (2018-2023)

Table 86. SESTAR LIMITED Main Business

Table 87. SESTAR LIMITED Latest Developments

Table 88. BIC Sport Basic Information, Kitesurfing Traction Belt Manufacturing Base, Sales Area and Its Competitors

Table 89. BIC Sport Kitesurfing Traction Belt Product Portfolios and Specifications

Table 90. BIC Sport Kitesurfing Traction Belt Sales (K Units), Revenue (\$ Million), Price (US\$/Unit) and Gross Margin (2018-2023)

Table 91. BIC Sport Main Business

Table 92. BIC Sport Latest Developments

Table 93. Best Kiteboarding Basic Information, Kitesurfing Traction Belt Manufacturing Base, Sales Area and Its Competitors

Table 94. Best Kiteboarding Kitesurfing Traction Belt Product Portfolios and Specifications

Table 95. Best Kiteboarding Kitesurfing Traction Belt Sales (K Units), Revenue (\$ Million), Price (US\$/Unit) and Gross Margin (2018-2023)

Table 96. Best Kiteboarding Main Business



Table 97. Best Kiteboarding Latest Developments

Table 98. Forward WIP Basic Information, Kitesurfing Traction Belt Manufacturing Base, Sales Area and Its Competitors

Table 99. Forward WIP Kitesurfing Traction Belt Product Portfolios and Specifications

Table 100. Forward WIP Kitesurfing Traction Belt Sales (K Units), Revenue (\$ Million),

Price (US\$/Unit) and Gross Margin (2018-2023)

Table 101. Forward WIP Main Business

Table 102. Forward WIP Latest Developments

Table 103. Manera Basic Information, Kitesurfing Traction Belt Manufacturing Base,

Sales Area and Its Competitors

Table 104. Manera Kitesurfing Traction Belt Product Portfolios and Specifications

Table 105. Manera Kitesurfing Traction Belt Sales (K Units), Revenue (\$ Million), Price

(US\$/Unit) and Gross Margin (2018-2023)

Table 106. Manera Main Business

Table 107. Manera Latest Developments

Table 108. TRIBORD Basic Information, Kitesurfing Traction Belt Manufacturing Base,

Sales Area and Its Competitors

Table 109. TRIBORD Kitesurfing Traction Belt Product Portfolios and Specifications

Table 110. TRIBORD Kitesurfing Traction Belt Sales (K Units), Revenue (\$ Million),

Price (US\$/Unit) and Gross Margin (2018-2023)

Table 111. TRIBORD Main Business

Table 112. TRIBORD Latest Developments

Table 113. Neil Pryde Basic Information, Kitesurfing Traction Belt Manufacturing Base,

Sales Area and Its Competitors

Table 114. Neil Pryde Kitesurfing Traction Belt Product Portfolios and Specifications

Table 115. Neil Pryde Kitesurfing Traction Belt Sales (K Units), Revenue (\$ Million),

Price (US\$/Unit) and Gross Margin (2018-2023)

Table 116. Neil Pryde Main Business

Table 117. Neil Pryde Latest Developments

Table 118. Ion Essential Basic Information, Kitesurfing Traction Belt Manufacturing

Base, Sales Area and Its Competitors

Table 119. Ion Essential Kitesurfing Traction Belt Product Portfolios and Specifications

Table 120. Ion Essential Kitesurfing Traction Belt Sales (K Units), Revenue (\$ Million),

Price (US\$/Unit) and Gross Margin (2018-2023)

Table 121. Ion Essential Main Business

Table 122. Ion Essential Latest Developments

Table 123. Mystic Basic Information, Kitesurfing Traction Belt Manufacturing Base,

Sales Area and Its Competitors

Table 124. Mystic Kitesurfing Traction Belt Product Portfolios and Specifications



Table 125. Mystic Kitesurfing Traction Belt Sales (K Units), Revenue (\$ Million), Price (US\$/Unit) and Gross Margin (2018-2023)

Table 126. Mystic Main Business

Table 127. Mystic Latest Developments

Table 128. Gaastra Kites Basic Information, Kitesurfing Traction Belt Manufacturing

Base, Sales Area and Its Competitors

Table 129. Gaastra Kites Kitesurfing Traction Belt Product Portfolios and Specifications

Table 130. Gaastra Kites Kitesurfing Traction Belt Sales (K Units), Revenue (\$ Million),

Price (US\$/Unit) and Gross Margin (2018-2023)

Table 131. Gaastra Kites Main Business

Table 132. Gaastra Kites Latest Developments

Table 133. RRD Roberto Ricci Designs Basic Information, Kitesurfing Traction Belt Manufacturing Base, Sales Area and Its Competitors

Table 134. RRD Roberto Ricci Designs Kitesurfing Traction Belt Product Portfolios and Specifications

Table 135. RRD Roberto Ricci Designs Kitesurfing Traction Belt Sales (K Units),

Revenue (\$ Million), Price (US\$/Unit) and Gross Margin (2018-2023)

Table 136. RRD Roberto Ricci Designs Main Business

Table 137. RRD Roberto Ricci Designs Latest Developments

Table 138. Slingshot Sports Basic Information, Kitesurfing Traction Belt Manufacturing

Base, Sales Area and Its Competitors

Table 139. Slingshot Sports Kitesurfing Traction Belt Product Portfolios and Specifications

Table 140. Slingshot Sports Kitesurfing Traction Belt Sales (K Units), Revenue (\$

Million), Price (US\$/Unit) and Gross Margin (2018-2023)

Table 141. Slingshot Sports Main Business

Table 142. Slingshot Sports Latest Developments

Table 143. Prolimit Basic Information, Kitesurfing Traction Belt Manufacturing Base,

Sales Area and Its Competitors

Table 144. Prolimit Kitesurfing Traction Belt Product Portfolios and Specifications

Table 145. Prolimit Kitesurfing Traction Belt Sales (K Units), Revenue (\$ Million), Price

(US\$/Unit) and Gross Margin (2018-2023)

Table 146. Prolimit Main Business

Table 147. Prolimit Latest Developments

Table 148. Duotone Basic Information, Kitesurfing Traction Belt Manufacturing Base,

Sales Area and Its Competitors

Table 149. Duotone Kitesurfing Traction Belt Product Portfolios and Specifications

Table 150. Duotone Kitesurfing Traction Belt Sales (K Units), Revenue (\$ Million), Price

(US\$/Unit) and Gross Margin (2018-2023)



Table 151. Duotone Main Business

Table 152. Duotone Latest Developments



### **List Of Figures**

#### LIST OF FIGURES

- Figure 1. Picture of Kitesurfing Traction Belt
- Figure 2. Kitesurfing Traction Belt Report Years Considered
- Figure 3. Research Objectives
- Figure 4. Research Methodology
- Figure 5. Research Process and Data Source
- Figure 6. Global Kitesurfing Traction Belt Sales Growth Rate 2018-2029 (K Units)
- Figure 7. Global Kitesurfing Traction Belt Revenue Growth Rate 2018-2029 (\$ Millions)
- Figure 8. Kitesurfing Traction Belt Sales by Region (2018, 2022 & 2029) & (\$ Millions)
- Figure 9. Product Picture of Waist Harness
- Figure 10. Product Picture of Seat Harness
- Figure 11. Global Kitesurfing Traction Belt Sales Market Share by Type in 2022
- Figure 12. Global Kitesurfing Traction Belt Revenue Market Share by Type (2018-2023)
- Figure 13. Kitesurfing Traction Belt Consumed in Sports
- Figure 14. Global Kitesurfing Traction Belt Market: Sports (2018-2023) & (K Units)
- Figure 15. Kitesurfing Traction Belt Consumed in Entertainment
- Figure 16. Global Kitesurfing Traction Belt Market: Entertainment (2018-2023) & (K Units)
- Figure 17. Global Kitesurfing Traction Belt Sales Market Share by Application (2022)
- Figure 18. Global Kitesurfing Traction Belt Revenue Market Share by Application in 2022
- Figure 19. Kitesurfing Traction Belt Sales Market by Company in 2022 (K Units)
- Figure 20. Global Kitesurfing Traction Belt Sales Market Share by Company in 2022
- Figure 21. Kitesurfing Traction Belt Revenue Market by Company in 2022 (\$ Million)
- Figure 22. Global Kitesurfing Traction Belt Revenue Market Share by Company in 2022
- Figure 23. Global Kitesurfing Traction Belt Sales Market Share by Geographic Region (2018-2023)
- Figure 24. Global Kitesurfing Traction Belt Revenue Market Share by Geographic Region in 2022
- Figure 25. Americas Kitesurfing Traction Belt Sales 2018-2023 (K Units)
- Figure 26. Americas Kitesurfing Traction Belt Revenue 2018-2023 (\$ Millions)
- Figure 27. APAC Kitesurfing Traction Belt Sales 2018-2023 (K Units)
- Figure 28. APAC Kitesurfing Traction Belt Revenue 2018-2023 (\$ Millions)
- Figure 29. Europe Kitesurfing Traction Belt Sales 2018-2023 (K Units)
- Figure 30. Europe Kitesurfing Traction Belt Revenue 2018-2023 (\$ Millions)
- Figure 31. Middle East & Africa Kitesurfing Traction Belt Sales 2018-2023 (K Units)



- Figure 32. Middle East & Africa Kitesurfing Traction Belt Revenue 2018-2023 (\$ Millions)
- Figure 33. Americas Kitesurfing Traction Belt Sales Market Share by Country in 2022
- Figure 34. Americas Kitesurfing Traction Belt Revenue Market Share by Country in 2022
- Figure 35. Americas Kitesurfing Traction Belt Sales Market Share by Type (2018-2023)
- Figure 36. Americas Kitesurfing Traction Belt Sales Market Share by Application (2018-2023)
- Figure 37. United States Kitesurfing Traction Belt Revenue Growth 2018-2023 (\$ Millions)
- Figure 38. Canada Kitesurfing Traction Belt Revenue Growth 2018-2023 (\$ Millions)
- Figure 39. Mexico Kitesurfing Traction Belt Revenue Growth 2018-2023 (\$ Millions)
- Figure 40. Brazil Kitesurfing Traction Belt Revenue Growth 2018-2023 (\$ Millions)
- Figure 41. APAC Kitesurfing Traction Belt Sales Market Share by Region in 2022
- Figure 42. APAC Kitesurfing Traction Belt Revenue Market Share by Regions in 2022
- Figure 43. APAC Kitesurfing Traction Belt Sales Market Share by Type (2018-2023)
- Figure 44. APAC Kitesurfing Traction Belt Sales Market Share by Application (2018-2023)
- Figure 45. China Kitesurfing Traction Belt Revenue Growth 2018-2023 (\$ Millions)
- Figure 46. Japan Kitesurfing Traction Belt Revenue Growth 2018-2023 (\$ Millions)
- Figure 47. South Korea Kitesurfing Traction Belt Revenue Growth 2018-2023 (\$ Millions)
- Figure 48. Southeast Asia Kitesurfing Traction Belt Revenue Growth 2018-2023 (\$ Millions)
- Figure 49. India Kitesurfing Traction Belt Revenue Growth 2018-2023 (\$ Millions)
- Figure 50. Australia Kitesurfing Traction Belt Revenue Growth 2018-2023 (\$ Millions)
- Figure 51. China Taiwan Kitesurfing Traction Belt Revenue Growth 2018-2023 (\$ Millions)
- Figure 52. Europe Kitesurfing Traction Belt Sales Market Share by Country in 2022
- Figure 53. Europe Kitesurfing Traction Belt Revenue Market Share by Country in 2022
- Figure 54. Europe Kitesurfing Traction Belt Sales Market Share by Type (2018-2023)
- Figure 55. Europe Kitesurfing Traction Belt Sales Market Share by Application (2018-2023)
- Figure 56. Germany Kitesurfing Traction Belt Revenue Growth 2018-2023 (\$ Millions)
- Figure 57. France Kitesurfing Traction Belt Revenue Growth 2018-2023 (\$ Millions)
- Figure 58. UK Kitesurfing Traction Belt Revenue Growth 2018-2023 (\$ Millions)
- Figure 59. Italy Kitesurfing Traction Belt Revenue Growth 2018-2023 (\$ Millions)
- Figure 60. Russia Kitesurfing Traction Belt Revenue Growth 2018-2023 (\$ Millions)
- Figure 61. Middle East & Africa Kitesurfing Traction Belt Sales Market Share by Country



in 2022

Figure 62. Middle East & Africa Kitesurfing Traction Belt Revenue Market Share by Country in 2022

Figure 63. Middle East & Africa Kitesurfing Traction Belt Sales Market Share by Type (2018-2023)

Figure 64. Middle East & Africa Kitesurfing Traction Belt Sales Market Share by Application (2018-2023)

Figure 65. Egypt Kitesurfing Traction Belt Revenue Growth 2018-2023 (\$ Millions)

Figure 66. South Africa Kitesurfing Traction Belt Revenue Growth 2018-2023 (\$ Millions)

Figure 67. Israel Kitesurfing Traction Belt Revenue Growth 2018-2023 (\$ Millions)

Figure 68. Turkey Kitesurfing Traction Belt Revenue Growth 2018-2023 (\$ Millions)

Figure 69. GCC Country Kitesurfing Traction Belt Revenue Growth 2018-2023 (\$ Millions)

Figure 70. Manufacturing Cost Structure Analysis of Kitesurfing Traction Belt in 2022

Figure 71. Manufacturing Process Analysis of Kitesurfing Traction Belt

Figure 72. Industry Chain Structure of Kitesurfing Traction Belt

Figure 73. Channels of Distribution

Figure 74. Global Kitesurfing Traction Belt Sales Market Forecast by Region (2024-2029)

Figure 75. Global Kitesurfing Traction Belt Revenue Market Share Forecast by Region (2024-2029)

Figure 76. Global Kitesurfing Traction Belt Sales Market Share Forecast by Type (2024-2029)

Figure 77. Global Kitesurfing Traction Belt Revenue Market Share Forecast by Type (2024-2029)

Figure 78. Global Kitesurfing Traction Belt Sales Market Share Forecast by Application (2024-2029)

Figure 79. Global Kitesurfing Traction Belt Revenue Market Share Forecast by Application (2024-2029)



#### I would like to order

Product name: Global Kitesurfing Traction Belt Market Growth 2023-2029

Product link: <a href="https://marketpublishers.com/r/G765B32C17ECEN.html">https://marketpublishers.com/r/G765B32C17ECEN.html</a>

Price: US\$ 3,660.00 (Single User License / Electronic Delivery)

If you want to order Corporate License or Hard Copy, please, contact our Customer

Service:

info@marketpublishers.com

### **Payment**

To pay by Credit Card (Visa, MasterCard, American Express, PayPal), please, click button on product page <a href="https://marketpublishers.com/r/G765B32C17ECEN.html">https://marketpublishers.com/r/G765B32C17ECEN.html</a>

To pay by Wire Transfer, please, fill in your contact details in the form below:

First name:	
Last name:	
Email:	
Company:	
Address:	
City:	
Zip code:	
Country:	
Tel:	
Fax:	
Your message:	
	**All fields are required
	Custumer signature

Please, note that by ordering from marketpublishers.com you are agreeing to our Terms & Conditions at <a href="https://marketpublishers.com/docs/terms.html">https://marketpublishers.com/docs/terms.html</a>

To place an order via fax simply print this form, fill in the information below and fax the completed form to +44 20 7900 3970