

# Global Kitchen Islands Market Growth 2024-2030

https://marketpublishers.com/r/G114A67CF63EN.html

Date: March 2024

Pages: 138

Price: US\$ 3,660.00 (Single User License)

ID: G114A67CF63EN

## **Abstracts**

The report requires updating with new data and is sent in 48 hours after order is placed.

According to our LPI (LP Information) latest study, the global Kitchen Islands market size was valued at US\$ million in 2023. With growing demand in downstream market, the Kitchen Islands is forecast to a readjusted size of US\$ million by 2030 with a CAGR of % during review period.

The research report highlights the growth potential of the global Kitchen Islands market. Kitchen Islands are expected to show stable growth in the future market. However, product differentiation, reducing costs, and supply chain optimization remain crucial for the widespread adoption of Kitchen Islands. Market players need to invest in research and development, forge strategic partnerships, and align their offerings with evolving consumer preferences to capitalize on the immense opportunities presented by the Kitchen Islands market.

Kitchen Islands are functional and necessary addition to many kitchen space, but the idea is to choose a kitchen island style that fits the overall design of a space.

## **Key Features:**

The report on Kitchen Islands market reflects various aspects and provide valuable insights into the industry.

Market Size and Growth: The research report provide an overview of the current size and growth of the Kitchen Islands market. It may include historical data, market segmentation by Type (e.g., Mobile Island, Fixed Island), and regional breakdowns.

Market Drivers and Challenges: The report can identify and analyse the factors driving



the growth of the Kitchen Islands market, such as government regulations, environmental concerns, technological advancements, and changing consumer preferences. It can also highlight the challenges faced by the industry, including infrastructure limitations, range anxiety, and high upfront costs.

Competitive Landscape: The research report provides analysis of the competitive landscape within the Kitchen Islands market. It includes profiles of key players, their market share, strategies, and product offerings. The report can also highlight emerging players and their potential impact on the market.

Technological Developments: The research report can delve into the latest technological developments in the Kitchen Islands industry. This include advancements in Kitchen Islands technology, Kitchen Islands new entrants, Kitchen Islands new investment, and other innovations that are shaping the future of Kitchen Islands.

Downstream Procumbent Preference: The report can shed light on customer procumbent behaviour and adoption trends in the Kitchen Islands market. It includes factors influencing customer 'purchasing decisions, preferences for Kitchen Islands product.

Government Policies and Incentives: The research report analyse the impact of government policies and incentives on the Kitchen Islands market. This may include an assessment of regulatory frameworks, subsidies, tax incentives, and other measures aimed at promoting Kitchen Islands market. The report also evaluates the effectiveness of these policies in driving market growth.

Environmental Impact and Sustainability: The research report assess the environmental impact and sustainability aspects of the Kitchen Islands market.

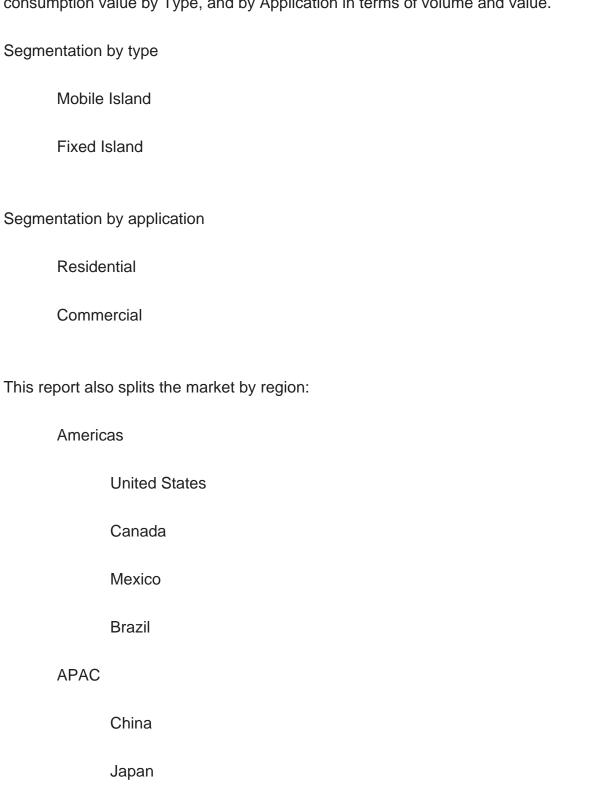
Market Forecasts and Future Outlook: Based on the analysis conducted, the research report provide market forecasts and outlook for the Kitchen Islands industry. This includes projections of market size, growth rates, regional trends, and predictions on technological advancements and policy developments.

Recommendations and Opportunities: The report conclude with recommendations for industry stakeholders, policymakers, and investors. It highlights potential opportunities for market players to capitalize on emerging trends, overcome challenges, and contribute to the growth and development of the Kitchen Islands market.



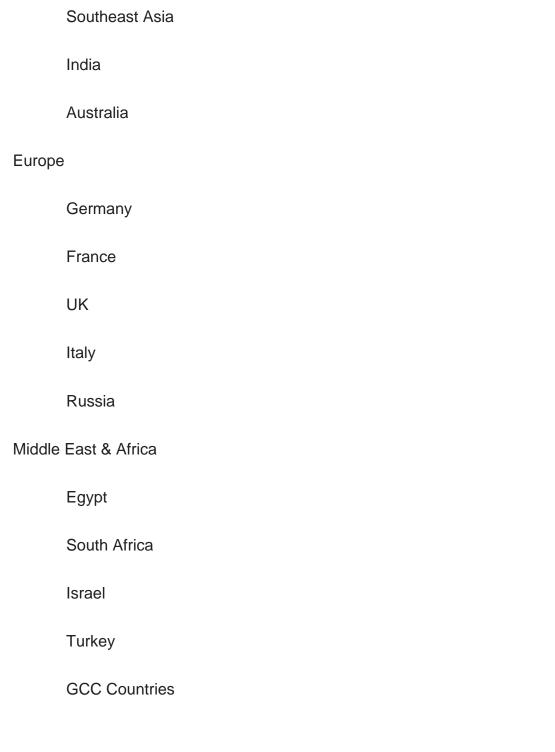
## Market Segmentation:

Kitchen Islands market is split by Type and by Application. For the period 2019-2030, the growth among segments provides accurate calculations and forecasts for consumption value by Type, and by Application in terms of volume and value.



Korea





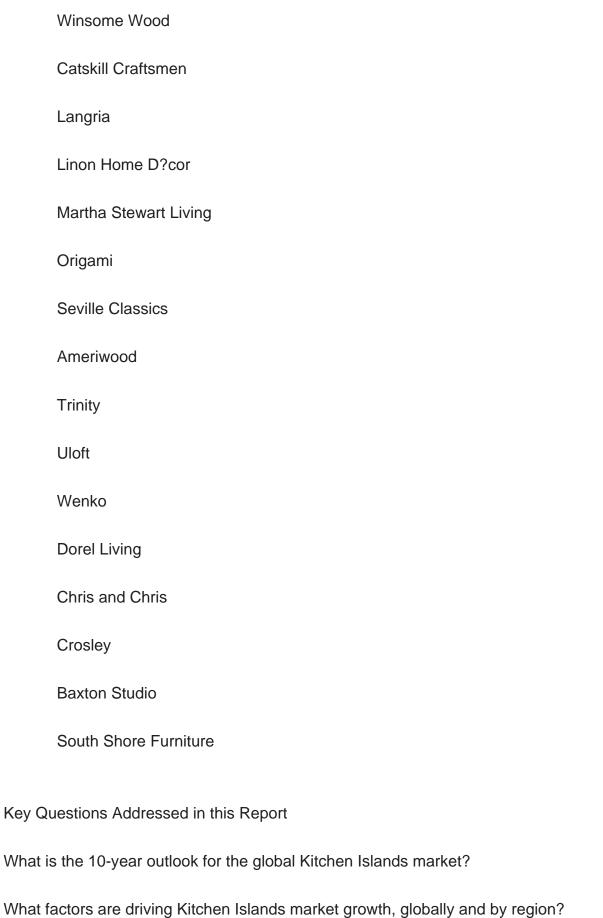
The below companies that are profiled have been selected based on inputs gathered from primary experts and analyzing the company's coverage, product portfolio, its market penetration.

Home Styles

Acme Furniture



Global Kitchen Islands Market Growth 2024-2030





Which technologies are poised for the fastest growth by market and region?

How do Kitchen Islands market opportunities vary by end market size?

How does Kitchen Islands break out type, application?



## **Contents**

#### 1 SCOPE OF THE REPORT

- 1.1 Market Introduction
- 1.2 Years Considered
- 1.3 Research Objectives
- 1.4 Market Research Methodology
- 1.5 Research Process and Data Source
- 1.6 Economic Indicators
- 1.7 Currency Considered
- 1.8 Market Estimation Caveats

### **2 EXECUTIVE SUMMARY**

- 2.1 World Market Overview
  - 2.1.1 Global Kitchen Islands Annual Sales 2019-2030
- 2.1.2 World Current & Future Analysis for Kitchen Islands by Geographic Region, 2019, 2023 & 2030
- 2.1.3 World Current & Future Analysis for Kitchen Islands by Country/Region, 2019, 2023 & 2030
- 2.2 Kitchen Islands Segment by Type
  - 2.2.1 Mobile Island
  - 2.2.2 Fixed Island
- 2.3 Kitchen Islands Sales by Type
  - 2.3.1 Global Kitchen Islands Sales Market Share by Type (2019-2024)
  - 2.3.2 Global Kitchen Islands Revenue and Market Share by Type (2019-2024)
  - 2.3.3 Global Kitchen Islands Sale Price by Type (2019-2024)
- 2.4 Kitchen Islands Segment by Application
  - 2.4.1 Residential
  - 2.4.2 Commercial
- 2.5 Kitchen Islands Sales by Application
  - 2.5.1 Global Kitchen Islands Sale Market Share by Application (2019-2024)
  - 2.5.2 Global Kitchen Islands Revenue and Market Share by Application (2019-2024)
  - 2.5.3 Global Kitchen Islands Sale Price by Application (2019-2024)

## **3 GLOBAL KITCHEN ISLANDS BY COMPANY**

3.1 Global Kitchen Islands Breakdown Data by Company



- 3.1.1 Global Kitchen Islands Annual Sales by Company (2019-2024)
- 3.1.2 Global Kitchen Islands Sales Market Share by Company (2019-2024)
- 3.2 Global Kitchen Islands Annual Revenue by Company (2019-2024)
  - 3.2.1 Global Kitchen Islands Revenue by Company (2019-2024)
  - 3.2.2 Global Kitchen Islands Revenue Market Share by Company (2019-2024)
- 3.3 Global Kitchen Islands Sale Price by Company
- 3.4 Key Manufacturers Kitchen Islands Producing Area Distribution, Sales Area, Product Type
- 3.4.1 Key Manufacturers Kitchen Islands Product Location Distribution
- 3.4.2 Players Kitchen Islands Products Offered
- 3.5 Market Concentration Rate Analysis
  - 3.5.1 Competition Landscape Analysis
  - 3.5.2 Concentration Ratio (CR3, CR5 and CR10) & (2019-2024)
- 3.6 New Products and Potential Entrants
- 3.7 Mergers & Acquisitions, Expansion

#### 4 WORLD HISTORIC REVIEW FOR KITCHEN ISLANDS BY GEOGRAPHIC REGION

- 4.1 World Historic Kitchen Islands Market Size by Geographic Region (2019-2024)
- 4.1.1 Global Kitchen Islands Annual Sales by Geographic Region (2019-2024)
- 4.1.2 Global Kitchen Islands Annual Revenue by Geographic Region (2019-2024)
- 4.2 World Historic Kitchen Islands Market Size by Country/Region (2019-2024)
  - 4.2.1 Global Kitchen Islands Annual Sales by Country/Region (2019-2024)
- 4.2.2 Global Kitchen Islands Annual Revenue by Country/Region (2019-2024)
- 4.3 Americas Kitchen Islands Sales Growth
- 4.4 APAC Kitchen Islands Sales Growth
- 4.5 Europe Kitchen Islands Sales Growth
- 4.6 Middle East & Africa Kitchen Islands Sales Growth

#### **5 AMERICAS**

- 5.1 Americas Kitchen Islands Sales by Country
  - 5.1.1 Americas Kitchen Islands Sales by Country (2019-2024)
  - 5.1.2 Americas Kitchen Islands Revenue by Country (2019-2024)
- 5.2 Americas Kitchen Islands Sales by Type
- 5.3 Americas Kitchen Islands Sales by Application
- 5.4 United States
- 5.5 Canada
- 5.6 Mexico



## 5.7 Brazil

### 6 APAC

- 6.1 APAC Kitchen Islands Sales by Region
  - 6.1.1 APAC Kitchen Islands Sales by Region (2019-2024)
  - 6.1.2 APAC Kitchen Islands Revenue by Region (2019-2024)
- 6.2 APAC Kitchen Islands Sales by Type
- 6.3 APAC Kitchen Islands Sales by Application
- 6.4 China
- 6.5 Japan
- 6.6 South Korea
- 6.7 Southeast Asia
- 6.8 India
- 6.9 Australia
- 6.10 China Taiwan

#### **7 EUROPE**

- 7.1 Europe Kitchen Islands by Country
  - 7.1.1 Europe Kitchen Islands Sales by Country (2019-2024)
  - 7.1.2 Europe Kitchen Islands Revenue by Country (2019-2024)
- 7.2 Europe Kitchen Islands Sales by Type
- 7.3 Europe Kitchen Islands Sales by Application
- 7.4 Germany
- 7.5 France
- 7.6 UK
- 7.7 Italy
- 7.8 Russia

## **8 MIDDLE EAST & AFRICA**

- 8.1 Middle East & Africa Kitchen Islands by Country
  - 8.1.1 Middle East & Africa Kitchen Islands Sales by Country (2019-2024)
  - 8.1.2 Middle East & Africa Kitchen Islands Revenue by Country (2019-2024)
- 8.2 Middle East & Africa Kitchen Islands Sales by Type
- 8.3 Middle East & Africa Kitchen Islands Sales by Application
- 8.4 Egypt
- 8.5 South Africa



- 8.6 Israel
- 8.7 Turkey
- 8.8 GCC Countries

## 9 MARKET DRIVERS, CHALLENGES AND TRENDS

- 9.1 Market Drivers & Growth Opportunities
- 9.2 Market Challenges & Risks
- 9.3 Industry Trends

## 10 MANUFACTURING COST STRUCTURE ANALYSIS

- 10.1 Raw Material and Suppliers
- 10.2 Manufacturing Cost Structure Analysis of Kitchen Islands
- 10.3 Manufacturing Process Analysis of Kitchen Islands
- 10.4 Industry Chain Structure of Kitchen Islands

## 11 MARKETING, DISTRIBUTORS AND CUSTOMER

- 11.1 Sales Channel
  - 11.1.1 Direct Channels
  - 11.1.2 Indirect Channels
- 11.2 Kitchen Islands Distributors
- 11.3 Kitchen Islands Customer

# 12 WORLD FORECAST REVIEW FOR KITCHEN ISLANDS BY GEOGRAPHIC REGION

- 12.1 Global Kitchen Islands Market Size Forecast by Region
  - 12.1.1 Global Kitchen Islands Forecast by Region (2025-2030)
  - 12.1.2 Global Kitchen Islands Annual Revenue Forecast by Region (2025-2030)
- 12.2 Americas Forecast by Country
- 12.3 APAC Forecast by Region
- 12.4 Europe Forecast by Country
- 12.5 Middle East & Africa Forecast by Country
- 12.6 Global Kitchen Islands Forecast by Type
- 12.7 Global Kitchen Islands Forecast by Application

## 13 KEY PLAYERS ANALYSIS



- 13.1 Home Styles
  - 13.1.1 Home Styles Company Information
  - 13.1.2 Home Styles Kitchen Islands Product Portfolios and Specifications
- 13.1.3 Home Styles Kitchen Islands Sales, Revenue, Price and Gross Margin (2019-2024)
  - 13.1.4 Home Styles Main Business Overview
  - 13.1.5 Home Styles Latest Developments
- 13.2 Acme Furniture
  - 13.2.1 Acme Furniture Company Information
- 13.2.2 Acme Furniture Kitchen Islands Product Portfolios and Specifications
- 13.2.3 Acme Furniture Kitchen Islands Sales, Revenue, Price and Gross Margin (2019-2024)
  - 13.2.4 Acme Furniture Main Business Overview
  - 13.2.5 Acme Furniture Latest Developments
- 13.3 Winsome Wood
  - 13.3.1 Winsome Wood Company Information
  - 13.3.2 Winsome Wood Kitchen Islands Product Portfolios and Specifications
- 13.3.3 Winsome Wood Kitchen Islands Sales, Revenue, Price and Gross Margin (2019-2024)
  - 13.3.4 Winsome Wood Main Business Overview
  - 13.3.5 Winsome Wood Latest Developments
- 13.4 Catskill Craftsmen
  - 13.4.1 Catskill Craftsmen Company Information
  - 13.4.2 Catskill Craftsmen Kitchen Islands Product Portfolios and Specifications
- 13.4.3 Catskill Craftsmen Kitchen Islands Sales, Revenue, Price and Gross Margin (2019-2024)
  - 13.4.4 Catskill Craftsmen Main Business Overview
  - 13.4.5 Catskill Craftsmen Latest Developments
- 13.5 Langria
  - 13.5.1 Langria Company Information
  - 13.5.2 Langria Kitchen Islands Product Portfolios and Specifications
  - 13.5.3 Langria Kitchen Islands Sales, Revenue, Price and Gross Margin (2019-2024)
  - 13.5.4 Langria Main Business Overview
  - 13.5.5 Langria Latest Developments
- 13.6 Linon Home D?cor
  - 13.6.1 Linon Home D?cor Company Information
  - 13.6.2 Linon Home D?cor Kitchen Islands Product Portfolios and Specifications
  - 13.6.3 Linon Home D?cor Kitchen Islands Sales, Revenue, Price and Gross Margin



## (2019-2024)

- 13.6.4 Linon Home D?cor Main Business Overview
- 13.6.5 Linon Home D?cor Latest Developments
- 13.7 Martha Stewart Living
- 13.7.1 Martha Stewart Living Company Information
- 13.7.2 Martha Stewart Living Kitchen Islands Product Portfolios and Specifications
- 13.7.3 Martha Stewart Living Kitchen Islands Sales, Revenue, Price and Gross Margin (2019-2024)
  - 13.7.4 Martha Stewart Living Main Business Overview
  - 13.7.5 Martha Stewart Living Latest Developments
- 13.8 Origami
- 13.8.1 Origami Company Information
- 13.8.2 Origami Kitchen Islands Product Portfolios and Specifications
- 13.8.3 Origami Kitchen Islands Sales, Revenue, Price and Gross Margin (2019-2024)
- 13.8.4 Origami Main Business Overview
- 13.8.5 Origami Latest Developments
- 13.9 Seville Classics
  - 13.9.1 Seville Classics Company Information
  - 13.9.2 Seville Classics Kitchen Islands Product Portfolios and Specifications
- 13.9.3 Seville Classics Kitchen Islands Sales, Revenue, Price and Gross Margin (2019-2024)
  - 13.9.4 Seville Classics Main Business Overview
  - 13.9.5 Seville Classics Latest Developments
- 13.10 Ameriwood
  - 13.10.1 Ameriwood Company Information
  - 13.10.2 Ameriwood Kitchen Islands Product Portfolios and Specifications
- 13.10.3 Ameriwood Kitchen Islands Sales, Revenue, Price and Gross Margin (2019-2024)
  - 13.10.4 Ameriwood Main Business Overview
  - 13.10.5 Ameriwood Latest Developments
- 13.11 Trinity
  - 13.11.1 Trinity Company Information
  - 13.11.2 Trinity Kitchen Islands Product Portfolios and Specifications
  - 13.11.3 Trinity Kitchen Islands Sales, Revenue, Price and Gross Margin (2019-2024)
  - 13.11.4 Trinity Main Business Overview
  - 13.11.5 Trinity Latest Developments
- 13.12 Uloft
- 13.12.1 Uloft Company Information
- 13.12.2 Uloft Kitchen Islands Product Portfolios and Specifications



- 13.12.3 Uloft Kitchen Islands Sales, Revenue, Price and Gross Margin (2019-2024)
- 13.12.4 Uloft Main Business Overview
- 13.12.5 Uloft Latest Developments
- 13.13 Wenko
  - 13.13.1 Wenko Company Information
  - 13.13.2 Wenko Kitchen Islands Product Portfolios and Specifications
  - 13.13.3 Wenko Kitchen Islands Sales, Revenue, Price and Gross Margin (2019-2024)
  - 13.13.4 Wenko Main Business Overview
  - 13.13.5 Wenko Latest Developments
- 13.14 Dorel Living
  - 13.14.1 Dorel Living Company Information
  - 13.14.2 Dorel Living Kitchen Islands Product Portfolios and Specifications
- 13.14.3 Dorel Living Kitchen Islands Sales, Revenue, Price and Gross Margin (2019-2024)
  - 13.14.4 Dorel Living Main Business Overview
  - 13.14.5 Dorel Living Latest Developments
- 13.15 Chris and Chris
  - 13.15.1 Chris and Chris Company Information
  - 13.15.2 Chris and Chris Kitchen Islands Product Portfolios and Specifications
- 13.15.3 Chris and Chris Kitchen Islands Sales, Revenue, Price and Gross Margin (2019-2024)
  - 13.15.4 Chris and Chris Main Business Overview
  - 13.15.5 Chris and Chris Latest Developments
- 13.16 Crosley
  - 13.16.1 Crosley Company Information
  - 13.16.2 Crosley Kitchen Islands Product Portfolios and Specifications
  - 13.16.3 Crosley Kitchen Islands Sales, Revenue, Price and Gross Margin (2019-2024)
  - 13.16.4 Crosley Main Business Overview
  - 13.16.5 Crosley Latest Developments
- 13.17 Baxton Studio
  - 13.17.1 Baxton Studio Company Information
  - 13.17.2 Baxton Studio Kitchen Islands Product Portfolios and Specifications
- 13.17.3 Baxton Studio Kitchen Islands Sales, Revenue, Price and Gross Margin (2019-2024)
  - 13.17.4 Baxton Studio Main Business Overview
  - 13.17.5 Baxton Studio Latest Developments
- 13.18 South Shore Furniture
  - 13.18.1 South Shore Furniture Company Information
  - 13.18.2 South Shore Furniture Kitchen Islands Product Portfolios and Specifications



13.18.3 South Shore Furniture Kitchen Islands Sales, Revenue, Price and Gross Margin (2019-2024)

13.18.4 South Shore Furniture Main Business Overview

13.18.5 South Shore Furniture Latest Developments

## 14 RESEARCH FINDINGS AND CONCLUSION



## **List Of Tables**

### LIST OF TABLES

- Table 1. Kitchen Islands Annual Sales CAGR by Geographic Region (2019, 2023 &
- 2030) & (\$ millions)
- Table 2. Kitchen Islands Annual Sales CAGR by Country/Region (2019, 2023 & 2030) & (\$ millions)
- Table 3. Major Players of Mobile Island
- Table 4. Major Players of Fixed Island
- Table 5. Global Kitchen Islands Sales by Type (2019-2024) & (K Units)
- Table 6. Global Kitchen Islands Sales Market Share by Type (2019-2024)
- Table 7. Global Kitchen Islands Revenue by Type (2019-2024) & (\$ million)
- Table 8. Global Kitchen Islands Revenue Market Share by Type (2019-2024)
- Table 9. Global Kitchen Islands Sale Price by Type (2019-2024) & (USD/Unit)
- Table 10. Global Kitchen Islands Sales by Application (2019-2024) & (K Units)
- Table 11. Global Kitchen Islands Sales Market Share by Application (2019-2024)
- Table 12. Global Kitchen Islands Revenue by Application (2019-2024)
- Table 13. Global Kitchen Islands Revenue Market Share by Application (2019-2024)
- Table 14. Global Kitchen Islands Sale Price by Application (2019-2024) & (USD/Unit)
- Table 15. Global Kitchen Islands Sales by Company (2019-2024) & (K Units)
- Table 16. Global Kitchen Islands Sales Market Share by Company (2019-2024)
- Table 17. Global Kitchen Islands Revenue by Company (2019-2024) (\$ Millions)
- Table 18. Global Kitchen Islands Revenue Market Share by Company (2019-2024)
- Table 19. Global Kitchen Islands Sale Price by Company (2019-2024) & (USD/Unit)
- Table 20. Key Manufacturers Kitchen Islands Producing Area Distribution and Sales Area
- Table 21. Players Kitchen Islands Products Offered
- Table 22. Kitchen Islands Concentration Ratio (CR3, CR5 and CR10) & (2019-2024)
- Table 23. New Products and Potential Entrants
- Table 24. Mergers & Acquisitions, Expansion
- Table 25. Global Kitchen Islands Sales by Geographic Region (2019-2024) & (K Units)
- Table 26. Global Kitchen Islands Sales Market Share Geographic Region (2019-2024)
- Table 27. Global Kitchen Islands Revenue by Geographic Region (2019-2024) & (\$ millions)
- Table 28. Global Kitchen Islands Revenue Market Share by Geographic Region (2019-2024)
- Table 29. Global Kitchen Islands Sales by Country/Region (2019-2024) & (K Units)
- Table 30. Global Kitchen Islands Sales Market Share by Country/Region (2019-2024)



- Table 31. Global Kitchen Islands Revenue by Country/Region (2019-2024) & (\$ millions)
- Table 32. Global Kitchen Islands Revenue Market Share by Country/Region (2019-2024)
- Table 33. Americas Kitchen Islands Sales by Country (2019-2024) & (K Units)
- Table 34. Americas Kitchen Islands Sales Market Share by Country (2019-2024)
- Table 35. Americas Kitchen Islands Revenue by Country (2019-2024) & (\$ Millions)
- Table 36. Americas Kitchen Islands Revenue Market Share by Country (2019-2024)
- Table 37. Americas Kitchen Islands Sales by Type (2019-2024) & (K Units)
- Table 38. Americas Kitchen Islands Sales by Application (2019-2024) & (K Units)
- Table 39. APAC Kitchen Islands Sales by Region (2019-2024) & (K Units)
- Table 40. APAC Kitchen Islands Sales Market Share by Region (2019-2024)
- Table 41. APAC Kitchen Islands Revenue by Region (2019-2024) & (\$ Millions)
- Table 42. APAC Kitchen Islands Revenue Market Share by Region (2019-2024)
- Table 43. APAC Kitchen Islands Sales by Type (2019-2024) & (K Units)
- Table 44. APAC Kitchen Islands Sales by Application (2019-2024) & (K Units)
- Table 45. Europe Kitchen Islands Sales by Country (2019-2024) & (K Units)
- Table 46. Europe Kitchen Islands Sales Market Share by Country (2019-2024)
- Table 47. Europe Kitchen Islands Revenue by Country (2019-2024) & (\$ Millions)
- Table 48. Europe Kitchen Islands Revenue Market Share by Country (2019-2024)
- Table 49. Europe Kitchen Islands Sales by Type (2019-2024) & (K Units)
- Table 50. Europe Kitchen Islands Sales by Application (2019-2024) & (K Units)
- Table 51. Middle East & Africa Kitchen Islands Sales by Country (2019-2024) & (K Units)
- Table 52. Middle East & Africa Kitchen Islands Sales Market Share by Country (2019-2024)
- Table 53. Middle East & Africa Kitchen Islands Revenue by Country (2019-2024) & (\$ Millions)
- Table 54. Middle East & Africa Kitchen Islands Revenue Market Share by Country (2019-2024)
- Table 55. Middle East & Africa Kitchen Islands Sales by Type (2019-2024) & (K Units)
- Table 56. Middle East & Africa Kitchen Islands Sales by Application (2019-2024) & (K Units)
- Table 57. Key Market Drivers & Growth Opportunities of Kitchen Islands
- Table 58. Key Market Challenges & Risks of Kitchen Islands
- Table 59. Key Industry Trends of Kitchen Islands
- Table 60. Kitchen Islands Raw Material
- Table 61. Key Suppliers of Raw Materials
- Table 62. Kitchen Islands Distributors List



- Table 63. Kitchen Islands Customer List
- Table 64. Global Kitchen Islands Sales Forecast by Region (2025-2030) & (K Units)
- Table 65. Global Kitchen Islands Revenue Forecast by Region (2025-2030) & (\$ millions)
- Table 66. Americas Kitchen Islands Sales Forecast by Country (2025-2030) & (K Units)
- Table 67. Americas Kitchen Islands Revenue Forecast by Country (2025-2030) & (\$ millions)
- Table 68. APAC Kitchen Islands Sales Forecast by Region (2025-2030) & (K Units)
- Table 69. APAC Kitchen Islands Revenue Forecast by Region (2025-2030) & (\$ millions)
- Table 70. Europe Kitchen Islands Sales Forecast by Country (2025-2030) & (K Units)
- Table 71. Europe Kitchen Islands Revenue Forecast by Country (2025-2030) & (\$ millions)
- Table 72. Middle East & Africa Kitchen Islands Sales Forecast by Country (2025-2030) & (K Units)
- Table 73. Middle East & Africa Kitchen Islands Revenue Forecast by Country (2025-2030) & (\$ millions)
- Table 74. Global Kitchen Islands Sales Forecast by Type (2025-2030) & (K Units)
- Table 75. Global Kitchen Islands Revenue Forecast by Type (2025-2030) & (\$ Millions)
- Table 76. Global Kitchen Islands Sales Forecast by Application (2025-2030) & (K Units)
- Table 77. Global Kitchen Islands Revenue Forecast by Application (2025-2030) & (\$ Millions)
- Table 78. Home Styles Basic Information, Kitchen Islands Manufacturing Base, Sales Area and Its Competitors
- Table 79. Home Styles Kitchen Islands Product Portfolios and Specifications
- Table 80. Home Styles Kitchen Islands Sales (K Units), Revenue (\$ Million), Price (USD/Unit) and Gross Margin (2019-2024)
- Table 81. Home Styles Main Business
- Table 82. Home Styles Latest Developments
- Table 83. Acme Furniture Basic Information, Kitchen Islands Manufacturing Base, Sales Area and Its Competitors
- Table 84. Acme Furniture Kitchen Islands Product Portfolios and Specifications
- Table 85. Acme Furniture Kitchen Islands Sales (K Units), Revenue (\$ Million), Price (USD/Unit) and Gross Margin (2019-2024)
- Table 86. Acme Furniture Main Business
- Table 87. Acme Furniture Latest Developments
- Table 88. Winsome Wood Basic Information, Kitchen Islands Manufacturing Base, Sales Area and Its Competitors
- Table 89. Winsome Wood Kitchen Islands Product Portfolios and Specifications



Table 90. Winsome Wood Kitchen Islands Sales (K Units), Revenue (\$ Million), Price (USD/Unit) and Gross Margin (2019-2024)

Table 91. Winsome Wood Main Business

Table 92. Winsome Wood Latest Developments

Table 93. Catskill Craftsmen Basic Information, Kitchen Islands Manufacturing Base,

Sales Area and Its Competitors

Table 94. Catskill Craftsmen Kitchen Islands Product Portfolios and Specifications

Table 95. Catskill Craftsmen Kitchen Islands Sales (K Units), Revenue (\$ Million), Price (USD/Unit) and Gross Margin (2019-2024)

Table 96. Catskill Craftsmen Main Business

Table 97. Catskill Craftsmen Latest Developments

Table 98. Langria Basic Information, Kitchen Islands Manufacturing Base, Sales Area and Its Competitors

Table 99. Langria Kitchen Islands Product Portfolios and Specifications

Table 100. Langria Kitchen Islands Sales (K Units), Revenue (\$ Million), Price (USD/Unit) and Gross Margin (2019-2024)

Table 101. Langria Main Business

Table 102. Langria Latest Developments

Table 103. Linon Home D?cor Basic Information, Kitchen Islands Manufacturing Base,

Sales Area and Its Competitors

Table 104. Linon Home D?cor Kitchen Islands Product Portfolios and Specifications

Table 105. Linon Home D?cor Kitchen Islands Sales (K Units), Revenue (\$ Million),

Price (USD/Unit) and Gross Margin (2019-2024)

Table 106. Linon Home D?cor Main Business

Table 107. Linon Home D?cor Latest Developments

Table 108. Martha Stewart Living Basic Information, Kitchen Islands Manufacturing

Base, Sales Area and Its Competitors

Table 109. Martha Stewart Living Kitchen Islands Product Portfolios and Specifications

Table 110. Martha Stewart Living Kitchen Islands Sales (K Units), Revenue (\$ Million),

Price (USD/Unit) and Gross Margin (2019-2024)

Table 111. Martha Stewart Living Main Business

Table 112. Martha Stewart Living Latest Developments

Table 113. Origami Basic Information, Kitchen Islands Manufacturing Base, Sales Area and Its Competitors

Table 114. Origami Kitchen Islands Product Portfolios and Specifications

Table 115. Origami Kitchen Islands Sales (K Units), Revenue (\$ Million), Price

(USD/Unit) and Gross Margin (2019-2024)

Table 116. Origami Main Business

Table 117. Origami Latest Developments



Table 118. Seville Classics Basic Information, Kitchen Islands Manufacturing Base,

Sales Area and Its Competitors

Table 119. Seville Classics Kitchen Islands Product Portfolios and Specifications

Table 120. Seville Classics Kitchen Islands Sales (K Units), Revenue (\$ Million), Price

(USD/Unit) and Gross Margin (2019-2024)

Table 121. Seville Classics Main Business

Table 122. Seville Classics Latest Developments

Table 123. Ameriwood Basic Information, Kitchen Islands Manufacturing Base, Sales

Area and Its Competitors

Table 124. Ameriwood Kitchen Islands Product Portfolios and Specifications

Table 125. Ameriwood Kitchen Islands Sales (K Units), Revenue (\$ Million), Price

(USD/Unit) and Gross Margin (2019-2024)

Table 126. Ameriwood Main Business

Table 127. Ameriwood Latest Developments

Table 128. Trinity Basic Information, Kitchen Islands Manufacturing Base, Sales Area

and Its Competitors

Table 129. Trinity Kitchen Islands Product Portfolios and Specifications

Table 130. Trinity Kitchen Islands Sales (K Units), Revenue (\$ Million), Price (USD/Unit)

and Gross Margin (2019-2024)

Table 131. Trinity Main Business

Table 132. Trinity Latest Developments

Table 133. Uloft Basic Information, Kitchen Islands Manufacturing Base, Sales Area and

Its Competitors

Table 134. Uloft Kitchen Islands Product Portfolios and Specifications

Table 135. Uloft Kitchen Islands Sales (K Units), Revenue (\$ Million), Price (USD/Unit)

and Gross Margin (2019-2024)

Table 136. Uloft Main Business

Table 137. Uloft Latest Developments

Table 138. Wenko Basic Information, Kitchen Islands Manufacturing Base, Sales Area

and Its Competitors

Table 139. Wenko Kitchen Islands Product Portfolios and Specifications

Table 140. Wenko Kitchen Islands Sales (K Units), Revenue (\$ Million), Price

(USD/Unit) and Gross Margin (2019-2024)

Table 141. Wenko Main Business

Table 142. Wenko Latest Developments

Table 143. Dorel Living Basic Information, Kitchen Islands Manufacturing Base, Sales

Area and Its Competitors

Table 144. Dorel Living Kitchen Islands Product Portfolios and Specifications

Table 145. Dorel Living Kitchen Islands Sales (K Units), Revenue (\$ Million), Price



(USD/Unit) and Gross Margin (2019-2024)

Table 146. Dorel Living Main Business

Table 147. Dorel Living Latest Developments

Table 148. Chris and Chris Basic Information, Kitchen Islands Manufacturing Base,

Sales Area and Its Competitors

Table 149. Chris and Chris Kitchen Islands Product Portfolios and Specifications

Table 150. Chris and Chris Kitchen Islands Sales (K Units), Revenue (\$ Million), Price

(USD/Unit) and Gross Margin (2019-2024)

Table 151. Chris and Chris Main Business

Table 152. Chris and Chris Latest Developments

Table 153. Crosley Basic Information, Kitchen Islands Manufacturing Base, Sales Area and Its Competitors

Table 154. Crosley Kitchen Islands Product Portfolios and Specifications

Table 155. Crosley Kitchen Islands Sales (K Units), Revenue (\$ Million), Price

(USD/Unit) and Gross Margin (2019-2024)

Table 156. Crosley Main Business

Table 157. Crosley Latest Developments

Table 158. Baxton Studio Basic Information, Kitchen Islands Manufacturing Base, Sales Area and Its Competitors

Table 159. Baxton Studio Kitchen Islands Product Portfolios and Specifications

Table 160. Baxton Studio Kitchen Islands Sales (K Units), Revenue (\$ Million), Price

(USD/Unit) and Gross Margin (2019-2024)

Table 161. Baxton Studio Main Business

Table 162. Baxton Studio Latest Developments

Table 163. South Shore Furniture Basic Information, Kitchen Islands Manufacturing

Base, Sales Area and Its Competitors

Table 164. South Shore Furniture Kitchen Islands Product Portfolios and Specifications

Table 165. South Shore Furniture Kitchen Islands Sales (K Units), Revenue (\$ Million),

Price (USD/Unit) and Gross Margin (2019-2024)

Table 166. South Shore Furniture Main Business

Table 167. South Shore Furniture Latest Developments



# **List Of Figures**

## LIST OF FIGURES

- Figure 1. Picture of Kitchen Islands
- Figure 2. Kitchen Islands Report Years Considered
- Figure 3. Research Objectives
- Figure 4. Research Methodology
- Figure 5. Research Process and Data Source
- Figure 6. Global Kitchen Islands Sales Growth Rate 2019-2030 (K Units)
- Figure 7. Global Kitchen Islands Revenue Growth Rate 2019-2030 (\$ Millions)
- Figure 8. Kitchen Islands Sales by Region (2019, 2023 & 2030) & (\$ Millions)
- Figure 9. Product Picture of Mobile Island
- Figure 10. Product Picture of Fixed Island
- Figure 11. Global Kitchen Islands Sales Market Share by Type in 2023
- Figure 12. Global Kitchen Islands Revenue Market Share by Type (2019-2024)
- Figure 13. Kitchen Islands Consumed in Residential
- Figure 14. Global Kitchen Islands Market: Residential (2019-2024) & (K Units)
- Figure 15. Kitchen Islands Consumed in Commercial
- Figure 16. Global Kitchen Islands Market: Commercial (2019-2024) & (K Units)
- Figure 17. Global Kitchen Islands Sales Market Share by Application (2023)
- Figure 18. Global Kitchen Islands Revenue Market Share by Application in 2023
- Figure 19. Kitchen Islands Sales Market by Company in 2023 (K Units)
- Figure 20. Global Kitchen Islands Sales Market Share by Company in 2023
- Figure 21. Kitchen Islands Revenue Market by Company in 2023 (\$ Million)
- Figure 22. Global Kitchen Islands Revenue Market Share by Company in 2023
- Figure 23. Global Kitchen Islands Sales Market Share by Geographic Region (2019-2024)
- Figure 24. Global Kitchen Islands Revenue Market Share by Geographic Region in 2023
- Figure 25. Americas Kitchen Islands Sales 2019-2024 (K Units)
- Figure 26. Americas Kitchen Islands Revenue 2019-2024 (\$ Millions)
- Figure 27. APAC Kitchen Islands Sales 2019-2024 (K Units)
- Figure 28. APAC Kitchen Islands Revenue 2019-2024 (\$ Millions)
- Figure 29. Europe Kitchen Islands Sales 2019-2024 (K Units)
- Figure 30. Europe Kitchen Islands Revenue 2019-2024 (\$ Millions)
- Figure 31. Middle East & Africa Kitchen Islands Sales 2019-2024 (K Units)
- Figure 32. Middle East & Africa Kitchen Islands Revenue 2019-2024 (\$ Millions)
- Figure 33. Americas Kitchen Islands Sales Market Share by Country in 2023



- Figure 34. Americas Kitchen Islands Revenue Market Share by Country in 2023
- Figure 35. Americas Kitchen Islands Sales Market Share by Type (2019-2024)
- Figure 36. Americas Kitchen Islands Sales Market Share by Application (2019-2024)
- Figure 37. United States Kitchen Islands Revenue Growth 2019-2024 (\$ Millions)
- Figure 38. Canada Kitchen Islands Revenue Growth 2019-2024 (\$ Millions)
- Figure 39. Mexico Kitchen Islands Revenue Growth 2019-2024 (\$ Millions)
- Figure 40. Brazil Kitchen Islands Revenue Growth 2019-2024 (\$ Millions)
- Figure 41. APAC Kitchen Islands Sales Market Share by Region in 2023
- Figure 42. APAC Kitchen Islands Revenue Market Share by Regions in 2023
- Figure 43. APAC Kitchen Islands Sales Market Share by Type (2019-2024)
- Figure 44. APAC Kitchen Islands Sales Market Share by Application (2019-2024)
- Figure 45. China Kitchen Islands Revenue Growth 2019-2024 (\$ Millions)
- Figure 46. Japan Kitchen Islands Revenue Growth 2019-2024 (\$ Millions)
- Figure 47. South Korea Kitchen Islands Revenue Growth 2019-2024 (\$ Millions)
- Figure 48. Southeast Asia Kitchen Islands Revenue Growth 2019-2024 (\$ Millions)
- Figure 49. India Kitchen Islands Revenue Growth 2019-2024 (\$ Millions)
- Figure 50. Australia Kitchen Islands Revenue Growth 2019-2024 (\$ Millions)
- Figure 51. China Taiwan Kitchen Islands Revenue Growth 2019-2024 (\$ Millions)
- Figure 52. Europe Kitchen Islands Sales Market Share by Country in 2023
- Figure 53. Europe Kitchen Islands Revenue Market Share by Country in 2023
- Figure 54. Europe Kitchen Islands Sales Market Share by Type (2019-2024)
- Figure 55. Europe Kitchen Islands Sales Market Share by Application (2019-2024)
- Figure 56. Germany Kitchen Islands Revenue Growth 2019-2024 (\$ Millions)
- Figure 57. France Kitchen Islands Revenue Growth 2019-2024 (\$ Millions)
- Figure 58. UK Kitchen Islands Revenue Growth 2019-2024 (\$ Millions)
- Figure 59. Italy Kitchen Islands Revenue Growth 2019-2024 (\$ Millions)
- Figure 60. Russia Kitchen Islands Revenue Growth 2019-2024 (\$ Millions)
- Figure 61. Middle East & Africa Kitchen Islands Sales Market Share by Country in 2023
- Figure 62. Middle East & Africa Kitchen Islands Revenue Market Share by Country in 2023
- Figure 63. Middle East & Africa Kitchen Islands Sales Market Share by Type (2019-2024)
- Figure 64. Middle East & Africa Kitchen Islands Sales Market Share by Application (2019-2024)
- Figure 65. Egypt Kitchen Islands Revenue Growth 2019-2024 (\$ Millions)
- Figure 66. South Africa Kitchen Islands Revenue Growth 2019-2024 (\$ Millions)
- Figure 67. Israel Kitchen Islands Revenue Growth 2019-2024 (\$ Millions)
- Figure 68. Turkey Kitchen Islands Revenue Growth 2019-2024 (\$ Millions)
- Figure 69. GCC Country Kitchen Islands Revenue Growth 2019-2024 (\$ Millions)



- Figure 70. Manufacturing Cost Structure Analysis of Kitchen Islands in 2023
- Figure 71. Manufacturing Process Analysis of Kitchen Islands
- Figure 72. Industry Chain Structure of Kitchen Islands
- Figure 73. Channels of Distribution
- Figure 74. Global Kitchen Islands Sales Market Forecast by Region (2025-2030)
- Figure 75. Global Kitchen Islands Revenue Market Share Forecast by Region (2025-2030)
- Figure 76. Global Kitchen Islands Sales Market Share Forecast by Type (2025-2030)
- Figure 77. Global Kitchen Islands Revenue Market Share Forecast by Type (2025-2030)
- Figure 78. Global Kitchen Islands Sales Market Share Forecast by Application (2025-2030)
- Figure 79. Global Kitchen Islands Revenue Market Share Forecast by Application (2025-2030)



## I would like to order

Product name: Global Kitchen Islands Market Growth 2024-2030

Product link: https://marketpublishers.com/r/G114A67CF63EN.html

Price: US\$ 3,660.00 (Single User License / Electronic Delivery)

If you want to order Corporate License or Hard Copy, please, contact our Customer

Service:

info@marketpublishers.com

## **Payment**

To pay by Credit Card (Visa, MasterCard, American Express, PayPal), please, click button on product page <a href="https://marketpublishers.com/r/G114A67CF63EN.html">https://marketpublishers.com/r/G114A67CF63EN.html</a>

To pay by Wire Transfer, please, fill in your contact details in the form below:

First name:	
Last name:	
Email:	
Company:	
Address:	
City:	
Zip code:	
Country:	
Tel:	
Fax:	
Your message:	
	**All fields are required
	Custumer signature

Please, note that by ordering from marketpublishers.com you are agreeing to our Terms & Conditions at <a href="https://marketpublishers.com/docs/terms.html">https://marketpublishers.com/docs/terms.html</a>

To place an order via fax simply print this form, fill in the information below and fax the completed form to +44 20 7900 3970