

Global Kitchen Carts Market Growth 2024-2030

https://marketpublishers.com/r/GBD8669BBD1EN.html

Date: March 2024

Pages: 137

Price: US\$ 3,660.00 (Single User License)

ID: GBD8669BBD1EN

Abstracts

The report requires updating with new data and is sent in 48 hours after order is placed.

According to our LPI (LP Information) latest study, the global Kitchen Carts market size was valued at US\$ million in 2023. With growing demand in downstream market, the Kitchen Carts is forecast to a readjusted size of US\$ million by 2030 with a CAGR of % during review period.

The research report highlights the growth potential of the global Kitchen Carts market. Kitchen Carts are expected to show stable growth in the future market. However, product differentiation, reducing costs, and supply chain optimization remain crucial for the widespread adoption of Kitchen Carts. Market players need to invest in research and development, forge strategic partnerships, and align their offerings with evolving consumer preferences to capitalize on the immense opportunities presented by the Kitchen Carts market.

Kitchen Carts suitable for people with small kitchens because they don't take up valuable floor space and they add extra counter space to prepare meals.

Key Features:

The report on Kitchen Carts market reflects various aspects and provide valuable insights into the industry.

Market Size and Growth: The research report provide an overview of the current size and growth of the Kitchen Carts market. It may include historical data, market segmentation by Type (e.g., Wood, Granite), and regional breakdowns.

Market Drivers and Challenges: The report can identify and analyse the factors driving



the growth of the Kitchen Carts market, such as government regulations, environmental concerns, technological advancements, and changing consumer preferences. It can also highlight the challenges faced by the industry, including infrastructure limitations, range anxiety, and high upfront costs.

Competitive Landscape: The research report provides analysis of the competitive landscape within the Kitchen Carts market. It includes profiles of key players, their market share, strategies, and product offerings. The report can also highlight emerging players and their potential impact on the market.

Technological Developments: The research report can delve into the latest technological developments in the Kitchen Carts industry. This include advancements in Kitchen Carts technology, Kitchen Carts new entrants, Kitchen Carts new investment, and other innovations that are shaping the future of Kitchen Carts.

Downstream Procumbent Preference: The report can shed light on customer procumbent behaviour and adoption trends in the Kitchen Carts market. It includes factors influencing customer 'purchasing decisions, preferences for Kitchen Carts product.

Government Policies and Incentives: The research report analyse the impact of government policies and incentives on the Kitchen Carts market. This may include an assessment of regulatory frameworks, subsidies, tax incentives, and other measures aimed at promoting Kitchen Carts market. The report also evaluates the effectiveness of these policies in driving market growth.

Environmental Impact and Sustainability: The research report assess the environmental impact and sustainability aspects of the Kitchen Carts market.

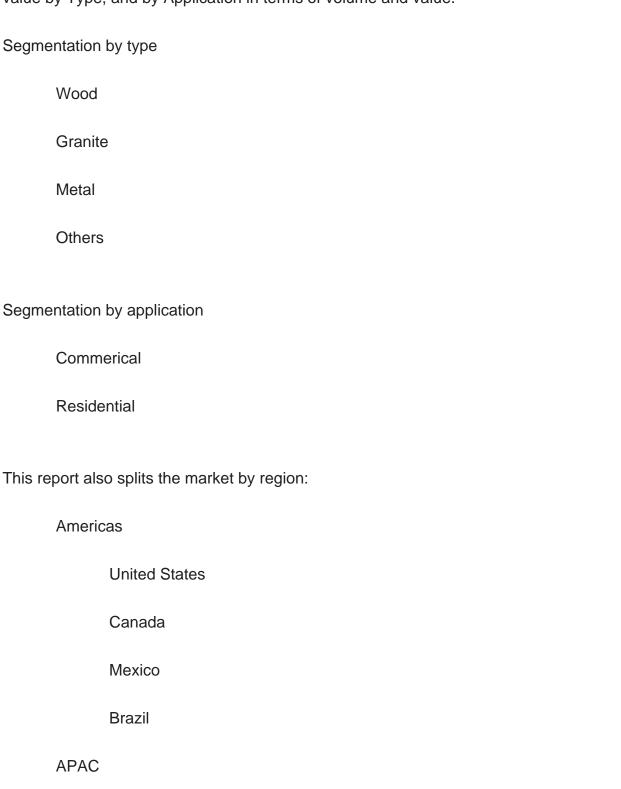
Market Forecasts and Future Outlook: Based on the analysis conducted, the research report provide market forecasts and outlook for the Kitchen Carts industry. This includes projections of market size, growth rates, regional trends, and predictions on technological advancements and policy developments.

Recommendations and Opportunities: The report conclude with recommendations for industry stakeholders, policymakers, and investors. It highlights potential opportunities for market players to capitalize on emerging trends, overcome challenges, and contribute to the growth and development of the Kitchen Carts market.



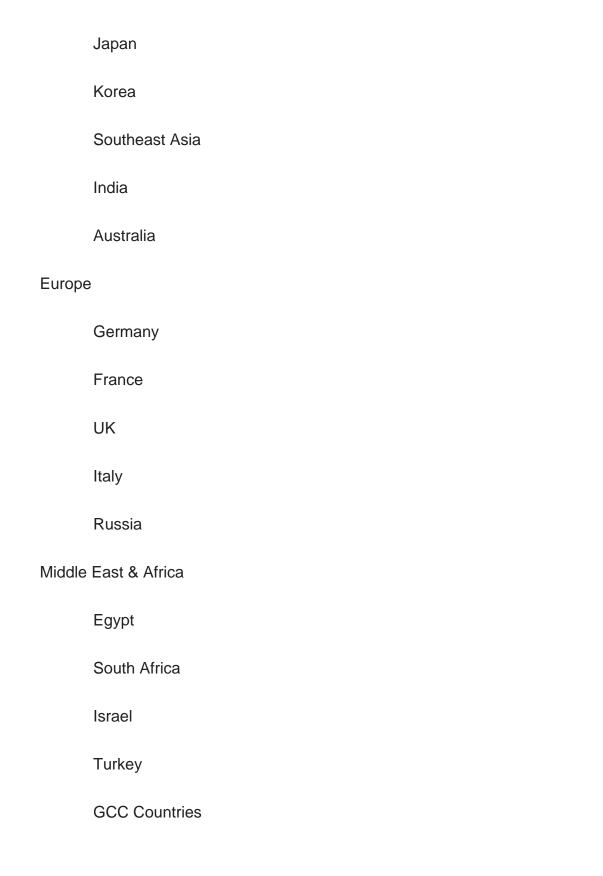
Market Segmentation:

Kitchen Carts market is split by Type and by Application. For the period 2019-2030, the growth among segments provides accurate calculations and forecasts for consumption value by Type, and by Application in terms of volume and value.



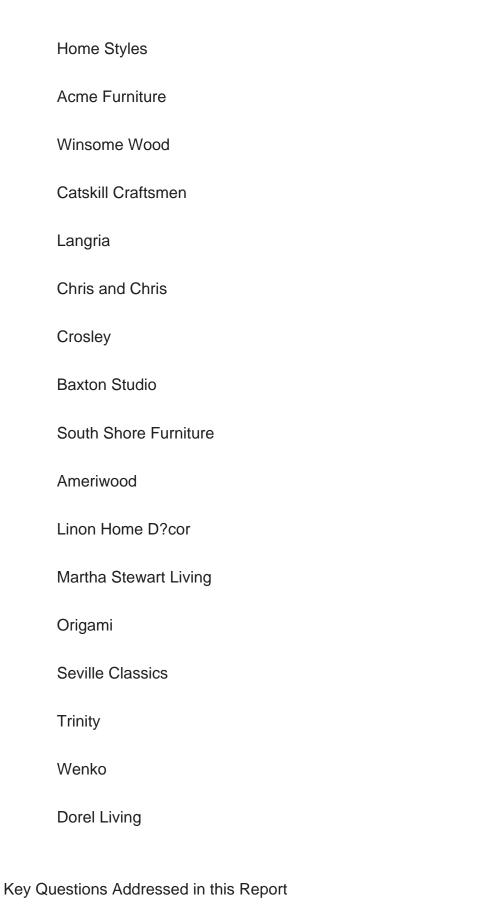
China





The below companies that are profiled have been selected based on inputs gathered from primary experts and analyzing the company's coverage, product portfolio, its market penetration.





What is the 10-year outlook for the global Kitchen Carts market?

Global Kitchen Carts Market Growth 2024-2030



What factors are driving Kitchen Carts market growth, globally and by region?

Which technologies are poised for the fastest growth by market and region?

How do Kitchen Carts market opportunities vary by end market size?

How does Kitchen Carts break out type, application?



Contents

1 SCOPE OF THE REPORT

- 1.1 Market Introduction
- 1.2 Years Considered
- 1.3 Research Objectives
- 1.4 Market Research Methodology
- 1.5 Research Process and Data Source
- 1.6 Economic Indicators
- 1.7 Currency Considered
- 1.8 Market Estimation Caveats

2 EXECUTIVE SUMMARY

- 2.1 World Market Overview
 - 2.1.1 Global Kitchen Carts Annual Sales 2019-2030
- 2.1.2 World Current & Future Analysis for Kitchen Carts by Geographic Region, 2019, 2023 & 2030
- 2.1.3 World Current & Future Analysis for Kitchen Carts by Country/Region, 2019, 2023 & 2030
- 2.2 Kitchen Carts Segment by Type
 - 2.2.1 Wood
 - 2.2.2 Granite
 - 2.2.3 Metal
 - 2.2.4 Others
- 2.3 Kitchen Carts Sales by Type
- 2.3.1 Global Kitchen Carts Sales Market Share by Type (2019-2024)
- 2.3.2 Global Kitchen Carts Revenue and Market Share by Type (2019-2024)
- 2.3.3 Global Kitchen Carts Sale Price by Type (2019-2024)
- 2.4 Kitchen Carts Segment by Application
 - 2.4.1 Commerical
 - 2.4.2 Residential
- 2.5 Kitchen Carts Sales by Application
 - 2.5.1 Global Kitchen Carts Sale Market Share by Application (2019-2024)
 - 2.5.2 Global Kitchen Carts Revenue and Market Share by Application (2019-2024)
 - 2.5.3 Global Kitchen Carts Sale Price by Application (2019-2024)

3 GLOBAL KITCHEN CARTS BY COMPANY



- 3.1 Global Kitchen Carts Breakdown Data by Company
 - 3.1.1 Global Kitchen Carts Annual Sales by Company (2019-2024)
- 3.1.2 Global Kitchen Carts Sales Market Share by Company (2019-2024)
- 3.2 Global Kitchen Carts Annual Revenue by Company (2019-2024)
 - 3.2.1 Global Kitchen Carts Revenue by Company (2019-2024)
 - 3.2.2 Global Kitchen Carts Revenue Market Share by Company (2019-2024)
- 3.3 Global Kitchen Carts Sale Price by Company
- 3.4 Key Manufacturers Kitchen Carts Producing Area Distribution, Sales Area, Product Type
 - 3.4.1 Key Manufacturers Kitchen Carts Product Location Distribution
 - 3.4.2 Players Kitchen Carts Products Offered
- 3.5 Market Concentration Rate Analysis
 - 3.5.1 Competition Landscape Analysis
 - 3.5.2 Concentration Ratio (CR3, CR5 and CR10) & (2019-2024)
- 3.6 New Products and Potential Entrants
- 3.7 Mergers & Acquisitions, Expansion

4 WORLD HISTORIC REVIEW FOR KITCHEN CARTS BY GEOGRAPHIC REGION

- 4.1 World Historic Kitchen Carts Market Size by Geographic Region (2019-2024)
 - 4.1.1 Global Kitchen Carts Annual Sales by Geographic Region (2019-2024)
 - 4.1.2 Global Kitchen Carts Annual Revenue by Geographic Region (2019-2024)
- 4.2 World Historic Kitchen Carts Market Size by Country/Region (2019-2024)
 - 4.2.1 Global Kitchen Carts Annual Sales by Country/Region (2019-2024)
 - 4.2.2 Global Kitchen Carts Annual Revenue by Country/Region (2019-2024)
- 4.3 Americas Kitchen Carts Sales Growth
- 4.4 APAC Kitchen Carts Sales Growth
- 4.5 Europe Kitchen Carts Sales Growth
- 4.6 Middle East & Africa Kitchen Carts Sales Growth

5 AMERICAS

- 5.1 Americas Kitchen Carts Sales by Country
 - 5.1.1 Americas Kitchen Carts Sales by Country (2019-2024)
 - 5.1.2 Americas Kitchen Carts Revenue by Country (2019-2024)
- 5.2 Americas Kitchen Carts Sales by Type
- 5.3 Americas Kitchen Carts Sales by Application
- 5.4 United States



- 5.5 Canada
- 5.6 Mexico
- 5.7 Brazil

6 APAC

- 6.1 APAC Kitchen Carts Sales by Region
 - 6.1.1 APAC Kitchen Carts Sales by Region (2019-2024)
 - 6.1.2 APAC Kitchen Carts Revenue by Region (2019-2024)
- 6.2 APAC Kitchen Carts Sales by Type
- 6.3 APAC Kitchen Carts Sales by Application
- 6.4 China
- 6.5 Japan
- 6.6 South Korea
- 6.7 Southeast Asia
- 6.8 India
- 6.9 Australia
- 6.10 China Taiwan

7 EUROPE

- 7.1 Europe Kitchen Carts by Country
 - 7.1.1 Europe Kitchen Carts Sales by Country (2019-2024)
- 7.1.2 Europe Kitchen Carts Revenue by Country (2019-2024)
- 7.2 Europe Kitchen Carts Sales by Type
- 7.3 Europe Kitchen Carts Sales by Application
- 7.4 Germany
- 7.5 France
- 7.6 UK
- 7.7 Italy
- 7.8 Russia

8 MIDDLE EAST & AFRICA

- 8.1 Middle East & Africa Kitchen Carts by Country
 - 8.1.1 Middle East & Africa Kitchen Carts Sales by Country (2019-2024)
 - 8.1.2 Middle East & Africa Kitchen Carts Revenue by Country (2019-2024)
- 8.2 Middle East & Africa Kitchen Carts Sales by Type
- 8.3 Middle East & Africa Kitchen Carts Sales by Application



- 8.4 Egypt
- 8.5 South Africa
- 8.6 Israel
- 8.7 Turkey
- 8.8 GCC Countries

9 MARKET DRIVERS, CHALLENGES AND TRENDS

- 9.1 Market Drivers & Growth Opportunities
- 9.2 Market Challenges & Risks
- 9.3 Industry Trends

10 MANUFACTURING COST STRUCTURE ANALYSIS

- 10.1 Raw Material and Suppliers
- 10.2 Manufacturing Cost Structure Analysis of Kitchen Carts
- 10.3 Manufacturing Process Analysis of Kitchen Carts
- 10.4 Industry Chain Structure of Kitchen Carts

11 MARKETING, DISTRIBUTORS AND CUSTOMER

- 11.1 Sales Channel
 - 11.1.1 Direct Channels
 - 11.1.2 Indirect Channels
- 11.2 Kitchen Carts Distributors
- 11.3 Kitchen Carts Customer

12 WORLD FORECAST REVIEW FOR KITCHEN CARTS BY GEOGRAPHIC REGION

- 12.1 Global Kitchen Carts Market Size Forecast by Region
 - 12.1.1 Global Kitchen Carts Forecast by Region (2025-2030)
- 12.1.2 Global Kitchen Carts Annual Revenue Forecast by Region (2025-2030)
- 12.2 Americas Forecast by Country
- 12.3 APAC Forecast by Region
- 12.4 Europe Forecast by Country
- 12.5 Middle East & Africa Forecast by Country
- 12.6 Global Kitchen Carts Forecast by Type
- 12.7 Global Kitchen Carts Forecast by Application



13 KEY PLAYERS ANALYSIS

- 13.1 Home Styles
 - 13.1.1 Home Styles Company Information
 - 13.1.2 Home Styles Kitchen Carts Product Portfolios and Specifications
- 13.1.3 Home Styles Kitchen Carts Sales, Revenue, Price and Gross Margin (2019-2024)
 - 13.1.4 Home Styles Main Business Overview
 - 13.1.5 Home Styles Latest Developments
- 13.2 Acme Furniture
 - 13.2.1 Acme Furniture Company Information
 - 13.2.2 Acme Furniture Kitchen Carts Product Portfolios and Specifications
- 13.2.3 Acme Furniture Kitchen Carts Sales, Revenue, Price and Gross Margin (2019-2024)
 - 13.2.4 Acme Furniture Main Business Overview
 - 13.2.5 Acme Furniture Latest Developments
- 13.3 Winsome Wood
 - 13.3.1 Winsome Wood Company Information
 - 13.3.2 Winsome Wood Kitchen Carts Product Portfolios and Specifications
- 13.3.3 Winsome Wood Kitchen Carts Sales, Revenue, Price and Gross Margin (2019-2024)
 - 13.3.4 Winsome Wood Main Business Overview
 - 13.3.5 Winsome Wood Latest Developments
- 13.4 Catskill Craftsmen
 - 13.4.1 Catskill Craftsmen Company Information
 - 13.4.2 Catskill Craftsmen Kitchen Carts Product Portfolios and Specifications
- 13.4.3 Catskill Craftsmen Kitchen Carts Sales, Revenue, Price and Gross Margin (2019-2024)
 - 13.4.4 Catskill Craftsmen Main Business Overview
 - 13.4.5 Catskill Craftsmen Latest Developments
- 13.5 Langria
 - 13.5.1 Langria Company Information
 - 13.5.2 Langria Kitchen Carts Product Portfolios and Specifications
 - 13.5.3 Langria Kitchen Carts Sales, Revenue, Price and Gross Margin (2019-2024)
 - 13.5.4 Langria Main Business Overview
 - 13.5.5 Langria Latest Developments
- 13.6 Chris and Chris
- 13.6.1 Chris and Chris Company Information



- 13.6.2 Chris and Chris Kitchen Carts Product Portfolios and Specifications
- 13.6.3 Chris and Chris Kitchen Carts Sales, Revenue, Price and Gross Margin (2019-2024)
 - 13.6.4 Chris and Chris Main Business Overview
 - 13.6.5 Chris and Chris Latest Developments
- 13.7 Crosley
 - 13.7.1 Crosley Company Information
 - 13.7.2 Crosley Kitchen Carts Product Portfolios and Specifications
 - 13.7.3 Crosley Kitchen Carts Sales, Revenue, Price and Gross Margin (2019-2024)
 - 13.7.4 Crosley Main Business Overview
 - 13.7.5 Crosley Latest Developments
- 13.8 Baxton Studio
- 13.8.1 Baxton Studio Company Information
- 13.8.2 Baxton Studio Kitchen Carts Product Portfolios and Specifications
- 13.8.3 Baxton Studio Kitchen Carts Sales, Revenue, Price and Gross Margin (2019-2024)
- 13.8.4 Baxton Studio Main Business Overview
- 13.8.5 Baxton Studio Latest Developments
- 13.9 South Shore Furniture
- 13.9.1 South Shore Furniture Company Information
- 13.9.2 South Shore Furniture Kitchen Carts Product Portfolios and Specifications
- 13.9.3 South Shore Furniture Kitchen Carts Sales, Revenue, Price and Gross Margin (2019-2024)
- 13.9.4 South Shore Furniture Main Business Overview
- 13.9.5 South Shore Furniture Latest Developments
- 13.10 Ameriwood
 - 13.10.1 Ameriwood Company Information
 - 13.10.2 Ameriwood Kitchen Carts Product Portfolios and Specifications
- 13.10.3 Ameriwood Kitchen Carts Sales, Revenue, Price and Gross Margin (2019-2024)
 - 13.10.4 Ameriwood Main Business Overview
 - 13.10.5 Ameriwood Latest Developments
- 13.11 Linon Home D?cor
 - 13.11.1 Linon Home D?cor Company Information
 - 13.11.2 Linon Home D?cor Kitchen Carts Product Portfolios and Specifications
- 13.11.3 Linon Home D?cor Kitchen Carts Sales, Revenue, Price and Gross Margin (2019-2024)
 - 13.11.4 Linon Home D?cor Main Business Overview
 - 13.11.5 Linon Home D?cor Latest Developments



- 13.12 Martha Stewart Living
 - 13.12.1 Martha Stewart Living Company Information
 - 13.12.2 Martha Stewart Living Kitchen Carts Product Portfolios and Specifications
- 13.12.3 Martha Stewart Living Kitchen Carts Sales, Revenue, Price and Gross Margin (2019-2024)
 - 13.12.4 Martha Stewart Living Main Business Overview
 - 13.12.5 Martha Stewart Living Latest Developments
- 13.13 Origami
 - 13.13.1 Origami Company Information
 - 13.13.2 Origami Kitchen Carts Product Portfolios and Specifications
 - 13.13.3 Origami Kitchen Carts Sales, Revenue, Price and Gross Margin (2019-2024)
 - 13.13.4 Origami Main Business Overview
 - 13.13.5 Origami Latest Developments
- 13.14 Seville Classics
 - 13.14.1 Seville Classics Company Information
- 13.14.2 Seville Classics Kitchen Carts Product Portfolios and Specifications
- 13.14.3 Seville Classics Kitchen Carts Sales, Revenue, Price and Gross Margin (2019-2024)
 - 13.14.4 Seville Classics Main Business Overview
 - 13.14.5 Seville Classics Latest Developments
- 13.15 Trinity
 - 13.15.1 Trinity Company Information
 - 13.15.2 Trinity Kitchen Carts Product Portfolios and Specifications
 - 13.15.3 Trinity Kitchen Carts Sales, Revenue, Price and Gross Margin (2019-2024)
 - 13.15.4 Trinity Main Business Overview
 - 13.15.5 Trinity Latest Developments
- 13.16 Wenko
- 13.16.1 Wenko Company Information
- 13.16.2 Wenko Kitchen Carts Product Portfolios and Specifications
- 13.16.3 Wenko Kitchen Carts Sales, Revenue, Price and Gross Margin (2019-2024)
- 13.16.4 Wenko Main Business Overview
- 13.16.5 Wenko Latest Developments
- 13.17 Dorel Living
 - 13.17.1 Dorel Living Company Information
 - 13.17.2 Dorel Living Kitchen Carts Product Portfolios and Specifications
- 13.17.3 Dorel Living Kitchen Carts Sales, Revenue, Price and Gross Margin (2019-2024)
- 13.17.4 Dorel Living Main Business Overview
 - 13.17.5 Dorel Living Latest Developments



14 RESEARCH FINDINGS AND CONCLUSION



List Of Tables

LIST OF TABLES

- Table 1. Kitchen Carts Annual Sales CAGR by Geographic Region (2019, 2023 & 2030) & (\$ millions)
- Table 2. Kitchen Carts Annual Sales CAGR by Country/Region (2019, 2023 & 2030) & (\$ millions)
- Table 3. Major Players of Wood
- Table 4. Major Players of Granite
- Table 5. Major Players of Metal
- Table 6. Major Players of Others
- Table 7. Global Kitchen Carts Sales by Type (2019-2024) & (K Units)
- Table 8. Global Kitchen Carts Sales Market Share by Type (2019-2024)
- Table 9. Global Kitchen Carts Revenue by Type (2019-2024) & (\$ million)
- Table 10. Global Kitchen Carts Revenue Market Share by Type (2019-2024)
- Table 11. Global Kitchen Carts Sale Price by Type (2019-2024) & (USD/Unit)
- Table 12. Global Kitchen Carts Sales by Application (2019-2024) & (K Units)
- Table 13. Global Kitchen Carts Sales Market Share by Application (2019-2024)
- Table 14. Global Kitchen Carts Revenue by Application (2019-2024)
- Table 15. Global Kitchen Carts Revenue Market Share by Application (2019-2024)
- Table 16. Global Kitchen Carts Sale Price by Application (2019-2024) & (USD/Unit)
- Table 17. Global Kitchen Carts Sales by Company (2019-2024) & (K Units)
- Table 18. Global Kitchen Carts Sales Market Share by Company (2019-2024)
- Table 19. Global Kitchen Carts Revenue by Company (2019-2024) (\$ Millions)
- Table 20. Global Kitchen Carts Revenue Market Share by Company (2019-2024)
- Table 21. Global Kitchen Carts Sale Price by Company (2019-2024) & (USD/Unit)
- Table 22. Key Manufacturers Kitchen Carts Producing Area Distribution and Sales Area
- Table 23. Players Kitchen Carts Products Offered
- Table 24. Kitchen Carts Concentration Ratio (CR3, CR5 and CR10) & (2019-2024)
- Table 25. New Products and Potential Entrants
- Table 26. Mergers & Acquisitions, Expansion
- Table 27. Global Kitchen Carts Sales by Geographic Region (2019-2024) & (K Units)
- Table 28. Global Kitchen Carts Sales Market Share Geographic Region (2019-2024)
- Table 29. Global Kitchen Carts Revenue by Geographic Region (2019-2024) & (\$ millions)
- Table 30. Global Kitchen Carts Revenue Market Share by Geographic Region (2019-2024)
- Table 31. Global Kitchen Carts Sales by Country/Region (2019-2024) & (K Units)



- Table 32. Global Kitchen Carts Sales Market Share by Country/Region (2019-2024)
- Table 33. Global Kitchen Carts Revenue by Country/Region (2019-2024) & (\$ millions)
- Table 34. Global Kitchen Carts Revenue Market Share by Country/Region (2019-2024)
- Table 35. Americas Kitchen Carts Sales by Country (2019-2024) & (K Units)
- Table 36. Americas Kitchen Carts Sales Market Share by Country (2019-2024)
- Table 37. Americas Kitchen Carts Revenue by Country (2019-2024) & (\$ Millions)
- Table 38. Americas Kitchen Carts Revenue Market Share by Country (2019-2024)
- Table 39. Americas Kitchen Carts Sales by Type (2019-2024) & (K Units)
- Table 40. Americas Kitchen Carts Sales by Application (2019-2024) & (K Units)
- Table 41. APAC Kitchen Carts Sales by Region (2019-2024) & (K Units)
- Table 42. APAC Kitchen Carts Sales Market Share by Region (2019-2024)
- Table 43. APAC Kitchen Carts Revenue by Region (2019-2024) & (\$ Millions)
- Table 44. APAC Kitchen Carts Revenue Market Share by Region (2019-2024)
- Table 45. APAC Kitchen Carts Sales by Type (2019-2024) & (K Units)
- Table 46. APAC Kitchen Carts Sales by Application (2019-2024) & (K Units)
- Table 47. Europe Kitchen Carts Sales by Country (2019-2024) & (K Units)
- Table 48. Europe Kitchen Carts Sales Market Share by Country (2019-2024)
- Table 49. Europe Kitchen Carts Revenue by Country (2019-2024) & (\$ Millions)
- Table 50. Europe Kitchen Carts Revenue Market Share by Country (2019-2024)
- Table 51. Europe Kitchen Carts Sales by Type (2019-2024) & (K Units)
- Table 52. Europe Kitchen Carts Sales by Application (2019-2024) & (K Units)
- Table 53. Middle East & Africa Kitchen Carts Sales by Country (2019-2024) & (K Units)
- Table 54. Middle East & Africa Kitchen Carts Sales Market Share by Country (2019-2024)
- Table 55. Middle East & Africa Kitchen Carts Revenue by Country (2019-2024) & (\$ Millions)
- Table 56. Middle East & Africa Kitchen Carts Revenue Market Share by Country (2019-2024)
- Table 57. Middle East & Africa Kitchen Carts Sales by Type (2019-2024) & (K Units)
- Table 58. Middle East & Africa Kitchen Carts Sales by Application (2019-2024) & (K Units)
- Table 59. Key Market Drivers & Growth Opportunities of Kitchen Carts
- Table 60. Key Market Challenges & Risks of Kitchen Carts
- Table 61. Key Industry Trends of Kitchen Carts
- Table 62. Kitchen Carts Raw Material
- Table 63. Key Suppliers of Raw Materials
- Table 64. Kitchen Carts Distributors List
- Table 65. Kitchen Carts Customer List
- Table 66. Global Kitchen Carts Sales Forecast by Region (2025-2030) & (K Units)



- Table 67. Global Kitchen Carts Revenue Forecast by Region (2025-2030) & (\$ millions)
- Table 68. Americas Kitchen Carts Sales Forecast by Country (2025-2030) & (K Units)
- Table 69. Americas Kitchen Carts Revenue Forecast by Country (2025-2030) & (\$ millions)
- Table 70. APAC Kitchen Carts Sales Forecast by Region (2025-2030) & (K Units)
- Table 71. APAC Kitchen Carts Revenue Forecast by Region (2025-2030) & (\$ millions)
- Table 72. Europe Kitchen Carts Sales Forecast by Country (2025-2030) & (K Units)
- Table 73. Europe Kitchen Carts Revenue Forecast by Country (2025-2030) & (\$ millions)
- Table 74. Middle East & Africa Kitchen Carts Sales Forecast by Country (2025-2030) & (K Units)
- Table 75. Middle East & Africa Kitchen Carts Revenue Forecast by Country (2025-2030) & (\$ millions)
- Table 76. Global Kitchen Carts Sales Forecast by Type (2025-2030) & (K Units)
- Table 77. Global Kitchen Carts Revenue Forecast by Type (2025-2030) & (\$ Millions)
- Table 78. Global Kitchen Carts Sales Forecast by Application (2025-2030) & (K Units)
- Table 79. Global Kitchen Carts Revenue Forecast by Application (2025-2030) & (\$ Millions)
- Table 80. Home Styles Basic Information, Kitchen Carts Manufacturing Base, Sales Area and Its Competitors
- Table 81. Home Styles Kitchen Carts Product Portfolios and Specifications
- Table 82. Home Styles Kitchen Carts Sales (K Units), Revenue (\$ Million), Price (USD/Unit) and Gross Margin (2019-2024)
- Table 83. Home Styles Main Business
- Table 84. Home Styles Latest Developments
- Table 85. Acme Furniture Basic Information, Kitchen Carts Manufacturing Base, Sales Area and Its Competitors
- Table 86. Acme Furniture Kitchen Carts Product Portfolios and Specifications
- Table 87. Acme Furniture Kitchen Carts Sales (K Units), Revenue (\$ Million), Price (USD/Unit) and Gross Margin (2019-2024)
- Table 88. Acme Furniture Main Business
- Table 89. Acme Furniture Latest Developments
- Table 90. Winsome Wood Basic Information, Kitchen Carts Manufacturing Base, Sales Area and Its Competitors
- Table 91. Winsome Wood Kitchen Carts Product Portfolios and Specifications
- Table 92. Winsome Wood Kitchen Carts Sales (K Units), Revenue (\$ Million), Price (USD/Unit) and Gross Margin (2019-2024)
- Table 93. Winsome Wood Main Business
- Table 94. Winsome Wood Latest Developments



Table 95. Catskill Craftsmen Basic Information, Kitchen Carts Manufacturing Base, Sales Area and Its Competitors

Table 96. Catskill Craftsmen Kitchen Carts Product Portfolios and Specifications

Table 97. Catskill Craftsmen Kitchen Carts Sales (K Units), Revenue (\$ Million), Price (USD/Unit) and Gross Margin (2019-2024)

Table 98. Catskill Craftsmen Main Business

Table 99. Catskill Craftsmen Latest Developments

Table 100. Langria Basic Information, Kitchen Carts Manufacturing Base, Sales Area and Its Competitors

Table 101. Langria Kitchen Carts Product Portfolios and Specifications

Table 102. Langria Kitchen Carts Sales (K Units), Revenue (\$ Million), Price (USD/Unit) and Gross Margin (2019-2024)

Table 103. Langria Main Business

Table 104. Langria Latest Developments

Table 105. Chris and Chris Basic Information, Kitchen Carts Manufacturing Base, Sales Area and Its Competitors

Table 106. Chris and Chris Kitchen Carts Product Portfolios and Specifications

Table 107. Chris and Chris Kitchen Carts Sales (K Units), Revenue (\$ Million), Price (USD/Unit) and Gross Margin (2019-2024)

Table 108. Chris and Chris Main Business

Table 109. Chris and Chris Latest Developments

Table 110. Crosley Basic Information, Kitchen Carts Manufacturing Base, Sales Area and Its Competitors

Table 111. Crosley Kitchen Carts Product Portfolios and Specifications

Table 112. Crosley Kitchen Carts Sales (K Units), Revenue (\$ Million), Price (USD/Unit) and Gross Margin (2019-2024)

Table 113. Crosley Main Business

Table 114. Crosley Latest Developments

Table 115. Baxton Studio Basic Information, Kitchen Carts Manufacturing Base, Sales Area and Its Competitors

Table 116. Baxton Studio Kitchen Carts Product Portfolios and Specifications

Table 117. Baxton Studio Kitchen Carts Sales (K Units), Revenue (\$ Million), Price (USD/Unit) and Gross Margin (2019-2024)

Table 118. Baxton Studio Main Business

Table 119. Baxton Studio Latest Developments

Table 120. South Shore Furniture Basic Information, Kitchen Carts Manufacturing Base, Sales Area and Its Competitors

Table 121. South Shore Furniture Kitchen Carts Product Portfolios and Specifications

Table 122. South Shore Furniture Kitchen Carts Sales (K Units), Revenue (\$ Million),



Price (USD/Unit) and Gross Margin (2019-2024)

Table 123. South Shore Furniture Main Business

Table 124. South Shore Furniture Latest Developments

Table 125. Ameriwood Basic Information, Kitchen Carts Manufacturing Base, Sales Area and Its Competitors

Table 126. Ameriwood Kitchen Carts Product Portfolios and Specifications

Table 127. Ameriwood Kitchen Carts Sales (K Units), Revenue (\$ Million), Price

(USD/Unit) and Gross Margin (2019-2024)

Table 128. Ameriwood Main Business

Table 129. Ameriwood Latest Developments

Table 130. Linon Home D?cor Basic Information, Kitchen Carts Manufacturing Base,

Sales Area and Its Competitors

Table 131. Linon Home D?cor Kitchen Carts Product Portfolios and Specifications

Table 132. Linon Home D?cor Kitchen Carts Sales (K Units), Revenue (\$ Million), Price (USD/Unit) and Gross Margin (2019-2024)

Table 133. Linon Home D?cor Main Business

Table 134. Linon Home D?cor Latest Developments

Table 135. Martha Stewart Living Basic Information, Kitchen Carts Manufacturing Base,

Sales Area and Its Competitors

Table 136. Martha Stewart Living Kitchen Carts Product Portfolios and Specifications

Table 137. Martha Stewart Living Kitchen Carts Sales (K Units), Revenue (\$ Million),

Price (USD/Unit) and Gross Margin (2019-2024)

Table 138. Martha Stewart Living Main Business

Table 139. Martha Stewart Living Latest Developments

Table 140. Origami Basic Information, Kitchen Carts Manufacturing Base, Sales Area and Its Competitors

Table 141. Origami Kitchen Carts Product Portfolios and Specifications

Table 142. Origami Kitchen Carts Sales (K Units), Revenue (\$ Million), Price (USD/Unit)

and Gross Margin (2019-2024)

Table 143. Origami Main Business

Table 144. Origami Latest Developments

Table 145. Seville Classics Basic Information, Kitchen Carts Manufacturing Base, Sales Area and Its Competitors

Table 146. Seville Classics Kitchen Carts Product Portfolios and Specifications

Table 147. Seville Classics Kitchen Carts Sales (K Units), Revenue (\$ Million), Price

(USD/Unit) and Gross Margin (2019-2024)

Table 148. Seville Classics Main Business

Table 149. Seville Classics Latest Developments

Table 150. Trinity Basic Information, Kitchen Carts Manufacturing Base, Sales Area and



Its Competitors

Table 151. Trinity Kitchen Carts Product Portfolios and Specifications

Table 152. Trinity Kitchen Carts Sales (K Units), Revenue (\$ Million), Price (USD/Unit) and Gross Margin (2019-2024)

Table 153. Trinity Main Business

Table 154. Trinity Latest Developments

Table 155. Wenko Basic Information, Kitchen Carts Manufacturing Base, Sales Area and Its Competitors

Table 156. Wenko Kitchen Carts Product Portfolios and Specifications

Table 157. Wenko Kitchen Carts Sales (K Units), Revenue (\$ Million), Price (USD/Unit) and Gross Margin (2019-2024)

Table 158. Wenko Main Business

Table 159. Wenko Latest Developments

Table 160. Dorel Living Basic Information, Kitchen Carts Manufacturing Base, Sales Area and Its Competitors

Table 161. Dorel Living Kitchen Carts Product Portfolios and Specifications

Table 162. Dorel Living Kitchen Carts Sales (K Units), Revenue (\$ Million), Price (USD/Unit) and Gross Margin (2019-2024)

Table 163. Dorel Living Main Business

Table 164. Dorel Living Latest Developments



List Of Figures

LIST OF FIGURES

- Figure 1. Picture of Kitchen Carts
- Figure 2. Kitchen Carts Report Years Considered
- Figure 3. Research Objectives
- Figure 4. Research Methodology
- Figure 5. Research Process and Data Source
- Figure 6. Global Kitchen Carts Sales Growth Rate 2019-2030 (K Units)
- Figure 7. Global Kitchen Carts Revenue Growth Rate 2019-2030 (\$ Millions)
- Figure 8. Kitchen Carts Sales by Region (2019, 2023 & 2030) & (\$ Millions)
- Figure 9. Product Picture of Wood
- Figure 10. Product Picture of Granite
- Figure 11. Product Picture of Metal
- Figure 12. Product Picture of Others
- Figure 13. Global Kitchen Carts Sales Market Share by Type in 2023
- Figure 14. Global Kitchen Carts Revenue Market Share by Type (2019-2024)
- Figure 15. Kitchen Carts Consumed in Commerical
- Figure 16. Global Kitchen Carts Market: Commerical (2019-2024) & (K Units)
- Figure 17. Kitchen Carts Consumed in Residential
- Figure 18. Global Kitchen Carts Market: Residential (2019-2024) & (K Units)
- Figure 19. Global Kitchen Carts Sales Market Share by Application (2023)
- Figure 20. Global Kitchen Carts Revenue Market Share by Application in 2023
- Figure 21. Kitchen Carts Sales Market by Company in 2023 (K Units)
- Figure 22. Global Kitchen Carts Sales Market Share by Company in 2023
- Figure 23. Kitchen Carts Revenue Market by Company in 2023 (\$ Million)
- Figure 24. Global Kitchen Carts Revenue Market Share by Company in 2023
- Figure 25. Global Kitchen Carts Sales Market Share by Geographic Region (2019-2024)
- Figure 26. Global Kitchen Carts Revenue Market Share by Geographic Region in 2023
- Figure 27. Americas Kitchen Carts Sales 2019-2024 (K Units)
- Figure 28. Americas Kitchen Carts Revenue 2019-2024 (\$ Millions)
- Figure 29. APAC Kitchen Carts Sales 2019-2024 (K Units)
- Figure 30. APAC Kitchen Carts Revenue 2019-2024 (\$ Millions)
- Figure 31. Europe Kitchen Carts Sales 2019-2024 (K Units)
- Figure 32. Europe Kitchen Carts Revenue 2019-2024 (\$ Millions)
- Figure 33. Middle East & Africa Kitchen Carts Sales 2019-2024 (K Units)
- Figure 34. Middle East & Africa Kitchen Carts Revenue 2019-2024 (\$ Millions)
- Figure 35. Americas Kitchen Carts Sales Market Share by Country in 2023



- Figure 36. Americas Kitchen Carts Revenue Market Share by Country in 2023
- Figure 37. Americas Kitchen Carts Sales Market Share by Type (2019-2024)
- Figure 38. Americas Kitchen Carts Sales Market Share by Application (2019-2024)
- Figure 39. United States Kitchen Carts Revenue Growth 2019-2024 (\$ Millions)
- Figure 40. Canada Kitchen Carts Revenue Growth 2019-2024 (\$ Millions)
- Figure 41. Mexico Kitchen Carts Revenue Growth 2019-2024 (\$ Millions)
- Figure 42. Brazil Kitchen Carts Revenue Growth 2019-2024 (\$ Millions)
- Figure 43. APAC Kitchen Carts Sales Market Share by Region in 2023
- Figure 44. APAC Kitchen Carts Revenue Market Share by Regions in 2023
- Figure 45. APAC Kitchen Carts Sales Market Share by Type (2019-2024)
- Figure 46. APAC Kitchen Carts Sales Market Share by Application (2019-2024)
- Figure 47. China Kitchen Carts Revenue Growth 2019-2024 (\$ Millions)
- Figure 48. Japan Kitchen Carts Revenue Growth 2019-2024 (\$ Millions)
- Figure 49. South Korea Kitchen Carts Revenue Growth 2019-2024 (\$ Millions)
- Figure 50. Southeast Asia Kitchen Carts Revenue Growth 2019-2024 (\$ Millions)
- Figure 51. India Kitchen Carts Revenue Growth 2019-2024 (\$ Millions)
- Figure 52. Australia Kitchen Carts Revenue Growth 2019-2024 (\$ Millions)
- Figure 53. China Taiwan Kitchen Carts Revenue Growth 2019-2024 (\$ Millions)
- Figure 54. Europe Kitchen Carts Sales Market Share by Country in 2023
- Figure 55. Europe Kitchen Carts Revenue Market Share by Country in 2023
- Figure 56. Europe Kitchen Carts Sales Market Share by Type (2019-2024)
- Figure 57. Europe Kitchen Carts Sales Market Share by Application (2019-2024)
- Figure 58. Germany Kitchen Carts Revenue Growth 2019-2024 (\$ Millions)
- Figure 59. France Kitchen Carts Revenue Growth 2019-2024 (\$ Millions)
- Figure 60. UK Kitchen Carts Revenue Growth 2019-2024 (\$ Millions)
- Figure 61. Italy Kitchen Carts Revenue Growth 2019-2024 (\$ Millions)
- Figure 62. Russia Kitchen Carts Revenue Growth 2019-2024 (\$ Millions)
- Figure 63. Middle East & Africa Kitchen Carts Sales Market Share by Country in 2023
- Figure 64. Middle East & Africa Kitchen Carts Revenue Market Share by Country in 2023
- Figure 65. Middle East & Africa Kitchen Carts Sales Market Share by Type (2019-2024)
- Figure 66. Middle East & Africa Kitchen Carts Sales Market Share by Application (2019-2024)
- Figure 67. Egypt Kitchen Carts Revenue Growth 2019-2024 (\$ Millions)
- Figure 68. South Africa Kitchen Carts Revenue Growth 2019-2024 (\$ Millions)
- Figure 69. Israel Kitchen Carts Revenue Growth 2019-2024 (\$ Millions)
- Figure 70. Turkey Kitchen Carts Revenue Growth 2019-2024 (\$ Millions)
- Figure 71. GCC Country Kitchen Carts Revenue Growth 2019-2024 (\$ Millions)
- Figure 72. Manufacturing Cost Structure Analysis of Kitchen Carts in 2023



- Figure 73. Manufacturing Process Analysis of Kitchen Carts
- Figure 74. Industry Chain Structure of Kitchen Carts
- Figure 75. Channels of Distribution
- Figure 76. Global Kitchen Carts Sales Market Forecast by Region (2025-2030)
- Figure 77. Global Kitchen Carts Revenue Market Share Forecast by Region (2025-2030)
- Figure 78. Global Kitchen Carts Sales Market Share Forecast by Type (2025-2030)
- Figure 79. Global Kitchen Carts Revenue Market Share Forecast by Type (2025-2030)
- Figure 80. Global Kitchen Carts Sales Market Share Forecast by Application (2025-2030)
- Figure 81. Global Kitchen Carts Revenue Market Share Forecast by Application (2025-2030)



I would like to order

Product name: Global Kitchen Carts Market Growth 2024-2030

Product link: https://marketpublishers.com/r/GBD8669BBD1EN.html

Price: US\$ 3,660.00 (Single User License / Electronic Delivery)

If you want to order Corporate License or Hard Copy, please, contact our Customer

Service:

info@marketpublishers.com

Payment

To pay by Credit Card (Visa, MasterCard, American Express, PayPal), please, click button on product page https://marketpublishers.com/r/GBD8669BBD1EN.html

To pay by Wire Transfer, please, fill in your contact details in the form below:

First name:	
Last name:	
Email:	
Company:	
Address:	
City:	
Zip code:	
Country:	
Tel:	
Fax:	
Your message:	
	**All fields are required
	Custumer signature

Please, note that by ordering from marketpublishers.com you are agreeing to our Terms & Conditions at https://marketpublishers.com/docs/terms.html

To place an order via fax simply print this form, fill in the information below and fax the completed form to +44 20 7900 3970