

# Global IT Leasing and Financing Market Growth (Status and Outlook) 2020-2025

https://marketpublishers.com/r/G58EE26C970EN.html

Date: November 2020

Pages: 136

Price: US\$ 3,660.00 (Single User License)

ID: G58EE26C970EN

# **Abstracts**

The report requires updating with new data and is sent in 48 hours after order is placed.

According to this study, over the next five years the IT Leasing and Financing market will register a 11.9%% CAGR in terms of revenue, the global market size will reach \$ 483060 million by 2025, from \$ 307760 million in 2019. In particular, this report presents the global revenue market share of key companies in IT Leasing and Financing business, shared in Chapter 3.

This report presents a comprehensive overview, market shares, and growth opportunities of IT Leasing and Financing market by product type, application, key manufacturers and key regions and countries.

This study specially analyses the impact of Covid-19 outbreak on the IT Leasing and Financing, covering the supply chain analysis, impact assessment to the IT Leasing and Financing market size growth rate in several scenarios, and the measures to be undertaken by IT Leasing and Financing companies in response to the COVID-19 epidemic.

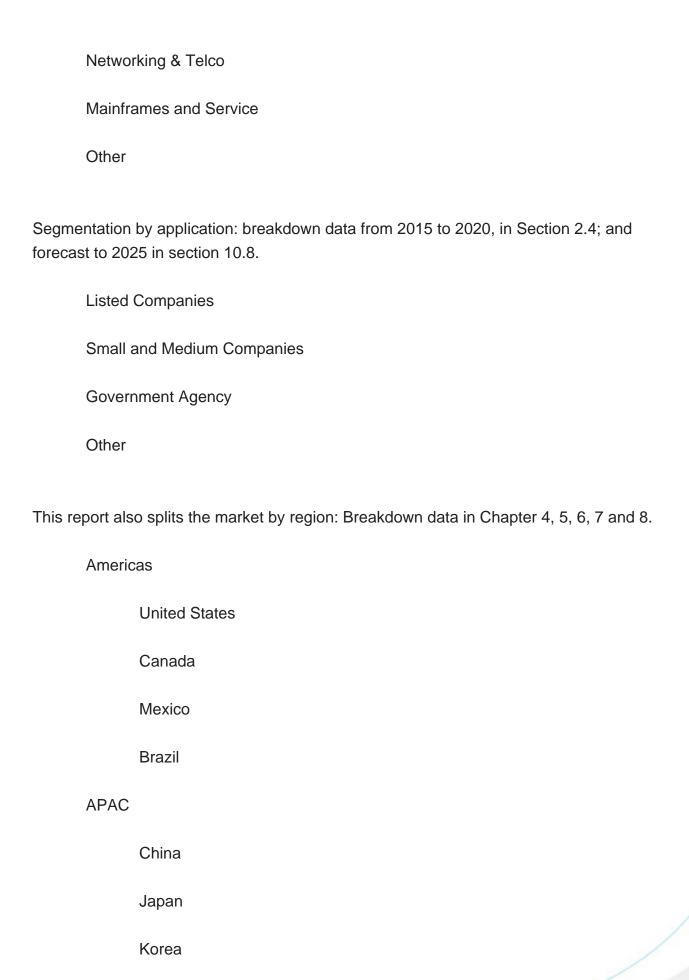
Segmentation by type: breakdown data from 2015 to 2020 in Section 2.3; and forecast to 2025 in section 10.7.

Packaged Software

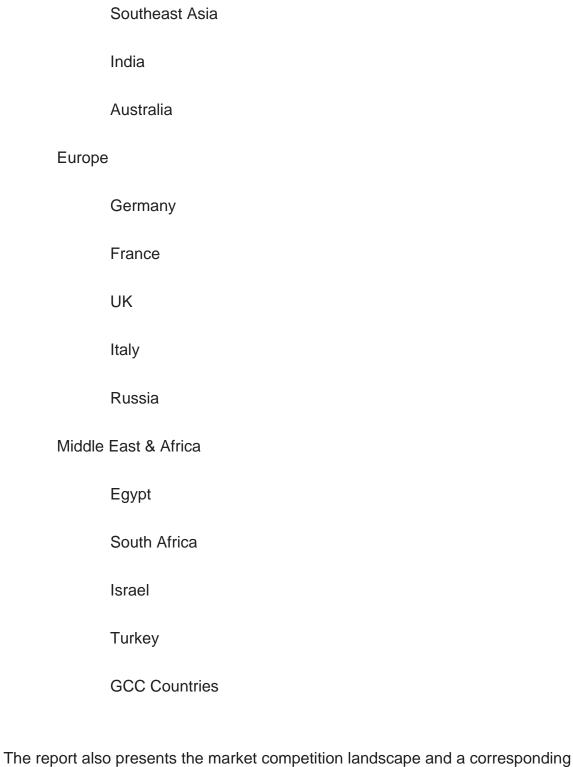
Server Systems

PCs & Smart Handhelds







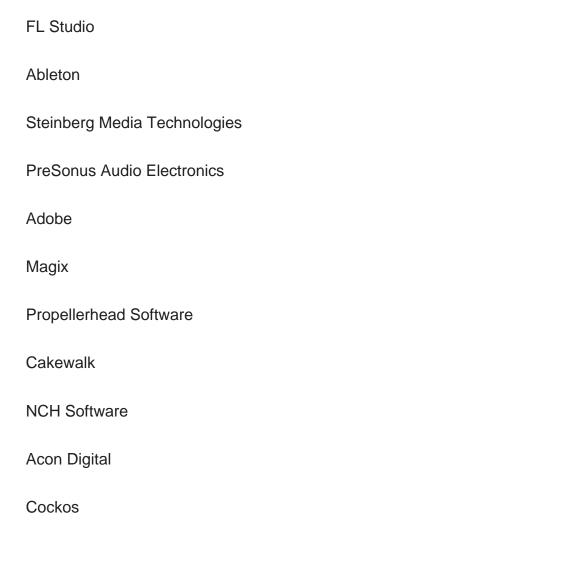


detailed analysis of the major vendor/manufacturers in the market. The key manufacturers covered in this report: Breakdown data in in Chapter 3.

Avid Technology

Apple





In addition, this report discusses the key drivers influencing market growth, opportunities, the challenges and the risks faced by key players and the market as a whole. It also analyzes key emerging trends and their impact on present and future development.

# Research objectives

To study and analyze the global IT Leasing and Financing market size by key regions/countries, type and application, history data from 2015 to 2019, and forecast to 2025.

To understand the structure of IT Leasing and Financing market by identifying its various subsegments.

Focuses on the key global IT Leasing and Financing players, to define, describe



and analyze the value, market share, market competition landscape, SWOT analysis and development plans in next few years.

To analyze the IT Leasing and Financing with respect to individual growth trends, future prospects, and their contribution to the total market.

To share detailed information about the key factors influencing the growth of the market (growth potential, opportunities, drivers, industry-specific challenges and risks).

To project the size of IT Leasing and Financing submarkets, with respect to key regions (along with their respective key countries).

To analyze competitive developments such as expansions, agreements, new product launches and acquisitions in the market.

To strategically profile the key players and comprehensively analyze their growth strategies.



# **Contents**

### 1 SCOPE OF THE REPORT

- 1.1 Market Introduction
- 1.2 Research Objectives
- 1.3 Years Considered
- 1.4 Market Research Methodology
- 1.5 Economic Indicators
- 1.6 Currency Considered

#### 2 EXECUTIVE SUMMARY

- 2.1 World Market Overview
  - 2.1.1 Global IT Leasing and Financing Market Size 2015-2025
- 2.1.2 IT Leasing and Financing Market Size CAGR by Region
- 2.2 IT Leasing and Financing Segment by Type
  - 2.2.1 Packaged Software
  - 2.2.2 Packaged Software
  - 2.2.3 PCs & Smart Handhelds
  - 2.2.4 Networking & Telco
  - 2.2.5 Mainframes and Service
  - 2.2.6 Other
- 2.3 IT Leasing and Financing Market Size by Type
  - 2.3.1 Global IT Leasing and Financing Market Size Market Share by Type (2015-2020)
  - 2.3.2 Global IT Leasing and Financing Market Size Growth Rate by Type (2015-2020)
- 2.4 IT Leasing and Financing Segment by Application
  - 2.4.1 Listed Companies
  - 2.4.2 Small and Medium Companies
  - 2.4.3 Government Agency
  - 2.4.4 Other
- 2.5 IT Leasing and Financing Market Size by Application
- 2.5.1 Global IT Leasing and Financing Market Size Market Share by Application (2015-2020)
- 2.5.2 Global IT Leasing and Financing Market Size Growth Rate by Application (2015-2020)

## 3 GLOBAL IT LEASING AND FINANCING BY PLAYERS



- 3.1 Global IT Leasing and Financing Market Size Market Share by Players
  - 3.1.1 Global IT Leasing and Financing Market Size by Players (2018-2020)
- 3.1.2 Global IT Leasing and Financing Market Size Market Share by Players (2018-2020)
- 3.2 Global IT Leasing and Financing Key Players Head office and Products Offered
- 3.3 Market Concentration Rate Analysis
  - 3.3.1 Competition Landscape Analysis
  - 3.3.2 Concentration Ratio (CR3, CR5 and CR10) (2018-2020)
- 3.4 New Products and Potential Entrants
- 3.5 Mergers & Acquisitions, Expansion

#### 4 IT LEASING AND FINANCING BY REGIONS

- 4.1 IT Leasing and Financing Market Size by Regions
- 4.2 Americas IT Leasing and Financing Market Size Growth
- 4.3 APAC IT Leasing and Financing Market Size Growth
- 4.4 Europe IT Leasing and Financing Market Size Growth
- 4.5 Middle East & Africa IT Leasing and Financing Market Size Growth

#### **5 AMERICAS**

- 5.1 Americas IT Leasing and Financing Market Size by Countries
- 5.2 Americas IT Leasing and Financing Market Size by Type
- 5.3 Americas IT Leasing and Financing Market Size by Application
- 5.4 United States
- 5.5 Canada
- 5.6 Mexico
- 5.7 Key Economic Indicators of Few Americas Countries

#### 6 APAC

- 6.1 APAC IT Leasing and Financing Market Size by Regions
- 6.2 APAC IT Leasing and Financing Market Size by Type
- 6.3 APAC IT Leasing and Financing Market Size by Application
- 6.4 China
- 6.5 Japan
- 6.6 Korea
- 6.7 Southeast Asia
- 6.8 India



- 6.9 Australia
- 6.10 Key Economic Indicators of Few APAC Regions

# **7 EUROPE**

- 7.1 Europe IT Leasing and Financing by Countries
- 7.2 Europe IT Leasing and Financing Market Size by Type
- 7.3 Europe IT Leasing and Financing Market Size by Application
- 7.4 Germany
- 7.5 France
- 7.6 UK
- 7.7 Italy
- 7.8 Russia
- 7.9 Key Economic Indicators of Few Europe Countries

#### **8 MIDDLE EAST & AFRICA**

- 8.1 Middle East & Africa IT Leasing and Financing by Countries
- 8.2 Middle East & Africa IT Leasing and Financing Market Size by Type
- 8.3 Middle East & Africa IT Leasing and Financing Market Size by Application
- 8.4 Egypt
- 8.5 South Africa
- 8.6 Israel
- 8.7 Turkey
- 8.8 GCC Countries

# 9 MARKET DRIVERS, CHALLENGES AND TRENDS

- 9.1 Market Drivers and Impact
  - 9.1.1 Growing Demand from Key Regions
  - 9.1.2 Growing Demand from Key Applications and Potential Industries
- 9.2 Market Challenges and Impact
- 9.3 Market Trends

# 10 GLOBAL IT LEASING AND FINANCING MARKET FORECAST

- 10.1 Global IT Leasing and Financing Market Size Forecast (2021-2025)
- 10.2 Global IT Leasing and Financing Forecast by Regions
  - 10.2.1 Global IT Leasing and Financing Forecast by Regions (2021-2025)



- 10.2.2 Americas Market Forecast
- 10.2.3 APAC Market Forecast
- 10.2.4 Europe Market Forecast
- 10.2.5 Middle East & Africa Market Forecast
- 10.3 Americas Forecast by Countries
- 10.3.1 United States Market Forecast
- 10.3.2 Canada Market Forecast
- 10.3.3 Mexico Market Forecast
- 10.3.4 Brazil Market Forecast
- 10.4 APAC Forecast by Countries
  - 10.4.1 China Market Forecast
  - 10.4.2 Japan Market Forecast
  - 10.4.3 Korea Market Forecast
  - 10.4.4 Southeast Asia Market Forecast
  - 10.4.5 India Market Forecast
- 10.4.6 Australia Market Forecast
- 10.5 Europe Forecast by Countries
  - 10.5.1 Germany Market Forecast
  - 10.5.2 France Market Forecast
  - 10.5.3 UK Market Forecast
  - 10.5.4 Italy Market Forecast
  - 10.5.5 Russia Market Forecast
  - 10.5.6 Spain Market Forecast
- 10.6 Middle East & Africa Forecast by Countries
  - 10.6.1 Egypt Market Forecast
  - 10.6.2 South Africa Market Forecast
  - 10.6.3 Israel Market Forecast
  - 10.6.4 Turkey Market Forecast
  - 10.6.5 GCC Countries Market Forecast
- 10.7 Global IT Leasing and Financing Forecast by Type
- 10.8 Global IT Leasing and Financing Forecast by Application

# 11 KEY PLAYERS ANALYSIS

- 11.1 Avid Technology
  - 11.1.1 Company Details
  - 11.1.2 IT Leasing and Financing Product Offered
- 11.1.3 Avid Technology IT Leasing and Financing Revenue, Gross Margin and Market Share (2018-2020)



- 11.1.4 Main Business Overview
- 11.1.5 Avid Technology News
- 11.2 Apple
  - 11.2.1 Company Details
  - 11.2.2 IT Leasing and Financing Product Offered
- 11.2.3 Apple IT Leasing and Financing Revenue, Gross Margin and Market Share (2018-2020)
  - 11.2.4 Main Business Overview
  - 11.2.5 Apple News
- 11.3 FL Studio
  - 11.3.1 Company Details
  - 11.3.2 IT Leasing and Financing Product Offered
- 11.3.3 FL Studio IT Leasing and Financing Revenue, Gross Margin and Market Share (2018-2020)
  - 11.3.4 Main Business Overview
  - 11.3.5 FL Studio News
- 11.4 Ableton
  - 11.4.1 Company Details
  - 11.4.2 IT Leasing and Financing Product Offered
- 11.4.3 Ableton IT Leasing and Financing Revenue, Gross Margin and Market Share (2018-2020)
  - 11.4.4 Main Business Overview
  - 11.4.5 Ableton News
- 11.5 Steinberg Media Technologies
  - 11.5.1 Company Details
  - 11.5.2 IT Leasing and Financing Product Offered
- 11.5.3 Steinberg Media Technologies IT Leasing and Financing Revenue, Gross Margin and Market Share (2018-2020)
  - 11.5.4 Main Business Overview
  - 11.5.5 Steinberg Media Technologies News
- 11.6 PreSonus Audio Electronics
  - 11.6.1 Company Details
  - 11.6.2 IT Leasing and Financing Product Offered
- 11.6.3 PreSonus Audio Electronics IT Leasing and Financing Revenue, Gross Margin and Market Share (2018-2020)
  - 11.6.4 Main Business Overview
  - 11.6.5 PreSonus Audio Electronics News
- 11.7 Adobe
  - 11.7.1 Company Details



- 11.7.2 IT Leasing and Financing Product Offered
- 11.7.3 Adobe IT Leasing and Financing Revenue, Gross Margin and Market Share (2018-2020)
  - 11.7.4 Main Business Overview
  - 11.7.5 Adobe News
- 11.8 Magix
  - 11.8.1 Company Details
  - 11.8.2 IT Leasing and Financing Product Offered
- 11.8.3 Magix IT Leasing and Financing Revenue, Gross Margin and Market Share (2018-2020)
  - 11.8.4 Main Business Overview
  - 11.8.5 Magix News
- 11.9 Propellerhead Software
  - 11.9.1 Company Details
  - 11.9.2 IT Leasing and Financing Product Offered
- 11.9.3 Propellerhead Software IT Leasing and Financing Revenue, Gross Margin and Market Share (2018-2020)
  - 11.9.4 Main Business Overview
  - 11.9.5 Propellerhead Software News
- 11.10 Cakewalk
  - 11.10.1 Company Details
  - 11.10.2 IT Leasing and Financing Product Offered
- 11.10.3 Cakewalk IT Leasing and Financing Revenue, Gross Margin and Market Share (2018-2020)
  - 11.10.4 Main Business Overview
  - 11.10.5 Cakewalk News
- 11.11 NCH Software
- 11.12 Acon Digital
- 11.13 Cockos

# 12 RESEARCH FINDINGS AND CONCLUSION



# **List Of Tables**

#### LIST OF TABLES

- Table 1. Research Methodology
- Table 2. Data Source
- Table 3. IT Leasing and Financing Market Size CAGR by Region 2015-2025 (\$ Millions)
- Table 4. Major Players of Packaged Software
- Table 5. Major Players of Server Systems
- Table 6. Major Players of PCs & Smart Handhelds
- Table 7. Major Players of Networking & Telco
- Table 8. Major Players of Mainframes and Service
- Table 9. Major Players of Other
- Table 10. IT Leasing and Financing Market Size by Type (2014-2019) (\$ Millions)
- Table 11. Global IT Leasing and Financing Market Size Market Share by Type (2015-2020)
- Table 12. Global IT Leasing and Financing Market Size by Application (2015-2020) (\$ Millions)
- Table 13. Global IT Leasing and Financing Market Size Market Share by Application (2015-2020)
- Table 14. Global IT Leasing and Financing Revenue by Players (2018-2020) (\$ Millions)
- Table 15. Global IT Leasing and Financing Revenue Market Share by Players (2018-2020)
- Table 16. Global IT Leasing and Financing Key Players Head office and Products Offered
- Table 17. IT Leasing and Financing Concentration Ratio (CR3, CR5 and CR10) (2018-2020)
- Table 18. New Products and Potential Entrants
- Table 19. Mergers & Acquisitions, Expansion
- Table 20. Global IT Leasing and Financing Market Size by Regions 2015-2020 (\$ Millions)
- Table 21. Global IT Leasing and Financing Market Size Market Share by Regions 2015-2020
- Table 22. Americas IT Leasing and Financing Market Size by Countries (2015-2020) (\$ Millions)
- Table 23. Americas IT Leasing and Financing Market Size Market Share by Countries (2015-2020)
- Table 24. Americas IT Leasing and Financing Market Size by Type (2015-2020) (\$ Millions)



- Table 25. Americas IT Leasing and Financing Market Size Market Share by Type (2015-2020)
- Table 26. Americas IT Leasing and Financing Market Size by Application (2015-2020) (\$ Millions)
- Table 27. Americas IT Leasing and Financing Market Size Market Share by Application (2015-2020)
- Table 28. APAC IT Leasing and Financing Market Size by Regions (2015-2020) (\$ Millions)
- Table 29. APAC IT Leasing and Financing Market Size Market Share by Regions (2015-2020)
- Table 30. APAC IT Leasing and Financing Market Size by Type (2015-2020) (\$ Millions)
- Table 31. APAC IT Leasing and Financing Market Size Market Share by Type (2015-2020)
- Table 32. APAC IT Leasing and Financing Market Size by Application (2015-2020) (\$ Millions)
- Table 33. APAC IT Leasing and Financing Market Size Market Share by Application (2015-2020)
- Table 34. Europe IT Leasing and Financing Market Size by Countries (2015-2020) (\$ Millions)
- Table 35. Europe IT Leasing and Financing Market Size Market Share by Countries (2015-2020)
- Table 36. Europe IT Leasing and Financing Market Size by Type (2015-2020) (\$ Millions)
- Table 37. Europe IT Leasing and Financing Market Size Market Share by Type (2015-2020)
- Table 38. Europe IT Leasing and Financing Market Size by Application (2015-2020) (\$ Millions)
- Table 39. Europe IT Leasing and Financing Market Size Market Share by Application (2015-2020)
- Table 40. Middle East & Africa IT Leasing and Financing Market Size by Countries (2015-2020) (\$ Millions)
- Table 41. Middle East & Africa IT Leasing and Financing Market Size Market Share by Countries (2015-2020)
- Table 42. Middle East & Africa IT Leasing and Financing Market Size by Type (2015-2020) (\$ Millions)
- Table 43. Middle East & Africa IT Leasing and Financing Market Size Market Share by Type (2015-2020)
- Table 44. Middle East & Africa IT Leasing and Financing Market Size by Application (2015-2020) (\$ Millions)



- Table 45. Middle East & Africa IT Leasing and Financing Market Size Market Share by Application (2015-2020)
- Table 46. Key and Potential Regions of IT Leasing and Financing
- Table 47. Key Application and Potential Industries of IT Leasing and Financing
- Table 48. Key Challenges of IT Leasing and Financing
- Table 49. Key Trends of IT Leasing and Financing
- Table 50. Global IT Leasing and Financing Market Size Forecast by Regions (2021-2025) (\$ Millions)
- Table 51. Global IT Leasing and Financing Market Size Market Share Forecast by Regions
- Table 52. Global IT Leasing and Financing Market Size Forecast by Type (2021-2025) (\$ Millions)
- Table 53. Global IT Leasing and Financing Market Size Market Share Forecast by Type (2021-2025)
- Table 54. Global IT Leasing and Financing Market Size Forecast by Application (2021-2025) (\$ Millions)
- Table 55. Global IT Leasing and Financing Market Size Market Share Forecast by Application (2021-2025)
- Table 56. Avid Technology Details, Company Total Revenue (in \$ million), Head Office, IT Leasing and Financing Major Market Areas and Its Competitors
- Table 57. Avid Technology IT Leasing and Financing Product Offered
- Table 58. Avid Technology IT Leasing and Financing Revenue and Gross Margin (2018-2020E)
- Table 59. Avid Technology Main Business
- Table 60. Avid Technology Latest Developments
- Table 61. Apple Details, Company Total Revenue (in \$ million), Head Office, IT Leasing and Financing Major Market Areas and Its Competitors
- Table 62. Apple IT Leasing and Financing Product Offered
- Table 63. Apple Main Business
- Table 64. Apple IT Leasing and Financing Revenue and Gross Margin (2018-2020E)
- Table 65. Apple Latest Developments
- Table 66. FL Studio Details, Company Total Revenue (in \$ million), Head Office, IT
- Leasing and Financing Major Market Areas and Its Competitors
- Table 67. FL Studio IT Leasing and Financing Product Offered
- Table 68. FL Studio Main Business
- Table 69. FL Studio IT Leasing and Financing Revenue and Gross Margin (2018-2020E)
- Table 70. FL Studio Latest Developments
- Table 71. Ableton Details, Company Total Revenue (in \$ million), Head Office, IT



Leasing and Financing Major Market Areas and Its Competitors

Table 72. Ableton IT Leasing and Financing Product Offered

Table 73. Ableton Main Business

Table 74. Ableton IT Leasing and Financing Revenue and Gross Margin (2018-2020E)

Table 75. Ableton Latest Developments

Table 76. Steinberg Media Technologies Details, Company Total Revenue (in \$ million),

Head Office, IT Leasing and Financing Major Market Areas and Its Competitors

Table 77. Steinberg Media Technologies IT Leasing and Financing Product Offered

Table 78. Steinberg Media Technologies Main Business

Table 79. Steinberg Media Technologies IT Leasing and Financing Revenue and Gross Margin (2018-2020E)

Table 80. Steinberg Media Technologies Latest Developments

Table 81. PreSonus Audio Electronics Details, Company Total Revenue (in \$ million),

Head Office, IT Leasing and Financing Major Market Areas and Its Competitors

Table 82. PreSonus Audio Electronics IT Leasing and Financing Product Offered

Table 83. PreSonus Audio Electronics Main Business

Table 84. PreSonus Audio Electronics IT Leasing and Financing Revenue and Gross Margin (2018-2020E)

Table 85. PreSonus Audio Electronics Latest Developments

Table 86. Adobe Details, Company Total Revenue (in \$ million), Head Office, IT

Leasing and Financing Major Market Areas and Its Competitors

Table 87. Adobe IT Leasing and Financing Product Offered

Table 88. Adobe Main Business

Table 89. Adobe IT Leasing and Financing Revenue and Gross Margin (2018-2020E)

Table 90. Adobe Latest Developments

Table 91. Magix Details, Company Total Revenue (in \$ million), Head Office, IT Leasing and Financing Major Market Areas and Its Competitors

Table 92. Magix IT Leasing and Financing Product Offered

Table 93. Magix Main Business

Table 94. Magix IT Leasing and Financing Revenue and Gross Margin (2018-2020E)

Table 95. Magix Latest Developments

Table 96. Propellerhead Software Details, Company Total Revenue (in \$ million), Head

Office, IT Leasing and Financing Major Market Areas and Its Competitors

Table 97. Propellerhead Software IT Leasing and Financing Product Offered

Table 98. Propellerhead Software Main Business

Table 99. Propellerhead Software IT Leasing and Financing Revenue and Gross Margin (2018-2020E)

Table 100. Propellerhead Software Latest Developments

Table 101. Cakewalk Details, Company Total Revenue (in \$ million), Head Office, IT



Leasing and Financing Major Market Areas and Its Competitors

Table 102. Cakewalk IT Leasing and Financing Product Offered

Table 103. Cakewalk Main Business

Table 104. Cakewalk IT Leasing and Financing Revenue and Gross Margin (2018-2020E)

Table 105. Cakewalk Latest Developments

Table 106. NCH Software Details, Company Total Revenue (in \$ million), Head Office,

IT Leasing and Financing Major Market Areas and Its Competitors

Table 107. Acon Digital Details, Company Total Revenue (in \$ million), Head Office, IT

Leasing and Financing Major Market Areas and Its Competitors

Table 108. Cockos Details, Company Total Revenue (in \$ million), Head Office, IT

Leasing and Financing Major Market Areas and Its Competitors



# **List Of Figures**

### LIST OF FIGURES

- Figure 1. IT Leasing and Financing Report Years Considered
- Figure 2. Market Research Methodology
- Figure 3. Global IT Leasing and Financing Market Size Growth Rate 2015-2025 (\$ Millions)
- Figure 4. Global IT Leasing and Financing Market Size Market Share by Type (2015-2020)
- Figure 5. Global Packaged Software Market Size Growth Rate
- Figure 6. Global Server Systems Market Size Growth Rate
- Figure 7. Global PCs & Smart Handhelds Market Size Growth Rate
- Figure 8. Global Networking & Telco Market Size Growth Rate
- Figure 9. Global Mainframes and Service Market Size Growth Rate
- Figure 10. Global Other Market Size Growth Rate
- Figure 11. IT Leasing and Financing in Listed Companies
- Figure 12. Global IT Leasing and Financing Market: Listed Companies (2015-2020) (\$ Millions)
- Figure 13. IT Leasing and Financing in Small and Medium Companies
- Figure 14. Global IT Leasing and Financing Market: Small and Medium Companies (2015-2020) (\$ Millions)
- Figure 15. IT Leasing and Financing in Government Agency
- Figure 16. Global IT Leasing and Financing Market: Government Agency (2015-2020) (\$ Millions)
- Figure 17. Global Government Agency YoY Growth (\$ Millions)
- Figure 18. IT Leasing and Financing in Other
- Figure 19. Global IT Leasing and Financing Market: Other (2015-2020) (\$ Millions)
- Figure 20. Global Other YoY Growth (\$ Millions)
- Figure 21. Global IT Leasing and Financing Market Size Market Share by Application in 2019
- Figure 22. Global IT Leasing and Financing Market Size Market Share by Regions 2015-2020
- Figure 23. Americas IT Leasing and Financing Market Size 2015-2020 (\$ Millions)
- Figure 24. APAC IT Leasing and Financing Market Size 2015-2020 (\$ Millions)
- Figure 25. Europe IT Leasing and Financing Market Size 2015-2020 (\$ Millions)
- Figure 26. Middle East & Africa IT Leasing and Financing Market Size 2015-2020 (\$ Millions)
- Figure 27. Americas IT Leasing and Financing Market Size Market Share by Countries



in 2019

- Figure 28. Americas IT Leasing and Financing Market Size Market Share by Type in 2019
- Figure 29. Americas IT Leasing and Financing Market Size Market Share by Application in 2019
- Figure 30. United States IT Leasing and Financing Market Size Growth 2015-2020 (\$ Millions)
- Figure 31. Canada IT Leasing and Financing Market Size Growth 2015-2020 (\$ Millions)
- Figure 32. Mexico IT Leasing and Financing Market Size Growth 2015-2020 (\$ Millions)
- Figure 33. APAC IT Leasing and Financing Market Size Market Share by Regions in 2019
- Figure 34. APAC IT Leasing and Financing Market Size Market Share by Type in 2019
- Figure 35. APAC IT Leasing and Financing Market Size Market Share by Application in 2019
- Figure 36. China IT Leasing and Financing Market Size Growth 2015-2020 (\$ Millions)
- Figure 37. Japan IT Leasing and Financing Market Size Growth 2015-2020 (\$ Millions)
- Figure 38. Korea IT Leasing and Financing Market Size Growth 2015-2020 (\$ Millions)
- Figure 39. Southeast Asia IT Leasing and Financing Market Size Growth 2015-2020 (\$ Millions)
- Figure 40. India IT Leasing and Financing Market Size Growth 2015-2020 (\$ Millions)
- Figure 41. Australia IT Leasing and Financing Market Size Growth 2015-2020 (\$ Millions)
- Figure 42. Europe IT Leasing and Financing Market Size Market Share by Countries in 2019
- Figure 43. Europe IT Leasing and Financing Market Size Market Share by Type in 2019
- Figure 44. Europe IT Leasing and Financing Market Size Market Share by Application in 2019
- Figure 45. Germany IT Leasing and Financing Market Size Growth 2015-2020 (\$ Millions)
- Figure 46. France IT Leasing and Financing Market Size Growth 2015-2020 (\$ Millions)
- Figure 47. UK IT Leasing and Financing Market Size Growth 2015-2020 (\$ Millions)
- Figure 48. Italy IT Leasing and Financing Market Size Growth 2015-2020 (\$ Millions)
- Figure 49. Russia IT Leasing and Financing Market Size Growth 2015-2020 (\$ Millions)
- Figure 50. Spain IT Leasing and Financing Market Size Growth 2015-2020 (\$ Millions)
- Figure 51. Middle East & Africa IT Leasing and Financing Market Size Market Share by Countries in 2019
- Figure 52. Middle East & Africa IT Leasing and Financing Market Size Market Share by Type in 2019



- Figure 53. Middle East & Africa IT Leasing and Financing Market Size Market Share by Application in 2019
- Figure 54. Egypt IT Leasing and Financing Market Size Growth 2015-2020 (\$ Millions)
- Figure 55. South Africa IT Leasing and Financing Market Size Growth 2015-2020 (\$ Millions)
- Figure 56. Israel IT Leasing and Financing Market Size Growth 2015-2020 (\$ Millions)
- Figure 57. Turkey IT Leasing and Financing Market Size Growth 2015-2020 (\$ Millions)
- Figure 58. GCC Countries IT Leasing and Financing Market Size Growth 2015-2020 (\$ Millions)
- Figure 59. Global IT Leasing and Financing arket Size Forecast (2021-2025) (\$ Millions)
- Figure 60. Americas IT Leasing and Financing Market Size 2021-2025 (\$ Millions)
- Figure 61. APAC IT Leasing and Financing Market Size 2021-2025 (\$ Millions)
- Figure 62. Europe IT Leasing and Financing Market Size 2021-2025 (\$ Millions)
- Figure 63. Middle East & Africa IT Leasing and Financing Market Size 2021-2025 (\$ Millions)
- Figure 64. United States IT Leasing and Financing Market Size 2021-2025 (\$ Millions)
- Figure 65. Canada IT Leasing and Financing Market Size 2021-2025 (\$ Millions)
- Figure 66. Mexico IT Leasing and Financing Market Size 2021-2025 (\$ Millions)
- Figure 67. Brazil IT Leasing and Financing Market Size 2021-2025 (\$ Millions)
- Figure 68. China IT Leasing and Financing Market Size 2021-2025 (\$ Millions)
- Figure 69. Japan IT Leasing and Financing Market Size 2021-2025 (\$ Millions)
- Figure 70. Korea IT Leasing and Financing Market Size 2021-2025 (\$ Millions)
- Figure 71. Southeast Asia IT Leasing and Financing Market Size 2021-2025 (\$ Millions)
- Figure 72. India IT Leasing and Financing Market Size 2021-2025 (\$ Millions)
- Figure 73. Australia IT Leasing and Financing Market Size 2021-2025 (\$ Millions)
- Figure 74. Germany IT Leasing and Financing Market Size 2021-2025 (\$ Millions)
- Figure 75. France IT Leasing and Financing Market Size 2021-2025 (\$ Millions)
- Figure 76. UK IT Leasing and Financing Market Size 2021-2025 (\$ Millions)
- Figure 77. Italy IT Leasing and Financing Market Size 2021-2025 (\$ Millions)
- Figure 78. Russia IT Leasing and Financing Market Size 2021-2025 (\$ Millions)
- Figure 79. Spain IT Leasing and Financing Market Size 2021-2025 (\$ Millions)
- Figure 80. Egypt IT Leasing and Financing Market Size 2021-2025 (\$ Millions)
- Figure 81. South Africa IT Leasing and Financing Market Size 2021-2025 (\$ Millions)
- Figure 82. Israel IT Leasing and Financing Market Size 2021-2025 (\$ Millions)
- Figure 83. Turkey IT Leasing and Financing Market Size 2021-2025 (\$ Millions)
- Figure 84. GCC Countries IT Leasing and Financing Market Size 2021-2025 (\$ Millions)



# I would like to order

Product name: Global IT Leasing and Financing Market Growth (Status and Outlook) 2020-2025

Product link: <a href="https://marketpublishers.com/r/G58EE26C970EN.html">https://marketpublishers.com/r/G58EE26C970EN.html</a>

Price: US\$ 3,660.00 (Single User License / Electronic Delivery)

If you want to order Corporate License or Hard Copy, please, contact our Customer

Service:

info@marketpublishers.com

# **Payment**

To pay by Credit Card (Visa, MasterCard, American Express, PayPal), please, click button on product page <a href="https://marketpublishers.com/r/G58EE26C970EN.html">https://marketpublishers.com/r/G58EE26C970EN.html</a>

To pay by Wire Transfer, please, fill in your contact details in the form below:

First name:	
Last name:	
Email:	
Company:	
Address:	
City:	
Zip code:	
Country:	
Tel:	
Fax:	
Your message:	
	**All fields are required
	Custumer signature

Please, note that by ordering from marketpublishers.com you are agreeing to our Terms & Conditions at <a href="https://marketpublishers.com/docs/terms.html">https://marketpublishers.com/docs/terms.html</a>

To place an order via fax simply print this form, fill in the information below and fax the completed form to +44 20 7900 3970