

Global Isopropyl Alcohol Wipe Market Growth 2024-2030

https://marketpublishers.com/r/GA0870F6CB25EN.html

Date: July 2024

Pages: 133

Price: US\$ 3,660.00 (Single User License)

ID: GA0870F6CB25EN

Abstracts

The report requires updating with new data and is sent in 48 hours after order is placed.

Isopropyl alcohol wipes, commonly known as IPA wipes, are pre-moistened wipes saturated with isopropyl alcohol solution. Isopropyl alcohol, also known as rubbing alcohol, is a widely used disinfectant and solvent known for its ability to kill a broad spectrum of microorganisms, including bacteria, viruses, and fungi. Isopropyl alcohol wipes are designed for various cleaning, disinfecting, and sanitizing applications in healthcare, laboratories, electronics manufacturing, pharmaceuticals, and general household use. These wipes are typically made from non-woven materials such as polyester or polypropylene, which are strong, absorbent, and lint-free. The isopropyl alcohol solution in the wipes acts as a disinfectant and evaporates quickly, leaving behind a clean and sanitized surface. Isopropyl alcohol wipes are convenient and easy to use, offering a quick and effective way to disinfect and sanitize surfaces, equipment, and instruments without the need for additional cleaning agents or rinsing. They are commonly used for wiping down surfaces in healthcare settings, disinfecting electronic devices and components, cleaning medical equipment, and sanitizing hands and skin. Additionally, isopropyl alcohol wipes are available in different sizes and packaging formats, including individual packets, canisters, and tubs, making them suitable for various applications and environments.

The global Isopropyl Alcohol Wipe market size is projected to grow from US\$ million in 2024 to US\$ million in 2030; it is expected to grow at a CAGR of %from 2024 to 2030.

LP Information, Inc. (LPI) 'newest research report, the "Isopropyl Alcohol Wipe Industry Forecast" looks at past sales and reviews total world Isopropyl Alcohol Wipe sales in 2023, providing a comprehensive analysis by region and market sector of projected



Isopropyl Alcohol Wipe sales for 2024 through 2030. With Isopropyl Alcohol Wipe sales broken down by region, market sector and sub-sector, this report provides a detailed analysis in US\$ millions of the world Isopropyl Alcohol Wipe industry.

This Insight Report provides a comprehensive analysis of the global Isopropyl Alcohol Wipe landscape and highlights key trends related to product segmentation, company formation, revenue, and market share, latest development, and M&A activity. This report also analyzes the strategies of leading global companies with a focus on Isopropyl Alcohol Wipe portfolios and capabilities, market entry strategies, market positions, and geographic footprints, to better understand these firms' unique position in an accelerating global Isopropyl Alcohol Wipe market.

This Insight Report evaluates the key market trends, drivers, and affecting factors shaping the global outlook for Isopropyl Alcohol Wipe and breaks down the forecast by Type, by Application, geography, and market size to highlight emerging pockets of opportunity. With a transparent methodology based on hundreds of bottom-up qualitative and quantitative market inputs, this study forecast offers a highly nuanced view of the current state and future trajectory in the global Isopropyl Alcohol Wipe.

United States market for Isopropyl Alcohol Wipe is estimated to increase from US\$ million in 2023 to US\$ million by 2030, at a CAGR of % from 2024 through 2030.

China market for Isopropyl Alcohol Wipe is estimated to increase from US\$ million in 2023 to US\$ million by 2030, at a CAGR of % from 2024 through 2030.

Europe market for Isopropyl Alcohol Wipe is estimated to increase from US\$ million in 2023 to US\$ million by 2030, at a CAGR of % from 2024 through 2030.

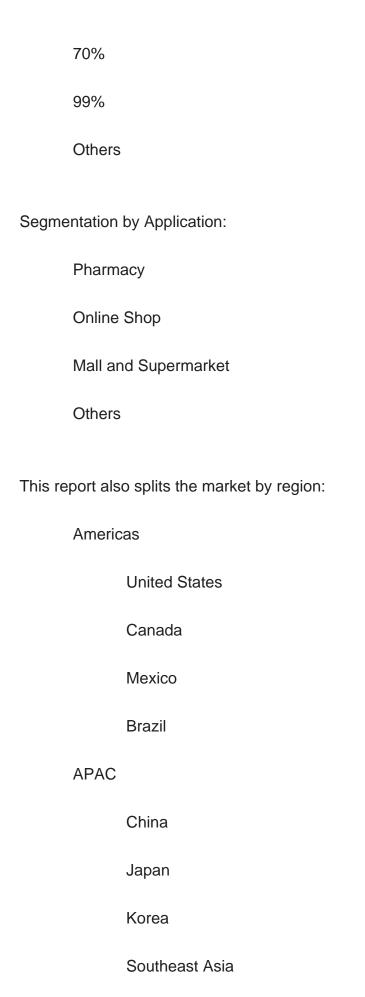
Global key Isopropyl Alcohol Wipe players cover Rite Aid, ITW, Walgreens, GAMA Healthcare, Chemtronics, etc. In terms of revenue, the global two largest companies occupied for a share nearly

% in 2023.

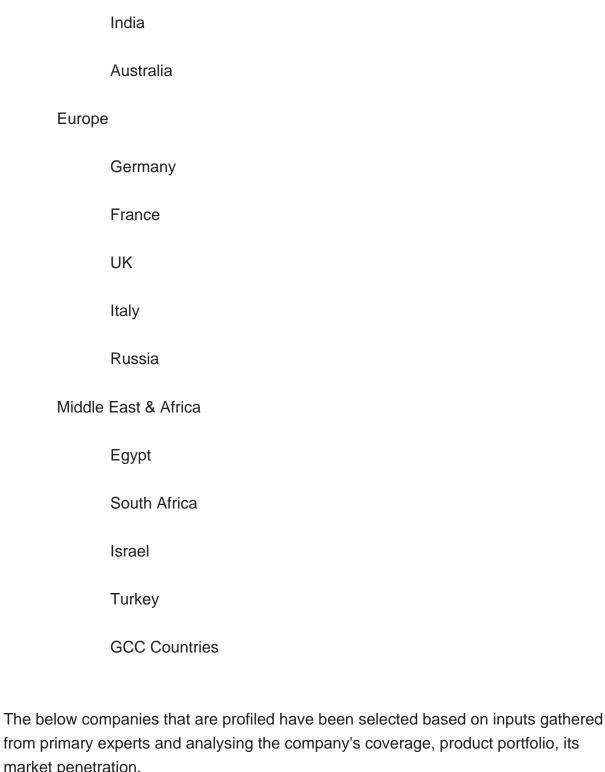
This report presents a comprehensive overview, market shares, and growth opportunities of Isopropyl Alcohol Wipe market by product type, application, key manufacturers and key regions and countries.

Segmentation by Type:









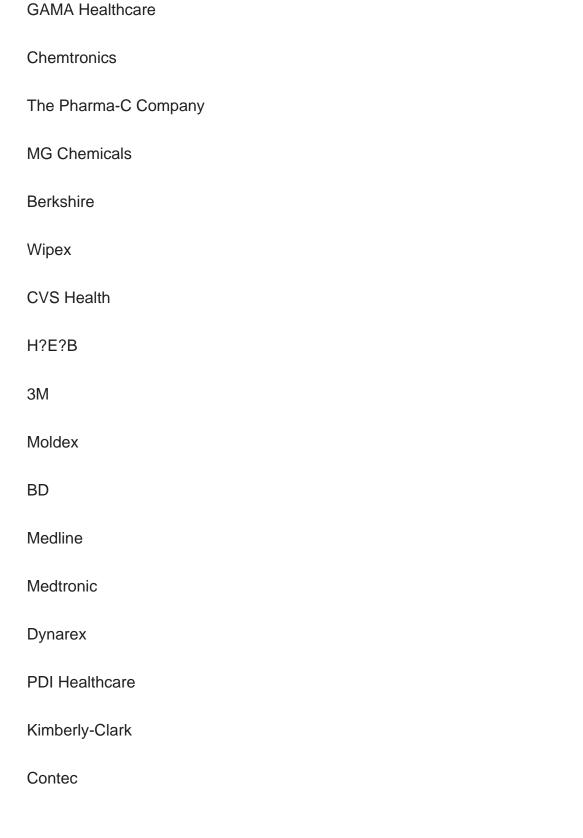
from primary experts and analysing the company's coverage, product portfolio, its market penetration.

Rite Aid

ITW

Walgreens





Key Questions Addressed in this Report

What is the 10-year outlook for the global Isopropyl Alcohol Wipe market?



What factors are driving Isopropyl Alcohol Wipe market growth, globally and by region?

Which technologies are poised for the fastest growth by market and region?

How do Isopropyl Alcohol Wipe market opportunities vary by end market size?

How does Isopropyl Alcohol Wipe break out by Type, by Application?



Contents

1 SCOPE OF THE REPORT

- 1.1 Market Introduction
- 1.2 Years Considered
- 1.3 Research Objectives
- 1.4 Market Research Methodology
- 1.5 Research Process and Data Source
- 1.6 Economic Indicators
- 1.7 Currency Considered
- 1.8 Market Estimation Caveats

2 EXECUTIVE SUMMARY

- 2.1 World Market Overview
 - 2.1.1 Global Isopropyl Alcohol Wipe Annual Sales 2019-2030
- 2.1.2 World Current & Future Analysis for Isopropyl Alcohol Wipe by Geographic Region, 2019, 2023 & 2030
- 2.1.3 World Current & Future Analysis for Isopropyl Alcohol Wipe by Country/Region, 2019, 2023 & 2030
- 2.2 Isopropyl Alcohol Wipe Segment by Type
 - 2.2.1 70%
 - 2.2.2 99%
 - 2.2.3 Others
- 2.3 Isopropyl Alcohol Wipe Sales by Type
 - 2.3.1 Global Isopropyl Alcohol Wipe Sales Market Share by Type (2019-2024)
 - 2.3.2 Global Isopropyl Alcohol Wipe Revenue and Market Share by Type (2019-2024)
 - 2.3.3 Global Isopropyl Alcohol Wipe Sale Price by Type (2019-2024)
- 2.4 Isopropyl Alcohol Wipe Segment by Application
 - 2.4.1 Pharmacy
 - 2.4.2 Online Shop
 - 2.4.3 Mall and Supermarket
 - 2.4.4 Others
- 2.5 Isopropyl Alcohol Wipe Sales by Application
 - 2.5.1 Global Isopropyl Alcohol Wipe Sale Market Share by Application (2019-2024)
- 2.5.2 Global Isopropyl Alcohol Wipe Revenue and Market Share by Application (2019-2024)
- 2.5.3 Global Isopropyl Alcohol Wipe Sale Price by Application (2019-2024)



3 GLOBAL BY COMPANY

- 3.1 Global Isopropyl Alcohol Wipe Breakdown Data by Company
 - 3.1.1 Global Isopropyl Alcohol Wipe Annual Sales by Company (2019-2024)
 - 3.1.2 Global Isopropyl Alcohol Wipe Sales Market Share by Company (2019-2024)
- 3.2 Global Isopropyl Alcohol Wipe Annual Revenue by Company (2019-2024)
 - 3.2.1 Global Isopropyl Alcohol Wipe Revenue by Company (2019-2024)
 - 3.2.2 Global Isopropyl Alcohol Wipe Revenue Market Share by Company (2019-2024)
- 3.3 Global Isopropyl Alcohol Wipe Sale Price by Company
- 3.4 Key Manufacturers Isopropyl Alcohol Wipe Producing Area Distribution, Sales Area, Product Type
- 3.4.1 Key Manufacturers Isopropyl Alcohol Wipe Product Location Distribution
- 3.4.2 Players Isopropyl Alcohol Wipe Products Offered
- 3.5 Market Concentration Rate Analysis
 - 3.5.1 Competition Landscape Analysis
 - 3.5.2 Concentration Ratio (CR3, CR5 and CR10) & (2019-2024)
- 3.6 New Products and Potential Entrants
- 3.7 Market M&A Activity & Strategy

4 WORLD HISTORIC REVIEW FOR ISOPROPYL ALCOHOL WIPE BY GEOGRAPHIC REGION

- 4.1 World Historic Isopropyl Alcohol Wipe Market Size by Geographic Region (2019-2024)
 - 4.1.1 Global Isopropyl Alcohol Wipe Annual Sales by Geographic Region (2019-2024)
- 4.1.2 Global Isopropyl Alcohol Wipe Annual Revenue by Geographic Region (2019-2024)
- 4.2 World Historic Isopropyl Alcohol Wipe Market Size by Country/Region (2019-2024)
 - 4.2.1 Global Isopropyl Alcohol Wipe Annual Sales by Country/Region (2019-2024)
 - 4.2.2 Global Isopropyl Alcohol Wipe Annual Revenue by Country/Region (2019-2024)
- 4.3 Americas Isopropyl Alcohol Wipe Sales Growth
- 4.4 APAC Isopropyl Alcohol Wipe Sales Growth
- 4.5 Europe Isopropyl Alcohol Wipe Sales Growth
- 4.6 Middle East & Africa Isopropyl Alcohol Wipe Sales Growth

5 AMERICAS

5.1 Americas Isopropyl Alcohol Wipe Sales by Country



- 5.1.1 Americas Isopropyl Alcohol Wipe Sales by Country (2019-2024)
- 5.1.2 Americas Isopropyl Alcohol Wipe Revenue by Country (2019-2024)
- 5.2 Americas Isopropyl Alcohol Wipe Sales by Type (2019-2024)
- 5.3 Americas Isopropyl Alcohol Wipe Sales by Application (2019-2024)
- 5.4 United States
- 5.5 Canada
- 5.6 Mexico
- 5.7 Brazil

6 APAC

- 6.1 APAC Isopropyl Alcohol Wipe Sales by Region
 - 6.1.1 APAC Isopropyl Alcohol Wipe Sales by Region (2019-2024)
- 6.1.2 APAC Isopropyl Alcohol Wipe Revenue by Region (2019-2024)
- 6.2 APAC Isopropyl Alcohol Wipe Sales by Type (2019-2024)
- 6.3 APAC Isopropyl Alcohol Wipe Sales by Application (2019-2024)
- 6.4 China
- 6.5 Japan
- 6.6 South Korea
- 6.7 Southeast Asia
- 6.8 India
- 6.9 Australia
- 6.10 China Taiwan

7 EUROPE

- 7.1 Europe Isopropyl Alcohol Wipe by Country
 - 7.1.1 Europe Isopropyl Alcohol Wipe Sales by Country (2019-2024)
 - 7.1.2 Europe Isopropyl Alcohol Wipe Revenue by Country (2019-2024)
- 7.2 Europe Isopropyl Alcohol Wipe Sales by Type (2019-2024)
- 7.3 Europe Isopropyl Alcohol Wipe Sales by Application (2019-2024)
- 7.4 Germany
- 7.5 France
- 7.6 UK
- 7.7 Italy
- 7.8 Russia

8 MIDDLE EAST & AFRICA



- 8.1 Middle East & Africa Isopropyl Alcohol Wipe by Country
 - 8.1.1 Middle East & Africa Isopropyl Alcohol Wipe Sales by Country (2019-2024)
 - 8.1.2 Middle East & Africa Isopropyl Alcohol Wipe Revenue by Country (2019-2024)
- 8.2 Middle East & Africa Isopropyl Alcohol Wipe Sales by Type (2019-2024)
- 8.3 Middle East & Africa Isopropyl Alcohol Wipe Sales by Application (2019-2024)
- 8.4 Egypt
- 8.5 South Africa
- 8.6 Israel
- 8.7 Turkev
- 8.8 GCC Countries

9 MARKET DRIVERS, CHALLENGES AND TRENDS

- 9.1 Market Drivers & Growth Opportunities
- 9.2 Market Challenges & Risks
- 9.3 Industry Trends

10 MANUFACTURING COST STRUCTURE ANALYSIS

- 10.1 Raw Material and Suppliers
- 10.2 Manufacturing Cost Structure Analysis of Isopropyl Alcohol Wipe
- 10.3 Manufacturing Process Analysis of Isopropyl Alcohol Wipe
- 10.4 Industry Chain Structure of Isopropyl Alcohol Wipe

11 MARKETING, DISTRIBUTORS AND CUSTOMER

- 11.1 Sales Channel
 - 11.1.1 Direct Channels
 - 11.1.2 Indirect Channels
- 11.2 Isopropyl Alcohol Wipe Distributors
- 11.3 Isopropyl Alcohol Wipe Customer

12 WORLD FORECAST REVIEW FOR ISOPROPYL ALCOHOL WIPE BY GEOGRAPHIC REGION

- 12.1 Global Isopropyl Alcohol Wipe Market Size Forecast by Region
 - 12.1.1 Global Isopropyl Alcohol Wipe Forecast by Region (2025-2030)
- 12.1.2 Global Isopropyl Alcohol Wipe Annual Revenue Forecast by Region (2025-2030)



- 12.2 Americas Forecast by Country (2025-2030)
- 12.3 APAC Forecast by Region (2025-2030)
- 12.4 Europe Forecast by Country (2025-2030)
- 12.5 Middle East & Africa Forecast by Country (2025-2030)
- 12.6 Global Isopropyl Alcohol Wipe Forecast by Type (2025-2030)
- 12.7 Global Isopropyl Alcohol Wipe Forecast by Application (2025-2030)

13 KEY PLAYERS ANALYSIS

- 13.1 Rite Aid
 - 13.1.1 Rite Aid Company Information
 - 13.1.2 Rite Aid Isopropyl Alcohol Wipe Product Portfolios and Specifications
- 13.1.3 Rite Aid Isopropyl Alcohol Wipe Sales, Revenue, Price and Gross Margin (2019-2024)
 - 13.1.4 Rite Aid Main Business Overview
- 13.1.5 Rite Aid Latest Developments
- 13.2 ITW
 - 13.2.1 ITW Company Information
 - 13.2.2 ITW Isopropyl Alcohol Wipe Product Portfolios and Specifications
- 13.2.3 ITW Isopropyl Alcohol Wipe Sales, Revenue, Price and Gross Margin (2019-2024)
 - 13.2.4 ITW Main Business Overview
 - 13.2.5 ITW Latest Developments
- 13.3 Walgreens
 - 13.3.1 Walgreens Company Information
 - 13.3.2 Walgreens Isopropyl Alcohol Wipe Product Portfolios and Specifications
- 13.3.3 Walgreens Isopropyl Alcohol Wipe Sales, Revenue, Price and Gross Margin (2019-2024)
 - 13.3.4 Walgreens Main Business Overview
 - 13.3.5 Walgreens Latest Developments
- 13.4 GAMA Healthcare
 - 13.4.1 GAMA Healthcare Company Information
 - 13.4.2 GAMA Healthcare Isopropyl Alcohol Wipe Product Portfolios and Specifications
- 13.4.3 GAMA Healthcare Isopropyl Alcohol Wipe Sales, Revenue, Price and Gross
- Margin (2019-2024)
 - 13.4.4 GAMA Healthcare Main Business Overview
 - 13.4.5 GAMA Healthcare Latest Developments
- 13.5 Chemtronics
 - 13.5.1 Chemtronics Company Information



- 13.5.2 Chemtronics Isopropyl Alcohol Wipe Product Portfolios and Specifications
- 13.5.3 Chemtronics Isopropyl Alcohol Wipe Sales, Revenue, Price and Gross Margin (2019-2024)
 - 13.5.4 Chemtronics Main Business Overview
 - 13.5.5 Chemtronics Latest Developments
- 13.6 The Pharma-C Company
 - 13.6.1 The Pharma-C Company Company Information
- 13.6.2 The Pharma-C Company Isopropyl Alcohol Wipe Product Portfolios and Specifications
- 13.6.3 The Pharma-C Company Isopropyl Alcohol Wipe Sales, Revenue, Price and Gross Margin (2019-2024)
 - 13.6.4 The Pharma-C Company Main Business Overview
 - 13.6.5 The Pharma-C Company Latest Developments
- 13.7 MG Chemicals
 - 13.7.1 MG Chemicals Company Information
 - 13.7.2 MG Chemicals Isopropyl Alcohol Wipe Product Portfolios and Specifications
- 13.7.3 MG Chemicals Isopropyl Alcohol Wipe Sales, Revenue, Price and Gross Margin (2019-2024)
 - 13.7.4 MG Chemicals Main Business Overview
 - 13.7.5 MG Chemicals Latest Developments
- 13.8 Berkshire
 - 13.8.1 Berkshire Company Information
 - 13.8.2 Berkshire Isopropyl Alcohol Wipe Product Portfolios and Specifications
- 13.8.3 Berkshire Isopropyl Alcohol Wipe Sales, Revenue, Price and Gross Margin (2019-2024)
 - 13.8.4 Berkshire Main Business Overview
 - 13.8.5 Berkshire Latest Developments
- 13.9 Wipex
 - 13.9.1 Wipex Company Information
 - 13.9.2 Wipex Isopropyl Alcohol Wipe Product Portfolios and Specifications
- 13.9.3 Wipex Isopropyl Alcohol Wipe Sales, Revenue, Price and Gross Margin (2019-2024)
 - 13.9.4 Wipex Main Business Overview
 - 13.9.5 Wipex Latest Developments
- 13.10 CVS Health
 - 13.10.1 CVS Health Company Information
 - 13.10.2 CVS Health Isopropyl Alcohol Wipe Product Portfolios and Specifications
- 13.10.3 CVS Health Isopropyl Alcohol Wipe Sales, Revenue, Price and Gross Margin (2019-2024)



- 13.10.4 CVS Health Main Business Overview
- 13.10.5 CVS Health Latest Developments
- 13.11 H?E?B
- 13.11.1 H?E?B Company Information
- 13.11.2 H?E?B Isopropyl Alcohol Wipe Product Portfolios and Specifications
- 13.11.3 H?E?B Isopropyl Alcohol Wipe Sales, Revenue, Price and Gross Margin (2019-2024)
 - 13.11.4 H?E?B Main Business Overview
 - 13.11.5 H?E?B Latest Developments
- 13.12 3M
- 13.12.1 3M Company Information
- 13.12.2 3M Isopropyl Alcohol Wipe Product Portfolios and Specifications
- 13.12.3 3M Isopropyl Alcohol Wipe Sales, Revenue, Price and Gross Margin (2019-2024)
 - 13.12.4 3M Main Business Overview
 - 13.12.5 3M Latest Developments
- 13.13 Moldex
 - 13.13.1 Moldex Company Information
 - 13.13.2 Moldex Isopropyl Alcohol Wipe Product Portfolios and Specifications
- 13.13.3 Moldex Isopropyl Alcohol Wipe Sales, Revenue, Price and Gross Margin (2019-2024)
 - 13.13.4 Moldex Main Business Overview
 - 13.13.5 Moldex Latest Developments
- 13.14 BD
- 13.14.1 BD Company Information
- 13.14.2 BD Isopropyl Alcohol Wipe Product Portfolios and Specifications
- 13.14.3 BD Isopropyl Alcohol Wipe Sales, Revenue, Price and Gross Margin (2019-2024)
 - 13.14.4 BD Main Business Overview
 - 13.14.5 BD Latest Developments
- 13.15 Medline
 - 13.15.1 Medline Company Information
 - 13.15.2 Medline Isopropyl Alcohol Wipe Product Portfolios and Specifications
- 13.15.3 Medline Isopropyl Alcohol Wipe Sales, Revenue, Price and Gross Margin (2019-2024)
 - 13.15.4 Medline Main Business Overview
 - 13.15.5 Medline Latest Developments
- 13.16 Medtronic
- 13.16.1 Medtronic Company Information



- 13.16.2 Medtronic Isopropyl Alcohol Wipe Product Portfolios and Specifications
- 13.16.3 Medtronic Isopropyl Alcohol Wipe Sales, Revenue, Price and Gross Margin (2019-2024)
 - 13.16.4 Medtronic Main Business Overview
 - 13.16.5 Medtronic Latest Developments
- 13.17 Dynarex
 - 13.17.1 Dynarex Company Information
 - 13.17.2 Dynarex Isopropyl Alcohol Wipe Product Portfolios and Specifications
- 13.17.3 Dynarex Isopropyl Alcohol Wipe Sales, Revenue, Price and Gross Margin (2019-2024)
 - 13.17.4 Dynarex Main Business Overview
 - 13.17.5 Dynarex Latest Developments
- 13.18 PDI Healthcare
 - 13.18.1 PDI Healthcare Company Information
- 13.18.2 PDI Healthcare Isopropyl Alcohol Wipe Product Portfolios and Specifications
- 13.18.3 PDI Healthcare Isopropyl Alcohol Wipe Sales, Revenue, Price and Gross Margin (2019-2024)
 - 13.18.4 PDI Healthcare Main Business Overview
 - 13.18.5 PDI Healthcare Latest Developments
- 13.19 Kimberly-Clark
 - 13.19.1 Kimberly-Clark Company Information
 - 13.19.2 Kimberly-Clark Isopropyl Alcohol Wipe Product Portfolios and Specifications
- 13.19.3 Kimberly-Clark Isopropyl Alcohol Wipe Sales, Revenue, Price and Gross Margin (2019-2024)
 - 13.19.4 Kimberly-Clark Main Business Overview
 - 13.19.5 Kimberly-Clark Latest Developments
- 13.20 Contec
 - 13.20.1 Contec Company Information
 - 13.20.2 Contec Isopropyl Alcohol Wipe Product Portfolios and Specifications
- 13.20.3 Contec Isopropyl Alcohol Wipe Sales, Revenue, Price and Gross Margin (2019-2024)
 - 13.20.4 Contec Main Business Overview
 - 13.20.5 Contec Latest Developments

14 RESEARCH FINDINGS AND CONCLUSION



List Of Tables

LIST OF TABLES

- Table 1. Isopropyl Alcohol Wipe Annual Sales CAGR by Geographic Region (2019, 2023 & 2030) & (\$ millions)
- Table 2. Isopropyl Alcohol Wipe Annual Sales CAGR by Country/Region (2019, 2023 & 2030) & (\$ millions)
- Table 3. Major Players of 70%
- Table 4. Major Players of 99%
- Table 5. Major Players of Others
- Table 6. Global Isopropyl Alcohol Wipe Sales by Type (2019-2024) & (K Units)
- Table 7. Global Isopropyl Alcohol Wipe Sales Market Share by Type (2019-2024)
- Table 8. Global Isopropyl Alcohol Wipe Revenue by Type (2019-2024) & (\$ million)
- Table 9. Global Isopropyl Alcohol Wipe Revenue Market Share by Type (2019-2024)
- Table 10. Global Isopropyl Alcohol Wipe Sale Price by Type (2019-2024) & (US\$/Unit)
- Table 11. Global Isopropyl Alcohol Wipe Sale by Application (2019-2024) & (K Units)
- Table 12. Global Isopropyl Alcohol Wipe Sale Market Share by Application (2019-2024)
- Table 13. Global Isopropyl Alcohol Wipe Revenue by Application (2019-2024) & (\$million)
- Table 14. Global Isopropyl Alcohol Wipe Revenue Market Share by Application (2019-2024)
- Table 15. Global Isopropyl Alcohol Wipe Sale Price by Application (2019-2024) & (US\$/Unit)
- Table 16. Global Isopropyl Alcohol Wipe Sales by Company (2019-2024) & (K Units)
- Table 17. Global Isopropyl Alcohol Wipe Sales Market Share by Company (2019-2024)
- Table 18. Global Isopropyl Alcohol Wipe Revenue by Company (2019-2024) & (\$ millions)
- Table 19. Global Isopropyl Alcohol Wipe Revenue Market Share by Company (2019-2024)
- Table 20. Global Isopropyl Alcohol Wipe Sale Price by Company (2019-2024) & (US\$/Unit)
- Table 21. Key Manufacturers Isopropyl Alcohol Wipe Producing Area Distribution and Sales Area
- Table 22. Players Isopropyl Alcohol Wipe Products Offered
- Table 23. Isopropyl Alcohol Wipe Concentration Ratio (CR3, CR5 and CR10) & (2019-2024)
- Table 24. New Products and Potential Entrants
- Table 25. Market M&A Activity & Strategy



- Table 26. Global Isopropyl Alcohol Wipe Sales by Geographic Region (2019-2024) & (K Units)
- Table 27. Global Isopropyl Alcohol Wipe Sales Market Share Geographic Region (2019-2024)
- Table 28. Global Isopropyl Alcohol Wipe Revenue by Geographic Region (2019-2024) & (\$ millions)
- Table 29. Global Isopropyl Alcohol Wipe Revenue Market Share by Geographic Region (2019-2024)
- Table 30. Global Isopropyl Alcohol Wipe Sales by Country/Region (2019-2024) & (K Units)
- Table 31. Global Isopropyl Alcohol Wipe Sales Market Share by Country/Region (2019-2024)
- Table 32. Global Isopropyl Alcohol Wipe Revenue by Country/Region (2019-2024) & (\$ millions)
- Table 33. Global Isopropyl Alcohol Wipe Revenue Market Share by Country/Region (2019-2024)
- Table 34. Americas Isopropyl Alcohol Wipe Sales by Country (2019-2024) & (K Units)
- Table 35. Americas Isopropyl Alcohol Wipe Sales Market Share by Country (2019-2024)
- Table 36. Americas Isopropyl Alcohol Wipe Revenue by Country (2019-2024) & (\$ millions)
- Table 37. Americas Isopropyl Alcohol Wipe Sales by Type (2019-2024) & (K Units)
- Table 38. Americas Isopropyl Alcohol Wipe Sales by Application (2019-2024) & (K Units)
- Table 39. APAC Isopropyl Alcohol Wipe Sales by Region (2019-2024) & (K Units)
- Table 40. APAC Isopropyl Alcohol Wipe Sales Market Share by Region (2019-2024)
- Table 41. APAC Isopropyl Alcohol Wipe Revenue by Region (2019-2024) & (\$ millions)
- Table 42. APAC Isopropyl Alcohol Wipe Sales by Type (2019-2024) & (K Units)
- Table 43. APAC Isopropyl Alcohol Wipe Sales by Application (2019-2024) & (K Units)
- Table 44. Europe Isopropyl Alcohol Wipe Sales by Country (2019-2024) & (K Units)
- Table 45. Europe Isopropyl Alcohol Wipe Revenue by Country (2019-2024) & (\$ millions)
- Table 46. Europe Isopropyl Alcohol Wipe Sales by Type (2019-2024) & (K Units)
- Table 47. Europe Isopropyl Alcohol Wipe Sales by Application (2019-2024) & (K Units)
- Table 48. Middle East & Africa Isopropyl Alcohol Wipe Sales by Country (2019-2024) & (K Units)
- Table 49. Middle East & Africa Isopropyl Alcohol Wipe Revenue Market Share by Country (2019-2024)
- Table 50. Middle East & Africa Isopropyl Alcohol Wipe Sales by Type (2019-2024) & (K Units)



- Table 51. Middle East & Africa Isopropyl Alcohol Wipe Sales by Application (2019-2024) & (K Units)
- Table 52. Key Market Drivers & Growth Opportunities of Isopropyl Alcohol Wipe
- Table 53. Key Market Challenges & Risks of Isopropyl Alcohol Wipe
- Table 54. Key Industry Trends of Isopropyl Alcohol Wipe
- Table 55. Isopropyl Alcohol Wipe Raw Material
- Table 56. Key Suppliers of Raw Materials
- Table 57. Isopropyl Alcohol Wipe Distributors List
- Table 58. Isopropyl Alcohol Wipe Customer List
- Table 59. Global Isopropyl Alcohol Wipe Sales Forecast by Region (2025-2030) & (K Units)
- Table 60. Global Isopropyl Alcohol Wipe Revenue Forecast by Region (2025-2030) & (\$ millions)
- Table 61. Americas Isopropyl Alcohol Wipe Sales Forecast by Country (2025-2030) & (K Units)
- Table 62. Americas Isopropyl Alcohol Wipe Annual Revenue Forecast by Country (2025-2030) & (\$ millions)
- Table 63. APAC Isopropyl Alcohol Wipe Sales Forecast by Region (2025-2030) & (K Units)
- Table 64. APAC Isopropyl Alcohol Wipe Annual Revenue Forecast by Region (2025-2030) & (\$ millions)
- Table 65. Europe Isopropyl Alcohol Wipe Sales Forecast by Country (2025-2030) & (K Units)
- Table 66. Europe Isopropyl Alcohol Wipe Revenue Forecast by Country (2025-2030) & (\$ millions)
- Table 67. Middle East & Africa Isopropyl Alcohol Wipe Sales Forecast by Country (2025-2030) & (K Units)
- Table 68. Middle East & Africa Isopropyl Alcohol Wipe Revenue Forecast by Country (2025-2030) & (\$ millions)
- Table 69. Global Isopropyl Alcohol Wipe Sales Forecast by Type (2025-2030) & (K Units)
- Table 70. Global Isopropyl Alcohol Wipe Revenue Forecast by Type (2025-2030) & (\$ millions)
- Table 71. Global Isopropyl Alcohol Wipe Sales Forecast by Application (2025-2030) & (K Units)
- Table 72. Global Isopropyl Alcohol Wipe Revenue Forecast by Application (2025-2030) & (\$ millions)
- Table 73. Rite Aid Basic Information, Isopropyl Alcohol Wipe Manufacturing Base, Sales Area and Its Competitors



Table 74. Rite Aid Isopropyl Alcohol Wipe Product Portfolios and Specifications

Table 75. Rite Aid Isopropyl Alcohol Wipe Sales (K Units), Revenue (\$ Million), Price (US\$/Unit) and Gross Margin (2019-2024)

Table 76. Rite Aid Main Business

Table 77. Rite Aid Latest Developments

Table 78. ITW Basic Information, Isopropyl Alcohol Wipe Manufacturing Base, Sales Area and Its Competitors

Table 79. ITW Isopropyl Alcohol Wipe Product Portfolios and Specifications

Table 80. ITW Isopropyl Alcohol Wipe Sales (K Units), Revenue (\$ Million), Price (US\$/Unit) and Gross Margin (2019-2024)

Table 81. ITW Main Business

Table 82. ITW Latest Developments

Table 83. Walgreens Basic Information, Isopropyl Alcohol Wipe Manufacturing Base,

Sales Area and Its Competitors

Table 84. Walgreens Isopropyl Alcohol Wipe Product Portfolios and Specifications

Table 85. Walgreens Isopropyl Alcohol Wipe Sales (K Units), Revenue (\$ Million), Price (US\$/Unit) and Gross Margin (2019-2024)

Table 86. Walgreens Main Business

Table 87. Walgreens Latest Developments

Table 88. GAMA Healthcare Basic Information, Isopropyl Alcohol Wipe Manufacturing

Base, Sales Area and Its Competitors

Table 89. GAMA Healthcare Isopropyl Alcohol Wipe Product Portfolios and Specifications

Table 90. GAMA Healthcare Isopropyl Alcohol Wipe Sales (K Units), Revenue (\$

Million), Price (US\$/Unit) and Gross Margin (2019-2024)

Table 91. GAMA Healthcare Main Business

Table 92. GAMA Healthcare Latest Developments

Table 93. Chemtronics Basic Information, Isopropyl Alcohol Wipe Manufacturing Base,

Sales Area and Its Competitors

Table 94. Chemtronics Isopropyl Alcohol Wipe Product Portfolios and Specifications

Table 95. Chemtronics Isopropyl Alcohol Wipe Sales (K Units), Revenue (\$ Million),

Price (US\$/Unit) and Gross Margin (2019-2024)

Table 96. Chemtronics Main Business

Table 97. Chemtronics Latest Developments

Table 98. The Pharma-C Company Basic Information, Isopropyl Alcohol Wipe

Manufacturing Base, Sales Area and Its Competitors

Table 99. The Pharma-C Company Isopropyl Alcohol Wipe Product Portfolios and Specifications

Table 100. The Pharma-C Company Isopropyl Alcohol Wipe Sales (K Units), Revenue



(\$ Million), Price (US\$/Unit) and Gross Margin (2019-2024)

Table 101. The Pharma-C Company Main Business

Table 102. The Pharma-C Company Latest Developments

Table 103. MG Chemicals Basic Information, Isopropyl Alcohol Wipe Manufacturing

Base, Sales Area and Its Competitors

Table 104. MG Chemicals Isopropyl Alcohol Wipe Product Portfolios and Specifications

Table 105. MG Chemicals Isopropyl Alcohol Wipe Sales (K Units), Revenue (\$ Million),

Price (US\$/Unit) and Gross Margin (2019-2024)

Table 106. MG Chemicals Main Business

Table 107. MG Chemicals Latest Developments

Table 108. Berkshire Basic Information, Isopropyl Alcohol Wipe Manufacturing Base,

Sales Area and Its Competitors

Table 109. Berkshire Isopropyl Alcohol Wipe Product Portfolios and Specifications

Table 110. Berkshire Isopropyl Alcohol Wipe Sales (K Units), Revenue (\$ Million), Price

(US\$/Unit) and Gross Margin (2019-2024)

Table 111. Berkshire Main Business

Table 112. Berkshire Latest Developments

Table 113. Wipex Basic Information, Isopropyl Alcohol Wipe Manufacturing Base, Sales

Area and Its Competitors

Table 114. Wipex Isopropyl Alcohol Wipe Product Portfolios and Specifications

Table 115. Wipex Isopropyl Alcohol Wipe Sales (K Units), Revenue (\$ Million), Price

(US\$/Unit) and Gross Margin (2019-2024)

Table 116. Wipex Main Business

Table 117. Wipex Latest Developments

Table 118. CVS Health Basic Information, Isopropyl Alcohol Wipe Manufacturing Base,

Sales Area and Its Competitors

Table 119. CVS Health Isopropyl Alcohol Wipe Product Portfolios and Specifications

Table 120. CVS Health Isopropyl Alcohol Wipe Sales (K Units), Revenue (\$ Million),

Price (US\$/Unit) and Gross Margin (2019-2024)

Table 121. CVS Health Main Business

Table 122. CVS Health Latest Developments

Table 123. H?E?B Basic Information, Isopropyl Alcohol Wipe Manufacturing Base,

Sales Area and Its Competitors

Table 124. H?E?B Isopropyl Alcohol Wipe Product Portfolios and Specifications

Table 125. H?E?B Isopropyl Alcohol Wipe Sales (K Units), Revenue (\$ Million), Price

(US\$/Unit) and Gross Margin (2019-2024)

Table 126. H?E?B Main Business

Table 127. H?E?B Latest Developments

Table 128. 3M Basic Information, Isopropyl Alcohol Wipe Manufacturing Base, Sales



Area and Its Competitors

Table 129. 3M Isopropyl Alcohol Wipe Product Portfolios and Specifications

Table 130. 3M Isopropyl Alcohol Wipe Sales (K Units), Revenue (\$ Million), Price

(US\$/Unit) and Gross Margin (2019-2024)

Table 131. 3M Main Business

Table 132. 3M Latest Developments

Table 133. Moldex Basic Information, Isopropyl Alcohol Wipe Manufacturing Base,

Sales Area and Its Competitors

Table 134. Moldex Isopropyl Alcohol Wipe Product Portfolios and Specifications

Table 135. Moldex Isopropyl Alcohol Wipe Sales (K Units), Revenue (\$ Million), Price

(US\$/Unit) and Gross Margin (2019-2024)

Table 136. Moldex Main Business

Table 137. Moldex Latest Developments

Table 138. BD Basic Information, Isopropyl Alcohol Wipe Manufacturing Base, Sales

Area and Its Competitors

Table 139. BD Isopropyl Alcohol Wipe Product Portfolios and Specifications

Table 140. BD Isopropyl Alcohol Wipe Sales (K Units), Revenue (\$ Million), Price

(US\$/Unit) and Gross Margin (2019-2024)

Table 141. BD Main Business

Table 142. BD Latest Developments

Table 143. Medline Basic Information, Isopropyl Alcohol Wipe Manufacturing Base.

Sales Area and Its Competitors

Table 144. Medline Isopropyl Alcohol Wipe Product Portfolios and Specifications

Table 145. Medline Isopropyl Alcohol Wipe Sales (K Units), Revenue (\$ Million), Price

(US\$/Unit) and Gross Margin (2019-2024)

Table 146. Medline Main Business

Table 147. Medline Latest Developments

Table 148. Medtronic Basic Information, Isopropyl Alcohol Wipe Manufacturing Base,

Sales Area and Its Competitors

Table 149. Medtronic Isopropyl Alcohol Wipe Product Portfolios and Specifications

Table 150. Medtronic Isopropyl Alcohol Wipe Sales (K Units), Revenue (\$ Million), Price

(US\$/Unit) and Gross Margin (2019-2024)

Table 151. Medtronic Main Business

Table 152. Medtronic Latest Developments

Table 153. Dynarex Basic Information, Isopropyl Alcohol Wipe Manufacturing Base,

Sales Area and Its Competitors

Table 154. Dynarex Isopropyl Alcohol Wipe Product Portfolios and Specifications

Table 155. Dynarex Isopropyl Alcohol Wipe Sales (K Units), Revenue (\$ Million), Price

(US\$/Unit) and Gross Margin (2019-2024)



Table 156. Dynarex Main Business

Table 157. Dynarex Latest Developments

Table 158. PDI Healthcare Basic Information, Isopropyl Alcohol Wipe Manufacturing

Base, Sales Area and Its Competitors

Table 159. PDI Healthcare Isopropyl Alcohol Wipe Product Portfolios and Specifications

Table 160. PDI Healthcare Isopropyl Alcohol Wipe Sales (K Units), Revenue (\$ Million),

Price (US\$/Unit) and Gross Margin (2019-2024)

Table 161. PDI Healthcare Main Business

Table 162. PDI Healthcare Latest Developments

Table 163. Kimberly-Clark Basic Information, Isopropyl Alcohol Wipe Manufacturing

Base, Sales Area and Its Competitors

Table 164. Kimberly-Clark Isopropyl Alcohol Wipe Product Portfolios and Specifications

Table 165. Kimberly-Clark Isopropyl Alcohol Wipe Sales (K Units), Revenue (\$ Million),

Price (US\$/Unit) and Gross Margin (2019-2024)

Table 166. Kimberly-Clark Main Business

Table 167. Kimberly-Clark Latest Developments

Table 168. Contec Basic Information, Isopropyl Alcohol Wipe Manufacturing Base,

Sales Area and Its Competitors

Table 169. Contec Isopropyl Alcohol Wipe Product Portfolios and Specifications

Table 170. Contec Isopropyl Alcohol Wipe Sales (K Units), Revenue (\$ Million), Price

(US\$/Unit) and Gross Margin (2019-2024)

Table 171. Contec Main Business

Table 172. Contec Latest Developments



List Of Figures

LIST OF FIGURES

- Figure 1. Picture of Isopropyl Alcohol Wipe
- Figure 2. Isopropyl Alcohol Wipe Report Years Considered
- Figure 3. Research Objectives
- Figure 4. Research Methodology
- Figure 5. Research Process and Data Source
- Figure 6. Global Isopropyl Alcohol Wipe Sales Growth Rate 2019-2030 (K Units)
- Figure 7. Global Isopropyl Alcohol Wipe Revenue Growth Rate 2019-2030 (\$ millions)
- Figure 8. Isopropyl Alcohol Wipe Sales by Geographic Region (2019, 2023 & 2030) & (\$ millions)
- Figure 9. Isopropyl Alcohol Wipe Sales Market Share by Country/Region (2023)
- Figure 10. Isopropyl Alcohol Wipe Sales Market Share by Country/Region (2019, 2023 & 2030)
- Figure 11. Product Picture of 70%
- Figure 12. Product Picture of 99%
- Figure 13. Product Picture of Others
- Figure 14. Global Isopropyl Alcohol Wipe Sales Market Share by Type in 2023
- Figure 15. Global Isopropyl Alcohol Wipe Revenue Market Share by Type (2019-2024)
- Figure 16. Isopropyl Alcohol Wipe Consumed in Pharmacy
- Figure 17. Global Isopropyl Alcohol Wipe Market: Pharmacy (2019-2024) & (K Units)
- Figure 18. Isopropyl Alcohol Wipe Consumed in Online Shop
- Figure 19. Global Isopropyl Alcohol Wipe Market: Online Shop (2019-2024) & (K Units)
- Figure 20. Isopropyl Alcohol Wipe Consumed in Mall and Supermarket
- Figure 21. Global Isopropyl Alcohol Wipe Market: Mall and Supermarket (2019-2024) & (K Units)
- Figure 22. Isopropyl Alcohol Wipe Consumed in Others
- Figure 23. Global Isopropyl Alcohol Wipe Market: Others (2019-2024) & (K Units)
- Figure 24. Global Isopropyl Alcohol Wipe Sale Market Share by Application (2023)
- Figure 25. Global Isopropyl Alcohol Wipe Revenue Market Share by Application in 2023
- Figure 26. Isopropyl Alcohol Wipe Sales by Company in 2023 (K Units)
- Figure 27. Global Isopropyl Alcohol Wipe Sales Market Share by Company in 2023
- Figure 28. Isopropyl Alcohol Wipe Revenue by Company in 2023 (\$ millions)
- Figure 29. Global Isopropyl Alcohol Wipe Revenue Market Share by Company in 2023
- Figure 30. Global Isopropyl Alcohol Wipe Sales Market Share by Geographic Region (2019-2024)
- Figure 31. Global Isopropyl Alcohol Wipe Revenue Market Share by Geographic Region



in 2023

- Figure 32. Americas Isopropyl Alcohol Wipe Sales 2019-2024 (K Units)
- Figure 33. Americas Isopropyl Alcohol Wipe Revenue 2019-2024 (\$ millions)
- Figure 34. APAC Isopropyl Alcohol Wipe Sales 2019-2024 (K Units)
- Figure 35. APAC Isopropyl Alcohol Wipe Revenue 2019-2024 (\$ millions)
- Figure 36. Europe Isopropyl Alcohol Wipe Sales 2019-2024 (K Units)
- Figure 37. Europe Isopropyl Alcohol Wipe Revenue 2019-2024 (\$ millions)
- Figure 38. Middle East & Africa Isopropyl Alcohol Wipe Sales 2019-2024 (K Units)
- Figure 39. Middle East & Africa Isopropyl Alcohol Wipe Revenue 2019-2024 (\$ millions)
- Figure 40. Americas Isopropyl Alcohol Wipe Sales Market Share by Country in 2023
- Figure 41. Americas Isopropyl Alcohol Wipe Revenue Market Share by Country (2019-2024)
- Figure 42. Americas Isopropyl Alcohol Wipe Sales Market Share by Type (2019-2024)
- Figure 43. Americas Isopropyl Alcohol Wipe Sales Market Share by Application (2019-2024)
- Figure 44. United States Isopropyl Alcohol Wipe Revenue Growth 2019-2024 (\$ millions)
- Figure 45. Canada Isopropyl Alcohol Wipe Revenue Growth 2019-2024 (\$ millions)
- Figure 46. Mexico Isopropyl Alcohol Wipe Revenue Growth 2019-2024 (\$ millions)
- Figure 47. Brazil Isopropyl Alcohol Wipe Revenue Growth 2019-2024 (\$ millions)
- Figure 48. APAC Isopropyl Alcohol Wipe Sales Market Share by Region in 2023
- Figure 49. APAC Isopropyl Alcohol Wipe Revenue Market Share by Region (2019-2024)
- Figure 50. APAC Isopropyl Alcohol Wipe Sales Market Share by Type (2019-2024)
- Figure 51. APAC Isopropyl Alcohol Wipe Sales Market Share by Application (2019-2024)
- Figure 52. China Isopropyl Alcohol Wipe Revenue Growth 2019-2024 (\$ millions)
- Figure 53. Japan Isopropyl Alcohol Wipe Revenue Growth 2019-2024 (\$ millions)
- Figure 54. South Korea Isopropyl Alcohol Wipe Revenue Growth 2019-2024 (\$ millions)
- Figure 55. Southeast Asia Isopropyl Alcohol Wipe Revenue Growth 2019-2024 (\$ millions)
- Figure 56. India Isopropyl Alcohol Wipe Revenue Growth 2019-2024 (\$ millions)
- Figure 57. Australia Isopropyl Alcohol Wipe Revenue Growth 2019-2024 (\$ millions)
- Figure 58. China Taiwan Isopropyl Alcohol Wipe Revenue Growth 2019-2024 (\$ millions)
- Figure 59. Europe Isopropyl Alcohol Wipe Sales Market Share by Country in 2023
- Figure 60. Europe Isopropyl Alcohol Wipe Revenue Market Share by Country (2019-2024)
- Figure 61. Europe Isopropyl Alcohol Wipe Sales Market Share by Type (2019-2024)



- Figure 62. Europe Isopropyl Alcohol Wipe Sales Market Share by Application (2019-2024)
- Figure 63. Germany Isopropyl Alcohol Wipe Revenue Growth 2019-2024 (\$ millions)
- Figure 64. France Isopropyl Alcohol Wipe Revenue Growth 2019-2024 (\$ millions)
- Figure 65. UK Isopropyl Alcohol Wipe Revenue Growth 2019-2024 (\$ millions)
- Figure 66. Italy Isopropyl Alcohol Wipe Revenue Growth 2019-2024 (\$ millions)
- Figure 67. Russia Isopropyl Alcohol Wipe Revenue Growth 2019-2024 (\$ millions)
- Figure 68. Middle East & Africa Isopropyl Alcohol Wipe Sales Market Share by Country (2019-2024)
- Figure 69. Middle East & Africa Isopropyl Alcohol Wipe Sales Market Share by Type (2019-2024)
- Figure 70. Middle East & Africa Isopropyl Alcohol Wipe Sales Market Share by Application (2019-2024)
- Figure 71. Egypt Isopropyl Alcohol Wipe Revenue Growth 2019-2024 (\$ millions)
- Figure 72. South Africa Isopropyl Alcohol Wipe Revenue Growth 2019-2024 (\$ millions)
- Figure 73. Israel Isopropyl Alcohol Wipe Revenue Growth 2019-2024 (\$ millions)
- Figure 74. Turkey Isopropyl Alcohol Wipe Revenue Growth 2019-2024 (\$ millions)
- Figure 75. GCC Countries Isopropyl Alcohol Wipe Revenue Growth 2019-2024 (\$ millions)
- Figure 76. Manufacturing Cost Structure Analysis of Isopropyl Alcohol Wipe in 2023
- Figure 77. Manufacturing Process Analysis of Isopropyl Alcohol Wipe
- Figure 78. Industry Chain Structure of Isopropyl Alcohol Wipe
- Figure 79. Channels of Distribution
- Figure 80. Global Isopropyl Alcohol Wipe Sales Market Forecast by Region (2025-2030)
- Figure 81. Global Isopropyl Alcohol Wipe Revenue Market Share Forecast by Region (2025-2030)
- Figure 82. Global Isopropyl Alcohol Wipe Sales Market Share Forecast by Type (2025-2030)
- Figure 83. Global Isopropyl Alcohol Wipe Revenue Market Share Forecast by Type (2025-2030)
- Figure 84. Global Isopropyl Alcohol Wipe Sales Market Share Forecast by Application (2025-2030)
- Figure 85. Global Isopropyl Alcohol Wipe Revenue Market Share Forecast by Application (2025-2030)



I would like to order

Product name: Global Isopropyl Alcohol Wipe Market Growth 2024-2030 Product link: https://marketpublishers.com/r/GA0870F6CB25EN.html

Price: US\$ 3,660.00 (Single User License / Electronic Delivery)

If you want to order Corporate License or Hard Copy, please, contact our Customer

Service:

info@marketpublishers.com

Payment

First name:

To pay by Credit Card (Visa, MasterCard, American Express, PayPal), please, click button on product page https://marketpublishers.com/r/GA0870F6CB25EN.html

To pay by Wire Transfer, please, fill in your contact details in the form below:

Last name:	
Email:	
Company:	
Address:	
City:	
Zip code:	
Country:	
Tel:	
Fax:	
Your message:	
	**All fields are required
	Custumer signature

To place an order via fax simply print this form, fill in the information below and fax the completed form to +44 20 7900 3970

& Conditions at https://marketpublishers.com/docs/terms.html

Please, note that by ordering from marketpublishers.com you are agreeing to our Terms