

## **Global ISO Chemical Pumps Market Growth 2024-2030**

https://marketpublishers.com/r/GA74ACCC1C79EN.html

Date: June 2024

Pages: 107

Price: US\$ 3,660.00 (Single User License)

ID: GA74ACCC1C79EN

## **Abstracts**

The report requires updating with new data and is sent in 48 hours after order is placed.

According to our LPI (LP Information) latest study, the global ISO Chemical Pumps market size was valued at US\$ 1083.9 million in 2023. With growing demand in downstream market, the ISO Chemical Pumps is forecast to a readjusted size of US\$ 1364.2 million by 2030 with a CAGR of 3.3% during review period.

The research report highlights the growth potential of the global ISO Chemical Pumps market. ISO Chemical Pumps are expected to show stable growth in the future market. However, product differentiation, reducing costs, and supply chain optimization remain crucial for the widespread adoption of ISO Chemical Pumps. Market players need to invest in research and development, forge strategic partnerships, and align their offerings with evolving consumer preferences to capitalize on the immense opportunities presented by the ISO Chemical Pumps market.

ISO Pumps are pumps that meet the standards of International Organization for Standardization (ISO)

Asia-Pacific is the fastest growing market.

Key Features:

The report on ISO Chemical Pumps market reflects various aspects and provide valuable insights into the industry.

Market Size and Growth: The research report provide an overview of the current size and growth of the ISO Chemical Pumps market. It may include historical data, market segmentation by Type (e.g., Horizontal ISO Pumps, Vertical ISO Pumps), and regional



#### breakdowns.

Market Drivers and Challenges: The report can identify and analyse the factors driving the growth of the ISO Chemical Pumps market, such as government regulations, environmental concerns, technological advancements, and changing consumer preferences. It can also highlight the challenges faced by the industry, including infrastructure limitations, range anxiety, and high upfront costs.

Competitive Landscape: The research report provides analysis of the competitive landscape within the ISO Chemical Pumps market. It includes profiles of key players, their market share, strategies, and product offerings. The report can also highlight emerging players and their potential impact on the market.

Technological Developments: The research report can delve into the latest technological developments in the ISO Chemical Pumps industry. This include advancements in ISO Chemical Pumps technology, ISO Chemical Pumps new entrants, ISO Chemical Pumps new investment, and other innovations that are shaping the future of ISO Chemical Pumps.

Downstream Procumbent Preference: The report can shed light on customer procumbent behaviour and adoption trends in the ISO Chemical Pumps market. It includes factors influencing customer ' purchasing decisions, preferences for ISO Chemical Pumps product.

Government Policies and Incentives: The research report analyse the impact of government policies and incentives on the ISO Chemical Pumps market. This may include an assessment of regulatory frameworks, subsidies, tax incentives, and other measures aimed at promoting ISO Chemical Pumps market. The report also evaluates the effectiveness of these policies in driving market growth.

Environmental Impact and Sustainability: The research report assess the environmental impact and sustainability aspects of the ISO Chemical Pumps market.

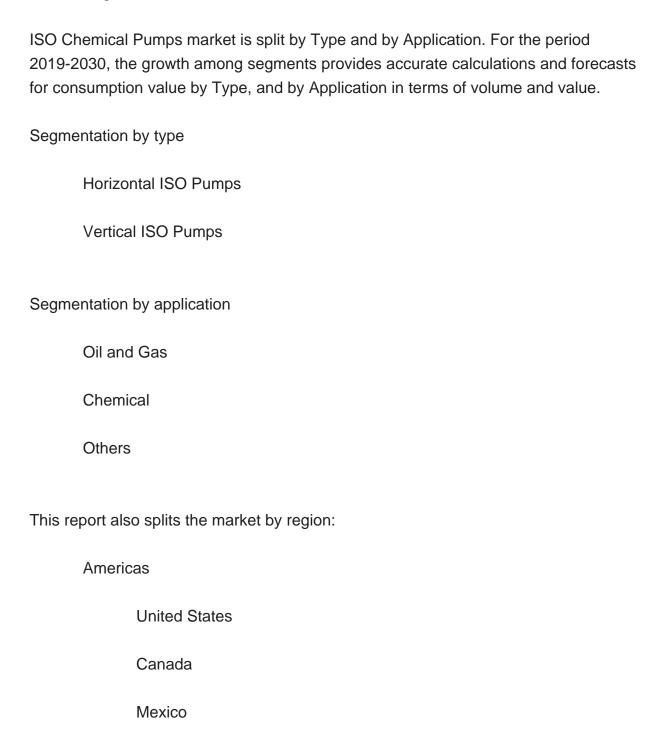
Market Forecasts and Future Outlook: Based on the analysis conducted, the research report provide market forecasts and outlook for the ISO Chemical Pumps industry. This includes projections of market size, growth rates, regional trends, and predictions on technological advancements and policy developments.

Recommendations and Opportunities: The report conclude with recommendations for



industry stakeholders, policymakers, and investors. It highlights potential opportunities for market players to capitalize on emerging trends, overcome challenges, and contribute to the growth and development of the ISO Chemical Pumps market.

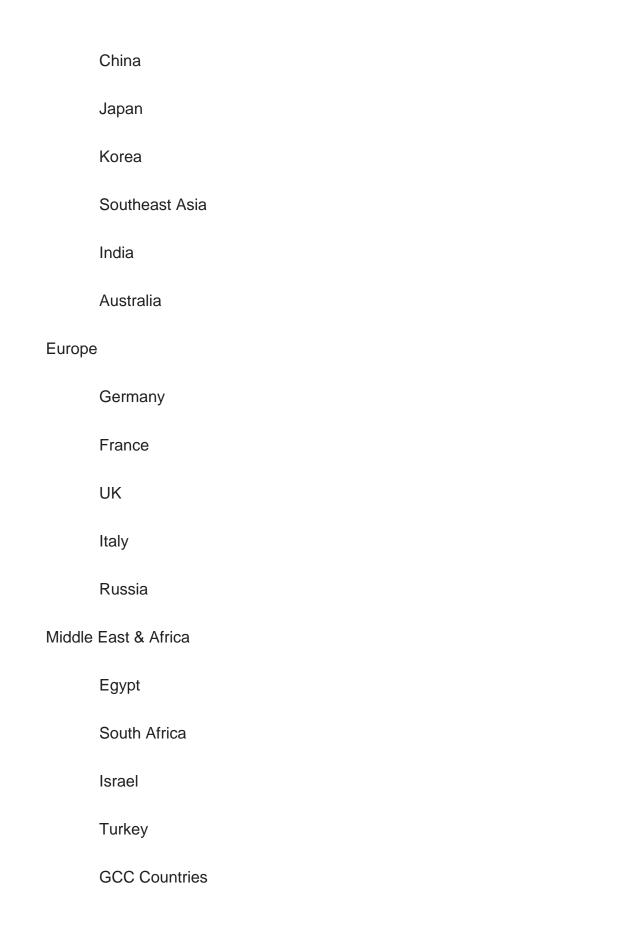
Market Segmentation:



**APAC** 

Brazil

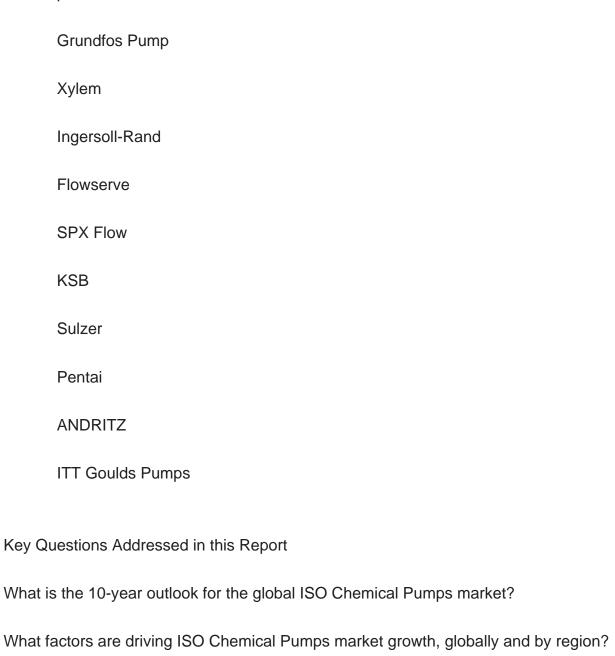




The below companies that are profiled have been selected based on inputs gathered



from primary experts and analyzing the company's coverage, product portfolio, its market penetration.



How do ISO Chemical Pumps market opportunities vary by end market size?

Which technologies are poised for the fastest growth by market and region?

How does ISO Chemical Pumps break out type, application?



## **Contents**

#### 1 SCOPE OF THE REPORT

- 1.1 Market Introduction
- 1.2 Years Considered
- 1.3 Research Objectives
- 1.4 Market Research Methodology
- 1.5 Research Process and Data Source
- 1.6 Economic Indicators
- 1.7 Currency Considered
- 1.8 Market Estimation Caveats

#### **2 EXECUTIVE SUMMARY**

- 2.1 World Market Overview
  - 2.1.1 Global ISO Chemical Pumps Annual Sales 2019-2030
- 2.1.2 World Current & Future Analysis for ISO Chemical Pumps by Geographic Region, 2019, 2023 & 2030
- 2.1.3 World Current & Future Analysis for ISO Chemical Pumps by Country/Region, 2019, 2023 & 2030
- 2.2 ISO Chemical Pumps Segment by Type
  - 2.2.1 Horizontal ISO Pumps
  - 2.2.2 Vertical ISO Pumps
- 2.3 ISO Chemical Pumps Sales by Type
  - 2.3.1 Global ISO Chemical Pumps Sales Market Share by Type (2019-2024)
  - 2.3.2 Global ISO Chemical Pumps Revenue and Market Share by Type (2019-2024)
  - 2.3.3 Global ISO Chemical Pumps Sale Price by Type (2019-2024)
- 2.4 ISO Chemical Pumps Segment by Application
  - 2.4.1 Oil and Gas
  - 2.4.2 Chemical
  - 2.4.3 Others
- 2.5 ISO Chemical Pumps Sales by Application
  - 2.5.1 Global ISO Chemical Pumps Sale Market Share by Application (2019-2024)
- 2.5.2 Global ISO Chemical Pumps Revenue and Market Share by Application (2019-2024)
  - 2.5.3 Global ISO Chemical Pumps Sale Price by Application (2019-2024)

#### 3 GLOBAL ISO CHEMICAL PUMPS BY COMPANY



- 3.1 Global ISO Chemical Pumps Breakdown Data by Company
  - 3.1.1 Global ISO Chemical Pumps Annual Sales by Company (2019-2024)
  - 3.1.2 Global ISO Chemical Pumps Sales Market Share by Company (2019-2024)
- 3.2 Global ISO Chemical Pumps Annual Revenue by Company (2019-2024)
  - 3.2.1 Global ISO Chemical Pumps Revenue by Company (2019-2024)
  - 3.2.2 Global ISO Chemical Pumps Revenue Market Share by Company (2019-2024)
- 3.3 Global ISO Chemical Pumps Sale Price by Company
- 3.4 Key Manufacturers ISO Chemical Pumps Producing Area Distribution, Sales Area, Product Type
  - 3.4.1 Key Manufacturers ISO Chemical Pumps Product Location Distribution
  - 3.4.2 Players ISO Chemical Pumps Products Offered
- 3.5 Market Concentration Rate Analysis
  - 3.5.1 Competition Landscape Analysis
  - 3.5.2 Concentration Ratio (CR3, CR5 and CR10) & (2019-2024)
- 3.6 New Products and Potential Entrants
- 3.7 Mergers & Acquisitions, Expansion

# 4 WORLD HISTORIC REVIEW FOR ISO CHEMICAL PUMPS BY GEOGRAPHIC REGION

- 4.1 World Historic ISO Chemical Pumps Market Size by Geographic Region (2019-2024)
  - 4.1.1 Global ISO Chemical Pumps Annual Sales by Geographic Region (2019-2024)
- 4.1.2 Global ISO Chemical Pumps Annual Revenue by Geographic Region (2019-2024)
- 4.2 World Historic ISO Chemical Pumps Market Size by Country/Region (2019-2024)
- 4.2.1 Global ISO Chemical Pumps Annual Sales by Country/Region (2019-2024)
- 4.2.2 Global ISO Chemical Pumps Annual Revenue by Country/Region (2019-2024)
- 4.3 Americas ISO Chemical Pumps Sales Growth
- 4.4 APAC ISO Chemical Pumps Sales Growth
- 4.5 Europe ISO Chemical Pumps Sales Growth
- 4.6 Middle East & Africa ISO Chemical Pumps Sales Growth

#### **5 AMERICAS**

- 5.1 Americas ISO Chemical Pumps Sales by Country
  - 5.1.1 Americas ISO Chemical Pumps Sales by Country (2019-2024)
  - 5.1.2 Americas ISO Chemical Pumps Revenue by Country (2019-2024)



- 5.2 Americas ISO Chemical Pumps Sales by Type
- 5.3 Americas ISO Chemical Pumps Sales by Application
- 5.4 United States
- 5.5 Canada
- 5.6 Mexico
- 5.7 Brazil

#### 6 APAC

- 6.1 APAC ISO Chemical Pumps Sales by Region
  - 6.1.1 APAC ISO Chemical Pumps Sales by Region (2019-2024)
  - 6.1.2 APAC ISO Chemical Pumps Revenue by Region (2019-2024)
- 6.2 APAC ISO Chemical Pumps Sales by Type
- 6.3 APAC ISO Chemical Pumps Sales by Application
- 6.4 China
- 6.5 Japan
- 6.6 South Korea
- 6.7 Southeast Asia
- 6.8 India
- 6.9 Australia
- 6.10 China Taiwan

#### **7 EUROPE**

- 7.1 Europe ISO Chemical Pumps by Country
  - 7.1.1 Europe ISO Chemical Pumps Sales by Country (2019-2024)
- 7.1.2 Europe ISO Chemical Pumps Revenue by Country (2019-2024)
- 7.2 Europe ISO Chemical Pumps Sales by Type
- 7.3 Europe ISO Chemical Pumps Sales by Application
- 7.4 Germany
- 7.5 France
- 7.6 UK
- 7.7 Italy
- 7.8 Russia

#### **8 MIDDLE EAST & AFRICA**

- 8.1 Middle East & Africa ISO Chemical Pumps by Country
  - 8.1.1 Middle East & Africa ISO Chemical Pumps Sales by Country (2019-2024)



- 8.1.2 Middle East & Africa ISO Chemical Pumps Revenue by Country (2019-2024)
- 8.2 Middle East & Africa ISO Chemical Pumps Sales by Type
- 8.3 Middle East & Africa ISO Chemical Pumps Sales by Application
- 8.4 Egypt
- 8.5 South Africa
- 8.6 Israel
- 8.7 Turkey
- 8.8 GCC Countries

### 9 MARKET DRIVERS, CHALLENGES AND TRENDS

- 9.1 Market Drivers & Growth Opportunities
- 9.2 Market Challenges & Risks
- 9.3 Industry Trends

#### 10 MANUFACTURING COST STRUCTURE ANALYSIS

- 10.1 Raw Material and Suppliers
- 10.2 Manufacturing Cost Structure Analysis of ISO Chemical Pumps
- 10.3 Manufacturing Process Analysis of ISO Chemical Pumps
- 10.4 Industry Chain Structure of ISO Chemical Pumps

## 11 MARKETING, DISTRIBUTORS AND CUSTOMER

- 11.1 Sales Channel
  - 11.1.1 Direct Channels
  - 11.1.2 Indirect Channels
- 11.2 ISO Chemical Pumps Distributors
- 11.3 ISO Chemical Pumps Customer

# 12 WORLD FORECAST REVIEW FOR ISO CHEMICAL PUMPS BY GEOGRAPHIC REGION

- 12.1 Global ISO Chemical Pumps Market Size Forecast by Region
  - 12.1.1 Global ISO Chemical Pumps Forecast by Region (2025-2030)
  - 12.1.2 Global ISO Chemical Pumps Annual Revenue Forecast by Region (2025-2030)
- 12.2 Americas Forecast by Country
- 12.3 APAC Forecast by Region
- 12.4 Europe Forecast by Country



- 12.5 Middle East & Africa Forecast by Country
- 12.6 Global ISO Chemical Pumps Forecast by Type
- 12.7 Global ISO Chemical Pumps Forecast by Application

#### 13 KEY PLAYERS ANALYSIS

- 13.1 Grundfos Pump
  - 13.1.1 Grundfos Pump Company Information
  - 13.1.2 Grundfos Pump ISO Chemical Pumps Product Portfolios and Specifications
- 13.1.3 Grundfos Pump ISO Chemical Pumps Sales, Revenue, Price and Gross Margin (2019-2024)
  - 13.1.4 Grundfos Pump Main Business Overview
  - 13.1.5 Grundfos Pump Latest Developments
- 13.2 Xylem
  - 13.2.1 Xylem Company Information
  - 13.2.2 Xylem ISO Chemical Pumps Product Portfolios and Specifications
- 13.2.3 Xylem ISO Chemical Pumps Sales, Revenue, Price and Gross Margin (2019-2024)
  - 13.2.4 Xylem Main Business Overview
  - 13.2.5 Xylem Latest Developments
- 13.3 Ingersoll-Rand
  - 13.3.1 Ingersoll-Rand Company Information
  - 13.3.2 Ingersoll-Rand ISO Chemical Pumps Product Portfolios and Specifications
- 13.3.3 Ingersoll-Rand ISO Chemical Pumps Sales, Revenue, Price and Gross Margin (2019-2024)
  - 13.3.4 Ingersoll-Rand Main Business Overview
  - 13.3.5 Ingersoll-Rand Latest Developments
- 13.4 Flowserve
  - 13.4.1 Flowserve Company Information
  - 13.4.2 Flowserve ISO Chemical Pumps Product Portfolios and Specifications
- 13.4.3 Flowserve ISO Chemical Pumps Sales, Revenue, Price and Gross Margin (2019-2024)
  - 13.4.4 Flowserve Main Business Overview
  - 13.4.5 Flowserve Latest Developments
- 13.5 SPX Flow
  - 13.5.1 SPX Flow Company Information
  - 13.5.2 SPX Flow ISO Chemical Pumps Product Portfolios and Specifications
- 13.5.3 SPX Flow ISO Chemical Pumps Sales, Revenue, Price and Gross Margin (2019-2024)



- 13.5.4 SPX Flow Main Business Overview
- 13.5.5 SPX Flow Latest Developments
- 13.6 KSB
  - 13.6.1 KSB Company Information
  - 13.6.2 KSB ISO Chemical Pumps Product Portfolios and Specifications
- 13.6.3 KSB ISO Chemical Pumps Sales, Revenue, Price and Gross Margin (2019-2024)
  - 13.6.4 KSB Main Business Overview
  - 13.6.5 KSB Latest Developments
- 13.7 Sulzer
- 13.7.1 Sulzer Company Information
- 13.7.2 Sulzer ISO Chemical Pumps Product Portfolios and Specifications
- 13.7.3 Sulzer ISO Chemical Pumps Sales, Revenue, Price and Gross Margin (2019-2024)
  - 13.7.4 Sulzer Main Business Overview
  - 13.7.5 Sulzer Latest Developments
- 13.8 Pentai
  - 13.8.1 Pentai Company Information
  - 13.8.2 Pentai ISO Chemical Pumps Product Portfolios and Specifications
- 13.8.3 Pentai ISO Chemical Pumps Sales, Revenue, Price and Gross Margin (2019-2024)
  - 13.8.4 Pentai Main Business Overview
  - 13.8.5 Pentai Latest Developments
- 13.9 ANDRITZ
  - 13.9.1 ANDRITZ Company Information
  - 13.9.2 ANDRITZ ISO Chemical Pumps Product Portfolios and Specifications
- 13.9.3 ANDRITZ ISO Chemical Pumps Sales, Revenue, Price and Gross Margin (2019-2024)
  - 13.9.4 ANDRITZ Main Business Overview
  - 13.9.5 ANDRITZ Latest Developments
- 13.10 ITT Goulds Pumps
  - 13.10.1 ITT Goulds Pumps Company Information
  - 13.10.2 ITT Goulds Pumps ISO Chemical Pumps Product Portfolios and Specifications
- 13.10.3 ITT Goulds Pumps ISO Chemical Pumps Sales, Revenue, Price and Gross Margin (2019-2024)
- 13.10.4 ITT Goulds Pumps Main Business Overview
- 13.10.5 ITT Goulds Pumps Latest Developments

#### 14 RESEARCH FINDINGS AND CONCLUSION







## **List Of Tables**

#### LIST OF TABLES

- Table 1. ISO Chemical Pumps Annual Sales CAGR by Geographic Region (2019, 2023 & 2030) & (\$ millions)
- Table 2. ISO Chemical Pumps Annual Sales CAGR by Country/Region (2019, 2023 & 2030) & (\$ millions)
- Table 3. Major Players of Horizontal ISO Pumps
- Table 4. Major Players of Vertical ISO Pumps
- Table 5. Global ISO Chemical Pumps Sales by Type (2019-2024) & (Units)
- Table 6. Global ISO Chemical Pumps Sales Market Share by Type (2019-2024)
- Table 7. Global ISO Chemical Pumps Revenue by Type (2019-2024) & (\$ million)
- Table 8. Global ISO Chemical Pumps Revenue Market Share by Type (2019-2024)
- Table 9. Global ISO Chemical Pumps Sale Price by Type (2019-2024) & (US\$/Unit)
- Table 10. Global ISO Chemical Pumps Sales by Application (2019-2024) & (Units)
- Table 11. Global ISO Chemical Pumps Sales Market Share by Application (2019-2024)
- Table 12. Global ISO Chemical Pumps Revenue by Application (2019-2024)
- Table 13. Global ISO Chemical Pumps Revenue Market Share by Application (2019-2024)
- Table 14. Global ISO Chemical Pumps Sale Price by Application (2019-2024) & (US\$/Unit)
- Table 15. Global ISO Chemical Pumps Sales by Company (2019-2024) & (Units)
- Table 16. Global ISO Chemical Pumps Sales Market Share by Company (2019-2024)
- Table 17. Global ISO Chemical Pumps Revenue by Company (2019-2024) (\$ Millions)
- Table 18. Global ISO Chemical Pumps Revenue Market Share by Company (2019-2024)
- Table 19. Global ISO Chemical Pumps Sale Price by Company (2019-2024) & (US\$/Unit)
- Table 20. Key Manufacturers ISO Chemical Pumps Producing Area Distribution and Sales Area
- Table 21. Players ISO Chemical Pumps Products Offered
- Table 22. ISO Chemical Pumps Concentration Ratio (CR3, CR5 and CR10) & (2019-2024)
- Table 23. New Products and Potential Entrants
- Table 24. Mergers & Acquisitions, Expansion
- Table 25. Global ISO Chemical Pumps Sales by Geographic Region (2019-2024) & (Units)
- Table 26. Global ISO Chemical Pumps Sales Market Share Geographic Region



(2019-2024)

- Table 27. Global ISO Chemical Pumps Revenue by Geographic Region (2019-2024) & (\$ millions)
- Table 28. Global ISO Chemical Pumps Revenue Market Share by Geographic Region (2019-2024)
- Table 29. Global ISO Chemical Pumps Sales by Country/Region (2019-2024) & (Units)
- Table 30. Global ISO Chemical Pumps Sales Market Share by Country/Region (2019-2024)
- Table 31. Global ISO Chemical Pumps Revenue by Country/Region (2019-2024) & (\$ millions)
- Table 32. Global ISO Chemical Pumps Revenue Market Share by Country/Region (2019-2024)
- Table 33. Americas ISO Chemical Pumps Sales by Country (2019-2024) & (Units)
- Table 34. Americas ISO Chemical Pumps Sales Market Share by Country (2019-2024)
- Table 35. Americas ISO Chemical Pumps Revenue by Country (2019-2024) & (\$ Millions)
- Table 36. Americas ISO Chemical Pumps Revenue Market Share by Country (2019-2024)
- Table 37. Americas ISO Chemical Pumps Sales by Type (2019-2024) & (Units)
- Table 38. Americas ISO Chemical Pumps Sales by Application (2019-2024) & (Units)
- Table 39. APAC ISO Chemical Pumps Sales by Region (2019-2024) & (Units)
- Table 40. APAC ISO Chemical Pumps Sales Market Share by Region (2019-2024)
- Table 41. APAC ISO Chemical Pumps Revenue by Region (2019-2024) & (\$ Millions)
- Table 42. APAC ISO Chemical Pumps Revenue Market Share by Region (2019-2024)
- Table 43. APAC ISO Chemical Pumps Sales by Type (2019-2024) & (Units)
- Table 44. APAC ISO Chemical Pumps Sales by Application (2019-2024) & (Units)
- Table 45. Europe ISO Chemical Pumps Sales by Country (2019-2024) & (Units)
- Table 46. Europe ISO Chemical Pumps Sales Market Share by Country (2019-2024)
- Table 47. Europe ISO Chemical Pumps Revenue by Country (2019-2024) & (\$ Millions)
- Table 48. Europe ISO Chemical Pumps Revenue Market Share by Country (2019-2024)
- Table 49. Europe ISO Chemical Pumps Sales by Type (2019-2024) & (Units)
- Table 50. Europe ISO Chemical Pumps Sales by Application (2019-2024) & (Units)
- Table 51. Middle East & Africa ISO Chemical Pumps Sales by Country (2019-2024) & (Units)
- Table 52. Middle East & Africa ISO Chemical Pumps Sales Market Share by Country (2019-2024)
- Table 53. Middle East & Africa ISO Chemical Pumps Revenue by Country (2019-2024) & (\$ Millions)
- Table 54. Middle East & Africa ISO Chemical Pumps Revenue Market Share by Country



(2019-2024)

Table 55. Middle East & Africa ISO Chemical Pumps Sales by Type (2019-2024) & (Units)

Table 56. Middle East & Africa ISO Chemical Pumps Sales by Application (2019-2024) & (Units)

Table 57. Key Market Drivers & Growth Opportunities of ISO Chemical Pumps

Table 58. Key Market Challenges & Risks of ISO Chemical Pumps

Table 59. Key Industry Trends of ISO Chemical Pumps

Table 60. ISO Chemical Pumps Raw Material

Table 61. Key Suppliers of Raw Materials

Table 62. ISO Chemical Pumps Distributors List

Table 63. ISO Chemical Pumps Customer List

Table 64. Global ISO Chemical Pumps Sales Forecast by Region (2025-2030) & (Units)

Table 65. Global ISO Chemical Pumps Revenue Forecast by Region (2025-2030) & (\$ millions)

Table 66. Americas ISO Chemical Pumps Sales Forecast by Country (2025-2030) & (Units)

Table 67. Americas ISO Chemical Pumps Revenue Forecast by Country (2025-2030) & (\$ millions)

Table 68. APAC ISO Chemical Pumps Sales Forecast by Region (2025-2030) & (Units)

Table 69. APAC ISO Chemical Pumps Revenue Forecast by Region (2025-2030) & (\$ millions)

Table 70. Europe ISO Chemical Pumps Sales Forecast by Country (2025-2030) & (Units)

Table 71. Europe ISO Chemical Pumps Revenue Forecast by Country (2025-2030) & (\$ millions)

Table 72. Middle East & Africa ISO Chemical Pumps Sales Forecast by Country (2025-2030) & (Units)

Table 73. Middle East & Africa ISO Chemical Pumps Revenue Forecast by Country (2025-2030) & (\$ millions)

Table 74. Global ISO Chemical Pumps Sales Forecast by Type (2025-2030) & (Units)

Table 75. Global ISO Chemical Pumps Revenue Forecast by Type (2025-2030) & (\$ Millions)

Table 76. Global ISO Chemical Pumps Sales Forecast by Application (2025-2030) & (Units)

Table 77. Global ISO Chemical Pumps Revenue Forecast by Application (2025-2030) & (\$ Millions)

Table 78. Grundfos Pump Basic Information, ISO Chemical Pumps Manufacturing Base, Sales Area and Its Competitors



Table 79. Grundfos Pump ISO Chemical Pumps Product Portfolios and Specifications

Table 80. Grundfos Pump ISO Chemical Pumps Sales (Units), Revenue (\$ Million),

Price (US\$/Unit) and Gross Margin (2019-2024)

Table 81. Grundfos Pump Main Business

Table 82. Grundfos Pump Latest Developments

Table 83. Xylem Basic Information, ISO Chemical Pumps Manufacturing Base, Sales

Area and Its Competitors

Table 84. Xylem ISO Chemical Pumps Product Portfolios and Specifications

Table 85. Xylem ISO Chemical Pumps Sales (Units), Revenue (\$ Million), Price

(US\$/Unit) and Gross Margin (2019-2024)

Table 86. Xylem Main Business

Table 87. Xylem Latest Developments

Table 88. Ingersoll-Rand Basic Information, ISO Chemical Pumps Manufacturing Base,

Sales Area and Its Competitors

Table 89. Ingersoll-Rand ISO Chemical Pumps Product Portfolios and Specifications

Table 90. Ingersoll-Rand ISO Chemical Pumps Sales (Units), Revenue (\$ Million), Price

(US\$/Unit) and Gross Margin (2019-2024)

Table 91. Ingersoll-Rand Main Business

Table 92. Ingersoll-Rand Latest Developments

Table 93. Flowserve Basic Information, ISO Chemical Pumps Manufacturing Base,

Sales Area and Its Competitors

Table 94. Flowserve ISO Chemical Pumps Product Portfolios and Specifications

Table 95. Flowserve ISO Chemical Pumps Sales (Units), Revenue (\$ Million), Price

(US\$/Unit) and Gross Margin (2019-2024)

Table 96. Flowserve Main Business

Table 97. Flowserve Latest Developments

Table 98. SPX Flow Basic Information, ISO Chemical Pumps Manufacturing Base,

Sales Area and Its Competitors

Table 99. SPX Flow ISO Chemical Pumps Product Portfolios and Specifications

Table 100. SPX Flow ISO Chemical Pumps Sales (Units), Revenue (\$ Million), Price

(US\$/Unit) and Gross Margin (2019-2024)

Table 101. SPX Flow Main Business

Table 102. SPX Flow Latest Developments

Table 103. KSB Basic Information, ISO Chemical Pumps Manufacturing Base, Sales

Area and Its Competitors

Table 104. KSB ISO Chemical Pumps Product Portfolios and Specifications

Table 105. KSB ISO Chemical Pumps Sales (Units), Revenue (\$ Million), Price

(US\$/Unit) and Gross Margin (2019-2024)

Table 106. KSB Main Business



Table 107. KSB Latest Developments

Table 108. Sulzer Basic Information, ISO Chemical Pumps Manufacturing Base, Sales Area and Its Competitors

Table 109. Sulzer ISO Chemical Pumps Product Portfolios and Specifications

Table 110. Sulzer ISO Chemical Pumps Sales (Units), Revenue (\$ Million), Price

(US\$/Unit) and Gross Margin (2019-2024)

Table 111. Sulzer Main Business

Table 112. Sulzer Latest Developments

Table 113. Pentai Basic Information, ISO Chemical Pumps Manufacturing Base, Sales Area and Its Competitors

Table 114. Pentai ISO Chemical Pumps Product Portfolios and Specifications

Table 115. Pentai ISO Chemical Pumps Sales (Units), Revenue (\$ Million), Price

(US\$/Unit) and Gross Margin (2019-2024)

Table 116. Pentai Main Business

Table 117. Pentai Latest Developments

Table 118. ANDRITZ Basic Information, ISO Chemical Pumps Manufacturing Base,

Sales Area and Its Competitors

Table 119. ANDRITZ ISO Chemical Pumps Product Portfolios and Specifications

Table 120. ANDRITZ ISO Chemical Pumps Sales (Units), Revenue (\$ Million), Price

(US\$/Unit) and Gross Margin (2019-2024)

Table 121. ANDRITZ Main Business

Table 122. ANDRITZ Latest Developments

Table 123. ITT Goulds Pumps Basic Information, ISO Chemical Pumps Manufacturing

Base, Sales Area and Its Competitors

Table 124. ITT Goulds Pumps ISO Chemical Pumps Product Portfolios and

**Specifications** 

Table 125. ITT Goulds Pumps ISO Chemical Pumps Sales (Units), Revenue (\$ Million),

Price (US\$/Unit) and Gross Margin (2019-2024)

Table 126. ITT Goulds Pumps Main Business

Table 127. ITT Goulds Pumps Latest Developments



## **List Of Figures**

#### LIST OF FIGURES

- Figure 1. Picture of ISO Chemical Pumps
- Figure 2. ISO Chemical Pumps Report Years Considered
- Figure 3. Research Objectives
- Figure 4. Research Methodology
- Figure 5. Research Process and Data Source
- Figure 6. Global ISO Chemical Pumps Sales Growth Rate 2019-2030 (Units)
- Figure 7. Global ISO Chemical Pumps Revenue Growth Rate 2019-2030 (\$ Millions)
- Figure 8. ISO Chemical Pumps Sales by Region (2019, 2023 & 2030) & (\$ Millions)
- Figure 9. Product Picture of Horizontal ISO Pumps
- Figure 10. Product Picture of Vertical ISO Pumps
- Figure 11. Global ISO Chemical Pumps Sales Market Share by Type in 2023
- Figure 12. Global ISO Chemical Pumps Revenue Market Share by Type (2019-2024)
- Figure 13. ISO Chemical Pumps Consumed in Oil and Gas
- Figure 14. Global ISO Chemical Pumps Market: Oil and Gas (2019-2024) & (Units)
- Figure 15. ISO Chemical Pumps Consumed in Chemical
- Figure 16. Global ISO Chemical Pumps Market: Chemical (2019-2024) & (Units)
- Figure 17. ISO Chemical Pumps Consumed in Others
- Figure 18. Global ISO Chemical Pumps Market: Others (2019-2024) & (Units)
- Figure 19. Global ISO Chemical Pumps Sales Market Share by Application (2023)
- Figure 20. Global ISO Chemical Pumps Revenue Market Share by Application in 2023
- Figure 21. ISO Chemical Pumps Sales Market by Company in 2023 (Units)
- Figure 22. Global ISO Chemical Pumps Sales Market Share by Company in 2023
- Figure 23. ISO Chemical Pumps Revenue Market by Company in 2023 (\$ Million)
- Figure 24. Global ISO Chemical Pumps Revenue Market Share by Company in 2023
- Figure 25. Global ISO Chemical Pumps Sales Market Share by Geographic Region (2019-2024)
- Figure 26. Global ISO Chemical Pumps Revenue Market Share by Geographic Region in 2023
- Figure 27. Americas ISO Chemical Pumps Sales 2019-2024 (Units)
- Figure 28. Americas ISO Chemical Pumps Revenue 2019-2024 (\$ Millions)
- Figure 29. APAC ISO Chemical Pumps Sales 2019-2024 (Units)
- Figure 30. APAC ISO Chemical Pumps Revenue 2019-2024 (\$ Millions)
- Figure 31. Europe ISO Chemical Pumps Sales 2019-2024 (Units)
- Figure 32. Europe ISO Chemical Pumps Revenue 2019-2024 (\$ Millions)
- Figure 33. Middle East & Africa ISO Chemical Pumps Sales 2019-2024 (Units)



- Figure 34. Middle East & Africa ISO Chemical Pumps Revenue 2019-2024 (\$ Millions)
- Figure 35. Americas ISO Chemical Pumps Sales Market Share by Country in 2023
- Figure 36. Americas ISO Chemical Pumps Revenue Market Share by Country in 2023
- Figure 37. Americas ISO Chemical Pumps Sales Market Share by Type (2019-2024)
- Figure 38. Americas ISO Chemical Pumps Sales Market Share by Application (2019-2024)
- Figure 39. United States ISO Chemical Pumps Revenue Growth 2019-2024 (\$ Millions)
- Figure 40. Canada ISO Chemical Pumps Revenue Growth 2019-2024 (\$ Millions)
- Figure 41. Mexico ISO Chemical Pumps Revenue Growth 2019-2024 (\$ Millions)
- Figure 42. Brazil ISO Chemical Pumps Revenue Growth 2019-2024 (\$ Millions)
- Figure 43. APAC ISO Chemical Pumps Sales Market Share by Region in 2023
- Figure 44. APAC ISO Chemical Pumps Revenue Market Share by Regions in 2023
- Figure 45. APAC ISO Chemical Pumps Sales Market Share by Type (2019-2024)
- Figure 46. APAC ISO Chemical Pumps Sales Market Share by Application (2019-2024)
- Figure 47. China ISO Chemical Pumps Revenue Growth 2019-2024 (\$ Millions)
- Figure 48. Japan ISO Chemical Pumps Revenue Growth 2019-2024 (\$ Millions)
- Figure 49. South Korea ISO Chemical Pumps Revenue Growth 2019-2024 (\$ Millions)
- Figure 50. Southeast Asia ISO Chemical Pumps Revenue Growth 2019-2024 (\$ Millions)
- Figure 51. India ISO Chemical Pumps Revenue Growth 2019-2024 (\$ Millions)
- Figure 52. Australia ISO Chemical Pumps Revenue Growth 2019-2024 (\$ Millions)
- Figure 53. China Taiwan ISO Chemical Pumps Revenue Growth 2019-2024 (\$ Millions)
- Figure 54. Europe ISO Chemical Pumps Sales Market Share by Country in 2023
- Figure 55. Europe ISO Chemical Pumps Revenue Market Share by Country in 2023
- Figure 56. Europe ISO Chemical Pumps Sales Market Share by Type (2019-2024)
- Figure 57. Europe ISO Chemical Pumps Sales Market Share by Application (2019-2024)
- Figure 58. Germany ISO Chemical Pumps Revenue Growth 2019-2024 (\$ Millions)
- Figure 59. France ISO Chemical Pumps Revenue Growth 2019-2024 (\$ Millions)
- Figure 60. UK ISO Chemical Pumps Revenue Growth 2019-2024 (\$ Millions)
- Figure 61. Italy ISO Chemical Pumps Revenue Growth 2019-2024 (\$ Millions)
- Figure 62. Russia ISO Chemical Pumps Revenue Growth 2019-2024 (\$ Millions)
- Figure 63. Middle East & Africa ISO Chemical Pumps Sales Market Share by Country in 2023
- Figure 64. Middle East & Africa ISO Chemical Pumps Revenue Market Share by Country in 2023
- Figure 65. Middle East & Africa ISO Chemical Pumps Sales Market Share by Type (2019-2024)
- Figure 66. Middle East & Africa ISO Chemical Pumps Sales Market Share by



Application (2019-2024)

Figure 67. Egypt ISO Chemical Pumps Revenue Growth 2019-2024 (\$ Millions)

Figure 68. South Africa ISO Chemical Pumps Revenue Growth 2019-2024 (\$ Millions)

Figure 69. Israel ISO Chemical Pumps Revenue Growth 2019-2024 (\$ Millions)

Figure 70. Turkey ISO Chemical Pumps Revenue Growth 2019-2024 (\$ Millions)

Figure 71. GCC Country ISO Chemical Pumps Revenue Growth 2019-2024 (\$ Millions)

Figure 72. Manufacturing Cost Structure Analysis of ISO Chemical Pumps in 2023

Figure 73. Manufacturing Process Analysis of ISO Chemical Pumps

Figure 74. Industry Chain Structure of ISO Chemical Pumps

Figure 75. Channels of Distribution

Figure 76. Global ISO Chemical Pumps Sales Market Forecast by Region (2025-2030)

Figure 77. Global ISO Chemical Pumps Revenue Market Share Forecast by Region (2025-2030)

Figure 78. Global ISO Chemical Pumps Sales Market Share Forecast by Type (2025-2030)

Figure 79. Global ISO Chemical Pumps Revenue Market Share Forecast by Type (2025-2030)

Figure 80. Global ISO Chemical Pumps Sales Market Share Forecast by Application (2025-2030)

Figure 81. Global ISO Chemical Pumps Revenue Market Share Forecast by Application (2025-2030)



#### I would like to order

Product name: Global ISO Chemical Pumps Market Growth 2024-2030
Product link: <a href="https://marketpublishers.com/r/GA74ACCC1C79EN.html">https://marketpublishers.com/r/GA74ACCC1C79EN.html</a>

Price: US\$ 3,660.00 (Single User License / Electronic Delivery)

If you want to order Corporate License or Hard Copy, please, contact our Customer

Service:

info@marketpublishers.com

## **Payment**

To pay by Credit Card (Visa, MasterCard, American Express, PayPal), please, click button on product page <a href="https://marketpublishers.com/r/GA74ACCC1C79EN.html">https://marketpublishers.com/r/GA74ACCC1C79EN.html</a>

To pay by Wire Transfer, please, fill in your contact details in the form below:

First name:	
Last name:	
Email:	
Company:	
Address:	
City:	
Zip code:	
Country:	
Tel:	
Fax:	
Your message:	
	**All fields are required
	Custumer signature

Please, note that by ordering from marketpublishers.com you are agreeing to our Terms & Conditions at <a href="https://marketpublishers.com/docs/terms.html">https://marketpublishers.com/docs/terms.html</a>

To place an order via fax simply print this form, fill in the information below and fax the completed form to +44 20 7900 3970