

# Global iPad Docking Stations Market Growth 2024-2030

https://marketpublishers.com/r/G72011A490A4EN.html

Date: December 2023

Pages: 119

Price: US\$ 3,660.00 (Single User License)

ID: G72011A490A4EN

#### **Abstracts**

The report requires updating with new data and is sent in 48 hours after order is placed.

According to our LPI (LP Information) latest study, the global iPad Docking Stations market size was valued at US\$ million in 2023. With growing demand in downstream market, the iPad Docking Stations is forecast to a readjusted size of US\$ million by 2030 with a CAGR of % during review period.

The research report highlights the growth potential of the global iPad Docking Stations market. iPad Docking Stations are expected to show stable growth in the future market. However, product differentiation, reducing costs, and supply chain optimization remain crucial for the widespread adoption of iPad Docking Stations. Market players need to invest in research and development, forge strategic partnerships, and align their offerings with evolving consumer preferences to capitalize on the immense opportunities presented by the iPad Docking Stations market.

An External Device for iPad. by Duplicating and Extending the Ports of the iPad, It Enables a One-stop Connection Between the iPad and Multiple Accessories or External Devices (Such as Power Adapter, Mouse, External Keyboard and External Display), Extending the Capabilities of the iPad for the Convenience of the User.

#### Key Features:

The report on iPad Docking Stations market reflects various aspects and provide valuable insights into the industry.

Market Size and Growth: The research report provide an overview of the current size



and growth of the iPad Docking Stations market. It may include historical data, market segmentation by Type (e.g., Up to 4 Ports, More than 4 Ports), and regional breakdowns.

Market Drivers and Challenges: The report can identify and analyse the factors driving the growth of the iPad Docking Stations market, such as government regulations, environmental concerns, technological advancements, and changing consumer preferences. It can also highlight the challenges faced by the industry, including infrastructure limitations, range anxiety, and high upfront costs.

Competitive Landscape: The research report provides analysis of the competitive landscape within the iPad Docking Stations market. It includes profiles of key players, their market share, strategies, and product offerings. The report can also highlight emerging players and their potential impact on the market.

Technological Developments: The research report can delve into the latest technological developments in the iPad Docking Stations industry. This include advancements in iPad Docking Stations technology, iPad Docking Stations new entrants, iPad Docking Stations new investment, and other innovations that are shaping the future of iPad Docking Stations.

Downstream Procumbent Preference: The report can shed light on customer procumbent behaviour and adoption trends in the iPad Docking Stations market. It includes factors influencing customer 'purchasing decisions, preferences for iPad Docking Stations product.

Government Policies and Incentives: The research report analyse the impact of government policies and incentives on the iPad Docking Stations market. This may include an assessment of regulatory frameworks, subsidies, tax incentives, and other measures aimed at promoting iPad Docking Stations market. The report also evaluates the effectiveness of these policies in driving market growth.

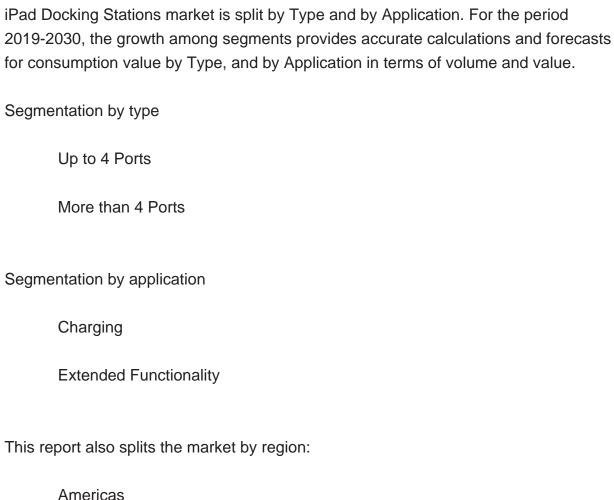
Environmental Impact and Sustainability: The research report assess the environmental impact and sustainability aspects of the iPad Docking Stations market.

Market Forecasts and Future Outlook: Based on the analysis conducted, the research report provide market forecasts and outlook for the iPad Docking Stations industry. This includes projections of market size, growth rates, regional trends, and predictions on technological advancements and policy developments.



Recommendations and Opportunities: The report conclude with recommendations for industry stakeholders, policymakers, and investors. It highlights potential opportunities for market players to capitalize on emerging trends, overcome challenges, and contribute to the growth and development of the iPad Docking Stations market.

#### Market Segmentation:



United States

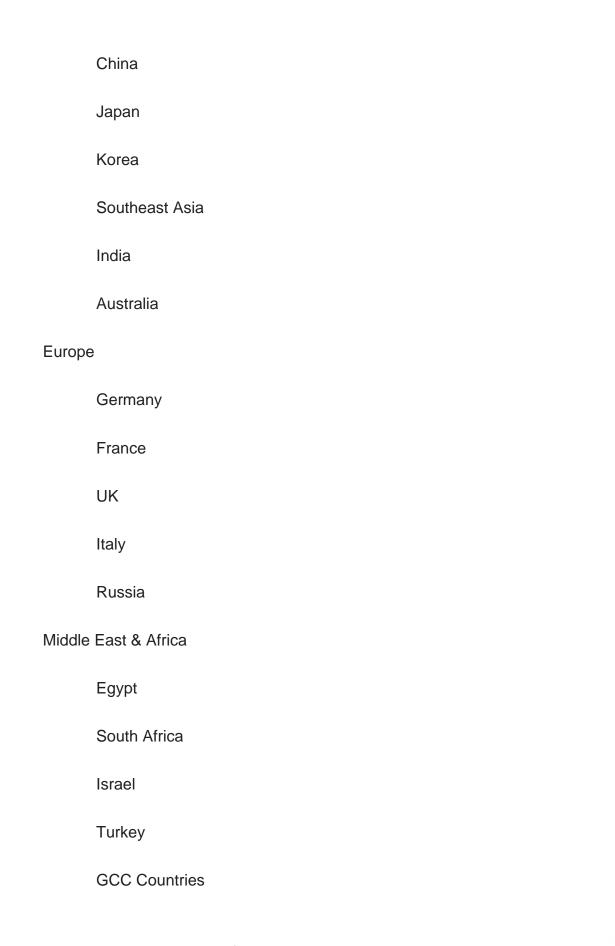
Canada

Mexico

Brazil

**APAC** 

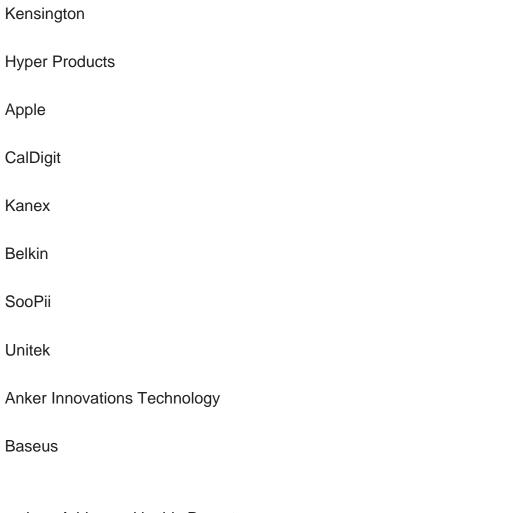




The below companies that are profiled have been selected based on inputs gathered



from primary experts and analyzing the company's coverage, product portfolio, its market penetration.



Key Questions Addressed in this Report

What is the 10-year outlook for the global iPad Docking Stations market?

What factors are driving iPad Docking Stations market growth, globally and by region?

Which technologies are poised for the fastest growth by market and region?

How do iPad Docking Stations market opportunities vary by end market size?

How does iPad Docking Stations break out type, application?



#### **Contents**

#### 1 SCOPE OF THE REPORT

- 1.1 Market Introduction
- 1.2 Years Considered
- 1.3 Research Objectives
- 1.4 Market Research Methodology
- 1.5 Research Process and Data Source
- 1.6 Economic Indicators
- 1.7 Currency Considered
- 1.8 Market Estimation Caveats

#### 2 EXECUTIVE SUMMARY

- 2.1 World Market Overview
  - 2.1.1 Global iPad Docking Stations Annual Sales 2019-2030
- 2.1.2 World Current & Future Analysis for iPad Docking Stations by Geographic Region, 2019, 2023 & 2030
- 2.1.3 World Current & Future Analysis for iPad Docking Stations by Country/Region, 2019, 2023 & 2030
- 2.2 iPad Docking Stations Segment by Type
  - 2.2.1 Up to 4 Ports
  - 2.2.2 More than 4 Ports
- 2.3 iPad Docking Stations Sales by Type
  - 2.3.1 Global iPad Docking Stations Sales Market Share by Type (2019-2024)
  - 2.3.2 Global iPad Docking Stations Revenue and Market Share by Type (2019-2024)
  - 2.3.3 Global iPad Docking Stations Sale Price by Type (2019-2024)
- 2.4 iPad Docking Stations Segment by Application
  - 2.4.1 Charging
  - 2.4.2 Extended Functionality
- 2.5 iPad Docking Stations Sales by Application
  - 2.5.1 Global iPad Docking Stations Sale Market Share by Application (2019-2024)
- 2.5.2 Global iPad Docking Stations Revenue and Market Share by Application (2019-2024)
  - 2.5.3 Global iPad Docking Stations Sale Price by Application (2019-2024)

#### 3 GLOBAL IPAD DOCKING STATIONS BY COMPANY



- 3.1 Global iPad Docking Stations Breakdown Data by Company
  - 3.1.1 Global iPad Docking Stations Annual Sales by Company (2019-2024)
  - 3.1.2 Global iPad Docking Stations Sales Market Share by Company (2019-2024)
- 3.2 Global iPad Docking Stations Annual Revenue by Company (2019-2024)
  - 3.2.1 Global iPad Docking Stations Revenue by Company (2019-2024)
  - 3.2.2 Global iPad Docking Stations Revenue Market Share by Company (2019-2024)
- 3.3 Global iPad Docking Stations Sale Price by Company
- 3.4 Key Manufacturers iPad Docking Stations Producing Area Distribution, Sales Area, Product Type
  - 3.4.1 Key Manufacturers iPad Docking Stations Product Location Distribution
  - 3.4.2 Players iPad Docking Stations Products Offered
- 3.5 Market Concentration Rate Analysis
  - 3.5.1 Competition Landscape Analysis
  - 3.5.2 Concentration Ratio (CR3, CR5 and CR10) & (2019-2024)
- 3.6 New Products and Potential Entrants
- 3.7 Mergers & Acquisitions, Expansion

# 4 WORLD HISTORIC REVIEW FOR IPAD DOCKING STATIONS BY GEOGRAPHIC REGION

- 4.1 World Historic iPad Docking Stations Market Size by Geographic Region (2019-2024)
  - 4.1.1 Global iPad Docking Stations Annual Sales by Geographic Region (2019-2024)
- 4.1.2 Global iPad Docking Stations Annual Revenue by Geographic Region (2019-2024)
- 4.2 World Historic iPad Docking Stations Market Size by Country/Region (2019-2024)
  - 4.2.1 Global iPad Docking Stations Annual Sales by Country/Region (2019-2024)
  - 4.2.2 Global iPad Docking Stations Annual Revenue by Country/Region (2019-2024)
- 4.3 Americas iPad Docking Stations Sales Growth
- 4.4 APAC iPad Docking Stations Sales Growth
- 4.5 Europe iPad Docking Stations Sales Growth
- 4.6 Middle East & Africa iPad Docking Stations Sales Growth

#### **5 AMERICAS**

- 5.1 Americas iPad Docking Stations Sales by Country
  - 5.1.1 Americas iPad Docking Stations Sales by Country (2019-2024)
  - 5.1.2 Americas iPad Docking Stations Revenue by Country (2019-2024)
- 5.2 Americas iPad Docking Stations Sales by Type



- 5.3 Americas iPad Docking Stations Sales by Application
- 5.4 United States
- 5.5 Canada
- 5.6 Mexico
- 5.7 Brazil

#### 6 APAC

- 6.1 APAC iPad Docking Stations Sales by Region
  - 6.1.1 APAC iPad Docking Stations Sales by Region (2019-2024)
  - 6.1.2 APAC iPad Docking Stations Revenue by Region (2019-2024)
- 6.2 APAC iPad Docking Stations Sales by Type
- 6.3 APAC iPad Docking Stations Sales by Application
- 6.4 China
- 6.5 Japan
- 6.6 South Korea
- 6.7 Southeast Asia
- 6.8 India
- 6.9 Australia
- 6.10 China Taiwan

#### **7 EUROPE**

- 7.1 Europe iPad Docking Stations by Country
  - 7.1.1 Europe iPad Docking Stations Sales by Country (2019-2024)
  - 7.1.2 Europe iPad Docking Stations Revenue by Country (2019-2024)
- 7.2 Europe iPad Docking Stations Sales by Type
- 7.3 Europe iPad Docking Stations Sales by Application
- 7.4 Germany
- 7.5 France
- 7.6 UK
- 7.7 Italy
- 7.8 Russia

#### **8 MIDDLE EAST & AFRICA**

- 8.1 Middle East & Africa iPad Docking Stations by Country
- 8.1.1 Middle East & Africa iPad Docking Stations Sales by Country (2019-2024)
- 8.1.2 Middle East & Africa iPad Docking Stations Revenue by Country (2019-2024)



- 8.2 Middle East & Africa iPad Docking Stations Sales by Type
- 8.3 Middle East & Africa iPad Docking Stations Sales by Application
- 8.4 Egypt
- 8.5 South Africa
- 8.6 Israel
- 8.7 Turkey
- 8.8 GCC Countries

#### 9 MARKET DRIVERS, CHALLENGES AND TRENDS

- 9.1 Market Drivers & Growth Opportunities
- 9.2 Market Challenges & Risks
- 9.3 Industry Trends

#### 10 MANUFACTURING COST STRUCTURE ANALYSIS

- 10.1 Raw Material and Suppliers
- 10.2 Manufacturing Cost Structure Analysis of iPad Docking Stations
- 10.3 Manufacturing Process Analysis of iPad Docking Stations
- 10.4 Industry Chain Structure of iPad Docking Stations

#### 11 MARKETING, DISTRIBUTORS AND CUSTOMER

- 11.1 Sales Channel
  - 11.1.1 Direct Channels
  - 11.1.2 Indirect Channels
- 11.2 iPad Docking Stations Distributors
- 11.3 iPad Docking Stations Customer

# 12 WORLD FORECAST REVIEW FOR IPAD DOCKING STATIONS BY GEOGRAPHIC REGION

- 12.1 Global iPad Docking Stations Market Size Forecast by Region
  - 12.1.1 Global iPad Docking Stations Forecast by Region (2025-2030)
  - 12.1.2 Global iPad Docking Stations Annual Revenue Forecast by Region (2025-2030)
- 12.2 Americas Forecast by Country
- 12.3 APAC Forecast by Region
- 12.4 Europe Forecast by Country
- 12.5 Middle East & Africa Forecast by Country



- 12.6 Global iPad Docking Stations Forecast by Type
- 12.7 Global iPad Docking Stations Forecast by Application

#### 13 KEY PLAYERS ANALYSIS

- 13.1 Kensington
  - 13.1.1 Kensington Company Information
  - 13.1.2 Kensington iPad Docking Stations Product Portfolios and Specifications
- 13.1.3 Kensington iPad Docking Stations Sales, Revenue, Price and Gross Margin (2019-2024)
  - 13.1.4 Kensington Main Business Overview
  - 13.1.5 Kensington Latest Developments
- 13.2 Hyper Products
- 13.2.1 Hyper Products Company Information
- 13.2.2 Hyper Products iPad Docking Stations Product Portfolios and Specifications
- 13.2.3 Hyper Products iPad Docking Stations Sales, Revenue, Price and Gross Margin (2019-2024)
  - 13.2.4 Hyper Products Main Business Overview
  - 13.2.5 Hyper Products Latest Developments
- 13.3 Apple
  - 13.3.1 Apple Company Information
  - 13.3.2 Apple iPad Docking Stations Product Portfolios and Specifications
- 13.3.3 Apple iPad Docking Stations Sales, Revenue, Price and Gross Margin (2019-2024)
  - 13.3.4 Apple Main Business Overview
  - 13.3.5 Apple Latest Developments
- 13.4 CalDigit
- 13.4.1 CalDigit Company Information
- 13.4.2 CalDigit iPad Docking Stations Product Portfolios and Specifications
- 13.4.3 CalDigit iPad Docking Stations Sales, Revenue, Price and Gross Margin (2019-2024)
  - 13.4.4 CalDigit Main Business Overview
  - 13.4.5 CalDigit Latest Developments
- 13.5 Kanex
  - 13.5.1 Kanex Company Information
  - 13.5.2 Kanex iPad Docking Stations Product Portfolios and Specifications
- 13.5.3 Kanex iPad Docking Stations Sales, Revenue, Price and Gross Margin (2019-2024)
  - 13.5.4 Kanex Main Business Overview



- 13.5.5 Kanex Latest Developments
- 13.6 Belkin
- 13.6.1 Belkin Company Information
- 13.6.2 Belkin iPad Docking Stations Product Portfolios and Specifications
- 13.6.3 Belkin iPad Docking Stations Sales, Revenue, Price and Gross Margin (2019-2024)
  - 13.6.4 Belkin Main Business Overview
  - 13.6.5 Belkin Latest Developments
- 13.7 SooPii
  - 13.7.1 SooPii Company Information
  - 13.7.2 SooPii iPad Docking Stations Product Portfolios and Specifications
- 13.7.3 SooPii iPad Docking Stations Sales, Revenue, Price and Gross Margin (2019-2024)
  - 13.7.4 SooPii Main Business Overview
  - 13.7.5 SooPii Latest Developments
- 13.8 Unitek
  - 13.8.1 Unitek Company Information
  - 13.8.2 Unitek iPad Docking Stations Product Portfolios and Specifications
- 13.8.3 Unitek iPad Docking Stations Sales, Revenue, Price and Gross Margin (2019-2024)
- 13.8.4 Unitek Main Business Overview
- 13.8.5 Unitek Latest Developments
- 13.9 Anker Innovations Technology
  - 13.9.1 Anker Innovations Technology Company Information
- 13.9.2 Anker Innovations Technology iPad Docking Stations Product Portfolios and Specifications
- 13.9.3 Anker Innovations Technology iPad Docking Stations Sales, Revenue, Price and Gross Margin (2019-2024)
  - 13.9.4 Anker Innovations Technology Main Business Overview
  - 13.9.5 Anker Innovations Technology Latest Developments
- 13.10 Baseus
  - 13.10.1 Baseus Company Information
  - 13.10.2 Baseus iPad Docking Stations Product Portfolios and Specifications
- 13.10.3 Baseus iPad Docking Stations Sales, Revenue, Price and Gross Margin (2019-2024)
  - 13.10.4 Baseus Main Business Overview
  - 13.10.5 Baseus Latest Developments

#### 14 RESEARCH FINDINGS AND CONCLUSION







#### **List Of Tables**

#### LIST OF TABLES

- Table 1. iPad Docking Stations Annual Sales CAGR by Geographic Region (2019, 2023 & 2030) & (\$ millions)
- Table 2. iPad Docking Stations Annual Sales CAGR by Country/Region (2019, 2023 & 2030) & (\$ millions)
- Table 3. Major Players of Up to 4 Ports
- Table 4. Major Players of More than 4 Ports
- Table 5. Global iPad Docking Stations Sales by Type (2019-2024) & (K Units)
- Table 6. Global iPad Docking Stations Sales Market Share by Type (2019-2024)
- Table 7. Global iPad Docking Stations Revenue by Type (2019-2024) & (\$ million)
- Table 8. Global iPad Docking Stations Revenue Market Share by Type (2019-2024)
- Table 9. Global iPad Docking Stations Sale Price by Type (2019-2024) & (US\$/Unit)
- Table 10. Global iPad Docking Stations Sales by Application (2019-2024) & (K Units)
- Table 11. Global iPad Docking Stations Sales Market Share by Application (2019-2024)
- Table 12. Global iPad Docking Stations Revenue by Application (2019-2024)
- Table 13. Global iPad Docking Stations Revenue Market Share by Application (2019-2024)
- Table 14. Global iPad Docking Stations Sale Price by Application (2019-2024) & (US\$/Unit)
- Table 15. Global iPad Docking Stations Sales by Company (2019-2024) & (K Units)
- Table 16. Global iPad Docking Stations Sales Market Share by Company (2019-2024)
- Table 17. Global iPad Docking Stations Revenue by Company (2019-2024) (\$ Millions)
- Table 18. Global iPad Docking Stations Revenue Market Share by Company (2019-2024)
- Table 19. Global iPad Docking Stations Sale Price by Company (2019-2024) & (US\$/Unit)
- Table 20. Key Manufacturers iPad Docking Stations Producing Area Distribution and Sales Area
- Table 21. Players iPad Docking Stations Products Offered
- Table 22. iPad Docking Stations Concentration Ratio (CR3, CR5 and CR10) & (2019-2024)
- Table 23. New Products and Potential Entrants
- Table 24. Mergers & Acquisitions, Expansion
- Table 25. Global iPad Docking Stations Sales by Geographic Region (2019-2024) & (K Units)
- Table 26. Global iPad Docking Stations Sales Market Share Geographic Region



(2019-2024)

- Table 27. Global iPad Docking Stations Revenue by Geographic Region (2019-2024) & (\$ millions)
- Table 28. Global iPad Docking Stations Revenue Market Share by Geographic Region (2019-2024)
- Table 29. Global iPad Docking Stations Sales by Country/Region (2019-2024) & (K Units)
- Table 30. Global iPad Docking Stations Sales Market Share by Country/Region (2019-2024)
- Table 31. Global iPad Docking Stations Revenue by Country/Region (2019-2024) & (\$ millions)
- Table 32. Global iPad Docking Stations Revenue Market Share by Country/Region (2019-2024)
- Table 33. Americas iPad Docking Stations Sales by Country (2019-2024) & (K Units)
- Table 34. Americas iPad Docking Stations Sales Market Share by Country (2019-2024)
- Table 35. Americas iPad Docking Stations Revenue by Country (2019-2024) & (\$ Millions)
- Table 36. Americas iPad Docking Stations Revenue Market Share by Country (2019-2024)
- Table 37. Americas iPad Docking Stations Sales by Type (2019-2024) & (K Units)
- Table 38. Americas iPad Docking Stations Sales by Application (2019-2024) & (K Units)
- Table 39. APAC iPad Docking Stations Sales by Region (2019-2024) & (K Units)
- Table 40. APAC iPad Docking Stations Sales Market Share by Region (2019-2024)
- Table 41. APAC iPad Docking Stations Revenue by Region (2019-2024) & (\$ Millions)
- Table 42. APAC iPad Docking Stations Revenue Market Share by Region (2019-2024)
- Table 43. APAC iPad Docking Stations Sales by Type (2019-2024) & (K Units)
- Table 44. APAC iPad Docking Stations Sales by Application (2019-2024) & (K Units)
- Table 45. Europe iPad Docking Stations Sales by Country (2019-2024) & (K Units)
- Table 46. Europe iPad Docking Stations Sales Market Share by Country (2019-2024)
- Table 47. Europe iPad Docking Stations Revenue by Country (2019-2024) & (\$ Millions)
- Table 48. Europe iPad Docking Stations Revenue Market Share by Country (2019-2024)
- Table 49. Europe iPad Docking Stations Sales by Type (2019-2024) & (K Units)
- Table 50. Europe iPad Docking Stations Sales by Application (2019-2024) & (K Units)
- Table 51. Middle East & Africa iPad Docking Stations Sales by Country (2019-2024) & (K Units)
- Table 52. Middle East & Africa iPad Docking Stations Sales Market Share by Country (2019-2024)
- Table 53. Middle East & Africa iPad Docking Stations Revenue by Country (2019-2024)



& (\$ Millions)

Table 54. Middle East & Africa iPad Docking Stations Revenue Market Share by Country (2019-2024)

Table 55. Middle East & Africa iPad Docking Stations Sales by Type (2019-2024) & (K Units)

Table 56. Middle East & Africa iPad Docking Stations Sales by Application (2019-2024) & (K Units)

Table 57. Key Market Drivers & Growth Opportunities of iPad Docking Stations

Table 58. Key Market Challenges & Risks of iPad Docking Stations

Table 59. Key Industry Trends of iPad Docking Stations

Table 60. iPad Docking Stations Raw Material

Table 61. Key Suppliers of Raw Materials

Table 62. iPad Docking Stations Distributors List

Table 63. iPad Docking Stations Customer List

Table 64. Global iPad Docking Stations Sales Forecast by Region (2025-2030) & (K Units)

Table 65. Global iPad Docking Stations Revenue Forecast by Region (2025-2030) & (\$ millions)

Table 66. Americas iPad Docking Stations Sales Forecast by Country (2025-2030) & (K Units)

Table 67. Americas iPad Docking Stations Revenue Forecast by Country (2025-2030) & (\$ millions)

Table 68. APAC iPad Docking Stations Sales Forecast by Region (2025-2030) & (K Units)

Table 69. APAC iPad Docking Stations Revenue Forecast by Region (2025-2030) & (\$ millions)

Table 70. Europe iPad Docking Stations Sales Forecast by Country (2025-2030) & (K Units)

Table 71. Europe iPad Docking Stations Revenue Forecast by Country (2025-2030) & (\$ millions)

Table 72. Middle East & Africa iPad Docking Stations Sales Forecast by Country (2025-2030) & (K Units)

Table 73. Middle East & Africa iPad Docking Stations Revenue Forecast by Country (2025-2030) & (\$ millions)

Table 74. Global iPad Docking Stations Sales Forecast by Type (2025-2030) & (K Units)

Table 75. Global iPad Docking Stations Revenue Forecast by Type (2025-2030) & (\$ Millions)

Table 76. Global iPad Docking Stations Sales Forecast by Application (2025-2030) & (K



Units)

Table 77. Global iPad Docking Stations Revenue Forecast by Application (2025-2030) & (\$ Millions)

Table 78. Kensington Basic Information, iPad Docking Stations Manufacturing Base, Sales Area and Its Competitors

Table 79. Kensington iPad Docking Stations Product Portfolios and Specifications

Table 80. Kensington iPad Docking Stations Sales (K Units), Revenue (\$ Million), Price (US\$/Unit) and Gross Margin (2019-2024)

Table 81. Kensington Main Business

Table 82. Kensington Latest Developments

Table 83. Hyper Products Basic Information, iPad Docking Stations Manufacturing

Base, Sales Area and Its Competitors

Table 84. Hyper Products iPad Docking Stations Product Portfolios and Specifications

Table 85. Hyper Products iPad Docking Stations Sales (K Units), Revenue (\$ Million),

Price (US\$/Unit) and Gross Margin (2019-2024)

Table 86. Hyper Products Main Business

Table 87. Hyper Products Latest Developments

Table 88. Apple Basic Information, iPad Docking Stations Manufacturing Base, Sales Area and Its Competitors

Table 89. Apple iPad Docking Stations Product Portfolios and Specifications

Table 90. Apple iPad Docking Stations Sales (K Units), Revenue (\$ Million), Price (US\$/Unit) and Gross Margin (2019-2024)

Table 91. Apple Main Business

Table 92. Apple Latest Developments

Table 93. CalDigit Basic Information, iPad Docking Stations Manufacturing Base, Sales Area and Its Competitors

Table 94. CalDigit iPad Docking Stations Product Portfolios and Specifications

Table 95. CalDigit iPad Docking Stations Sales (K Units), Revenue (\$ Million), Price (US\$/Unit) and Gross Margin (2019-2024)

Table 96. CalDigit Main Business

Table 97. CalDigit Latest Developments

Table 98. Kanex Basic Information, iPad Docking Stations Manufacturing Base, Sales Area and Its Competitors

Table 99. Kanex iPad Docking Stations Product Portfolios and Specifications

Table 100. Kanex iPad Docking Stations Sales (K Units), Revenue (\$ Million), Price (US\$/Unit) and Gross Margin (2019-2024)

Table 101. Kanex Main Business

Table 102. Kanex Latest Developments

Table 103. Belkin Basic Information, iPad Docking Stations Manufacturing Base, Sales



Area and Its Competitors

Table 104. Belkin iPad Docking Stations Product Portfolios and Specifications

Table 105. Belkin iPad Docking Stations Sales (K Units), Revenue (\$ Million), Price

(US\$/Unit) and Gross Margin (2019-2024)

Table 106. Belkin Main Business

Table 107. Belkin Latest Developments

Table 108. SooPii Basic Information, iPad Docking Stations Manufacturing Base, Sales

Area and Its Competitors

Table 109. SooPii iPad Docking Stations Product Portfolios and Specifications

Table 110. SooPii iPad Docking Stations Sales (K Units), Revenue (\$ Million), Price

(US\$/Unit) and Gross Margin (2019-2024)

Table 111. SooPii Main Business

Table 112. SooPii Latest Developments

Table 113. Unitek Basic Information, iPad Docking Stations Manufacturing Base, Sales

Area and Its Competitors

Table 114. Unitek iPad Docking Stations Product Portfolios and Specifications

Table 115. Unitek iPad Docking Stations Sales (K Units), Revenue (\$ Million), Price

(US\$/Unit) and Gross Margin (2019-2024)

Table 116. Unitek Main Business

Table 117. Unitek Latest Developments

Table 118. Anker Innovations Technology Basic Information, iPad Docking Stations

Manufacturing Base, Sales Area and Its Competitors

Table 119. Anker Innovations Technology iPad Docking Stations Product Portfolios and

**Specifications** 

Table 120. Anker Innovations Technology iPad Docking Stations Sales (K Units),

Revenue (\$ Million), Price (US\$/Unit) and Gross Margin (2019-2024)

Table 121. Anker Innovations Technology Main Business

Table 122. Anker Innovations Technology Latest Developments

Table 123. Baseus Basic Information, iPad Docking Stations Manufacturing Base, Sales

Area and Its Competitors

Table 124. Baseus iPad Docking Stations Product Portfolios and Specifications

Table 125. Baseus iPad Docking Stations Sales (K Units), Revenue (\$ Million), Price

(US\$/Unit) and Gross Margin (2019-2024)

Table 126. Baseus Main Business

Table 127. Baseus Latest Developments



### **List Of Figures**

#### LIST OF FIGURES

- Figure 1. Picture of iPad Docking Stations
- Figure 2. iPad Docking Stations Report Years Considered
- Figure 3. Research Objectives
- Figure 4. Research Methodology
- Figure 5. Research Process and Data Source
- Figure 6. Global iPad Docking Stations Sales Growth Rate 2019-2030 (K Units)
- Figure 7. Global iPad Docking Stations Revenue Growth Rate 2019-2030 (\$ Millions)
- Figure 8. iPad Docking Stations Sales by Region (2019, 2023 & 2030) & (\$ Millions)
- Figure 9. Product Picture of Up to 4 Ports
- Figure 10. Product Picture of More than 4 Ports
- Figure 11. Global iPad Docking Stations Sales Market Share by Type in 2023
- Figure 12. Global iPad Docking Stations Revenue Market Share by Type (2019-2024)
- Figure 13. iPad Docking Stations Consumed in Charging
- Figure 14. Global iPad Docking Stations Market: Charging (2019-2024) & (K Units)
- Figure 15. iPad Docking Stations Consumed in Extended Functionality
- Figure 16. Global iPad Docking Stations Market: Extended Functionality (2019-2024) & (K Units)
- Figure 17. Global iPad Docking Stations Sales Market Share by Application (2023)
- Figure 18. Global iPad Docking Stations Revenue Market Share by Application in 2023
- Figure 19. iPad Docking Stations Sales Market by Company in 2023 (K Units)
- Figure 20. Global iPad Docking Stations Sales Market Share by Company in 2023
- Figure 21. iPad Docking Stations Revenue Market by Company in 2023 (\$ Million)
- Figure 22. Global iPad Docking Stations Revenue Market Share by Company in 2023
- Figure 23. Global iPad Docking Stations Sales Market Share by Geographic Region (2019-2024)
- Figure 24. Global iPad Docking Stations Revenue Market Share by Geographic Region in 2023
- Figure 25. Americas iPad Docking Stations Sales 2019-2024 (K Units)
- Figure 26. Americas iPad Docking Stations Revenue 2019-2024 (\$ Millions)
- Figure 27. APAC iPad Docking Stations Sales 2019-2024 (K Units)
- Figure 28. APAC iPad Docking Stations Revenue 2019-2024 (\$ Millions)
- Figure 29. Europe iPad Docking Stations Sales 2019-2024 (K Units)
- Figure 30. Europe iPad Docking Stations Revenue 2019-2024 (\$ Millions)
- Figure 31. Middle East & Africa iPad Docking Stations Sales 2019-2024 (K Units)
- Figure 32. Middle East & Africa iPad Docking Stations Revenue 2019-2024 (\$ Millions)



- Figure 33. Americas iPad Docking Stations Sales Market Share by Country in 2023
- Figure 34. Americas iPad Docking Stations Revenue Market Share by Country in 2023
- Figure 35. Americas iPad Docking Stations Sales Market Share by Type (2019-2024)
- Figure 36. Americas iPad Docking Stations Sales Market Share by Application (2019-2024)
- Figure 37. United States iPad Docking Stations Revenue Growth 2019-2024 (\$ Millions)
- Figure 38. Canada iPad Docking Stations Revenue Growth 2019-2024 (\$ Millions)
- Figure 39. Mexico iPad Docking Stations Revenue Growth 2019-2024 (\$ Millions)
- Figure 40. Brazil iPad Docking Stations Revenue Growth 2019-2024 (\$ Millions)
- Figure 41. APAC iPad Docking Stations Sales Market Share by Region in 2023
- Figure 42. APAC iPad Docking Stations Revenue Market Share by Regions in 2023
- Figure 43. APAC iPad Docking Stations Sales Market Share by Type (2019-2024)
- Figure 44. APAC iPad Docking Stations Sales Market Share by Application (2019-2024)
- Figure 45. China iPad Docking Stations Revenue Growth 2019-2024 (\$ Millions)
- Figure 46. Japan iPad Docking Stations Revenue Growth 2019-2024 (\$ Millions)
- Figure 47. South Korea iPad Docking Stations Revenue Growth 2019-2024 (\$ Millions)
- Figure 48. Southeast Asia iPad Docking Stations Revenue Growth 2019-2024 (\$ Millions)
- Figure 49. India iPad Docking Stations Revenue Growth 2019-2024 (\$ Millions)
- Figure 50. Australia iPad Docking Stations Revenue Growth 2019-2024 (\$ Millions)
- Figure 51. China Taiwan iPad Docking Stations Revenue Growth 2019-2024 (\$ Millions)
- Figure 52. Europe iPad Docking Stations Sales Market Share by Country in 2023
- Figure 53. Europe iPad Docking Stations Revenue Market Share by Country in 2023
- Figure 54. Europe iPad Docking Stations Sales Market Share by Type (2019-2024)
- Figure 55. Europe iPad Docking Stations Sales Market Share by Application (2019-2024)
- Figure 56. Germany iPad Docking Stations Revenue Growth 2019-2024 (\$ Millions)
- Figure 57. France iPad Docking Stations Revenue Growth 2019-2024 (\$ Millions)
- Figure 58. UK iPad Docking Stations Revenue Growth 2019-2024 (\$ Millions)
- Figure 59. Italy iPad Docking Stations Revenue Growth 2019-2024 (\$ Millions)
- Figure 60. Russia iPad Docking Stations Revenue Growth 2019-2024 (\$ Millions)
- Figure 61. Middle East & Africa iPad Docking Stations Sales Market Share by Country in 2023
- Figure 62. Middle East & Africa iPad Docking Stations Revenue Market Share by Country in 2023
- Figure 63. Middle East & Africa iPad Docking Stations Sales Market Share by Type (2019-2024)
- Figure 64. Middle East & Africa iPad Docking Stations Sales Market Share by Application (2019-2024)



- Figure 65. Egypt iPad Docking Stations Revenue Growth 2019-2024 (\$ Millions)
- Figure 66. South Africa iPad Docking Stations Revenue Growth 2019-2024 (\$ Millions)
- Figure 67. Israel iPad Docking Stations Revenue Growth 2019-2024 (\$ Millions)
- Figure 68. Turkey iPad Docking Stations Revenue Growth 2019-2024 (\$ Millions)
- Figure 69. GCC Country iPad Docking Stations Revenue Growth 2019-2024 (\$ Millions)
- Figure 70. Manufacturing Cost Structure Analysis of iPad Docking Stations in 2023
- Figure 71. Manufacturing Process Analysis of iPad Docking Stations
- Figure 72. Industry Chain Structure of iPad Docking Stations
- Figure 73. Channels of Distribution
- Figure 74. Global iPad Docking Stations Sales Market Forecast by Region (2025-2030)
- Figure 75. Global iPad Docking Stations Revenue Market Share Forecast by Region (2025-2030)
- Figure 76. Global iPad Docking Stations Sales Market Share Forecast by Type (2025-2030)
- Figure 77. Global iPad Docking Stations Revenue Market Share Forecast by Type (2025-2030)
- Figure 78. Global iPad Docking Stations Sales Market Share Forecast by Application (2025-2030)
- Figure 79. Global iPad Docking Stations Revenue Market Share Forecast by Application (2025-2030)



#### I would like to order

Product name: Global iPad Docking Stations Market Growth 2024-2030 Product link: <a href="https://marketpublishers.com/r/G72011A490A4EN.html">https://marketpublishers.com/r/G72011A490A4EN.html</a>

Price: US\$ 3,660.00 (Single User License / Electronic Delivery)

If you want to order Corporate License or Hard Copy, please, contact our Customer

Service:

info@marketpublishers.com

### **Payment**

First name:

To pay by Credit Card (Visa, MasterCard, American Express, PayPal), please, click button on product page <a href="https://marketpublishers.com/r/G72011A490A4EN.html">https://marketpublishers.com/r/G72011A490A4EN.html</a>

To pay by Wire Transfer, please, fill in your contact details in the form below:

Last name:	
Email:	
Company:	
Address:	
City:	
Zip code:	
Country:	
Tel:	
Fax:	
Your message:	
	**All fields are required
	Custumer signature

Please, note that by ordering from marketpublishers.com you are agreeing to our Terms & Conditions at <a href="https://marketpublishers.com/docs/terms.html">https://marketpublishers.com/docs/terms.html</a>

To place an order via fax simply print this form, fill in the information below and fax the completed form to +44 20 7900 3970