

Global Intelligent Waste Sorting Equipment Market Growth 2023-2029

https://marketpublishers.com/r/G65797C413FCEN.html

Date: March 2023

Pages: 112

Price: US\$ 3,660.00 (Single User License)

ID: G65797C413FCEN

Abstracts

The report requires updating with new data and is sent in 48 hours after order is placed.

Garbage sorting and recycling equipment, which mainly includes a garbage category identification module, which is used to identify the type of garbage thrown by users and the user's identity information; a garbage sorting and throwing unit, which is used for users to sort and throw garbage; and a garbage sorting and recycling unit, which is used for garbage collection. Personnel sorting and recycling garbage; human body sensing module, used to sense pedestrians close to the device; voice module, used to play operation prompt voice and publicity voice; IC card reading module, used to read user information; thermal printer, used to print user information Identity information and the type of junk thrown. By adopting the technical scheme of the present invention, the device can sense the pedestrian approaching function, operate voice prompts in the whole process, intelligently identify the type of garbage, and automatically classify and collect the waste.

LPI (LP Information)' newest research report, the "Intelligent Waste Sorting Equipment Industry Forecast" looks at past sales and reviews total world Intelligent Waste Sorting Equipment sales in 2022, providing a comprehensive analysis by region and market sector of projected Intelligent Waste Sorting Equipment sales for 2023 through 2029. With Intelligent Waste Sorting Equipment sales broken down by region, market sector and sub-sector, this report provides a detailed analysis in US\$ millions of the world Intelligent Waste Sorting Equipment industry.

This Insight Report provides a comprehensive analysis of the global Intelligent Waste Sorting Equipment landscape and highlights key trends related to product segmentation, company formation, revenue, and market share, latest development, and



M&A activity. This report also analyzes the strategies of leading global companies with a focus on Intelligent Waste Sorting Equipment portfolios and capabilities, market entry strategies, market positions, and geographic footprints, to better understand these firms' unique position in an accelerating global Intelligent Waste Sorting Equipment market.

This Insight Report evaluates the key market trends, drivers, and affecting factors shaping the global outlook for Intelligent Waste Sorting Equipment and breaks down the forecast by type, by application, geography, and market size to highlight emerging pockets of opportunity. With a transparent methodology based on hundreds of bottom-up qualitative and quantitative market inputs, this study forecast offers a highly nuanced view of the current state and future trajectory in the global Intelligent Waste Sorting Equipment.

The global Intelligent Waste Sorting Equipment market size is projected to grow from US\$ million in 2022 to US\$ million in 2029; it is expected to grow at a CAGR of % from 2023 to 2029.

United States market for Intelligent Waste Sorting Equipment is estimated to increase from US\$ million in 2022 to US\$ million by 2029, at a CAGR of % from 2023 through 2029.

China market for Intelligent Waste Sorting Equipment is estimated to increase from US\$ million in 2022 to US\$ million by 2029, at a CAGR of % from 2023 through 2029.

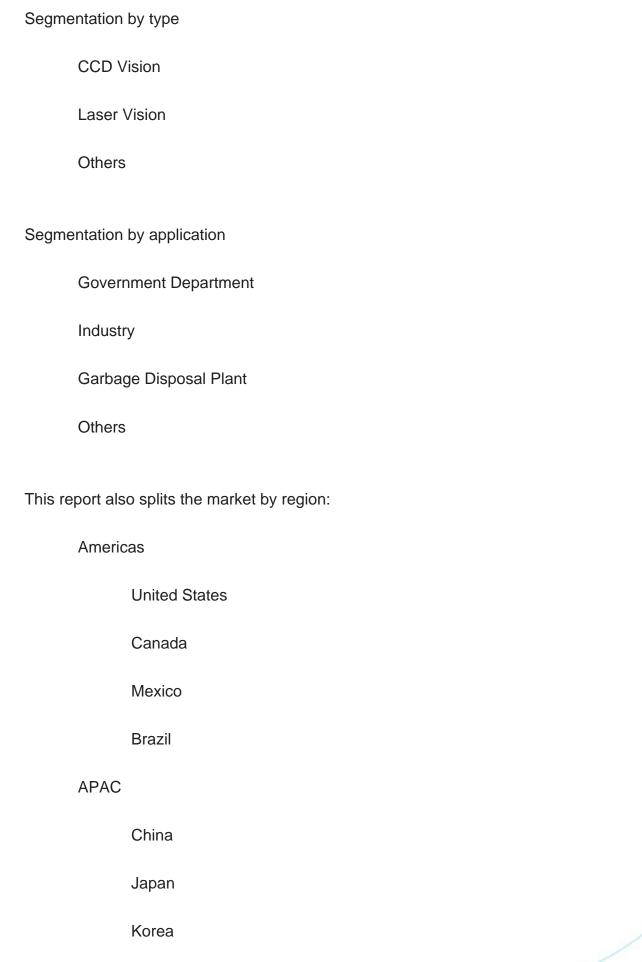
Europe market for Intelligent Waste Sorting Equipment is estimated to increase from US\$ million in 2022 to US\$ million by 2029, at a CAGR of % from 2023 through 2029.

Global key Intelligent Waste Sorting Equipment players cover Waste Initiatives, SUEZ, STEINERT, STADLER, SINTEF, SHERBROOKE OEM, Sesotec, Pellenc ST and MSS, etc. In terms of revenue, the global two largest companies occupied for a share nearly % in 2022.

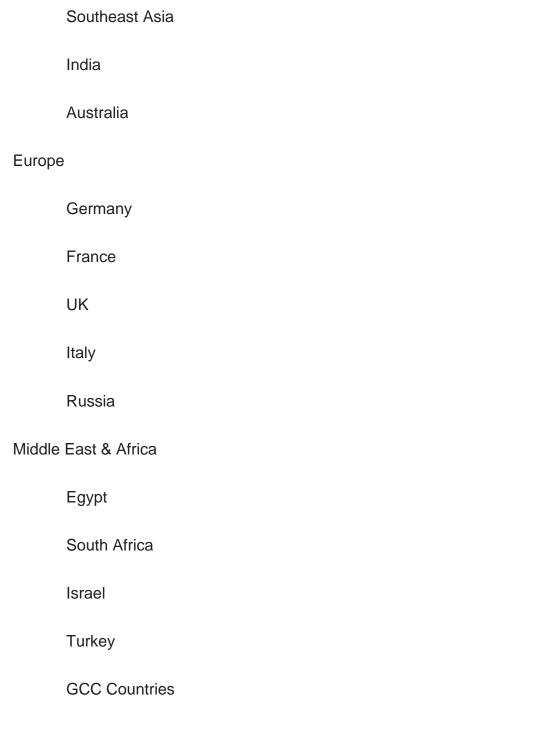
This report presents a comprehensive overview, market shares, and growth opportunities of Intelligent Waste Sorting Equipment market by product type, application, key manufacturers and key regions and countries.

Market Segmentation:







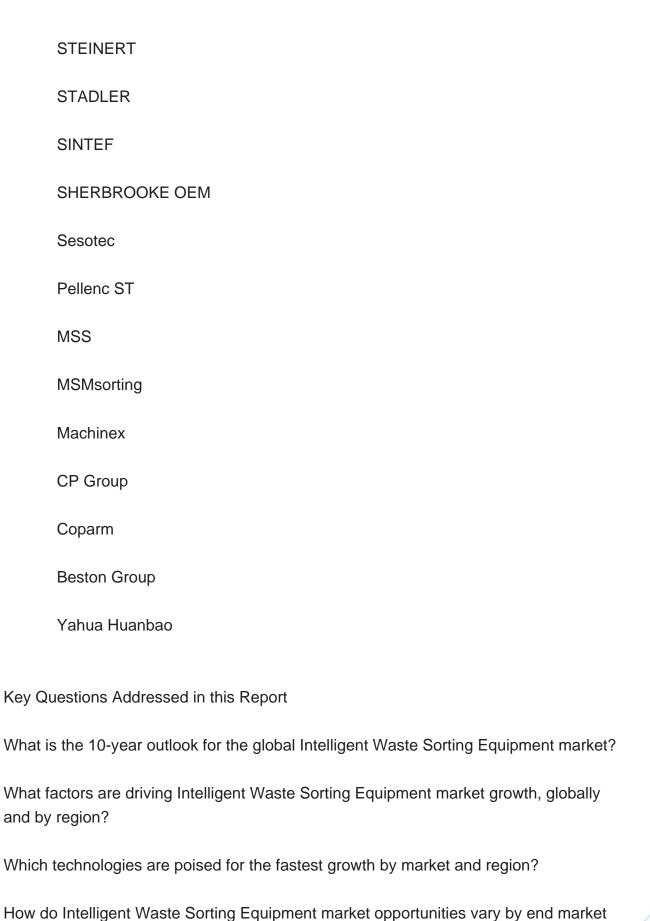


The below companies that are profiled have been selected based on inputs gathered from primary experts and analyzing the company's coverage, product portfolio, its market penetration.

Waste Initiatives

SUEZ





size?



How does Intelligent Waste Sorting Equipment break out type, application?

What are the influences of COVID-19 and Russia-Ukraine war?



Contents

1 SCOPE OF THE REPORT

- 1.1 Market Introduction
- 1.2 Years Considered
- 1.3 Research Objectives
- 1.4 Market Research Methodology
- 1.5 Research Process and Data Source
- 1.6 Economic Indicators
- 1.7 Currency Considered
- 1.8 Market Estimation Caveats

2 EXECUTIVE SUMMARY

- 2.1 World Market Overview
 - 2.1.1 Global Intelligent Waste Sorting Equipment Annual Sales 2018-2029
- 2.1.2 World Current & Future Analysis for Intelligent Waste Sorting Equipment by Geographic Region, 2018, 2022 & 2029
- 2.1.3 World Current & Future Analysis for Intelligent Waste Sorting Equipment by Country/Region, 2018, 2022 & 2029
- 2.2 Intelligent Waste Sorting Equipment Segment by Type
 - 2.2.1 CCD Vision
 - 2.2.2 Laser Vision
 - 2.2.3 Others
- 2.3 Intelligent Waste Sorting Equipment Sales by Type
- 2.3.1 Global Intelligent Waste Sorting Equipment Sales Market Share by Type (2018-2023)
- 2.3.2 Global Intelligent Waste Sorting Equipment Revenue and Market Share by Type (2018-2023)
- 2.3.3 Global Intelligent Waste Sorting Equipment Sale Price by Type (2018-2023)
- 2.4 Intelligent Waste Sorting Equipment Segment by Application
 - 2.4.1 Government Department
 - 2.4.2 Industry
 - 2.4.3 Garbage Disposal Plant
 - 2.4.4 Others
- 2.5 Intelligent Waste Sorting Equipment Sales by Application
- 2.5.1 Global Intelligent Waste Sorting Equipment Sale Market Share by Application (2018-2023)



- 2.5.2 Global Intelligent Waste Sorting Equipment Revenue and Market Share by Application (2018-2023)
- 2.5.3 Global Intelligent Waste Sorting Equipment Sale Price by Application (2018-2023)

3 GLOBAL INTELLIGENT WASTE SORTING EQUIPMENT BY COMPANY

- 3.1 Global Intelligent Waste Sorting Equipment Breakdown Data by Company
- 3.1.1 Global Intelligent Waste Sorting Equipment Annual Sales by Company (2018-2023)
- 3.1.2 Global Intelligent Waste Sorting Equipment Sales Market Share by Company (2018-2023)
- 3.2 Global Intelligent Waste Sorting Equipment Annual Revenue by Company (2018-2023)
- 3.2.1 Global Intelligent Waste Sorting Equipment Revenue by Company (2018-2023)
- 3.2.2 Global Intelligent Waste Sorting Equipment Revenue Market Share by Company (2018-2023)
- 3.3 Global Intelligent Waste Sorting Equipment Sale Price by Company
- 3.4 Key Manufacturers Intelligent Waste Sorting Equipment Producing Area Distribution, Sales Area, Product Type
- 3.4.1 Key Manufacturers Intelligent Waste Sorting Equipment Product Location Distribution
- 3.4.2 Players Intelligent Waste Sorting Equipment Products Offered
- 3.5 Market Concentration Rate Analysis
 - 3.5.1 Competition Landscape Analysis
 - 3.5.2 Concentration Ratio (CR3, CR5 and CR10) & (2018-2023)
- 3.6 New Products and Potential Entrants
- 3.7 Mergers & Acquisitions, Expansion

4 WORLD HISTORIC REVIEW FOR INTELLIGENT WASTE SORTING EQUIPMENT BY GEOGRAPHIC REGION

- 4.1 World Historic Intelligent Waste Sorting Equipment Market Size by Geographic Region (2018-2023)
- 4.1.1 Global Intelligent Waste Sorting Equipment Annual Sales by Geographic Region (2018-2023)
- 4.1.2 Global Intelligent Waste Sorting Equipment Annual Revenue by Geographic Region (2018-2023)
- 4.2 World Historic Intelligent Waste Sorting Equipment Market Size by Country/Region



(2018-2023)

- 4.2.1 Global Intelligent Waste Sorting Equipment Annual Sales by Country/Region (2018-2023)
- 4.2.2 Global Intelligent Waste Sorting Equipment Annual Revenue by Country/Region (2018-2023)
- 4.3 Americas Intelligent Waste Sorting Equipment Sales Growth
- 4.4 APAC Intelligent Waste Sorting Equipment Sales Growth
- 4.5 Europe Intelligent Waste Sorting Equipment Sales Growth
- 4.6 Middle East & Africa Intelligent Waste Sorting Equipment Sales Growth

5 AMERICAS

- 5.1 Americas Intelligent Waste Sorting Equipment Sales by Country
- 5.1.1 Americas Intelligent Waste Sorting Equipment Sales by Country (2018-2023)
- 5.1.2 Americas Intelligent Waste Sorting Equipment Revenue by Country (2018-2023)
- 5.2 Americas Intelligent Waste Sorting Equipment Sales by Type
- 5.3 Americas Intelligent Waste Sorting Equipment Sales by Application
- 5.4 United States
- 5.5 Canada
- 5.6 Mexico
- 5.7 Brazil

6 APAC

- 6.1 APAC Intelligent Waste Sorting Equipment Sales by Region
 - 6.1.1 APAC Intelligent Waste Sorting Equipment Sales by Region (2018-2023)
 - 6.1.2 APAC Intelligent Waste Sorting Equipment Revenue by Region (2018-2023)
- 6.2 APAC Intelligent Waste Sorting Equipment Sales by Type
- 6.3 APAC Intelligent Waste Sorting Equipment Sales by Application
- 6.4 China
- 6.5 Japan
- 6.6 South Korea
- 6.7 Southeast Asia
- 6.8 India
- 6.9 Australia
- 6.10 China Taiwan

7 EUROPE



- 7.1 Europe Intelligent Waste Sorting Equipment by Country
 - 7.1.1 Europe Intelligent Waste Sorting Equipment Sales by Country (2018-2023)
- 7.1.2 Europe Intelligent Waste Sorting Equipment Revenue by Country (2018-2023)
- 7.2 Europe Intelligent Waste Sorting Equipment Sales by Type
- 7.3 Europe Intelligent Waste Sorting Equipment Sales by Application
- 7.4 Germany
- 7.5 France
- 7.6 UK
- 7.7 Italy
- 7.8 Russia

8 MIDDLE EAST & AFRICA

- 8.1 Middle East & Africa Intelligent Waste Sorting Equipment by Country
- 8.1.1 Middle East & Africa Intelligent Waste Sorting Equipment Sales by Country (2018-2023)
- 8.1.2 Middle East & Africa Intelligent Waste Sorting Equipment Revenue by Country (2018-2023)
- 8.2 Middle East & Africa Intelligent Waste Sorting Equipment Sales by Type
- 8.3 Middle East & Africa Intelligent Waste Sorting Equipment Sales by Application
- 8.4 Egypt
- 8.5 South Africa
- 8.6 Israel
- 8.7 Turkey
- 8.8 GCC Countries

9 MARKET DRIVERS, CHALLENGES AND TRENDS

- 9.1 Market Drivers & Growth Opportunities
- 9.2 Market Challenges & Risks
- 9.3 Industry Trends

10 MANUFACTURING COST STRUCTURE ANALYSIS

- 10.1 Raw Material and Suppliers
- 10.2 Manufacturing Cost Structure Analysis of Intelligent Waste Sorting Equipment
- 10.3 Manufacturing Process Analysis of Intelligent Waste Sorting Equipment
- 10.4 Industry Chain Structure of Intelligent Waste Sorting Equipment



11 MARKETING, DISTRIBUTORS AND CUSTOMER

- 11.1 Sales Channel
 - 11.1.1 Direct Channels
 - 11.1.2 Indirect Channels
- 11.2 Intelligent Waste Sorting Equipment Distributors
- 11.3 Intelligent Waste Sorting Equipment Customer

12 WORLD FORECAST REVIEW FOR INTELLIGENT WASTE SORTING EQUIPMENT BY GEOGRAPHIC REGION

- 12.1 Global Intelligent Waste Sorting Equipment Market Size Forecast by Region
 - 12.1.1 Global Intelligent Waste Sorting Equipment Forecast by Region (2024-2029)
- 12.1.2 Global Intelligent Waste Sorting Equipment Annual Revenue Forecast by Region (2024-2029)
- 12.2 Americas Forecast by Country
- 12.3 APAC Forecast by Region
- 12.4 Europe Forecast by Country
- 12.5 Middle East & Africa Forecast by Country
- 12.6 Global Intelligent Waste Sorting Equipment Forecast by Type
- 12.7 Global Intelligent Waste Sorting Equipment Forecast by Application

13 KEY PLAYERS ANALYSIS

- 13.1 Waste Initiatives
 - 13.1.1 Waste Initiatives Company Information
- 13.1.2 Waste Initiatives Intelligent Waste Sorting Equipment Product Portfolios and Specifications
- 13.1.3 Waste Initiatives Intelligent Waste Sorting Equipment Sales, Revenue, Price and Gross Margin (2018-2023)
 - 13.1.4 Waste Initiatives Main Business Overview
 - 13.1.5 Waste Initiatives Latest Developments
- 13.2 SUEZ
 - 13.2.1 SUEZ Company Information
- 13.2.2 SUEZ Intelligent Waste Sorting Equipment Product Portfolios and Specifications
- 13.2.3 SUEZ Intelligent Waste Sorting Equipment Sales, Revenue, Price and Gross Margin (2018-2023)
 - 13.2.4 SUEZ Main Business Overview



- 13.2.5 SUEZ Latest Developments
- 13.3 STEINERT
 - 13.3.1 STEINERT Company Information
- 13.3.2 STEINERT Intelligent Waste Sorting Equipment Product Portfolios and Specifications
- 13.3.3 STEINERT Intelligent Waste Sorting Equipment Sales, Revenue, Price and Gross Margin (2018-2023)
 - 13.3.4 STEINERT Main Business Overview
 - 13.3.5 STEINERT Latest Developments
- 13.4 STADLER
 - 13.4.1 STADLER Company Information
- 13.4.2 STADLER Intelligent Waste Sorting Equipment Product Portfolios and Specifications
- 13.4.3 STADLER Intelligent Waste Sorting Equipment Sales, Revenue, Price and Gross Margin (2018-2023)
 - 13.4.4 STADLER Main Business Overview
 - 13.4.5 STADLER Latest Developments
- **13.5 SINTEF**
 - 13.5.1 SINTEF Company Information
- 13.5.2 SINTEF Intelligent Waste Sorting Equipment Product Portfolios and Specifications
- 13.5.3 SINTEF Intelligent Waste Sorting Equipment Sales, Revenue, Price and Gross Margin (2018-2023)
 - 13.5.4 SINTEF Main Business Overview
 - 13.5.5 SINTEF Latest Developments
- 13.6 SHERBROOKE OEM
 - 13.6.1 SHERBROOKE OEM Company Information
- 13.6.2 SHERBROOKE OEM Intelligent Waste Sorting Equipment Product Portfolios and Specifications
- 13.6.3 SHERBROOKE OEM Intelligent Waste Sorting Equipment Sales, Revenue, Price and Gross Margin (2018-2023)
 - 13.6.4 SHERBROOKE OEM Main Business Overview
 - 13.6.5 SHERBROOKE OEM Latest Developments
- 13.7 Sesotec
 - 13.7.1 Sesotec Company Information
- 13.7.2 Sesotec Intelligent Waste Sorting Equipment Product Portfolios and Specifications
- 13.7.3 Sesotec Intelligent Waste Sorting Equipment Sales, Revenue, Price and Gross Margin (2018-2023)



- 13.7.4 Sesotec Main Business Overview
- 13.7.5 Sesotec Latest Developments
- 13.8 Pellenc ST
 - 13.8.1 Pellenc ST Company Information
- 13.8.2 Pellenc ST Intelligent Waste Sorting Equipment Product Portfolios and Specifications
- 13.8.3 Pellenc ST Intelligent Waste Sorting Equipment Sales, Revenue, Price and Gross Margin (2018-2023)
 - 13.8.4 Pellenc ST Main Business Overview
 - 13.8.5 Pellenc ST Latest Developments
- 13.9 MSS
 - 13.9.1 MSS Company Information
 - 13.9.2 MSS Intelligent Waste Sorting Equipment Product Portfolios and Specifications
- 13.9.3 MSS Intelligent Waste Sorting Equipment Sales, Revenue, Price and Gross Margin (2018-2023)
 - 13.9.4 MSS Main Business Overview
 - 13.9.5 MSS Latest Developments
- 13.10 MSMsorting
 - 13.10.1 MSMsorting Company Information
- 13.10.2 MSMsorting Intelligent Waste Sorting Equipment Product Portfolios and Specifications
- 13.10.3 MSMsorting Intelligent Waste Sorting Equipment Sales, Revenue, Price and Gross Margin (2018-2023)
 - 13.10.4 MSMsorting Main Business Overview
 - 13.10.5 MSMsorting Latest Developments
- 13.11 Machinex
 - 13.11.1 Machinex Company Information
- 13.11.2 Machinex Intelligent Waste Sorting Equipment Product Portfolios and Specifications
- 13.11.3 Machinex Intelligent Waste Sorting Equipment Sales, Revenue, Price and Gross Margin (2018-2023)
 - 13.11.4 Machinex Main Business Overview
 - 13.11.5 Machinex Latest Developments
- 13.12 CP Group
- 13.12.1 CP Group Company Information
- 13.12.2 CP Group Intelligent Waste Sorting Equipment Product Portfolios and Specifications
- 13.12.3 CP Group Intelligent Waste Sorting Equipment Sales, Revenue, Price and Gross Margin (2018-2023)



- 13.12.4 CP Group Main Business Overview
- 13.12.5 CP Group Latest Developments
- 13.13 Coparm
 - 13.13.1 Coparm Company Information
- 13.13.2 Coparm Intelligent Waste Sorting Equipment Product Portfolios and Specifications
- 13.13.3 Coparm Intelligent Waste Sorting Equipment Sales, Revenue, Price and Gross Margin (2018-2023)
 - 13.13.4 Coparm Main Business Overview
 - 13.13.5 Coparm Latest Developments
- 13.14 Beston Group
 - 13.14.1 Beston Group Company Information
- 13.14.2 Beston Group Intelligent Waste Sorting Equipment Product Portfolios and Specifications
- 13.14.3 Beston Group Intelligent Waste Sorting Equipment Sales, Revenue, Price and Gross Margin (2018-2023)
 - 13.14.4 Beston Group Main Business Overview
 - 13.14.5 Beston Group Latest Developments
- 13.15 Yahua Huanbao
 - 13.15.1 Yahua Huanbao Company Information
- 13.15.2 Yahua Huanbao Intelligent Waste Sorting Equipment Product Portfolios and Specifications
- 13.15.3 Yahua Huanbao Intelligent Waste Sorting Equipment Sales, Revenue, Price and Gross Margin (2018-2023)
 - 13.15.4 Yahua Huanbao Main Business Overview
 - 13.15.5 Yahua Huanbao Latest Developments

14 RESEARCH FINDINGS AND CONCLUSION



List Of Tables

LIST OF TABLES

- Table 1. Intelligent Waste Sorting Equipment Annual Sales CAGR by Geographic Region (2018, 2022 & 2029) & (\$ millions)
- Table 2. Intelligent Waste Sorting Equipment Annual Sales CAGR by Country/Region (2018, 2022 & 2029) & (\$ millions)
- Table 3. Major Players of CCD Vision
- Table 4. Major Players of Laser Vision
- Table 5. Major Players of Others
- Table 6. Global Intelligent Waste Sorting Equipment Sales by Type (2018-2023) & (K Units)
- Table 7. Global Intelligent Waste Sorting Equipment Sales Market Share by Type (2018-2023)
- Table 8. Global Intelligent Waste Sorting Equipment Revenue by Type (2018-2023) & (\$ million)
- Table 9. Global Intelligent Waste Sorting Equipment Revenue Market Share by Type (2018-2023)
- Table 10. Global Intelligent Waste Sorting Equipment Sale Price by Type (2018-2023) & (US\$/Unit)
- Table 11. Global Intelligent Waste Sorting Equipment Sales by Application (2018-2023) & (K Units)
- Table 12. Global Intelligent Waste Sorting Equipment Sales Market Share by Application (2018-2023)
- Table 13. Global Intelligent Waste Sorting Equipment Revenue by Application (2018-2023)
- Table 14. Global Intelligent Waste Sorting Equipment Revenue Market Share by Application (2018-2023)
- Table 15. Global Intelligent Waste Sorting Equipment Sale Price by Application (2018-2023) & (US\$/Unit)
- Table 16. Global Intelligent Waste Sorting Equipment Sales by Company (2018-2023) & (K Units)
- Table 17. Global Intelligent Waste Sorting Equipment Sales Market Share by Company (2018-2023)
- Table 18. Global Intelligent Waste Sorting Equipment Revenue by Company (2018-2023) (\$ Millions)
- Table 19. Global Intelligent Waste Sorting Equipment Revenue Market Share by Company (2018-2023)



- Table 20. Global Intelligent Waste Sorting Equipment Sale Price by Company (2018-2023) & (US\$/Unit)
- Table 21. Key Manufacturers Intelligent Waste Sorting Equipment Producing Area Distribution and Sales Area
- Table 22. Players Intelligent Waste Sorting Equipment Products Offered
- Table 23. Intelligent Waste Sorting Equipment Concentration Ratio (CR3, CR5 and CR10) & (2018-2023)
- Table 24. New Products and Potential Entrants
- Table 25. Mergers & Acquisitions, Expansion
- Table 26. Global Intelligent Waste Sorting Equipment Sales by Geographic Region (2018-2023) & (K Units)
- Table 27. Global Intelligent Waste Sorting Equipment Sales Market Share Geographic Region (2018-2023)
- Table 28. Global Intelligent Waste Sorting Equipment Revenue by Geographic Region (2018-2023) & (\$ millions)
- Table 29. Global Intelligent Waste Sorting Equipment Revenue Market Share by Geographic Region (2018-2023)
- Table 30. Global Intelligent Waste Sorting Equipment Sales by Country/Region (2018-2023) & (K Units)
- Table 31. Global Intelligent Waste Sorting Equipment Sales Market Share by Country/Region (2018-2023)
- Table 32. Global Intelligent Waste Sorting Equipment Revenue by Country/Region (2018-2023) & (\$ millions)
- Table 33. Global Intelligent Waste Sorting Equipment Revenue Market Share by Country/Region (2018-2023)
- Table 34. Americas Intelligent Waste Sorting Equipment Sales by Country (2018-2023) & (K Units)
- Table 35. Americas Intelligent Waste Sorting Equipment Sales Market Share by Country (2018-2023)
- Table 36. Americas Intelligent Waste Sorting Equipment Revenue by Country (2018-2023) & (\$ Millions)
- Table 37. Americas Intelligent Waste Sorting Equipment Revenue Market Share by Country (2018-2023)
- Table 38. Americas Intelligent Waste Sorting Equipment Sales by Type (2018-2023) & (K Units)
- Table 39. Americas Intelligent Waste Sorting Equipment Sales by Application (2018-2023) & (K Units)
- Table 40. APAC Intelligent Waste Sorting Equipment Sales by Region (2018-2023) & (K Units)



- Table 41. APAC Intelligent Waste Sorting Equipment Sales Market Share by Region (2018-2023)
- Table 42. APAC Intelligent Waste Sorting Equipment Revenue by Region (2018-2023) & (\$ Millions)
- Table 43. APAC Intelligent Waste Sorting Equipment Revenue Market Share by Region (2018-2023)
- Table 44. APAC Intelligent Waste Sorting Equipment Sales by Type (2018-2023) & (K Units)
- Table 45. APAC Intelligent Waste Sorting Equipment Sales by Application (2018-2023) & (K Units)
- Table 46. Europe Intelligent Waste Sorting Equipment Sales by Country (2018-2023) & (K Units)
- Table 47. Europe Intelligent Waste Sorting Equipment Sales Market Share by Country (2018-2023)
- Table 48. Europe Intelligent Waste Sorting Equipment Revenue by Country (2018-2023) & (\$ Millions)
- Table 49. Europe Intelligent Waste Sorting Equipment Revenue Market Share by Country (2018-2023)
- Table 50. Europe Intelligent Waste Sorting Equipment Sales by Type (2018-2023) & (K Units)
- Table 51. Europe Intelligent Waste Sorting Equipment Sales by Application (2018-2023) & (K Units)
- Table 52. Middle East & Africa Intelligent Waste Sorting Equipment Sales by Country (2018-2023) & (K Units)
- Table 53. Middle East & Africa Intelligent Waste Sorting Equipment Sales Market Share by Country (2018-2023)
- Table 54. Middle East & Africa Intelligent Waste Sorting Equipment Revenue by Country (2018-2023) & (\$ Millions)
- Table 55. Middle East & Africa Intelligent Waste Sorting Equipment Revenue Market Share by Country (2018-2023)
- Table 56. Middle East & Africa Intelligent Waste Sorting Equipment Sales by Type (2018-2023) & (K Units)
- Table 57. Middle East & Africa Intelligent Waste Sorting Equipment Sales by Application (2018-2023) & (K Units)
- Table 58. Key Market Drivers & Growth Opportunities of Intelligent Waste Sorting Equipment
- Table 59. Key Market Challenges & Risks of Intelligent Waste Sorting Equipment
- Table 60. Key Industry Trends of Intelligent Waste Sorting Equipment
- Table 61. Intelligent Waste Sorting Equipment Raw Material



- Table 62. Key Suppliers of Raw Materials
- Table 63. Intelligent Waste Sorting Equipment Distributors List
- Table 64. Intelligent Waste Sorting Equipment Customer List
- Table 65. Global Intelligent Waste Sorting Equipment Sales Forecast by Region (2024-2029) & (K Units)
- Table 66. Global Intelligent Waste Sorting Equipment Revenue Forecast by Region (2024-2029) & (\$ millions)
- Table 67. Americas Intelligent Waste Sorting Equipment Sales Forecast by Country (2024-2029) & (K Units)
- Table 68. Americas Intelligent Waste Sorting Equipment Revenue Forecast by Country (2024-2029) & (\$ millions)
- Table 69. APAC Intelligent Waste Sorting Equipment Sales Forecast by Region (2024-2029) & (K Units)
- Table 70. APAC Intelligent Waste Sorting Equipment Revenue Forecast by Region (2024-2029) & (\$ millions)
- Table 71. Europe Intelligent Waste Sorting Equipment Sales Forecast by Country (2024-2029) & (K Units)
- Table 72. Europe Intelligent Waste Sorting Equipment Revenue Forecast by Country (2024-2029) & (\$ millions)
- Table 73. Middle East & Africa Intelligent Waste Sorting Equipment Sales Forecast by Country (2024-2029) & (K Units)
- Table 74. Middle East & Africa Intelligent Waste Sorting Equipment Revenue Forecast by Country (2024-2029) & (\$ millions)
- Table 75. Global Intelligent Waste Sorting Equipment Sales Forecast by Type (2024-2029) & (K Units)
- Table 76. Global Intelligent Waste Sorting Equipment Revenue Forecast by Type (2024-2029) & (\$ Millions)
- Table 77. Global Intelligent Waste Sorting Equipment Sales Forecast by Application (2024-2029) & (K Units)
- Table 78. Global Intelligent Waste Sorting Equipment Revenue Forecast by Application (2024-2029) & (\$ Millions)
- Table 79. Waste Initiatives Basic Information, Intelligent Waste Sorting Equipment Manufacturing Base, Sales Area and Its Competitors
- Table 80. Waste Initiatives Intelligent Waste Sorting Equipment Product Portfolios and Specifications
- Table 81. Waste Initiatives Intelligent Waste Sorting Equipment Sales (K Units),
- Revenue (\$ Million), Price (US\$/Unit) and Gross Margin (2018-2023)
- Table 82. Waste Initiatives Main Business
- Table 83. Waste Initiatives Latest Developments



Table 84. SUEZ Basic Information, Intelligent Waste Sorting Equipment Manufacturing Base, Sales Area and Its Competitors

Table 85. SUEZ Intelligent Waste Sorting Equipment Product Portfolios and Specifications

Table 86. SUEZ Intelligent Waste Sorting Equipment Sales (K Units), Revenue (\$ Million), Price (US\$/Unit) and Gross Margin (2018-2023)

Table 87. SUEZ Main Business

Table 88. SUEZ Latest Developments

Table 89. STEINERT Basic Information, Intelligent Waste Sorting Equipment

Manufacturing Base, Sales Area and Its Competitors

Table 90. STEINERT Intelligent Waste Sorting Equipment Product Portfolios and Specifications

Table 91. STEINERT Intelligent Waste Sorting Equipment Sales (K Units), Revenue (\$ Million), Price (US\$/Unit) and Gross Margin (2018-2023)

Table 92. STEINERT Main Business

Table 93. STEINERT Latest Developments

Table 94. STADLER Basic Information, Intelligent Waste Sorting Equipment

Manufacturing Base, Sales Area and Its Competitors

Table 95. STADLER Intelligent Waste Sorting Equipment Product Portfolios and Specifications

Table 96. STADLER Intelligent Waste Sorting Equipment Sales (K Units), Revenue (\$ Million), Price (US\$/Unit) and Gross Margin (2018-2023)

Table 97. STADLER Main Business

Table 98. STADLER Latest Developments

Table 99. SINTEF Basic Information, Intelligent Waste Sorting Equipment

Manufacturing Base, Sales Area and Its Competitors

Table 100. SINTEF Intelligent Waste Sorting Equipment Product Portfolios and Specifications

Table 101. SINTEF Intelligent Waste Sorting Equipment Sales (K Units), Revenue (\$ Million), Price (US\$/Unit) and Gross Margin (2018-2023)

Table 102. SINTEF Main Business

Table 103. SINTEF Latest Developments

Table 104. SHERBROOKE OEM Basic Information, Intelligent Waste Sorting

Equipment Manufacturing Base, Sales Area and Its Competitors

Table 105. SHERBROOKE OEM Intelligent Waste Sorting Equipment Product Portfolios and Specifications

Table 106. SHERBROOKE OEM Intelligent Waste Sorting Equipment Sales (K Units),

Revenue (\$ Million), Price (US\$/Unit) and Gross Margin (2018-2023)

Table 107. SHERBROOKE OEM Main Business



Table 108. SHERBROOKE OEM Latest Developments

Table 109. Sesotec Basic Information, Intelligent Waste Sorting Equipment

Manufacturing Base, Sales Area and Its Competitors

Table 110. Sesotec Intelligent Waste Sorting Equipment Product Portfolios and Specifications

Table 111. Sesotec Intelligent Waste Sorting Equipment Sales (K Units), Revenue (\$

Million), Price (US\$/Unit) and Gross Margin (2018-2023)

Table 112. Sesotec Main Business

Table 113. Sesotec Latest Developments

Table 114. Pellenc ST Basic Information, Intelligent Waste Sorting Equipment

Manufacturing Base, Sales Area and Its Competitors

Table 115. Pellenc ST Intelligent Waste Sorting Equipment Product Portfolios and Specifications

Table 116. Pellenc ST Intelligent Waste Sorting Equipment Sales (K Units), Revenue (\$

Million), Price (US\$/Unit) and Gross Margin (2018-2023)

Table 117. Pellenc ST Main Business

Table 118. Pellenc ST Latest Developments

Table 119. MSS Basic Information, Intelligent Waste Sorting Equipment Manufacturing

Base, Sales Area and Its Competitors

Table 120. MSS Intelligent Waste Sorting Equipment Product Portfolios and

Specifications

Table 121. MSS Intelligent Waste Sorting Equipment Sales (K Units), Revenue (\$

Million), Price (US\$/Unit) and Gross Margin (2018-2023)

Table 122. MSS Main Business

Table 123. MSS Latest Developments

Table 124. MSMsorting Basic Information, Intelligent Waste Sorting Equipment

Manufacturing Base, Sales Area and Its Competitors

Table 125. MSMsorting Intelligent Waste Sorting Equipment Product Portfolios and

Specifications

Table 126. MSMsorting Intelligent Waste Sorting Equipment Sales (K Units), Revenue

(\$ Million), Price (US\$/Unit) and Gross Margin (2018-2023)

Table 127. MSMsorting Main Business

Table 128. MSMsorting Latest Developments

Table 129. Machinex Basic Information, Intelligent Waste Sorting Equipment

Manufacturing Base, Sales Area and Its Competitors

Table 130. Machinex Intelligent Waste Sorting Equipment Product Portfolios and

Specifications

Table 131. Machinex Intelligent Waste Sorting Equipment Sales (K Units), Revenue (\$

Million), Price (US\$/Unit) and Gross Margin (2018-2023)



Table 132. Machinex Main Business

Table 133. Machinex Latest Developments

Table 134. CP Group Basic Information, Intelligent Waste Sorting Equipment

Manufacturing Base, Sales Area and Its Competitors

Table 135. CP Group Intelligent Waste Sorting Equipment Product Portfolios and Specifications

Table 136. CP Group Intelligent Waste Sorting Equipment Sales (K Units), Revenue (\$ Million), Price (US\$/Unit) and Gross Margin (2018-2023)

Table 137. CP Group Main Business

Table 138. CP Group Latest Developments

Table 139. Coparm Basic Information, Intelligent Waste Sorting Equipment

Manufacturing Base, Sales Area and Its Competitors

Table 140. Coparm Intelligent Waste Sorting Equipment Product Portfolios and Specifications

Table 141. Coparm Intelligent Waste Sorting Equipment Sales (K Units), Revenue (\$ Million), Price (US\$/Unit) and Gross Margin (2018-2023)

Table 142. Coparm Main Business

Table 143. Coparm Latest Developments

Table 144. Beston Group Basic Information, Intelligent Waste Sorting Equipment Manufacturing Base, Sales Area and Its Competitors

Table 145. Beston Group Intelligent Waste Sorting Equipment Product Portfolios and Specifications

Table 146. Beston Group Intelligent Waste Sorting Equipment Sales (K Units), Revenue (\$ Million), Price (US\$/Unit) and Gross Margin (2018-2023)

Table 147. Beston Group Main Business

Table 148. Beston Group Latest Developments

Table 149. Yahua Huanbao Basic Information, Intelligent Waste Sorting Equipment Manufacturing Base, Sales Area and Its Competitors

Table 150. Yahua Huanbao Intelligent Waste Sorting Equipment Product Portfolios and Specifications

Table 151. Yahua Huanbao Intelligent Waste Sorting Equipment Sales (K Units),

Revenue (\$ Million), Price (US\$/Unit) and Gross Margin (2018-2023)

Table 152. Yahua Huanbao Main Business

Table 153. Yahua Huanbao Latest Developments



List Of Figures

LIST OF FIGURES

- Figure 1. Picture of Intelligent Waste Sorting Equipment
- Figure 2. Intelligent Waste Sorting Equipment Report Years Considered
- Figure 3. Research Objectives
- Figure 4. Research Methodology
- Figure 5. Research Process and Data Source
- Figure 6. Global Intelligent Waste Sorting Equipment Sales Growth Rate 2018-2029 (K Units)
- Figure 7. Global Intelligent Waste Sorting Equipment Revenue Growth Rate 2018-2029 (\$ Millions)
- Figure 8. Intelligent Waste Sorting Equipment Sales by Region (2018, 2022 & 2029) & (\$ Millions)
- Figure 9. Product Picture of CCD Vision
- Figure 10. Product Picture of Laser Vision
- Figure 11. Product Picture of Others
- Figure 12. Global Intelligent Waste Sorting Equipment Sales Market Share by Type in 2022
- Figure 13. Global Intelligent Waste Sorting Equipment Revenue Market Share by Type (2018-2023)
- Figure 14. Intelligent Waste Sorting Equipment Consumed in Government Department
- Figure 15. Global Intelligent Waste Sorting Equipment Market: Government Department (2018-2023) & (K Units)
- Figure 16. Intelligent Waste Sorting Equipment Consumed in Industry
- Figure 17. Global Intelligent Waste Sorting Equipment Market: Industry (2018-2023) & (K Units)
- Figure 18. Intelligent Waste Sorting Equipment Consumed in Garbage Disposal Plant
- Figure 19. Global Intelligent Waste Sorting Equipment Market: Garbage Disposal Plant (2018-2023) & (K Units)
- Figure 20. Intelligent Waste Sorting Equipment Consumed in Others
- Figure 21. Global Intelligent Waste Sorting Equipment Market: Others (2018-2023) & (K Units)
- Figure 22. Global Intelligent Waste Sorting Equipment Sales Market Share by Application (2022)
- Figure 23. Global Intelligent Waste Sorting Equipment Revenue Market Share by Application in 2022
- Figure 24. Intelligent Waste Sorting Equipment Sales Market by Company in 2022 (K



Units)

Figure 25. Global Intelligent Waste Sorting Equipment Sales Market Share by Company in 2022

Figure 26. Intelligent Waste Sorting Equipment Revenue Market by Company in 2022 (\$ Million)

Figure 27. Global Intelligent Waste Sorting Equipment Revenue Market Share by Company in 2022

Figure 28. Global Intelligent Waste Sorting Equipment Sales Market Share by Geographic Region (2018-2023)

Figure 29. Global Intelligent Waste Sorting Equipment Revenue Market Share by Geographic Region in 2022

Figure 30. Americas Intelligent Waste Sorting Equipment Sales 2018-2023 (K Units)

Figure 31. Americas Intelligent Waste Sorting Equipment Revenue 2018-2023 (\$ Millions)

Figure 32. APAC Intelligent Waste Sorting Equipment Sales 2018-2023 (K Units)

Figure 33. APAC Intelligent Waste Sorting Equipment Revenue 2018-2023 (\$ Millions)

Figure 34. Europe Intelligent Waste Sorting Equipment Sales 2018-2023 (K Units)

Figure 35. Europe Intelligent Waste Sorting Equipment Revenue 2018-2023 (\$ Millions)

Figure 36. Middle East & Africa Intelligent Waste Sorting Equipment Sales 2018-2023 (K Units)

Figure 37. Middle East & Africa Intelligent Waste Sorting Equipment Revenue 2018-2023 (\$ Millions)

Figure 38. Americas Intelligent Waste Sorting Equipment Sales Market Share by Country in 2022

Figure 39. Americas Intelligent Waste Sorting Equipment Revenue Market Share by Country in 2022

Figure 40. Americas Intelligent Waste Sorting Equipment Sales Market Share by Type (2018-2023)

Figure 41. Americas Intelligent Waste Sorting Equipment Sales Market Share by Application (2018-2023)

Figure 42. United States Intelligent Waste Sorting Equipment Revenue Growth 2018-2023 (\$ Millions)

Figure 43. Canada Intelligent Waste Sorting Equipment Revenue Growth 2018-2023 (\$ Millions)

Figure 44. Mexico Intelligent Waste Sorting Equipment Revenue Growth 2018-2023 (\$ Millions)

Figure 45. Brazil Intelligent Waste Sorting Equipment Revenue Growth 2018-2023 (\$ Millions)

Figure 46. APAC Intelligent Waste Sorting Equipment Sales Market Share by Region in



2022

Figure 47. APAC Intelligent Waste Sorting Equipment Revenue Market Share by Regions in 2022

Figure 48. APAC Intelligent Waste Sorting Equipment Sales Market Share by Type (2018-2023)

Figure 49. APAC Intelligent Waste Sorting Equipment Sales Market Share by Application (2018-2023)

Figure 50. China Intelligent Waste Sorting Equipment Revenue Growth 2018-2023 (\$ Millions)

Figure 51. Japan Intelligent Waste Sorting Equipment Revenue Growth 2018-2023 (\$ Millions)

Figure 52. South Korea Intelligent Waste Sorting Equipment Revenue Growth 2018-2023 (\$ Millions)

Figure 53. Southeast Asia Intelligent Waste Sorting Equipment Revenue Growth 2018-2023 (\$ Millions)

Figure 54. India Intelligent Waste Sorting Equipment Revenue Growth 2018-2023 (\$ Millions)

Figure 55. Australia Intelligent Waste Sorting Equipment Revenue Growth 2018-2023 (\$ Millions)

Figure 56. China Taiwan Intelligent Waste Sorting Equipment Revenue Growth 2018-2023 (\$ Millions)

Figure 57. Europe Intelligent Waste Sorting Equipment Sales Market Share by Country in 2022

Figure 58. Europe Intelligent Waste Sorting Equipment Revenue Market Share by Country in 2022

Figure 59. Europe Intelligent Waste Sorting Equipment Sales Market Share by Type (2018-2023)

Figure 60. Europe Intelligent Waste Sorting Equipment Sales Market Share by Application (2018-2023)

Figure 61. Germany Intelligent Waste Sorting Equipment Revenue Growth 2018-2023 (\$ Millions)

Figure 62. France Intelligent Waste Sorting Equipment Revenue Growth 2018-2023 (\$ Millions)

Figure 63. UK Intelligent Waste Sorting Equipment Revenue Growth 2018-2023 (\$ Millions)

Figure 64. Italy Intelligent Waste Sorting Equipment Revenue Growth 2018-2023 (\$ Millions)

Figure 65. Russia Intelligent Waste Sorting Equipment Revenue Growth 2018-2023 (\$ Millions)



Figure 66. Middle East & Africa Intelligent Waste Sorting Equipment Sales Market Share by Country in 2022

Figure 67. Middle East & Africa Intelligent Waste Sorting Equipment Revenue Market Share by Country in 2022

Figure 68. Middle East & Africa Intelligent Waste Sorting Equipment Sales Market Share by Type (2018-2023)

Figure 69. Middle East & Africa Intelligent Waste Sorting Equipment Sales Market Share by Application (2018-2023)

Figure 70. Egypt Intelligent Waste Sorting Equipment Revenue Growth 2018-2023 (\$ Millions)

Figure 71. South Africa Intelligent Waste Sorting Equipment Revenue Growth 2018-2023 (\$ Millions)

Figure 72. Israel Intelligent Waste Sorting Equipment Revenue Growth 2018-2023 (\$ Millions)

Figure 73. Turkey Intelligent Waste Sorting Equipment Revenue Growth 2018-2023 (\$ Millions)

Figure 74. GCC Country Intelligent Waste Sorting Equipment Revenue Growth 2018-2023 (\$ Millions)

Figure 75. Manufacturing Cost Structure Analysis of Intelligent Waste Sorting Equipment in 2022

Figure 76. Manufacturing Process Analysis of Intelligent Waste Sorting Equipment

Figure 77. Industry Chain Structure of Intelligent Waste Sorting Equipment

Figure 78. Channels of Distribution

Figure 79. Global Intelligent Waste Sorting Equipment Sales Market Forecast by Region (2024-2029)

Figure 80. Global Intelligent Waste Sorting Equipment Revenue Market Share Forecast by Region (2024-2029)

Figure 81. Global Intelligent Waste Sorting Equipment Sales Market Share Forecast by Type (2024-2029)

Figure 82. Global Intelligent Waste Sorting Equipment Revenue Market Share Forecast by Type (2024-2029)

Figure 83. Global Intelligent Waste Sorting Equipment Sales Market Share Forecast by Application (2024-2029)

Figure 84. Global Intelligent Waste Sorting Equipment Revenue Market Share Forecast by Application (2024-2029)



I would like to order

Product name: Global Intelligent Waste Sorting Equipment Market Growth 2023-2029

Product link: https://marketpublishers.com/r/G65797C413FCEN.html

Price: US\$ 3,660.00 (Single User License / Electronic Delivery)

If you want to order Corporate License or Hard Copy, please, contact our Customer

Service:

info@marketpublishers.com

Payment

First name: Last name:

To pay by Credit Card (Visa, MasterCard, American Express, PayPal), please, click button on product page https://marketpublishers.com/r/G65797C413FCEN.html

To pay by Wire Transfer, please, fill in your contact details in the form below:

Email:	
Company:	
Address:	
City:	
Zip code:	
Country:	
Tel:	
Fax:	
Your message:	
	**All fields are required
	Custumer signature

To place an order via fax simply print this form, fill in the information below and fax the completed form to +44 20 7900 3970

& Conditions at https://marketpublishers.com/docs/terms.html

Please, note that by ordering from marketpublishers.com you are agreeing to our Terms