

Global Insulating Glass Processing Machinery Market Growth 2024-2030

https://marketpublishers.com/r/GA9AAB217CF6EN.html

Date: November 2024

Pages: 113

Price: US\$ 3,660.00 (Single User License)

ID: GA9AAB217CF6EN

Abstracts

The report requires updating with new data and is sent in 48 hours after order is placed.

Insulating glass processing machinery is used to manufacture insulating glass units (IGUs), which consist of two or more panes of glass separated by a spacer and sealed to create an insulated space between the panes. These units are essential in construction for energy-efficient windows and doors. The machinery involved in this process covers various stages, including cutting, washing, assembling, and sealing the glass.

The global Insulating Glass Processing Machinery market size is projected to grow from US\$ 3056 million in 2024 to US\$ 3957 million in 2030; it is expected to grow at a CAGR of 4.4% from 2024 to 2030.

LP Information, Inc. (LPI) 'newest research report, the "Insulating Glass Processing Machinery Industry Forecast" looks at past sales and reviews total world Insulating Glass Processing Machinery sales in 2023, providing a comprehensive analysis by region and market sector of projected Insulating Glass Processing Machinery sales for 2024 through 2030. With Insulating Glass Processing Machinery sales broken down by region, market sector and sub-sector, this report provides a detailed analysis in US\$ millions of the world Insulating Glass Processing Machinery industry.

This Insight Report provides a comprehensive analysis of the global Insulating Glass Processing Machinery landscape and highlights key trends related to product segmentation, company formation, revenue, and market share, latest development, and M&A activity. This report also analyzes the strategies of leading global companies with a focus on Insulating Glass Processing Machinery portfolios and capabilities, market



entry strategies, market positions, and geographic footprints, to better understand these firms' unique position in an accelerating global Insulating Glass Processing Machinery market.

This Insight Report evaluates the key market trends, drivers, and affecting factors shaping the global outlook for Insulating Glass Processing Machinery and breaks down the forecast by Type, by Application, geography, and market size to highlight emerging pockets of opportunity. With a transparent methodology based on hundreds of bottom-up qualitative and quantitative market inputs, this study forecast offers a highly nuanced view of the current state and future trajectory in the global Insulating Glass Processing Machinery.

United States market for Insulating Glass Processing Machinery is estimated to increase from US\$ million in 2023 to US\$ million by 2030, at a CAGR of % from 2024 through 2030.

China market for Insulating Glass Processing Machinery is estimated to increase from US\$ million in 2023 to US\$ million by 2030, at a CAGR of % from 2024 through 2030.

Europe market for Insulating Glass Processing Machinery is estimated to increase from US\$ million in 2023 to US\$ million by 2030, at a CAGR of % from 2024 through 2030.

Global key Insulating Glass Processing Machinery players cover Bystronic, Bottero, Benteler, Glaston, Leybold, etc. In terms of revenue, the global two largest companies occupied for a share nearly

% in 2023.

This report presents a comprehensive overview, market shares, and growth opportunities of Insulating Glass Processing Machinery market by product type, application, key manufacturers and key regions and countries.

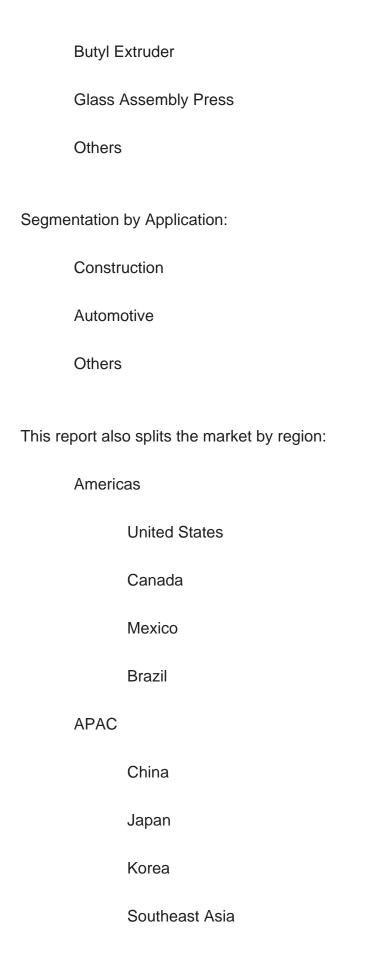
Segmentation by Type:

Glass Cutting Machine

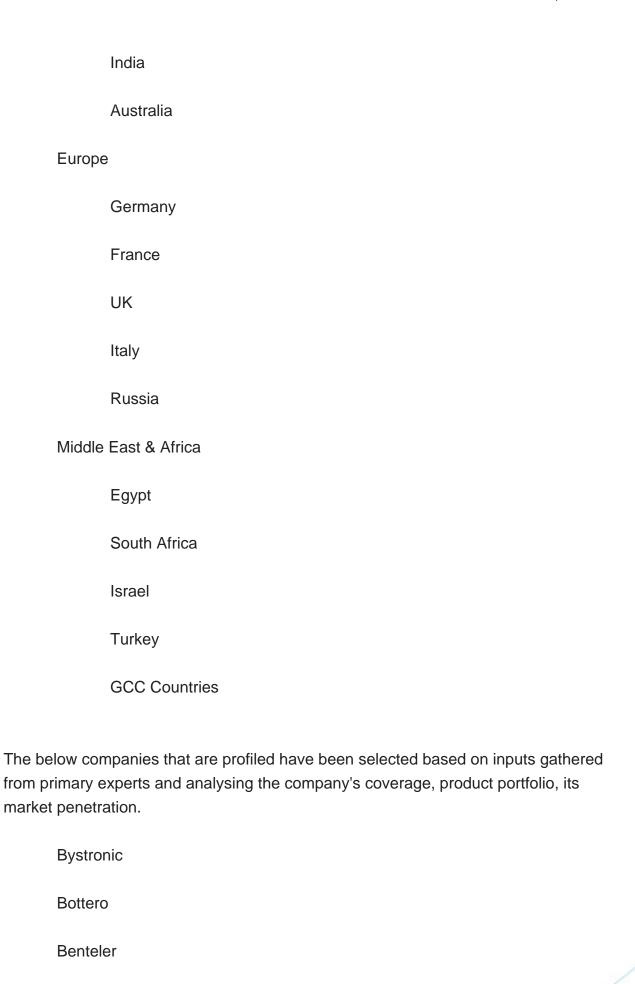
Glass Washing Machine

Spacer Bar Processing Machine

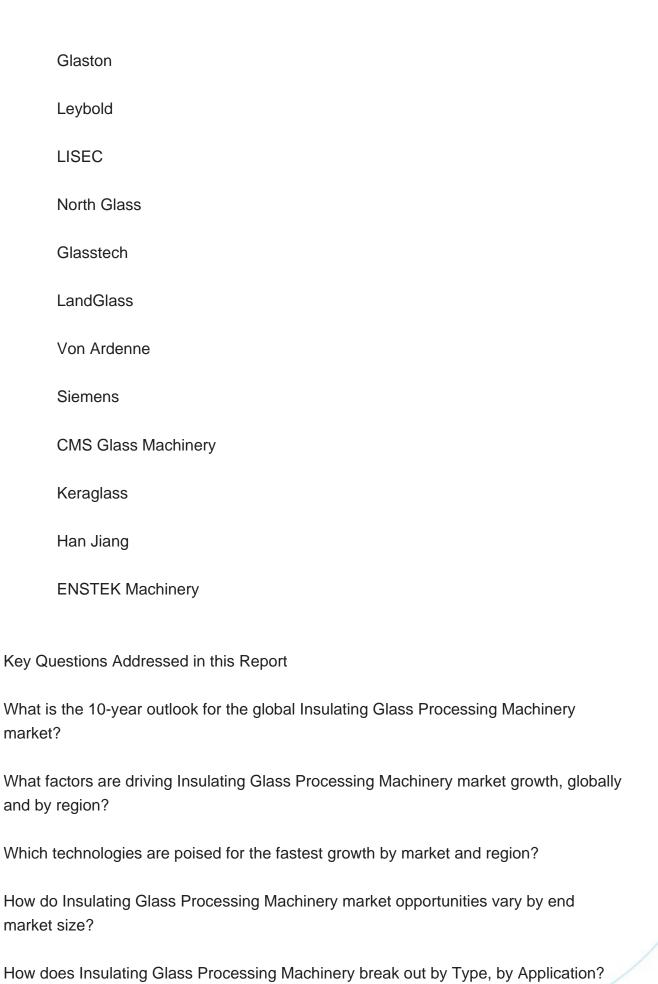












Global Insulating Glass Processing Machinery Market Growth 2024-2030



Contents

1 SCOPE OF THE REPORT

- 1.1 Market Introduction
- 1.2 Years Considered
- 1.3 Research Objectives
- 1.4 Market Research Methodology
- 1.5 Research Process and Data Source
- 1.6 Economic Indicators
- 1.7 Currency Considered
- 1.8 Market Estimation Caveats

2 EXECUTIVE SUMMARY

- 2.1 World Market Overview
 - 2.1.1 Global Insulating Glass Processing Machinery Annual Sales 2019-2030
- 2.1.2 World Current & Future Analysis for Insulating Glass Processing Machinery by Geographic Region, 2019, 2023 & 2030
- 2.1.3 World Current & Future Analysis for Insulating Glass Processing Machinery by Country/Region, 2019, 2023 & 2030
- 2.2 Insulating Glass Processing Machinery Segment by Type
 - 2.2.1 Glass Cutting Machine
 - 2.2.2 Glass Washing Machine
 - 2.2.3 Spacer Bar Processing Machine
 - 2.2.4 Butyl Extruder
 - 2.2.5 Glass Assembly Press
 - 2.2.6 Others
- 2.3 Insulating Glass Processing Machinery Sales by Type
- 2.3.1 Global Insulating Glass Processing Machinery Sales Market Share by Type (2019-2024)
- 2.3.2 Global Insulating Glass Processing Machinery Revenue and Market Share by Type (2019-2024)
 - 2.3.3 Global Insulating Glass Processing Machinery Sale Price by Type (2019-2024)
- 2.4 Insulating Glass Processing Machinery Segment by Application
 - 2.4.1 Construction
 - 2.4.2 Automotive
 - 2.4.3 Others
- 2.5 Insulating Glass Processing Machinery Sales by Application



- 2.5.1 Global Insulating Glass Processing Machinery Sale Market Share by Application (2019-2024)
- 2.5.2 Global Insulating Glass Processing Machinery Revenue and Market Share by Application (2019-2024)
- 2.5.3 Global Insulating Glass Processing Machinery Sale Price by Application (2019-2024)

3 GLOBAL BY COMPANY

- 3.1 Global Insulating Glass Processing Machinery Breakdown Data by Company
- 3.1.1 Global Insulating Glass Processing Machinery Annual Sales by Company (2019-2024)
- 3.1.2 Global Insulating Glass Processing Machinery Sales Market Share by Company (2019-2024)
- 3.2 Global Insulating Glass Processing Machinery Annual Revenue by Company (2019-2024)
- 3.2.1 Global Insulating Glass Processing Machinery Revenue by Company (2019-2024)
- 3.2.2 Global Insulating Glass Processing Machinery Revenue Market Share by Company (2019-2024)
- 3.3 Global Insulating Glass Processing Machinery Sale Price by Company
- 3.4 Key Manufacturers Insulating Glass Processing Machinery Producing Area Distribution, Sales Area, Product Type
- 3.4.1 Key Manufacturers Insulating Glass Processing Machinery Product Location Distribution
- 3.4.2 Players Insulating Glass Processing Machinery Products Offered
- 3.5 Market Concentration Rate Analysis
 - 3.5.1 Competition Landscape Analysis
 - 3.5.2 Concentration Ratio (CR3, CR5 and CR10) & (2019-2024)
- 3.6 New Products and Potential Entrants
- 3.7 Market M&A Activity & Strategy

4 WORLD HISTORIC REVIEW FOR INSULATING GLASS PROCESSING MACHINERY BY GEOGRAPHIC REGION

- 4.1 World Historic Insulating Glass Processing Machinery Market Size by Geographic Region (2019-2024)
- 4.1.1 Global Insulating Glass Processing Machinery Annual Sales by Geographic Region (2019-2024)



- 4.1.2 Global Insulating Glass Processing Machinery Annual Revenue by Geographic Region (2019-2024)
- 4.2 World Historic Insulating Glass Processing Machinery Market Size by Country/Region (2019-2024)
- 4.2.1 Global Insulating Glass Processing Machinery Annual Sales by Country/Region (2019-2024)
- 4.2.2 Global Insulating Glass Processing Machinery Annual Revenue by Country/Region (2019-2024)
- 4.3 Americas Insulating Glass Processing Machinery Sales Growth
- 4.4 APAC Insulating Glass Processing Machinery Sales Growth
- 4.5 Europe Insulating Glass Processing Machinery Sales Growth
- 4.6 Middle East & Africa Insulating Glass Processing Machinery Sales Growth

5 AMERICAS

- 5.1 Americas Insulating Glass Processing Machinery Sales by Country
- 5.1.1 Americas Insulating Glass Processing Machinery Sales by Country (2019-2024)
- 5.1.2 Americas Insulating Glass Processing Machinery Revenue by Country (2019-2024)
- 5.2 Americas Insulating Glass Processing Machinery Sales by Type (2019-2024)
- 5.3 Americas Insulating Glass Processing Machinery Sales by Application (2019-2024)
- 5.4 United States
- 5.5 Canada
- 5.6 Mexico
- 5.7 Brazil

6 APAC

- 6.1 APAC Insulating Glass Processing Machinery Sales by Region
 - 6.1.1 APAC Insulating Glass Processing Machinery Sales by Region (2019-2024)
 - 6.1.2 APAC Insulating Glass Processing Machinery Revenue by Region (2019-2024)
- 6.2 APAC Insulating Glass Processing Machinery Sales by Type (2019-2024)
- 6.3 APAC Insulating Glass Processing Machinery Sales by Application (2019-2024)
- 6.4 China
- 6.5 Japan
- 6.6 South Korea
- 6.7 Southeast Asia
- 6.8 India
- 6.9 Australia



6.10 China Taiwan

7 EUROPE

- 7.1 Europe Insulating Glass Processing Machinery by Country
- 7.1.1 Europe Insulating Glass Processing Machinery Sales by Country (2019-2024)
- 7.1.2 Europe Insulating Glass Processing Machinery Revenue by Country (2019-2024)
- 7.2 Europe Insulating Glass Processing Machinery Sales by Type (2019-2024)
- 7.3 Europe Insulating Glass Processing Machinery Sales by Application (2019-2024)
- 7.4 Germany
- 7.5 France
- 7.6 UK
- 7.7 Italy
- 7.8 Russia

8 MIDDLE EAST & AFRICA

- 8.1 Middle East & Africa Insulating Glass Processing Machinery by Country
- 8.1.1 Middle East & Africa Insulating Glass Processing Machinery Sales by Country (2019-2024)
- 8.1.2 Middle East & Africa Insulating Glass Processing Machinery Revenue by Country (2019-2024)
- 8.2 Middle East & Africa Insulating Glass Processing Machinery Sales by Type (2019-2024)
- 8.3 Middle East & Africa Insulating Glass Processing Machinery Sales by Application (2019-2024)
- 8.4 Egypt
- 8.5 South Africa
- 8.6 Israel
- 8.7 Turkey
- 8.8 GCC Countries

9 MARKET DRIVERS, CHALLENGES AND TRENDS

- 9.1 Market Drivers & Growth Opportunities
- 9.2 Market Challenges & Risks
- 9.3 Industry Trends

10 MANUFACTURING COST STRUCTURE ANALYSIS



- 10.1 Raw Material and Suppliers
- 10.2 Manufacturing Cost Structure Analysis of Insulating Glass Processing Machinery
- 10.3 Manufacturing Process Analysis of Insulating Glass Processing Machinery
- 10.4 Industry Chain Structure of Insulating Glass Processing Machinery

11 MARKETING, DISTRIBUTORS AND CUSTOMER

- 11.1 Sales Channel
 - 11.1.1 Direct Channels
 - 11.1.2 Indirect Channels
- 11.2 Insulating Glass Processing Machinery Distributors
- 11.3 Insulating Glass Processing Machinery Customer

12 WORLD FORECAST REVIEW FOR INSULATING GLASS PROCESSING MACHINERY BY GEOGRAPHIC REGION

- 12.1 Global Insulating Glass Processing Machinery Market Size Forecast by Region
 - 12.1.1 Global Insulating Glass Processing Machinery Forecast by Region (2025-2030)
- 12.1.2 Global Insulating Glass Processing Machinery Annual Revenue Forecast by Region (2025-2030)
- 12.2 Americas Forecast by Country (2025-2030)
- 12.3 APAC Forecast by Region (2025-2030)
- 12.4 Europe Forecast by Country (2025-2030)
- 12.5 Middle East & Africa Forecast by Country (2025-2030)
- 12.6 Global Insulating Glass Processing Machinery Forecast by Type (2025-2030)
- 12.7 Global Insulating Glass Processing Machinery Forecast by Application (2025-2030)

13 KEY PLAYERS ANALYSIS

- 13.1 Bystronic
 - 13.1.1 Bystronic Company Information
- 13.1.2 Bystronic Insulating Glass Processing Machinery Product Portfolios and Specifications
- 13.1.3 Bystronic Insulating Glass Processing Machinery Sales, Revenue, Price and Gross Margin (2019-2024)
 - 13.1.4 Bystronic Main Business Overview
 - 13.1.5 Bystronic Latest Developments



- 13.2 Bottero
 - 13.2.1 Bottero Company Information
- 13.2.2 Bottero Insulating Glass Processing Machinery Product Portfolios and Specifications
- 13.2.3 Bottero Insulating Glass Processing Machinery Sales, Revenue, Price and Gross Margin (2019-2024)
 - 13.2.4 Bottero Main Business Overview
 - 13.2.5 Bottero Latest Developments
- 13.3 Benteler
 - 13.3.1 Benteler Company Information
- 13.3.2 Benteler Insulating Glass Processing Machinery Product Portfolios and Specifications
- 13.3.3 Benteler Insulating Glass Processing Machinery Sales, Revenue, Price and Gross Margin (2019-2024)
 - 13.3.4 Benteler Main Business Overview
 - 13.3.5 Benteler Latest Developments
- 13.4 Glaston
 - 13.4.1 Glaston Company Information
- 13.4.2 Glaston Insulating Glass Processing Machinery Product Portfolios and Specifications
- 13.4.3 Glaston Insulating Glass Processing Machinery Sales, Revenue, Price and Gross Margin (2019-2024)
 - 13.4.4 Glaston Main Business Overview
 - 13.4.5 Glaston Latest Developments
- 13.5 Leybold
 - 13.5.1 Leybold Company Information
- 13.5.2 Leybold Insulating Glass Processing Machinery Product Portfolios and Specifications
- 13.5.3 Leybold Insulating Glass Processing Machinery Sales, Revenue, Price and Gross Margin (2019-2024)
 - 13.5.4 Leybold Main Business Overview
 - 13.5.5 Leybold Latest Developments
- 13.6 LISEC
 - 13.6.1 LISEC Company Information
- 13.6.2 LISEC Insulating Glass Processing Machinery Product Portfolios and Specifications
- 13.6.3 LISEC Insulating Glass Processing Machinery Sales, Revenue, Price and Gross Margin (2019-2024)
 - 13.6.4 LISEC Main Business Overview



- 13.6.5 LISEC Latest Developments
- 13.7 North Glass
 - 13.7.1 North Glass Company Information
- 13.7.2 North Glass Insulating Glass Processing Machinery Product Portfolios and Specifications
- 13.7.3 North Glass Insulating Glass Processing Machinery Sales, Revenue, Price and Gross Margin (2019-2024)
 - 13.7.4 North Glass Main Business Overview
 - 13.7.5 North Glass Latest Developments
- 13.8 Glasstech
 - 13.8.1 Glasstech Company Information
- 13.8.2 Glasstech Insulating Glass Processing Machinery Product Portfolios and Specifications
- 13.8.3 Glasstech Insulating Glass Processing Machinery Sales, Revenue, Price and Gross Margin (2019-2024)
 - 13.8.4 Glasstech Main Business Overview
 - 13.8.5 Glasstech Latest Developments
- 13.9 LandGlass
 - 13.9.1 LandGlass Company Information
- 13.9.2 LandGlass Insulating Glass Processing Machinery Product Portfolios and Specifications
- 13.9.3 LandGlass Insulating Glass Processing Machinery Sales, Revenue, Price and Gross Margin (2019-2024)
 - 13.9.4 LandGlass Main Business Overview
 - 13.9.5 LandGlass Latest Developments
- 13.10 Von Ardenne
 - 13.10.1 Von Ardenne Company Information
- 13.10.2 Von Ardenne Insulating Glass Processing Machinery Product Portfolios and Specifications
- 13.10.3 Von Ardenne Insulating Glass Processing Machinery Sales, Revenue, Price and Gross Margin (2019-2024)
 - 13.10.4 Von Ardenne Main Business Overview
 - 13.10.5 Von Ardenne Latest Developments
- 13.11 Siemens
 - 13.11.1 Siemens Company Information
- 13.11.2 Siemens Insulating Glass Processing Machinery Product Portfolios and Specifications
- 13.11.3 Siemens Insulating Glass Processing Machinery Sales, Revenue, Price and Gross Margin (2019-2024)



- 13.11.4 Siemens Main Business Overview
- 13.11.5 Siemens Latest Developments
- 13.12 CMS Glass Machinery
 - 13.12.1 CMS Glass Machinery Company Information
- 13.12.2 CMS Glass Machinery Insulating Glass Processing Machinery Product Portfolios and Specifications
 - 13.12.3 CMS Glass Machinery Insulating Glass Processing Machinery Sales,

Revenue, Price and Gross Margin (2019-2024)

- 13.12.4 CMS Glass Machinery Main Business Overview
- 13.12.5 CMS Glass Machinery Latest Developments
- 13.13 Keraglass
 - 13.13.1 Keraglass Company Information
- 13.13.2 Keraglass Insulating Glass Processing Machinery Product Portfolios and Specifications
- 13.13.3 Keraglass Insulating Glass Processing Machinery Sales, Revenue, Price and Gross Margin (2019-2024)
 - 13.13.4 Keraglass Main Business Overview
 - 13.13.5 Keraglass Latest Developments
- 13.14 Han Jiang
 - 13.14.1 Han Jiang Company Information
- 13.14.2 Han Jiang Insulating Glass Processing Machinery Product Portfolios and Specifications
- 13.14.3 Han Jiang Insulating Glass Processing Machinery Sales, Revenue, Price and Gross Margin (2019-2024)
 - 13.14.4 Han Jiang Main Business Overview
 - 13.14.5 Han Jiang Latest Developments
- 13.15 ENSTEK Machinery
 - 13.15.1 ENSTEK Machinery Company Information
- 13.15.2 ENSTEK Machinery Insulating Glass Processing Machinery Product Portfolios and Specifications
- 13.15.3 ENSTEK Machinery Insulating Glass Processing Machinery Sales, Revenue, Price and Gross Margin (2019-2024)
 - 13.15.4 ENSTEK Machinery Main Business Overview
 - 13.15.5 ENSTEK Machinery Latest Developments

14 RESEARCH FINDINGS AND CONCLUSION

LIST OFTABLES



.

Table 1. Insulating Glass Processing Machinery Annual Sales CAGR by Geographic Region (2019, 2023 & 2030) & (\$ millions)

Table 2. Insulating Glass Processing Machinery Annual Sales CAGR by

Country/Region (2019, 2023 & 2030) & (\$ millions)

Table 3. Major Players of Glass Cutting Machine

Table 4. Major Players of Glass Washing Machine

Table 5. Major Players of Spacer Bar Processing Machine

Table 6. Major Players of Butyl Extruder

Table 7. Major Players of Glass Assembly Press

Table 8. Major Players of Others

Table 9. Global Insulating Glass Processing Machinery Sales byType (2019-2024) & (Units)

Table 10. Global Insulating Glass Processing Machinery Sales Market Share byType (2019-2024)

Table 11. Global Insulating Glass Processing Machinery Revenue byType (2019-2024) & (\$ million)

Table 12. Global Insulating Glass Processing Machinery Revenue Market Share byType (2019-2024)

Table 13. Global Insulating Glass Processing Machinery Sale Price byType (2019-2024) & (K US\$/Unit)

Table 14. Global Insulating Glass Processing Machinery Sale by Application (2019-2024) & (Units)

Table 15. Global Insulating Glass Processing Machinery Sale Market Share by Application (2019-2024)

Table 16. Global Insulating Glass Processing Machinery Revenue by Application (2019-2024) & (\$ million)

Table 17. Global Insulating Glass Processing Machinery Revenue Market Share by Application (2019-2024)

Table 18. Global Insulating Glass Processing Machinery Sale Price by Application (2019-2024) & (K US\$/Unit)

Table 19. Global Insulating Glass Processing Machinery Sales by Company (2019-2024) & (Units)

Table 20. Global Insulating Glass Processing Machinery Sales Market Share by Company (2019-2024)

Table 21. Global Insulating Glass Processing Machinery Revenue by Company (2019-2024) & (\$ millions)

Table 22. Global Insulating Glass Processing Machinery Revenue Market Share by Company (2019-2024)



- Table 23. Global Insulating Glass Processing Machinery Sale Price by Company (2019-2024) & (K US\$/Unit)
- Table 24. Key Manufacturers Insulating Glass Processing Machinery Producing Area Distribution and Sales Area
- Table 25. Players Insulating Glass Processing Machinery Products Offered
- Table 26. Insulating Glass Processing Machinery Concentration Ratio (CR3, CR5 and CR10) & (2019-2024)
- Table 27. New Products and Potential Entrants
- Table 28. Market M&A Activity & Strategy
- Table 29. Global Insulating Glass Processing Machinery Sales by Geographic Region (2019-2024) & (Units)
- Table 30. Global Insulating Glass Processing Machinery Sales Market Share Geographic Region (2019-2024)
- Table 31. Global Insulating Glass Processing Machinery Revenue by Geographic Region (2019-2024) & (\$ millions)
- Table 32. Global Insulating Glass Processing Machinery Revenue Market Share by Geographic Region (2019-2024)
- Table 33. Global Insulating Glass Processing Machinery Sales by Country/Region (2019-2024) & (Units)
- Table 34. Global Insulating Glass Processing Machinery Sales Market Share by Country/Region (2019-2024)
- Table 35. Global Insulating Glass Processing Machinery Revenue by Country/Region (2019-2024) & (\$ millions)
- Table 36. Global Insulating Glass Processing Machinery Revenue Market Share by Country/Region (2019-2024)
- Table 37. Americas Insulating Glass Processing Machinery Sales by Country (2019-2024) & (Units)
- Table 38. Americas Insulating Glass Processing Machinery Sales Market Share by Country (2019-2024)
- Table 39. Americas Insulating Glass Processing Machinery Revenue by Country (2019-2024) & (\$ millions)
- Table 40. Americas Insulating Glass Processing Machinery Sales byType (2019-2024) & (Units)
- Table 41. Americas Insulating Glass Processing Machinery Sales by Application (2019-2024) & (Units)
- Table 42. APAC Insulating Glass Processing Machinery Sales by Region (2019-2024) & (Units)
- Table 43. APAC Insulating Glass Processing Machinery Sales Market Share by Region (2019-2024)



Table 44. APAC Insulating Glass Processing Machinery Revenue by Region (2019-2024) & (\$ millions)

Table 45. APAC Insulating Glass Processing Machinery Sales byType (2019-2024) & (Units)

Table 46. APAC Insulating Glass Processing Machinery Sales by Application (2019-2024) & (Units)

Table 47. Europe Insulating Glass Processing Machinery Sales by Country (2019-2024) & (Units)

Table 48. Europe Insulating Glass Processing Machinery Revenue by Country (2019-2024) & (\$ millions)

Table 49. Europe Insulating Glass Processing Machinery Sales byType (2019-2024) & (Units)

Table 50. Europe Insulating Glass Processing Machinery Sales by Application (2019-2024) & (Units)

Table 51. Middle East & Africa Insulating Glass Processing Machinery Sales by Country (2019-2024) & (Units)

Table 52. Middle East & Africa Insulating Glass Processing Machinery Revenue Market Share by Country (2019-2024)

Table 53. Middle East & Africa Insulating Glass Processing Machinery Sales byType (2019-2024) & (Units)

Table 54. Middle East & Africa Insulating Glass Processing Machinery Sales by Application (2019-2024) & (Units)

Table 55. Key Market Drivers & Growth Opportunities of Insulating Glass Processing Machinery

Table 56. Key Market Challenges & Risks of Insulating Glass Processing Machinery

Table 57. Key IndustryTrends of Insulating Glass Processing Machinery

Table 58. Insulating Glass Processing Machinery Raw Material

Table 59. Key Suppliers of Raw Materials

Table 60. Insulating Glass Processing Machinery Distributors List

Table 61. Insulating Glass Processing Machinery Customer List

Table 62. Global Insulating Glass Processing Machinery SalesForecast by Region (2025-2030) & (Units)

Table 63. Global Insulating Glass Processing Machinery RevenueForecast by Region (2025-2030) & (\$ millions)

Table 64. Americas Insulating Glass Processing Machinery SalesForecast by Country (2025-2030) & (Units)

Table 65. Americas Insulating Glass Processing Machinery Annual RevenueForecast by Country (2025-2030) & (\$ millions)

Table 66. APAC Insulating Glass Processing Machinery SalesForecast by Region



(2025-2030) & (Units)

Table 67. APAC Insulating Glass Processing Machinery Annual RevenueForecast by Region (2025-2030) & (\$ millions)

Table 68. Europe Insulating Glass Processing Machinery SalesForecast by Country (2025-2030) & (Units)

Table 69. Europe Insulating Glass Processing Machinery RevenueForecast by Country (2025-2030) & (\$ millions)

Table 70. Middle East & Africa Insulating Glass Processing Machinery SalesForecast by Country (2025-2030) & (Units)

Table 71. Middle East & Africa Insulating Glass Processing Machinery RevenueForecast by Country (2025-2030) & (\$ millions)

Table 72. Global Insulating Glass Processing Machinery SalesForecast byType (2025-2030) & (Units)

Table 73. Global Insulating Glass Processing Machinery RevenueForecast byType (2025-2030) & (\$ millions)

Table 74. Global Insulating Glass Processing Machinery SalesForecast by Application (2025-2030) & (Units)

Table 75. Global Insulating Glass Processing Machinery RevenueForecast by Application (2025-2030) & (\$ millions)

Table 76. Bystronic Basic Information, Insulating Glass Processing Machinery Manufacturing Base, Sales Area and Its Competitors

Table 77. Bystronic Insulating Glass Processing Machinery Product Portfolios and Specifications

Table 78. Bystronic Insulating Glass Processing Machinery Sales (Units), Revenue (\$ Million), Price (K US\$/Unit) and Gross Margin (2019-2024)

Table 79. Bystronic Main Business

Table 80. Bystronic Latest Developments

Table 81. Bottero Basic Information, Insulating Glass Processing Machinery

Manufacturing Base, Sales Area and Its Competitors

Table 82. Bottero Insulating Glass Processing Machinery Product Portfolios and Specifications

Table 83. Bottero Insulating Glass Processing Machinery Sales (Units), Revenue (\$ Million), Price (K US\$/Unit) and Gross Margin (2019-2024)

Table 84. Bottero Main Business

Table 85. Bottero Latest Developments

Table 86. Benteler Basic Information, Insulating Glass Processing Machinery

Manufacturing Base, Sales Area and Its Competitors

Table 87. Benteler Insulating Glass Processing Machinery Product Portfolios and Specifications



Table 88. Benteler Insulating Glass Processing Machinery Sales (Units), Revenue (\$ Million), Price (K US\$/Unit) and Gross Margin (2019-2024)

Table 89. Benteler Main Business

Table 90. Benteler Latest Developments

Table 91. Glaston Basic Information, Insulating Glass Processing Machinery

Manufacturing Base, Sales Area and Its Competitors

Table 92. Glaston Insulating Glass Processing Machinery Product Portfolios and Specifications

Table 93. Glaston Insulating Glass Processing Machinery Sales (Units), Revenue (\$ Million), Price (K US\$/Unit) and Gross Margin (2019-2024)

Table 94. Glaston Main Business

Table 95. Glaston Latest Developments

Table 96. Leybold Basic Information, Insulating Glass Processing Machinery

Manufacturing Base, Sales Area and Its Competitors

Table 97. Leybold Insulating Glass Processing Machinery Product Portfolios and Specifications

Table 98. Leybold Insulating Glass Processing Machinery Sales (Units), Revenue (\$ Million), Price (K US\$/Unit) and Gross Margin (2019-2024)

Table 99. Leybold Main Business

Table 100. Leybold Latest Developments

Table 101. LISEC Basic Information, Insulating Glass Processing Machinery

Manufacturing Base, Sales Area and Its Competitors

Table 102. LISEC Insulating Glass Processing Machinery Product Portfolios and Specifications

Table 103. LISEC Insulating Glass Processing Machinery Sales (Units), Revenue (\$ Million), Price (K US\$/Unit) and Gross Margin (2019-2024)

Table 104. LISEC Main Business

Table 105. LISEC Latest Developments

Table 106. North Glass Basic Information, Insulating Glass Processing Machinery Manufacturing Base, Sales Area and Its Competitors

Table 107. North Glass Insulating Glass Processing Machinery Product Portfolios and Specifications

Table 108. North Glass Insulating Glass Processing Machinery Sales (Units), Revenue (\$ Million), Price (K US\$/Unit) and Gross Margin (2019-2024)

Table 109. North Glass Main Business

Table 110. North Glass Latest Developments

Table 111. Glasstech Basic Information, Insulating Glass Processing Machinery Manufacturing Base, Sales Area and Its Competitors

Table 112. Glasstech Insulating Glass Processing Machinery Product Portfolios and



Specifications

Table 113. Glasstech Insulating Glass Processing Machinery Sales (Units), Revenue (\$ Million), Price (K US\$/Unit) and Gross Margin (2019-2024)

Table 114. Glasstech Main Business

Table 115. Glasstech Latest Developments

Table 116. LandGlass Basic Information, Insulating Glass Processing Machinery Manufacturing Base, Sales Area and Its Competitors

Table 117. LandGlass Insulating Glass Processing Machinery Product Portfolios and Specifications

Table 118. LandGlass Insulating Glass Processing Machinery Sales (Units), Revenue (\$ Million), Price (K US\$/Unit) and Gross Margin (2019-2024)

Table 119. LandGlass Main Business

Table 120. LandGlass Latest Developments

Table 121. Von Ardenne Basic Information, Insulating Glass Processing Machinery Manufacturing Base, Sales Area and Its Competitors

Table 122. Von Ardenne Insulating Glass Processing Machinery Product Portfolios and Specifications

Table 123. Von Ardenne Insulating Glass Processing Machinery Sales (Units), Revenue (\$ Million), Price (K US\$/Unit) and Gross Margin (2019-2024)

Table 124. Von Ardenne Main Business

Table 125. Von Ardenne Latest Developments

Table 126. Siemens Basic Information, Insulating Glass Processing Machinery Manufacturing Base, Sales Area and Its Competitors

Table 127. Siemens Insulating Glass Processing Machinery Product Portfolios and Specifications

Table 128. Siemens Insulating Glass Processing Machinery Sales (Units), Revenue (\$ Million), Price (K US\$/Unit) and Gross Margin (2019-2024)

Table 129. Siemens Main Business

Table 130. Siemens Latest Developments

Table 131. CMS Glass Machinery Basic Information, Insulating Glass Processing

Machinery Manufacturing Base, Sales Area and Its Competitors

Table 132. CMS Glass Machinery Insulating Glass Processing Machinery Product Portfolios and Specifications

Table 133. CMS Glass Machinery Insulating Glass Processing Machinery Sales (Units),

Revenue (\$ Million), Price (K US\$/Unit) and Gross Margin (2019-2024)

Table 134. CMS Glass Machinery Main Business

Table 135. CMS Glass Machinery Latest Developments

Table 136. Keraglass Basic Information, Insulating Glass Processing Machinery Manufacturing Base, Sales Area and Its Competitors



Table 137. Keraglass Insulating Glass Processing Machinery Product Portfolios and Specifications

Table 138. Keraglass Insulating Glass Processing Machinery Sales (Units), Revenue (\$ Million), Price (K US\$/Unit) and Gross Margin (2019-2024)

Table 139. Keraglass Main Business

Table 140. Keraglass Latest Developments

Table 141. Han Jiang Basic Information, Insulating Glass Processing Machinery Manufacturing Base, Sales Area and Its Competitors

Table 142. Han Jiang Insulating Glass Processing Machinery Product Portfolios and Specifications

Table 143. Han Jiang Insulating Glass Processing Machinery Sales (Units), Revenue (\$ Million), Price (K US\$/Unit) and Gross Margin (2019-2024)

Table 144. Han Jiang Main Business

Table 145. Han Jiang Latest Developments

Table 146. ENSTEK Machinery Basic Information, Insulating Glass Processing

Machinery Manufacturing Base, Sales Area and Its Competitors

Table 147. ENSTEK Machinery Insulating Glass Processing Machinery Product Portfolios and Specifications

Table 148. ENSTEK Machinery Insulating Glass Processing Machinery Sales (Units),

Revenue (\$ Million), Price (K US\$/Unit) and Gross Margin (2019-2024)

Table 149. ENSTEK Machinery Main Business

Table 150. ENSTEK Machinery Latest Developments

LIST OFFIGURES

.

Figure 1. Picture of Insulating Glass Processing Machinery

Figure 2. Insulating Glass Processing Machinery Report Years Considered

Figure 3. Research Objectives

Figure 4. Research Methodology

Figure 5. Research Process and Data Source

Figure 6. Global Insulating Glass Processing Machinery Sales Growth Rate 2019-2030 (Units)

Figure 7. Global Insulating Glass Processing Machinery Revenue Growth Rate 2019-2030 (\$ millions)

Figure 8. Insulating Glass Processing Machinery Sales by Geographic Region (2019, 2023 & 2030) & (\$ millions)

Figure 9. Insulating Glass Processing Machinery Sales Market Share by



Country/Region (2023)

Figure 10. Insulating Glass Processing Machinery Sales Market Share by

Country/Region (2019, 2023 & 2030)

Figure 11. Product Picture of Glass Cutting Machine

Figure 12. Product Picture of Glass Washing Machine

Figure 13. Product Picture of Spacer Bar Processing Machine

Figure 14. Product Picture of Butyl Extruder

Figure 15. Product Picture of Glass Assembly Press

Figure 16. Product Picture of Others

Figure 17. Global Insulating Glass Processing Machinery Sales Market Share byType in 2023

Figure 18. Global Insulating Glass Processing Machinery Revenue Market Share byType (2019-2024)

Figure 19. Insulating Glass Processing Machinery Consumed in Construction

Figure 20. Global Insulating Glass Processing Machinery Market: Construction (2019-2024) & (Units)

Figure 21. Insulating Glass Processing Machinery Consumed in Automotive

Figure 22. Global Insulating Glass Processing Machinery Market: Automotive (2019-2024) & (Units)

Figure 23. Insulating Glass Processing Machinery Consumed in Others

Figure 24. Global Insulating Glass Processing Machinery Market: Others (2019-2024) & (Units)

Figure 25. Global Insulating Glass Processing Machinery Sale Market Share by Application (2023)

Figure 26. Global Insulating Glass Processing Machinery Revenue Market Share by Application in 2023

Figure 27. Insulating Glass Processing Machinery Sales by Company in 2023 (Units)

Figure 28. Global Insulating Glass Processing Machinery Sales Market Share by Company in 2023

Figure 29. Insulating Glass Processing Machinery Revenue by Company in 2023 (\$ millions)

Figure 30. Global Insulating Glass Processing Machinery Revenue Market Share by Company in 2023

Figure 31. Global Insulating Glass Processing Machinery Sales Market Share by Geographic Region (2019-2024)

Figure 32. Global Insulating Glass Processing Machinery Revenue Market Share by Geographic Region in 2023

Figure 33. Americas Insulating Glass Processing Machinery Sales 2019-2024 (Units)

Figure 34. Americas Insulating Glass Processing Machinery Revenue 2019-2024 (\$



millions)

Figure 35. APAC Insulating Glass Processing Machinery Sales 2019-2024 (Units)

Figure 36. APAC Insulating Glass Processing Machinery Revenue 2019-2024 (\$ millions)

Figure 37. Europe Insulating Glass Processing Machinery Sales 2019-2024 (Units)

Figure 38. Europe Insulating Glass Processing Machinery Revenue 2019-2024 (\$ millions)

Figure 39. Middle East & Africa Insulating Glass Processing Machinery Sales 2019-2024 (Units)

Figure 40. Middle East & Africa Insulating Glass Processing Machinery Revenue 2019-2024 (\$ millions)

Figure 41. Americas Insulating Glass Processing Machinery Sales Market Share by Country in 2023

Figure 42. Americas Insulating Glass Processing Machinery Revenue Market Share by Country (2019-2024)

Figure 43. Americas Insulating Glass Processing Machinery Sales Market Share byType (2019-2024)

Figure 44. Americas Insulating Glass Processing Machinery Sales Market Share by Application (2019-2024)

Figure 45. United States Insulating Glass Processing Machinery Revenue Growth 2019-2024 (\$ millions)

Figure 46. Canada Insulating Glass Processing Machinery Revenue Growth 2019-2024 (\$ millions)

Figure 47. Mexico Insulating Glass Processing Machinery Revenue Growth 2019-2024 (\$ millions)

Figure 48. Brazil Insulating Glass Processing Machinery Revenue Growth 2019-2024 (\$ millions)

Figure 49. APAC Insulating Glass Processing Machinery Sales Market Share by Region in 2023

Figure 50. APAC Insulating Glass Processing Machinery Revenue Market Share by Region (2019-2024)

Figure 51. APAC Insulating Glass Processing Machinery Sales Market Share byType (2019-2024)

Figure 52. APAC Insulating Glass Processing Machinery Sales Market Share by Application (2019-2024)

Figure 53. China Insulating Glass Processing Machinery Revenue Growth 2019-2024 (\$ millions)

Figure 54. Japan Insulating Glass Processing Machinery Revenue Growth 2019-2024 (\$ millions)



Figure 55. South Korea Insulating Glass Processing Machinery Revenue Growth 2019-2024 (\$ millions)

Figure 56. Southeast Asia Insulating Glass Processing Machinery Revenue Growth 2019-2024 (\$ millions)

Figure 57. India Insulating Glass Processing Machinery Revenue Growth 2019-2024 (\$ millions)

Figure 58. Australia Insulating Glass Processing Machinery Revenue Growth 2019-2024 (\$ millions)

Figure 59. ChinaTaiwan Insulating Glass Processing Machinery Revenue Growth 2019-2024 (\$ millions)

Figure 60. Europe Insulating Glass Processing Machinery Sales Market Share by Country in 2023

Figure 61. Europe Insulating Glass Processing Machinery Revenue Market Share by Country (2019-2024)

Figure 62. Europe Insulating Glass Processing Machinery Sales Market Share byType (2019-2024)

Figure 63. Europe Insulating Glass Processing Machinery Sales Market Share by Application (2019-2024)

Figure 64. Germany Insulating Glass Processing Machinery Revenue Growth 2019-2024 (\$ millions)

Figure 65.France Insulating Glass Processing Machinery Revenue Growth 2019-2024 (\$ millions)

Figure 66. UK Insulating Glass Processing Machinery Revenue Growth 2019-2024 (\$ millions)

Figure 67. Italy Insulating Glass Processing Machinery Revenue Growth 2019-2024 (\$ millions)

Figure 68. Russia Insulating Glass Processing Machinery Revenue Growth 2019-2024 (\$ millions)

Figure 69. Middle East & Africa Insulating Glass Processing Machinery Sales Market Share by Country (2019-2024)

Figure 70. Middle East & Africa Insulating Glass Processing Machinery Sales Market Share byType (2019-2024)

Figure 71. Middle East & Africa Insulating Glass Processing Machinery Sales Market Share by Application (2019-2024)

Figure 72. Egypt Insulating Glass Processing Machinery Revenue Growth 2019-2024 (\$ millions)

Figure 73. South Africa Insulating Glass Processing Machinery Revenue Growth 2019-2024 (\$ millions)

Figure 74. Israel Insulating Glass Processing Machinery Revenue Growth 2019-2024 (\$



millions)

Figure 75.Turkey Insulating Glass Processing Machinery Revenue Growth 2019-2024 (\$ millions)

Figure 76. GCC Countries Insulating Glass Processing Machinery Revenue Growth 2019-2024 (\$ millions)

Figure 77. Manufacturing Cost Structure Analysis of Insulating Glass Processing Machinery in 2023

Figure 78. Manufacturing Process Analysis of Insulating Glass Processing Machinery

Figure 79. Industry Chain Structure of Insulating Glass Processing Machinery

Figure 80. Channels of Distribution

Figure 81. Global Insulating Glass Processing Machinery Sales MarketForecast by Region (2025-2030)

Figure 82. Global Insulating Glass Processing Machinery Revenue Market ShareForecast by Region (2025-2030)

Figure 83. Global Insulating Glass Processing Machinery Sales Market ShareForecast byType (2025-2030)

Figure 84. Global Insulating Glass Processing Machinery Revenue Market ShareForecast byType (2025-2030)

Figure 85. Global Insulating Glass Processing Machinery Sales Market ShareForecast by Application (2025-2030)

Figure 86. Global Insulating Glass Processing Machinery Revenue Market ShareForecast by Application (2025-2030)



I would like to order

Product name: Global Insulating Glass Processing Machinery Market Growth 2024-2030

Product link: https://marketpublishers.com/r/GA9AAB217CF6EN.html

Price: US\$ 3,660.00 (Single User License / Electronic Delivery)

If you want to order Corporate License or Hard Copy, please, contact our Customer

Service:

info@marketpublishers.com

Payment

To pay by Credit Card (Visa, MasterCard, American Express, PayPal), please, click button on product page https://marketpublishers.com/r/GA9AAB217CF6EN.html

To pay by Wire Transfer, please, fill in your contact details in the form below:

First name:	
Last name:	
Email:	
Company:	
Address:	
City:	
Zip code:	
Country:	
Tel:	
Fax:	
Your message:	
	**All fields are required
	Custumer signature

Please, note that by ordering from marketpublishers.com you are agreeing to our Terms & Conditions at https://marketpublishers.com/docs/terms.html

To place an order via fax simply print this form, fill in the information below and fax the completed form to +44 20 7900 3970