

Global Insulated Speculum Market Growth 2023-2029

https://marketpublishers.com/r/GDB15C21D38FEN.html

Date: August 2023

Pages: 101

Price: US\$ 3,660.00 (Single User License)

ID: GDB15C21D38FEN

Abstracts

The report requires updating with new data and is sent in 48 hours after order is placed.

According to our (LP Info Research) latest study, the global Insulated Speculum market size was valued at US\$ million in 2022. With growing demand in downstream market and recovery from influence of COVID-19 and the Russia-Ukraine War, the Insulated Speculum is forecast to a readjusted size of US\$ million by 2029 with a CAGR of % during review period.

The research report highlights the growth potential of the global Insulated Speculum market. With recovery from influence of COVID-19 and the Russia-Ukraine War, Insulated Speculum are expected to show stable growth in the future market. However, product differentiation, reducing costs, and supply chain optimization remain crucial for the widespread adoption of Insulated Speculum. Market players need to invest in research and development, forge strategic partnerships, and align their offerings with evolving consumer preferences to capitalize on the immense opportunities presented by the Insulated Speculum market.

Key Features:

The report on Insulated Speculum market reflects various aspects and provide valuable insights into the industry.

Market Size and Growth: The research report provide an overview of the current size and growth of the Insulated Speculum market. It may include historical data, market segmentation by Type (e.g., Disposable, Reusable), and regional breakdowns.

Market Drivers and Challenges: The report can identify and analyse the factors driving the growth of the Insulated Speculum market, such as government regulations,



environmental concerns, technological advancements, and changing consumer preferences. It can also highlight the challenges faced by the industry, including infrastructure limitations, range anxiety, and high upfront costs.

Competitive Landscape: The research report provides analysis of the competitive landscape within the Insulated Speculum market. It includes profiles of key players, their market share, strategies, and product offerings. The report can also highlight emerging players and their potential impact on the market.

Technological Developments: The research report can delve into the latest technological developments in the Insulated Speculum industry. This include advancements in Insulated Speculum technology, Insulated Speculum new entrants, Insulated Speculum new investment, and other innovations that are shaping the future of Insulated Speculum.

Downstream Procumbent Preference: The report can shed light on customer procumbent behaviour and adoption trends in the Insulated Speculum market. It includes factors influencing customer ' purchasing decisions, preferences for Insulated Speculum product.

Government Policies and Incentives: The research report analyse the impact of government policies and incentives on the Insulated Speculum market. This may include an assessment of regulatory frameworks, subsidies, tax incentives, and other measures aimed at promoting Insulated Speculum market. The report also evaluates the effectiveness of these policies in driving market growth.

Environmental Impact and Sustainability: The research report assess the environmental impact and sustainability aspects of the Insulated Speculum market.

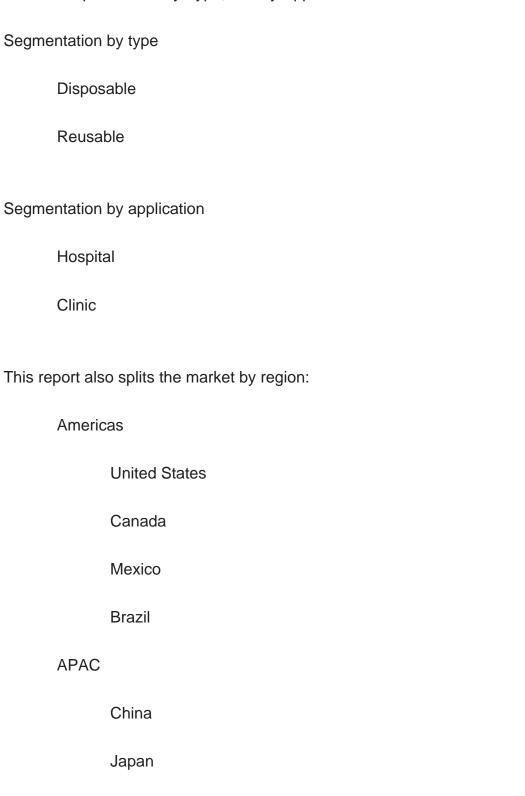
Market Forecasts and Future Outlook: Based on the analysis conducted, the research report provide market forecasts and outlook for the Insulated Speculum industry. This includes projections of market size, growth rates, regional trends, and predictions on technological advancements and policy developments.

Recommendations and Opportunities: The report conclude with recommendations for industry stakeholders, policymakers, and investors. It highlights potential opportunities for market players to capitalize on emerging trends, overcome challenges, and contribute to the growth and development of the Insulated Speculum market.




Market Segmentation:

Insulated Speculum market is split by Type and by Application. For the period 2018-2029, the growth among segments provides accurate calculations and forecasts for consumption value by Type, and by Application in terms of volume and value.



Korea



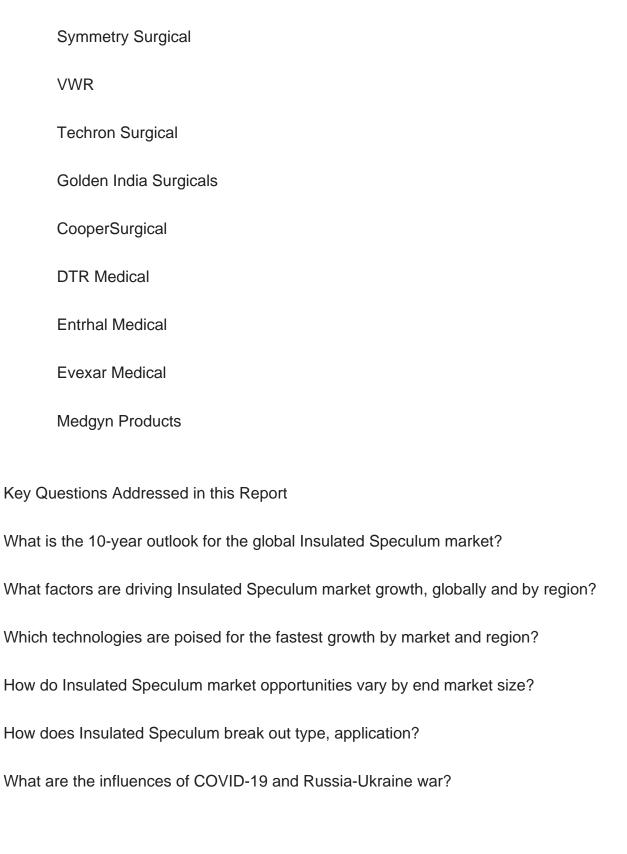


The below companies that are profiled have been selected based on inputs gathered from primary experts and analyzing the company's coverage, product portfolio, its market penetration.

Medline Industries

Advanced Endoscopy Devices







Contents

1 SCOPE OF THE REPORT

- 1.1 Market Introduction
- 1.2 Years Considered
- 1.3 Research Objectives
- 1.4 Market Research Methodology
- 1.5 Research Process and Data Source
- 1.6 Economic Indicators
- 1.7 Currency Considered
- 1.8 Market Estimation Caveats

2 EXECUTIVE SUMMARY

- 2.1 World Market Overview
- 2.1.1 Global Insulated Speculum Annual Sales 2018-2029
- 2.1.2 World Current & Future Analysis for Insulated Speculum by Geographic Region, 2018, 2022 & 2029
- 2.1.3 World Current & Future Analysis for Insulated Speculum by Country/Region, 2018, 2022 & 2029
- 2.2 Insulated Speculum Segment by Type
 - 2.2.1 Disposable
 - 2.2.2 Reusable
- 2.3 Insulated Speculum Sales by Type
 - 2.3.1 Global Insulated Speculum Sales Market Share by Type (2018-2023)
 - 2.3.2 Global Insulated Speculum Revenue and Market Share by Type (2018-2023)
 - 2.3.3 Global Insulated Speculum Sale Price by Type (2018-2023)
- 2.4 Insulated Speculum Segment by Application
 - 2.4.1 Hospital
 - 2.4.2 Clinic
- 2.5 Insulated Speculum Sales by Application
 - 2.5.1 Global Insulated Speculum Sale Market Share by Application (2018-2023)
- 2.5.2 Global Insulated Speculum Revenue and Market Share by Application (2018-2023)
 - 2.5.3 Global Insulated Speculum Sale Price by Application (2018-2023)

3 GLOBAL INSULATED SPECULUM BY COMPANY



- 3.1 Global Insulated Speculum Breakdown Data by Company
 - 3.1.1 Global Insulated Speculum Annual Sales by Company (2018-2023)
 - 3.1.2 Global Insulated Speculum Sales Market Share by Company (2018-2023)
- 3.2 Global Insulated Speculum Annual Revenue by Company (2018-2023)
- 3.2.1 Global Insulated Speculum Revenue by Company (2018-2023)
- 3.2.2 Global Insulated Speculum Revenue Market Share by Company (2018-2023)
- 3.3 Global Insulated Speculum Sale Price by Company
- 3.4 Key Manufacturers Insulated Speculum Producing Area Distribution, Sales Area, Product Type
- 3.4.1 Key Manufacturers Insulated Speculum Product Location Distribution
- 3.4.2 Players Insulated Speculum Products Offered
- 3.5 Market Concentration Rate Analysis
- 3.5.1 Competition Landscape Analysis
- 3.5.2 Concentration Ratio (CR3, CR5 and CR10) & (2018-2023)
- 3.6 New Products and Potential Entrants
- 3.7 Mergers & Acquisitions, Expansion

4 WORLD HISTORIC REVIEW FOR INSULATED SPECULUM BY GEOGRAPHIC REGION

- 4.1 World Historic Insulated Speculum Market Size by Geographic Region (2018-2023)
- 4.1.1 Global Insulated Speculum Annual Sales by Geographic Region (2018-2023)
- 4.1.2 Global Insulated Speculum Annual Revenue by Geographic Region (2018-2023)
- 4.2 World Historic Insulated Speculum Market Size by Country/Region (2018-2023)
 - 4.2.1 Global Insulated Speculum Annual Sales by Country/Region (2018-2023)
 - 4.2.2 Global Insulated Speculum Annual Revenue by Country/Region (2018-2023)
- 4.3 Americas Insulated Speculum Sales Growth
- 4.4 APAC Insulated Speculum Sales Growth
- 4.5 Europe Insulated Speculum Sales Growth
- 4.6 Middle East & Africa Insulated Speculum Sales Growth

5 AMERICAS

- 5.1 Americas Insulated Speculum Sales by Country
 - 5.1.1 Americas Insulated Speculum Sales by Country (2018-2023)
- 5.1.2 Americas Insulated Speculum Revenue by Country (2018-2023)
- 5.2 Americas Insulated Speculum Sales by Type
- 5.3 Americas Insulated Speculum Sales by Application
- 5.4 United States



- 5.5 Canada
- 5.6 Mexico
- 5.7 Brazil

6 APAC

- 6.1 APAC Insulated Speculum Sales by Region
 - 6.1.1 APAC Insulated Speculum Sales by Region (2018-2023)
 - 6.1.2 APAC Insulated Speculum Revenue by Region (2018-2023)
- 6.2 APAC Insulated Speculum Sales by Type
- 6.3 APAC Insulated Speculum Sales by Application
- 6.4 China
- 6.5 Japan
- 6.6 South Korea
- 6.7 Southeast Asia
- 6.8 India
- 6.9 Australia
- 6.10 China Taiwan

7 EUROPE

- 7.1 Europe Insulated Speculum by Country
 - 7.1.1 Europe Insulated Speculum Sales by Country (2018-2023)
 - 7.1.2 Europe Insulated Speculum Revenue by Country (2018-2023)
- 7.2 Europe Insulated Speculum Sales by Type
- 7.3 Europe Insulated Speculum Sales by Application
- 7.4 Germany
- 7.5 France
- 7.6 UK
- 7.7 Italy
- 7.8 Russia

8 MIDDLE EAST & AFRICA

- 8.1 Middle East & Africa Insulated Speculum by Country
 - 8.1.1 Middle East & Africa Insulated Speculum Sales by Country (2018-2023)
 - 8.1.2 Middle East & Africa Insulated Speculum Revenue by Country (2018-2023)
- 8.2 Middle East & Africa Insulated Speculum Sales by Type
- 8.3 Middle East & Africa Insulated Speculum Sales by Application



- 8.4 Egypt
- 8.5 South Africa
- 8.6 Israel
- 8.7 Turkey
- 8.8 GCC Countries

9 MARKET DRIVERS, CHALLENGES AND TRENDS

- 9.1 Market Drivers & Growth Opportunities
- 9.2 Market Challenges & Risks
- 9.3 Industry Trends

10 MANUFACTURING COST STRUCTURE ANALYSIS

- 10.1 Raw Material and Suppliers
- 10.2 Manufacturing Cost Structure Analysis of Insulated Speculum
- 10.3 Manufacturing Process Analysis of Insulated Speculum
- 10.4 Industry Chain Structure of Insulated Speculum

11 MARKETING, DISTRIBUTORS AND CUSTOMER

- 11.1 Sales Channel
 - 11.1.1 Direct Channels
 - 11.1.2 Indirect Channels
- 11.2 Insulated Speculum Distributors
- 11.3 Insulated Speculum Customer

12 WORLD FORECAST REVIEW FOR INSULATED SPECULUM BY GEOGRAPHIC REGION

- 12.1 Global Insulated Speculum Market Size Forecast by Region
 - 12.1.1 Global Insulated Speculum Forecast by Region (2024-2029)
- 12.1.2 Global Insulated Speculum Annual Revenue Forecast by Region (2024-2029)
- 12.2 Americas Forecast by Country
- 12.3 APAC Forecast by Region
- 12.4 Europe Forecast by Country
- 12.5 Middle East & Africa Forecast by Country
- 12.6 Global Insulated Speculum Forecast by Type
- 12.7 Global Insulated Speculum Forecast by Application



13 KEY PLAYERS ANALYSIS

- 13.1 Medline Industries
 - 13.1.1 Medline Industries Company Information
 - 13.1.2 Medline Industries Insulated Speculum Product Portfolios and Specifications
- 13.1.3 Medline Industries Insulated Speculum Sales, Revenue, Price and Gross Margin (2018-2023)
 - 13.1.4 Medline Industries Main Business Overview
 - 13.1.5 Medline Industries Latest Developments
- 13.2 Advanced Endoscopy Devices
- 13.2.1 Advanced Endoscopy Devices Company Information
- 13.2.2 Advanced Endoscopy Devices Insulated Speculum Product Portfolios and Specifications
- 13.2.3 Advanced Endoscopy Devices Insulated Speculum Sales, Revenue, Price and Gross Margin (2018-2023)
 - 13.2.4 Advanced Endoscopy Devices Main Business Overview
 - 13.2.5 Advanced Endoscopy Devices Latest Developments
- 13.3 Symmetry Surgical
 - 13.3.1 Symmetry Surgical Company Information
 - 13.3.2 Symmetry Surgical Insulated Speculum Product Portfolios and Specifications
- 13.3.3 Symmetry Surgical Insulated Speculum Sales, Revenue, Price and Gross Margin (2018-2023)
 - 13.3.4 Symmetry Surgical Main Business Overview
 - 13.3.5 Symmetry Surgical Latest Developments
- 13.4 VWR
- 13.4.1 VWR Company Information
- 13.4.2 VWR Insulated Speculum Product Portfolios and Specifications
- 13.4.3 VWR Insulated Speculum Sales, Revenue, Price and Gross Margin (2018-2023)
 - 13.4.4 VWR Main Business Overview
 - 13.4.5 VWR Latest Developments
- 13.5 Techron Surgical
- 13.5.1 Techron Surgical Company Information
- 13.5.2 Techron Surgical Insulated Speculum Product Portfolios and Specifications
- 13.5.3 Techron Surgical Insulated Speculum Sales, Revenue, Price and Gross Margin (2018-2023)
 - 13.5.4 Techron Surgical Main Business Overview
 - 13.5.5 Techron Surgical Latest Developments



- 13.6 Golden India Surgicals
 - 13.6.1 Golden India Surgicals Company Information
- 13.6.2 Golden India Surgicals Insulated Speculum Product Portfolios and Specifications
- 13.6.3 Golden India Surgicals Insulated Speculum Sales, Revenue, Price and Gross Margin (2018-2023)
 - 13.6.4 Golden India Surgicals Main Business Overview
 - 13.6.5 Golden India Surgicals Latest Developments
- 13.7 CooperSurgical
 - 13.7.1 CooperSurgical Company Information
 - 13.7.2 CooperSurgical Insulated Speculum Product Portfolios and Specifications
- 13.7.3 CooperSurgical Insulated Speculum Sales, Revenue, Price and Gross Margin (2018-2023)
 - 13.7.4 CooperSurgical Main Business Overview
 - 13.7.5 CooperSurgical Latest Developments
- 13.8 DTR Medical
 - 13.8.1 DTR Medical Company Information
 - 13.8.2 DTR Medical Insulated Speculum Product Portfolios and Specifications
- 13.8.3 DTR Medical Insulated Speculum Sales, Revenue, Price and Gross Margin (2018-2023)
 - 13.8.4 DTR Medical Main Business Overview
 - 13.8.5 DTR Medical Latest Developments
- 13.9 Entrhal Medical
 - 13.9.1 Entrhal Medical Company Information
 - 13.9.2 Entrhal Medical Insulated Speculum Product Portfolios and Specifications
- 13.9.3 Entrhal Medical Insulated Speculum Sales, Revenue, Price and Gross Margin (2018-2023)
 - 13.9.4 Entrhal Medical Main Business Overview
 - 13.9.5 Entrhal Medical Latest Developments
- 13.10 Evexar Medical
 - 13.10.1 Evexar Medical Company Information
 - 13.10.2 Evexar Medical Insulated Speculum Product Portfolios and Specifications
- 13.10.3 Evexar Medical Insulated Speculum Sales, Revenue, Price and Gross Margin (2018-2023)
 - 13.10.4 Evexar Medical Main Business Overview
 - 13.10.5 Evexar Medical Latest Developments
- 13.11 Medgyn Products
 - 13.11.1 Medgyn Products Company Information
- 13.11.2 Medgyn Products Insulated Speculum Product Portfolios and Specifications



- 13.11.3 Medgyn Products Insulated Speculum Sales, Revenue, Price and Gross Margin (2018-2023)
 - 13.11.4 Medgyn Products Main Business Overview
 - 13.11.5 Medgyn Products Latest Developments

14 RESEARCH FINDINGS AND CONCLUSION



List Of Tables

LIST OF TABLES

- Table 1. Insulated Speculum Annual Sales CAGR by Geographic Region (2018, 2022 &
- 2029) & (\$ millions)
- Table 2. Insulated Speculum Annual Sales CAGR by Country/Region (2018, 2022 &
- 2029) & (\$ millions)
- Table 3. Major Players of Disposable
- Table 4. Major Players of Reusable
- Table 5. Global Insulated Speculum Sales by Type (2018-2023) & (K Units)
- Table 6. Global Insulated Speculum Sales Market Share by Type (2018-2023)
- Table 7. Global Insulated Speculum Revenue by Type (2018-2023) & (\$ million)
- Table 8. Global Insulated Speculum Revenue Market Share by Type (2018-2023)
- Table 9. Global Insulated Speculum Sale Price by Type (2018-2023) & (US\$/Unit)
- Table 10. Global Insulated Speculum Sales by Application (2018-2023) & (K Units)
- Table 11. Global Insulated Speculum Sales Market Share by Application (2018-2023)
- Table 12. Global Insulated Speculum Revenue by Application (2018-2023)
- Table 13. Global Insulated Speculum Revenue Market Share by Application (2018-2023)
- Table 14. Global Insulated Speculum Sale Price by Application (2018-2023) & (US\$/Unit)
- Table 15. Global Insulated Speculum Sales by Company (2018-2023) & (K Units)
- Table 16. Global Insulated Speculum Sales Market Share by Company (2018-2023)
- Table 17. Global Insulated Speculum Revenue by Company (2018-2023) (\$ Millions)
- Table 18. Global Insulated Speculum Revenue Market Share by Company (2018-2023)
- Table 19. Global Insulated Speculum Sale Price by Company (2018-2023) & (US\$/Unit)
- Table 20. Key Manufacturers Insulated Speculum Producing Area Distribution and Sales Area
- Table 21. Players Insulated Speculum Products Offered
- Table 22. Insulated Speculum Concentration Ratio (CR3, CR5 and CR10) & (2018-2023)
- Table 23. New Products and Potential Entrants
- Table 24. Mergers & Acquisitions, Expansion
- Table 25. Global Insulated Speculum Sales by Geographic Region (2018-2023) & (K Units)
- Table 26. Global Insulated Speculum Sales Market Share Geographic Region (2018-2023)
- Table 27. Global Insulated Speculum Revenue by Geographic Region (2018-2023) & (\$



millions)

- Table 28. Global Insulated Speculum Revenue Market Share by Geographic Region (2018-2023)
- Table 29. Global Insulated Speculum Sales by Country/Region (2018-2023) & (K Units)
- Table 30. Global Insulated Speculum Sales Market Share by Country/Region (2018-2023)
- Table 31. Global Insulated Speculum Revenue by Country/Region (2018-2023) & (\$ millions)
- Table 32. Global Insulated Speculum Revenue Market Share by Country/Region (2018-2023)
- Table 33. Americas Insulated Speculum Sales by Country (2018-2023) & (K Units)
- Table 34. Americas Insulated Speculum Sales Market Share by Country (2018-2023)
- Table 35. Americas Insulated Speculum Revenue by Country (2018-2023) & (\$ Millions)
- Table 36. Americas Insulated Speculum Revenue Market Share by Country (2018-2023)
- Table 37. Americas Insulated Speculum Sales by Type (2018-2023) & (K Units)
- Table 38. Americas Insulated Speculum Sales by Application (2018-2023) & (K Units)
- Table 39. APAC Insulated Speculum Sales by Region (2018-2023) & (K Units)
- Table 40. APAC Insulated Speculum Sales Market Share by Region (2018-2023)
- Table 41. APAC Insulated Speculum Revenue by Region (2018-2023) & (\$ Millions)
- Table 42. APAC Insulated Speculum Revenue Market Share by Region (2018-2023)
- Table 43. APAC Insulated Speculum Sales by Type (2018-2023) & (K Units)
- Table 44. APAC Insulated Speculum Sales by Application (2018-2023) & (K Units)
- Table 45. Europe Insulated Speculum Sales by Country (2018-2023) & (K Units)
- Table 46. Europe Insulated Speculum Sales Market Share by Country (2018-2023)
- Table 47. Europe Insulated Speculum Revenue by Country (2018-2023) & (\$ Millions)
- Table 48. Europe Insulated Speculum Revenue Market Share by Country (2018-2023)
- Table 49. Europe Insulated Speculum Sales by Type (2018-2023) & (K Units)
- Table 50. Europe Insulated Speculum Sales by Application (2018-2023) & (K Units)
- Table 51. Middle East & Africa Insulated Speculum Sales by Country (2018-2023) & (K Units)
- Table 52. Middle East & Africa Insulated Speculum Sales Market Share by Country (2018-2023)
- Table 53. Middle East & Africa Insulated Speculum Revenue by Country (2018-2023) & (\$ Millions)
- Table 54. Middle East & Africa Insulated Speculum Revenue Market Share by Country (2018-2023)
- Table 55. Middle East & Africa Insulated Speculum Sales by Type (2018-2023) & (K Units)



- Table 56. Middle East & Africa Insulated Speculum Sales by Application (2018-2023) & (K Units)
- Table 57. Key Market Drivers & Growth Opportunities of Insulated Speculum
- Table 58. Key Market Challenges & Risks of Insulated Speculum
- Table 59. Key Industry Trends of Insulated Speculum
- Table 60. Insulated Speculum Raw Material
- Table 61. Key Suppliers of Raw Materials
- Table 62. Insulated Speculum Distributors List
- Table 63. Insulated Speculum Customer List
- Table 64. Global Insulated Speculum Sales Forecast by Region (2024-2029) & (K Units)
- Table 65. Global Insulated Speculum Revenue Forecast by Region (2024-2029) & (\$ millions)
- Table 66. Americas Insulated Speculum Sales Forecast by Country (2024-2029) & (K Units)
- Table 67. Americas Insulated Speculum Revenue Forecast by Country (2024-2029) & (\$ millions)
- Table 68. APAC Insulated Speculum Sales Forecast by Region (2024-2029) & (K Units)
- Table 69. APAC Insulated Speculum Revenue Forecast by Region (2024-2029) & (\$ millions)
- Table 70. Europe Insulated Speculum Sales Forecast by Country (2024-2029) & (K Units)
- Table 71. Europe Insulated Speculum Revenue Forecast by Country (2024-2029) & (\$ millions)
- Table 72. Middle East & Africa Insulated Speculum Sales Forecast by Country (2024-2029) & (K Units)
- Table 73. Middle East & Africa Insulated Speculum Revenue Forecast by Country (2024-2029) & (\$ millions)
- Table 74. Global Insulated Speculum Sales Forecast by Type (2024-2029) & (K Units)
- Table 75. Global Insulated Speculum Revenue Forecast by Type (2024-2029) & (\$ Millions)
- Table 76. Global Insulated Speculum Sales Forecast by Application (2024-2029) & (K Units)
- Table 77. Global Insulated Speculum Revenue Forecast by Application (2024-2029) & (\$ Millions)
- Table 78. Medline Industries Basic Information, Insulated Speculum Manufacturing Base, Sales Area and Its Competitors
- Table 79. Medline Industries Insulated Speculum Product Portfolios and Specifications
- Table 80. Medline Industries Insulated Speculum Sales (K Units), Revenue (\$ Million),
- Price (US\$/Unit) and Gross Margin (2018-2023)



Table 81. Medline Industries Main Business

Table 82. Medline Industries Latest Developments

Table 83. Advanced Endoscopy Devices Basic Information, Insulated Speculum

Manufacturing Base, Sales Area and Its Competitors

Table 84. Advanced Endoscopy Devices Insulated Speculum Product Portfolios and Specifications

Table 85. Advanced Endoscopy Devices Insulated Speculum Sales (K Units), Revenue (\$ Million), Price (US\$/Unit) and Gross Margin (2018-2023)

Table 86. Advanced Endoscopy Devices Main Business

Table 87. Advanced Endoscopy Devices Latest Developments

Table 88. Symmetry Surgical Basic Information, Insulated Speculum Manufacturing

Base, Sales Area and Its Competitors

Table 89. Symmetry Surgical Insulated Speculum Product Portfolios and Specifications

Table 90. Symmetry Surgical Insulated Speculum Sales (K Units), Revenue (\$ Million),

Price (US\$/Unit) and Gross Margin (2018-2023)

Table 91. Symmetry Surgical Main Business

Table 92. Symmetry Surgical Latest Developments

Table 93. VWR Basic Information, Insulated Speculum Manufacturing Base, Sales Area and Its Competitors

Table 94. VWR Insulated Speculum Product Portfolios and Specifications

Table 95. VWR Insulated Speculum Sales (K Units), Revenue (\$ Million), Price

(US\$/Unit) and Gross Margin (2018-2023)

Table 96. VWR Main Business

Table 97. VWR Latest Developments

Table 98. Techron Surgical Basic Information, Insulated Speculum Manufacturing Base, Sales Area and Its Competitors

Table 99. Techron Surgical Insulated Speculum Product Portfolios and Specifications

Table 100. Techron Surgical Insulated Speculum Sales (K Units), Revenue (\$ Million),

Price (US\$/Unit) and Gross Margin (2018-2023)

Table 101. Techron Surgical Main Business

Table 102. Techron Surgical Latest Developments

Table 103. Golden India Surgicals Basic Information, Insulated Speculum

Manufacturing Base, Sales Area and Its Competitors

Table 104. Golden India Surgicals Insulated Speculum Product Portfolios and Specifications

Table 105. Golden India Surgicals Insulated Speculum Sales (K Units), Revenue (\$

Million), Price (US\$/Unit) and Gross Margin (2018-2023)

Table 106. Golden India Surgicals Main Business

Table 107. Golden India Surgicals Latest Developments



Table 108. CooperSurgical Basic Information, Insulated Speculum Manufacturing Base, Sales Area and Its Competitors

Table 109. CooperSurgical Insulated Speculum Product Portfolios and Specifications

Table 110. CooperSurgical Insulated Speculum Sales (K Units), Revenue (\$ Million),

Price (US\$/Unit) and Gross Margin (2018-2023)

Table 111. CooperSurgical Main Business

Table 112. CooperSurgical Latest Developments

Table 113. DTR Medical Basic Information, Insulated Speculum Manufacturing Base,

Sales Area and Its Competitors

Table 114. DTR Medical Insulated Speculum Product Portfolios and Specifications

Table 115. DTR Medical Insulated Speculum Sales (K Units), Revenue (\$ Million), Price

(US\$/Unit) and Gross Margin (2018-2023)

Table 116. DTR Medical Main Business

Table 117. DTR Medical Latest Developments

Table 118. Entrhal Medical Basic Information, Insulated Speculum Manufacturing Base,

Sales Area and Its Competitors

Table 119. Entrhal Medical Insulated Speculum Product Portfolios and Specifications

Table 120. Entrhal Medical Insulated Speculum Sales (K Units), Revenue (\$ Million),

Price (US\$/Unit) and Gross Margin (2018-2023)

Table 121. Entrhal Medical Main Business

Table 122. Entrhal Medical Latest Developments

Table 123. Evexar Medical Basic Information, Insulated Speculum Manufacturing Base,

Sales Area and Its Competitors

Table 124. Evexar Medical Insulated Speculum Product Portfolios and Specifications

Table 125. Evexar Medical Insulated Speculum Sales (K Units), Revenue (\$ Million),

Price (US\$/Unit) and Gross Margin (2018-2023)

Table 126. Evexar Medical Main Business

Table 127. Evexar Medical Latest Developments

Table 128. Medgyn Products Basic Information, Insulated Speculum Manufacturing

Base, Sales Area and Its Competitors

Table 129. Medgyn Products Insulated Speculum Product Portfolios and Specifications

Table 130. Medgyn Products Insulated Speculum Sales (K Units), Revenue (\$ Million),

Price (US\$/Unit) and Gross Margin (2018-2023)

Table 131. Medgyn Products Main Business

Table 132. Medgyn Products Latest Developments



List Of Figures

LIST OF FIGURES

- Figure 1. Picture of Insulated Speculum
- Figure 2. Insulated Speculum Report Years Considered
- Figure 3. Research Objectives
- Figure 4. Research Methodology
- Figure 5. Research Process and Data Source
- Figure 6. Global Insulated Speculum Sales Growth Rate 2018-2029 (K Units)
- Figure 7. Global Insulated Speculum Revenue Growth Rate 2018-2029 (\$ Millions)
- Figure 8. Insulated Speculum Sales by Region (2018, 2022 & 2029) & (\$ Millions)
- Figure 9. Product Picture of Disposable
- Figure 10. Product Picture of Reusable
- Figure 11. Global Insulated Speculum Sales Market Share by Type in 2022
- Figure 12. Global Insulated Speculum Revenue Market Share by Type (2018-2023)
- Figure 13. Insulated Speculum Consumed in Hospital
- Figure 14. Global Insulated Speculum Market: Hospital (2018-2023) & (K Units)
- Figure 15. Insulated Speculum Consumed in Clinic
- Figure 16. Global Insulated Speculum Market: Clinic (2018-2023) & (K Units)
- Figure 17. Global Insulated Speculum Sales Market Share by Application (2022)
- Figure 18. Global Insulated Speculum Revenue Market Share by Application in 2022
- Figure 19. Insulated Speculum Sales Market by Company in 2022 (K Units)
- Figure 20. Global Insulated Speculum Sales Market Share by Company in 2022
- Figure 21. Insulated Speculum Revenue Market by Company in 2022 (\$ Million)
- Figure 22. Global Insulated Speculum Revenue Market Share by Company in 2022
- Figure 23. Global Insulated Speculum Sales Market Share by Geographic Region (2018-2023)
- Figure 24. Global Insulated Speculum Revenue Market Share by Geographic Region in 2022
- Figure 25. Americas Insulated Speculum Sales 2018-2023 (K Units)
- Figure 26. Americas Insulated Speculum Revenue 2018-2023 (\$ Millions)
- Figure 27. APAC Insulated Speculum Sales 2018-2023 (K Units)
- Figure 28. APAC Insulated Speculum Revenue 2018-2023 (\$ Millions)
- Figure 29. Europe Insulated Speculum Sales 2018-2023 (K Units)
- Figure 30. Europe Insulated Speculum Revenue 2018-2023 (\$ Millions)
- Figure 31. Middle East & Africa Insulated Speculum Sales 2018-2023 (K Units)
- Figure 32. Middle East & Africa Insulated Speculum Revenue 2018-2023 (\$ Millions)
- Figure 33. Americas Insulated Speculum Sales Market Share by Country in 2022



- Figure 34. Americas Insulated Speculum Revenue Market Share by Country in 2022
- Figure 35. Americas Insulated Speculum Sales Market Share by Type (2018-2023)
- Figure 36. Americas Insulated Speculum Sales Market Share by Application (2018-2023)
- Figure 37. United States Insulated Speculum Revenue Growth 2018-2023 (\$ Millions)
- Figure 38. Canada Insulated Speculum Revenue Growth 2018-2023 (\$ Millions)
- Figure 39. Mexico Insulated Speculum Revenue Growth 2018-2023 (\$ Millions)
- Figure 40. Brazil Insulated Speculum Revenue Growth 2018-2023 (\$ Millions)
- Figure 41. APAC Insulated Speculum Sales Market Share by Region in 2022
- Figure 42. APAC Insulated Speculum Revenue Market Share by Regions in 2022
- Figure 43. APAC Insulated Speculum Sales Market Share by Type (2018-2023)
- Figure 44. APAC Insulated Speculum Sales Market Share by Application (2018-2023)
- Figure 45. China Insulated Speculum Revenue Growth 2018-2023 (\$ Millions)
- Figure 46. Japan Insulated Speculum Revenue Growth 2018-2023 (\$ Millions)
- Figure 47. South Korea Insulated Speculum Revenue Growth 2018-2023 (\$ Millions)
- Figure 48. Southeast Asia Insulated Speculum Revenue Growth 2018-2023 (\$ Millions)
- Figure 49. India Insulated Speculum Revenue Growth 2018-2023 (\$ Millions)
- Figure 50. Australia Insulated Speculum Revenue Growth 2018-2023 (\$ Millions)
- Figure 51. China Taiwan Insulated Speculum Revenue Growth 2018-2023 (\$ Millions)
- Figure 52. Europe Insulated Speculum Sales Market Share by Country in 2022
- Figure 53. Europe Insulated Speculum Revenue Market Share by Country in 2022
- Figure 54. Europe Insulated Speculum Sales Market Share by Type (2018-2023)
- Figure 55. Europe Insulated Speculum Sales Market Share by Application (2018-2023)
- Figure 56. Germany Insulated Speculum Revenue Growth 2018-2023 (\$ Millions)
- Figure 57. France Insulated Speculum Revenue Growth 2018-2023 (\$ Millions)
- Figure 58. UK Insulated Speculum Revenue Growth 2018-2023 (\$ Millions)
- Figure 59. Italy Insulated Speculum Revenue Growth 2018-2023 (\$ Millions)
- Figure 60. Russia Insulated Speculum Revenue Growth 2018-2023 (\$ Millions)
- Figure 61. Middle East & Africa Insulated Speculum Sales Market Share by Country in 2022
- Figure 62. Middle East & Africa Insulated Speculum Revenue Market Share by Country in 2022
- Figure 63. Middle East & Africa Insulated Speculum Sales Market Share by Type (2018-2023)
- Figure 64. Middle East & Africa Insulated Speculum Sales Market Share by Application (2018-2023)
- Figure 65. Egypt Insulated Speculum Revenue Growth 2018-2023 (\$ Millions)
- Figure 66. South Africa Insulated Speculum Revenue Growth 2018-2023 (\$ Millions)
- Figure 67. Israel Insulated Speculum Revenue Growth 2018-2023 (\$ Millions)



- Figure 68. Turkey Insulated Speculum Revenue Growth 2018-2023 (\$ Millions)
- Figure 69. GCC Country Insulated Speculum Revenue Growth 2018-2023 (\$ Millions)
- Figure 70. Manufacturing Cost Structure Analysis of Insulated Speculum in 2022
- Figure 71. Manufacturing Process Analysis of Insulated Speculum
- Figure 72. Industry Chain Structure of Insulated Speculum
- Figure 73. Channels of Distribution
- Figure 74. Global Insulated Speculum Sales Market Forecast by Region (2024-2029)
- Figure 75. Global Insulated Speculum Revenue Market Share Forecast by Region (2024-2029)
- Figure 76. Global Insulated Speculum Sales Market Share Forecast by Type (2024-2029)
- Figure 77. Global Insulated Speculum Revenue Market Share Forecast by Type (2024-2029)
- Figure 78. Global Insulated Speculum Sales Market Share Forecast by Application (2024-2029)
- Figure 79. Global Insulated Speculum Revenue Market Share Forecast by Application (2024-2029)



I would like to order

Product name: Global Insulated Speculum Market Growth 2023-2029
Product link: https://marketpublishers.com/r/GDB15C21D38FEN.html

Price: US\$ 3,660.00 (Single User License / Electronic Delivery)

If you want to order Corporate License or Hard Copy, please, contact our Customer

Service:

info@marketpublishers.com

Payment

To pay by Credit Card (Visa, MasterCard, American Express, PayPal), please, click button on product page https://marketpublishers.com/r/GDB15C21D38FEN.html

To pay by Wire Transfer, please, fill in your contact details in the form below:

First name:	
Last name:	
Email:	
Company:	
Address:	
City:	
Zip code:	
Country:	
Tel:	
Fax:	
Your message:	
	**All fields are required
	Custumer signature

Please, note that by ordering from marketpublishers.com you are agreeing to our Terms & Conditions at https://marketpublishers.com/docs/terms.html

To place an order via fax simply print this form, fill in the information below and fax the completed form to +44 20 7900 3970