

Global Instrument Air Compressor Packages Market Growth 2024-2030

https://marketpublishers.com/r/G58DA2C1EF60EN.html

Date: July 2024

Pages: 126

Price: US\$ 3,660.00 (Single User License)

ID: G58DA2C1EF60EN

Abstracts

The report requires updating with new data and is sent in 48 hours after order is placed.

An Instrument Air Compressor Package consists of all the necessary equipment – air compressors, air receiver, air dryer and air filtration – to enable the supply of instrument quality air to a facility. Instrument quality air must be free of contaminants and water vapour, and should conform to the international ISO standard for compressed air quality. A completely self-sufficient instrument air package can be packaged within an enclosure and shipped to the site for simplified installation and commissioning. Even the smallest of air compressor packages can be provided as a complete, pre-engineered and turn-key system.

The global Instrument Air Compressor Packages market size is projected to grow from US\$ million in 2024 to US\$ million in 2030; it is expected to grow at a CAGR of %from 2024 to 2030.

LP Information, Inc. (LPI) 'newest research report, the "Instrument Air Compressor Packages Industry Forecast" looks at past sales and reviews total world Instrument Air Compressor Packages sales in 2023, providing a comprehensive analysis by region and market sector of projected Instrument Air Compressor Packages sales for 2024 through 2030. With Instrument Air Compressor Packages sales broken down by region, market sector and sub-sector, this report provides a detailed analysis in US\$ millions of the world Instrument Air Compressor Packages industry.

This Insight Report provides a comprehensive analysis of the global Instrument Air Compressor Packages landscape and highlights key trends related to product segmentation, company formation, revenue, and market share, latest development, and



M&A activity. This report also analyzes the strategies of leading global companies with a focus on Instrument Air Compressor Packages portfolios and capabilities, market entry strategies, market positions, and geographic footprints, to better understand these firms' unique position in an accelerating global Instrument Air Compressor Packages market.

This Insight Report evaluates the key market trends, drivers, and affecting factors shaping the global outlook for Instrument Air Compressor Packages and breaks down the forecast by Type, by Application, geography, and market size to highlight emerging pockets of opportunity. With a transparent methodology based on hundreds of bottom-up qualitative and quantitative market inputs, this study forecast offers a highly nuanced view of the current state and future trajectory in the global Instrument Air Compressor Packages.

United States market for Instrument Air Compressor Packages is estimated to increase from US\$ million in 2023 to US\$ million by 2030, at a CAGR of % from 2024 through 2030.

China market for Instrument Air Compressor Packages is estimated to increase from US\$ million in 2023 to US\$ million by 2030, at a CAGR of % from 2024 through 2030.

Europe market for Instrument Air Compressor Packages is estimated to increase from US\$ million in 2023 to US\$ million by 2030, at a CAGR of % from 2024 through 2030.

Global key Instrument Air Compressor Packages players cover GENERON, Northwest Equipment, Applied Compression, Atlas Copco, Ingersoll Rand, etc. In terms of revenue, the global two largest companies occupied for a share nearly

% in 2023.

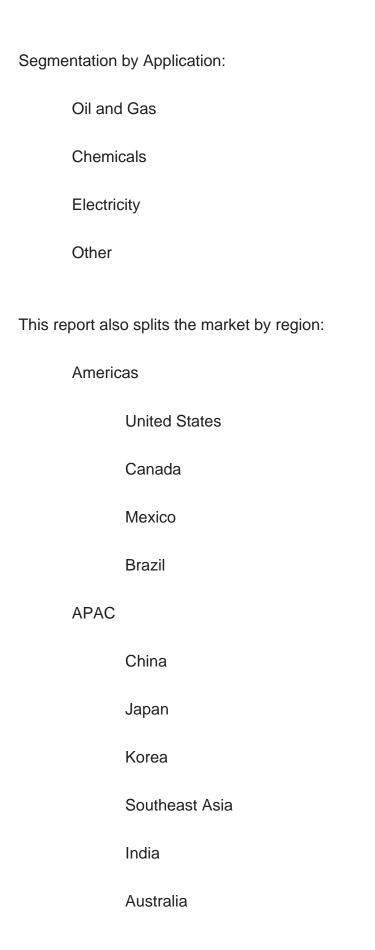
This report presents a comprehensive overview, market shares, and growth opportunities of Instrument Air Compressor Packages market by product type, application, key manufacturers and key regions and countries.

Segmentation by Type:

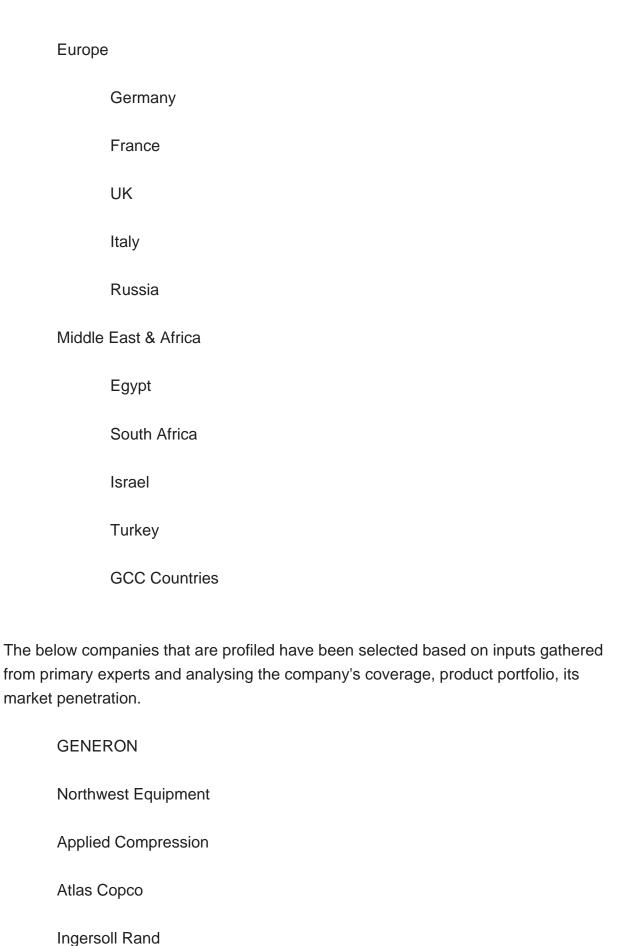
Heatless Adsorption Air Dryers

Membrane Air Dryers

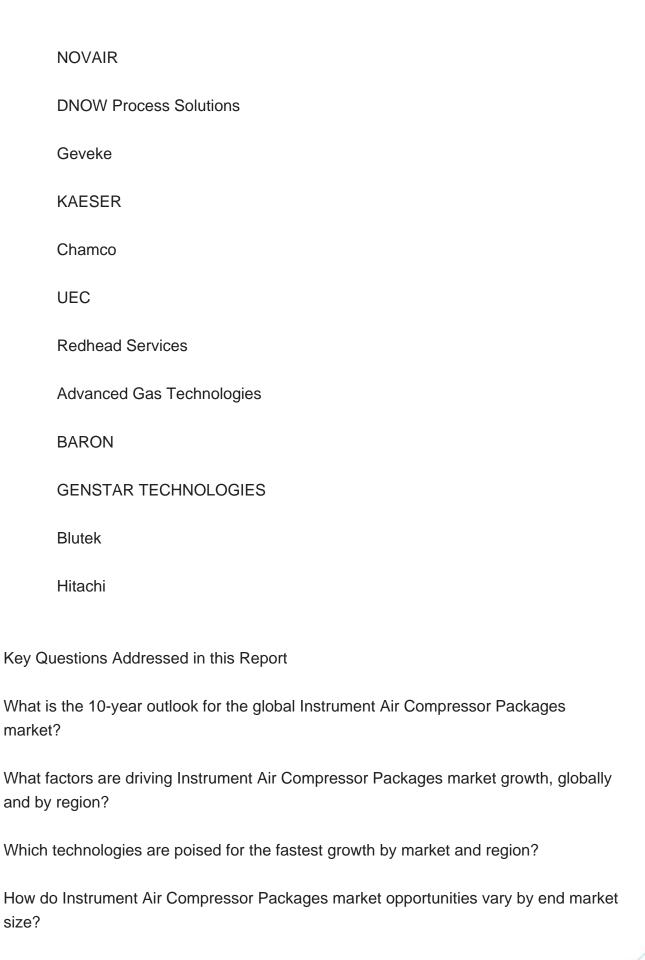












How does Instrument Air Compressor Packages break out by Type, by Application?

Global Instrument Air Compressor Packages Market Growth 2024-2030



Contents

1 SCOPE OF THE REPORT

- 1.1 Market Introduction
- 1.2 Years Considered
- 1.3 Research Objectives
- 1.4 Market Research Methodology
- 1.5 Research Process and Data Source
- 1.6 Economic Indicators
- 1.7 Currency Considered
- 1.8 Market Estimation Caveats

2 EXECUTIVE SUMMARY

- 2.1 World Market Overview
 - 2.1.1 Global Instrument Air Compressor Packages Annual Sales 2019-2030
- 2.1.2 World Current & Future Analysis for Instrument Air Compressor Packages by Geographic Region, 2019, 2023 & 2030
- 2.1.3 World Current & Future Analysis for Instrument Air Compressor Packages by Country/Region, 2019, 2023 & 2030
- 2.2 Instrument Air Compressor Packages Segment by Type
 - 2.2.1 Heatless Adsorption Air Dryers
 - 2.2.2 Membrane Air Dryers
- 2.3 Instrument Air Compressor Packages Sales by Type
- 2.3.1 Global Instrument Air Compressor Packages Sales Market Share by Type (2019-2024)
- 2.3.2 Global Instrument Air Compressor Packages Revenue and Market Share by Type (2019-2024)
 - 2.3.3 Global Instrument Air Compressor Packages Sale Price by Type (2019-2024)
- 2.4 Instrument Air Compressor Packages Segment by Application
 - 2.4.1 Oil and Gas
 - 2.4.2 Chemicals
 - 2.4.3 Electricity
 - 2.4.4 Other
- 2.5 Instrument Air Compressor Packages Sales by Application
- 2.5.1 Global Instrument Air Compressor Packages Sale Market Share by Application (2019-2024)
- 2.5.2 Global Instrument Air Compressor Packages Revenue and Market Share by



Application (2019-2024)

2.5.3 Global Instrument Air Compressor Packages Sale Price by Application (2019-2024)

3 GLOBAL BY COMPANY

- 3.1 Global Instrument Air Compressor Packages Breakdown Data by Company
- 3.1.1 Global Instrument Air Compressor Packages Annual Sales by Company (2019-2024)
- 3.1.2 Global Instrument Air Compressor Packages Sales Market Share by Company (2019-2024)
- 3.2 Global Instrument Air Compressor Packages Annual Revenue by Company (2019-2024)
 - 3.2.1 Global Instrument Air Compressor Packages Revenue by Company (2019-2024)
- 3.2.2 Global Instrument Air Compressor Packages Revenue Market Share by Company (2019-2024)
- 3.3 Global Instrument Air Compressor Packages Sale Price by Company
- 3.4 Key Manufacturers Instrument Air Compressor Packages Producing Area Distribution, Sales Area, Product Type
- 3.4.1 Key Manufacturers Instrument Air Compressor Packages Product Location Distribution
- 3.4.2 Players Instrument Air Compressor Packages Products Offered
- 3.5 Market Concentration Rate Analysis
 - 3.5.1 Competition Landscape Analysis
 - 3.5.2 Concentration Ratio (CR3, CR5 and CR10) & (2019-2024)
- 3.6 New Products and Potential Entrants
- 3.7 Market M&A Activity & Strategy

4 WORLD HISTORIC REVIEW FOR INSTRUMENT AIR COMPRESSOR PACKAGES BY GEOGRAPHIC REGION

- 4.1 World Historic Instrument Air Compressor Packages Market Size by Geographic Region (2019-2024)
- 4.1.1 Global Instrument Air Compressor Packages Annual Sales by Geographic Region (2019-2024)
- 4.1.2 Global Instrument Air Compressor Packages Annual Revenue by Geographic Region (2019-2024)
- 4.2 World Historic Instrument Air Compressor Packages Market Size by Country/Region (2019-2024)



- 4.2.1 Global Instrument Air Compressor Packages Annual Sales by Country/Region (2019-2024)
- 4.2.2 Global Instrument Air Compressor Packages Annual Revenue by Country/Region (2019-2024)
- 4.3 Americas Instrument Air Compressor Packages Sales Growth
- 4.4 APAC Instrument Air Compressor Packages Sales Growth
- 4.5 Europe Instrument Air Compressor Packages Sales Growth
- 4.6 Middle East & Africa Instrument Air Compressor Packages Sales Growth

5 AMERICAS

- 5.1 Americas Instrument Air Compressor Packages Sales by Country
 - 5.1.1 Americas Instrument Air Compressor Packages Sales by Country (2019-2024)
- 5.1.2 Americas Instrument Air Compressor Packages Revenue by Country (2019-2024)
- 5.2 Americas Instrument Air Compressor Packages Sales by Type (2019-2024)
- 5.3 Americas Instrument Air Compressor Packages Sales by Application (2019-2024)
- 5.4 United States
- 5.5 Canada
- 5.6 Mexico
- 5.7 Brazil

6 APAC

- 6.1 APAC Instrument Air Compressor Packages Sales by Region
 - 6.1.1 APAC Instrument Air Compressor Packages Sales by Region (2019-2024)
 - 6.1.2 APAC Instrument Air Compressor Packages Revenue by Region (2019-2024)
- 6.2 APAC Instrument Air Compressor Packages Sales by Type (2019-2024)
- 6.3 APAC Instrument Air Compressor Packages Sales by Application (2019-2024)
- 6.4 China
- 6.5 Japan
- 6.6 South Korea
- 6.7 Southeast Asia
- 6.8 India
- 6.9 Australia
- 6.10 China Taiwan

7 EUROPE



- 7.1 Europe Instrument Air Compressor Packages by Country
 - 7.1.1 Europe Instrument Air Compressor Packages Sales by Country (2019-2024)
 - 7.1.2 Europe Instrument Air Compressor Packages Revenue by Country (2019-2024)
- 7.2 Europe Instrument Air Compressor Packages Sales by Type (2019-2024)
- 7.3 Europe Instrument Air Compressor Packages Sales by Application (2019-2024)
- 7.4 Germany
- 7.5 France
- 7.6 UK
- 7.7 Italy
- 7.8 Russia

8 MIDDLE EAST & AFRICA

- 8.1 Middle East & Africa Instrument Air Compressor Packages by Country
- 8.1.1 Middle East & Africa Instrument Air Compressor Packages Sales by Country (2019-2024)
- 8.1.2 Middle East & Africa Instrument Air Compressor Packages Revenue by Country (2019-2024)
- 8.2 Middle East & Africa Instrument Air Compressor Packages Sales by Type (2019-2024)
- 8.3 Middle East & Africa Instrument Air Compressor Packages Sales by Application (2019-2024)
- 8.4 Egypt
- 8.5 South Africa
- 8.6 Israel
- 8.7 Turkey
- 8.8 GCC Countries

9 MARKET DRIVERS, CHALLENGES AND TRENDS

- 9.1 Market Drivers & Growth Opportunities
- 9.2 Market Challenges & Risks
- 9.3 Industry Trends

10 MANUFACTURING COST STRUCTURE ANALYSIS

- 10.1 Raw Material and Suppliers
- 10.2 Manufacturing Cost Structure Analysis of Instrument Air Compressor Packages
- 10.3 Manufacturing Process Analysis of Instrument Air Compressor Packages



10.4 Industry Chain Structure of Instrument Air Compressor Packages

11 MARKETING, DISTRIBUTORS AND CUSTOMER

- 11.1 Sales Channel
- 11.1.1 Direct Channels
- 11.1.2 Indirect Channels
- 11.2 Instrument Air Compressor Packages Distributors
- 11.3 Instrument Air Compressor Packages Customer

12 WORLD FORECAST REVIEW FOR INSTRUMENT AIR COMPRESSOR PACKAGES BY GEOGRAPHIC REGION

- 12.1 Global Instrument Air Compressor Packages Market Size Forecast by Region
 - 12.1.1 Global Instrument Air Compressor Packages Forecast by Region (2025-2030)
- 12.1.2 Global Instrument Air Compressor Packages Annual Revenue Forecast by Region (2025-2030)
- 12.2 Americas Forecast by Country (2025-2030)
- 12.3 APAC Forecast by Region (2025-2030)
- 12.4 Europe Forecast by Country (2025-2030)
- 12.5 Middle East & Africa Forecast by Country (2025-2030)
- 12.6 Global Instrument Air Compressor Packages Forecast by Type (2025-2030)
- 12.7 Global Instrument Air Compressor Packages Forecast by Application (2025-2030)

13 KEY PLAYERS ANALYSIS

- 13.1 GENERON
 - 13.1.1 GENERON Company Information
- 13.1.2 GENERON Instrument Air Compressor Packages Product Portfolios and Specifications
- 13.1.3 GENERON Instrument Air Compressor Packages Sales, Revenue, Price and Gross Margin (2019-2024)
 - 13.1.4 GENERON Main Business Overview
 - 13.1.5 GENERON Latest Developments
- 13.2 Northwest Equipment
 - 13.2.1 Northwest Equipment Company Information
- 13.2.2 Northwest Equipment Instrument Air Compressor Packages Product Portfolios and Specifications
 - 13.2.3 Northwest Equipment Instrument Air Compressor Packages Sales, Revenue,



- Price and Gross Margin (2019-2024)
 - 13.2.4 Northwest Equipment Main Business Overview
 - 13.2.5 Northwest Equipment Latest Developments
- 13.3 Applied Compression
 - 13.3.1 Applied Compression Company Information
- 13.3.2 Applied Compression Instrument Air Compressor Packages Product Portfolios and Specifications
- 13.3.3 Applied Compression Instrument Air Compressor Packages Sales, Revenue, Price and Gross Margin (2019-2024)
 - 13.3.4 Applied Compression Main Business Overview
 - 13.3.5 Applied Compression Latest Developments
- 13.4 Atlas Copco
 - 13.4.1 Atlas Copco Company Information
- 13.4.2 Atlas Copco Instrument Air Compressor Packages Product Portfolios and Specifications
- 13.4.3 Atlas Copco Instrument Air Compressor Packages Sales, Revenue, Price and Gross Margin (2019-2024)
 - 13.4.4 Atlas Copco Main Business Overview
 - 13.4.5 Atlas Copco Latest Developments
- 13.5 Ingersoll Rand
 - 13.5.1 Ingersoll Rand Company Information
- 13.5.2 Ingersoll Rand Instrument Air Compressor Packages Product Portfolios and Specifications
- 13.5.3 Ingersoll Rand Instrument Air Compressor Packages Sales, Revenue, Price and Gross Margin (2019-2024)
 - 13.5.4 Ingersoll Rand Main Business Overview
 - 13.5.5 Ingersoll Rand Latest Developments
- 13.6 NOVAIR
 - 13.6.1 NOVAIR Company Information
- 13.6.2 NOVAIR Instrument Air Compressor Packages Product Portfolios and Specifications
- 13.6.3 NOVAIR Instrument Air Compressor Packages Sales, Revenue, Price and Gross Margin (2019-2024)
 - 13.6.4 NOVAIR Main Business Overview
 - 13.6.5 NOVAIR Latest Developments
- 13.7 DNOW Process Solutions
 - 13.7.1 DNOW Process Solutions Company Information
- 13.7.2 DNOW Process Solutions Instrument Air Compressor Packages Product Portfolios and Specifications



13.7.3 DNOW Process Solutions Instrument Air Compressor Packages Sales,

Revenue, Price and Gross Margin (2019-2024)

13.7.4 DNOW Process Solutions Main Business Overview

13.7.5 DNOW Process Solutions Latest Developments

13.8 Geveke

13.8.1 Geveke Company Information

13.8.2 Geveke Instrument Air Compressor Packages Product Portfolios and Specifications

13.8.3 Geveke Instrument Air Compressor Packages Sales, Revenue, Price and Gross Margin (2019-2024)

13.8.4 Geveke Main Business Overview

13.8.5 Geveke Latest Developments

13.9 KAESER

13.9.1 KAESER Company Information

13.9.2 KAESER Instrument Air Compressor Packages Product Portfolios and Specifications

13.9.3 KAESER Instrument Air Compressor Packages Sales, Revenue, Price and Gross Margin (2019-2024)

13.9.4 KAESER Main Business Overview

13.9.5 KAESER Latest Developments

13.10 Chamco

13.10.1 Chamco Company Information

13.10.2 Chamco Instrument Air Compressor Packages Product Portfolios and Specifications

13.10.3 Chamco Instrument Air Compressor Packages Sales, Revenue, Price and Gross Margin (2019-2024)

13.10.4 Chamco Main Business Overview

13.10.5 Chamco Latest Developments

13.11 UEC

13.11.1 UEC Company Information

13.11.2 UEC Instrument Air Compressor Packages Product Portfolios and Specifications

13.11.3 UEC Instrument Air Compressor Packages Sales, Revenue, Price and Gross Margin (2019-2024)

13.11.4 UEC Main Business Overview

13.11.5 UEC Latest Developments

13.12 Redhead Services

13.12.1 Redhead Services Company Information

13.12.2 Redhead Services Instrument Air Compressor Packages Product Portfolios



and Specifications

- 13.12.3 Redhead Services Instrument Air Compressor Packages Sales, Revenue, Price and Gross Margin (2019-2024)
 - 13.12.4 Redhead Services Main Business Overview
 - 13.12.5 Redhead Services Latest Developments
- 13.13 Advanced Gas Technologies
 - 13.13.1 Advanced Gas Technologies Company Information
- 13.13.2 Advanced Gas Technologies Instrument Air Compressor Packages Product Portfolios and Specifications
- 13.13.3 Advanced Gas Technologies Instrument Air Compressor Packages Sales, Revenue, Price and Gross Margin (2019-2024)
 - 13.13.4 Advanced Gas Technologies Main Business Overview
 - 13.13.5 Advanced Gas Technologies Latest Developments
- 13.14 BARON
 - 13.14.1 BARON Company Information
- 13.14.2 BARON Instrument Air Compressor Packages Product Portfolios and Specifications
- 13.14.3 BARON Instrument Air Compressor Packages Sales, Revenue, Price and Gross Margin (2019-2024)
 - 13.14.4 BARON Main Business Overview
 - 13.14.5 BARON Latest Developments
- 13.15 GENSTAR TECHNOLOGIES
 - 13.15.1 GENSTAR TECHNOLOGIES Company Information
- 13.15.2 GENSTAR TECHNOLOGIES Instrument Air Compressor Packages Product Portfolios and Specifications
- 13.15.3 GENSTAR TECHNOLOGIES Instrument Air Compressor Packages Sales, Revenue, Price and Gross Margin (2019-2024)
- 13.15.4 GENSTAR TECHNOLOGIES Main Business Overview
- 13.15.5 GENSTAR TECHNOLOGIES Latest Developments
- 13.16 Blutek
 - 13.16.1 Blutek Company Information
- 13.16.2 Blutek Instrument Air Compressor Packages Product Portfolios and Specifications
- 13.16.3 Blutek Instrument Air Compressor Packages Sales, Revenue, Price and Gross Margin (2019-2024)
 - 13.16.4 Blutek Main Business Overview
 - 13.16.5 Blutek Latest Developments
- 13.17 Hitachi
- 13.17.1 Hitachi Company Information



- 13.17.2 Hitachi Instrument Air Compressor Packages Product Portfolios and Specifications
- 13.17.3 Hitachi Instrument Air Compressor Packages Sales, Revenue, Price and Gross Margin (2019-2024)
 - 13.17.4 Hitachi Main Business Overview
 - 13.17.5 Hitachi Latest Developments

14 RESEARCH FINDINGS AND CONCLUSION



List Of Tables

LIST OF TABLES

Table 1. Instrument Air Compressor Packages Annual Sales CAGR by Geographic Region (2019, 2023 & 2030) & (\$ millions)

Table 2. Instrument Air Compressor Packages Annual Sales CAGR by Country/Region (2019, 2023 & 2030) & (\$ millions)

Table 3. Major Players of Heatless Adsorption Air Dryers

Table 4. Major Players of Membrane Air Dryers

Table 5. Global Instrument Air Compressor Packages Sales by Type (2019-2024) & (Units)

Table 6. Global Instrument Air Compressor Packages Sales Market Share by Type (2019-2024)

Table 7. Global Instrument Air Compressor Packages Revenue by Type (2019-2024) & (\$ million)

Table 8. Global Instrument Air Compressor Packages Revenue Market Share by Type (2019-2024)

Table 9. Global Instrument Air Compressor Packages Sale Price by Type (2019-2024) & (US\$/Unit)

Table 10. Global Instrument Air Compressor Packages Sale by Application (2019-2024) & (Units)

Table 11. Global Instrument Air Compressor Packages Sale Market Share by Application (2019-2024)

Table 12. Global Instrument Air Compressor Packages Revenue by Application (2019-2024) & (\$ million)

Table 13. Global Instrument Air Compressor Packages Revenue Market Share by Application (2019-2024)

Table 14. Global Instrument Air Compressor Packages Sale Price by Application (2019-2024) & (US\$/Unit)

Table 15. Global Instrument Air Compressor Packages Sales by Company (2019-2024) & (Units)

Table 16. Global Instrument Air Compressor Packages Sales Market Share by Company (2019-2024)

Table 17. Global Instrument Air Compressor Packages Revenue by Company (2019-2024) & (\$ millions)

Table 18. Global Instrument Air Compressor Packages Revenue Market Share by Company (2019-2024)

Table 19. Global Instrument Air Compressor Packages Sale Price by Company



(2019-2024) & (US\$/Unit)

Table 20. Key Manufacturers Instrument Air Compressor Packages Producing Area Distribution and Sales Area

Table 21. Players Instrument Air Compressor Packages Products Offered

Table 22. Instrument Air Compressor Packages Concentration Ratio (CR3, CR5 and CR10) & (2019-2024)

Table 23. New Products and Potential Entrants

Table 24. Market M&A Activity & Strategy

Table 25. Global Instrument Air Compressor Packages Sales by Geographic Region (2019-2024) & (Units)

Table 26. Global Instrument Air Compressor Packages Sales Market Share Geographic Region (2019-2024)

Table 27. Global Instrument Air Compressor Packages Revenue by Geographic Region (2019-2024) & (\$ millions)

Table 28. Global Instrument Air Compressor Packages Revenue Market Share by Geographic Region (2019-2024)

Table 29. Global Instrument Air Compressor Packages Sales by Country/Region (2019-2024) & (Units)

Table 30. Global Instrument Air Compressor Packages Sales Market Share by Country/Region (2019-2024)

Table 31. Global Instrument Air Compressor Packages Revenue by Country/Region (2019-2024) & (\$ millions)

Table 32. Global Instrument Air Compressor Packages Revenue Market Share by Country/Region (2019-2024)

Table 33. Americas Instrument Air Compressor Packages Sales by Country (2019-2024) & (Units)

Table 34. Americas Instrument Air Compressor Packages Sales Market Share by Country (2019-2024)

Table 35. Americas Instrument Air Compressor Packages Revenue by Country (2019-2024) & (\$ millions)

Table 36. Americas Instrument Air Compressor Packages Sales by Type (2019-2024) & (Units)

Table 37. Americas Instrument Air Compressor Packages Sales by Application (2019-2024) & (Units)

Table 38. APAC Instrument Air Compressor Packages Sales by Region (2019-2024) & (Units)

Table 39. APAC Instrument Air Compressor Packages Sales Market Share by Region (2019-2024)

Table 40. APAC Instrument Air Compressor Packages Revenue by Region (2019-2024)



& (\$ millions)

Table 41. APAC Instrument Air Compressor Packages Sales by Type (2019-2024) & (Units)

Table 42. APAC Instrument Air Compressor Packages Sales by Application (2019-2024) & (Units)

Table 43. Europe Instrument Air Compressor Packages Sales by Country (2019-2024) & (Units)

Table 44. Europe Instrument Air Compressor Packages Revenue by Country (2019-2024) & (\$ millions)

Table 45. Europe Instrument Air Compressor Packages Sales by Type (2019-2024) & (Units)

Table 46. Europe Instrument Air Compressor Packages Sales by Application (2019-2024) & (Units)

Table 47. Middle East & Africa Instrument Air Compressor Packages Sales by Country (2019-2024) & (Units)

Table 48. Middle East & Africa Instrument Air Compressor Packages Revenue Market Share by Country (2019-2024)

Table 49. Middle East & Africa Instrument Air Compressor Packages Sales by Type (2019-2024) & (Units)

Table 50. Middle East & Africa Instrument Air Compressor Packages Sales by Application (2019-2024) & (Units)

Table 51. Key Market Drivers & Growth Opportunities of Instrument Air Compressor Packages

Table 52. Key Market Challenges & Risks of Instrument Air Compressor Packages

Table 53. Key Industry Trends of Instrument Air Compressor Packages

Table 54. Instrument Air Compressor Packages Raw Material

Table 55. Key Suppliers of Raw Materials

Table 56. Instrument Air Compressor Packages Distributors List

Table 57. Instrument Air Compressor Packages Customer List

Table 58. Global Instrument Air Compressor Packages Sales Forecast by Region (2025-2030) & (Units)

Table 59. Global Instrument Air Compressor Packages Revenue Forecast by Region (2025-2030) & (\$ millions)

Table 60. Americas Instrument Air Compressor Packages Sales Forecast by Country (2025-2030) & (Units)

Table 61. Americas Instrument Air Compressor Packages Annual Revenue Forecast by Country (2025-2030) & (\$ millions)

Table 62. APAC Instrument Air Compressor Packages Sales Forecast by Region (2025-2030) & (Units)



Table 63. APAC Instrument Air Compressor Packages Annual Revenue Forecast by Region (2025-2030) & (\$ millions)

Table 64. Europe Instrument Air Compressor Packages Sales Forecast by Country (2025-2030) & (Units)

Table 65. Europe Instrument Air Compressor Packages Revenue Forecast by Country (2025-2030) & (\$ millions)

Table 66. Middle East & Africa Instrument Air Compressor Packages Sales Forecast by Country (2025-2030) & (Units)

Table 67. Middle East & Africa Instrument Air Compressor Packages Revenue Forecast by Country (2025-2030) & (\$ millions)

Table 68. Global Instrument Air Compressor Packages Sales Forecast by Type (2025-2030) & (Units)

Table 69. Global Instrument Air Compressor Packages Revenue Forecast by Type (2025-2030) & (\$ millions)

Table 70. Global Instrument Air Compressor Packages Sales Forecast by Application (2025-2030) & (Units)

Table 71. Global Instrument Air Compressor Packages Revenue Forecast by Application (2025-2030) & (\$ millions)

Table 72. GENERON Basic Information, Instrument Air Compressor Packages Manufacturing Base, Sales Area and Its Competitors

Table 73. GENERON Instrument Air Compressor Packages Product Portfolios and Specifications

Table 74. GENERON Instrument Air Compressor Packages Sales (Units), Revenue (\$ Million), Price (US\$/Unit) and Gross Margin (2019-2024)

Table 75. GENERON Main Business

Table 76. GENERON Latest Developments

Table 77. Northwest Equipment Basic Information, Instrument Air Compressor

Packages Manufacturing Base, Sales Area and Its Competitors

Table 78. Northwest Equipment Instrument Air Compressor Packages Product Portfolios and Specifications

Table 79. Northwest Equipment Instrument Air Compressor Packages Sales (Units),

Revenue (\$ Million), Price (US\$/Unit) and Gross Margin (2019-2024)

Table 80. Northwest Equipment Main Business

Table 81. Northwest Equipment Latest Developments

Table 82. Applied Compression Basic Information, Instrument Air Compressor

Packages Manufacturing Base, Sales Area and Its Competitors

Table 83. Applied Compression Instrument Air Compressor Packages Product Portfolios and Specifications

Table 84. Applied Compression Instrument Air Compressor Packages Sales (Units),



Revenue (\$ Million), Price (US\$/Unit) and Gross Margin (2019-2024)

Table 85. Applied Compression Main Business

Table 86. Applied Compression Latest Developments

Table 87. Atlas Copco Basic Information, Instrument Air Compressor Packages

Manufacturing Base, Sales Area and Its Competitors

Table 88. Atlas Copco Instrument Air Compressor Packages Product Portfolios and Specifications

Table 89. Atlas Copco Instrument Air Compressor Packages Sales (Units), Revenue (\$ Million), Price (US\$/Unit) and Gross Margin (2019-2024)

Table 90. Atlas Copco Main Business

Table 91. Atlas Copco Latest Developments

Table 92. Ingersoll Rand Basic Information, Instrument Air Compressor Packages Manufacturing Base, Sales Area and Its Competitors

Table 93. Ingersoll Rand Instrument Air Compressor Packages Product Portfolios and Specifications

Table 94. Ingersoll Rand Instrument Air Compressor Packages Sales (Units), Revenue (\$ Million), Price (US\$/Unit) and Gross Margin (2019-2024)

Table 95. Ingersoll Rand Main Business

Table 96. Ingersoll Rand Latest Developments

Table 97. NOVAIR Basic Information, Instrument Air Compressor Packages

Manufacturing Base, Sales Area and Its Competitors

Table 98. NOVAIR Instrument Air Compressor Packages Product Portfolios and Specifications

Table 99. NOVAIR Instrument Air Compressor Packages Sales (Units), Revenue (\$ Million), Price (US\$/Unit) and Gross Margin (2019-2024)

Table 100. NOVAIR Main Business

Table 101. NOVAIR Latest Developments

Table 102. DNOW Process Solutions Basic Information, Instrument Air Compressor

Packages Manufacturing Base, Sales Area and Its Competitors

Table 103. DNOW Process Solutions Instrument Air Compressor Packages Product Portfolios and Specifications

Table 104. DNOW Process Solutions Instrument Air Compressor Packages Sales (Units), Revenue (\$ Million), Price (US\$/Unit) and Gross Margin (2019-2024)

Table 105. DNOW Process Solutions Main Business

Table 106. DNOW Process Solutions Latest Developments

Table 107. Geveke Basic Information, Instrument Air Compressor Packages

Manufacturing Base, Sales Area and Its Competitors

Table 108. Geveke Instrument Air Compressor Packages Product Portfolios and Specifications



Table 109. Geveke Instrument Air Compressor Packages Sales (Units), Revenue (\$ Million), Price (US\$/Unit) and Gross Margin (2019-2024)

Table 110. Geveke Main Business

Table 111. Geveke Latest Developments

Table 112. KAESER Basic Information, Instrument Air Compressor Packages

Manufacturing Base, Sales Area and Its Competitors

Table 113. KAESER Instrument Air Compressor Packages Product Portfolios and Specifications

Table 114. KAESER Instrument Air Compressor Packages Sales (Units), Revenue (\$ Million), Price (US\$/Unit) and Gross Margin (2019-2024)

Table 115. KAESER Main Business

Table 116. KAESER Latest Developments

Table 117. Chamco Basic Information, Instrument Air Compressor Packages

Manufacturing Base, Sales Area and Its Competitors

Table 118. Chamco Instrument Air Compressor Packages Product Portfolios and Specifications

Table 119. Chamco Instrument Air Compressor Packages Sales (Units), Revenue (\$ Million), Price (US\$/Unit) and Gross Margin (2019-2024)

Table 120. Chamco Main Business

Table 121. Chamco Latest Developments

Table 122. UEC Basic Information, Instrument Air Compressor Packages Manufacturing Base, Sales Area and Its Competitors

Table 123. UEC Instrument Air Compressor Packages Product Portfolios and Specifications

Table 124. UEC Instrument Air Compressor Packages Sales (Units), Revenue (\$ Million), Price (US\$/Unit) and Gross Margin (2019-2024)

Table 125. UEC Main Business

Table 126. UEC Latest Developments

Table 127. Redhead Services Basic Information, Instrument Air Compressor Packages Manufacturing Base, Sales Area and Its Competitors

Table 128. Redhead Services Instrument Air Compressor Packages Product Portfolios and Specifications

Table 129. Redhead Services Instrument Air Compressor Packages Sales (Units),

Revenue (\$ Million), Price (US\$/Unit) and Gross Margin (2019-2024)

Table 130. Redhead Services Main Business

Table 131. Redhead Services Latest Developments

Table 132. Advanced Gas Technologies Basic Information, Instrument Air Compressor

Packages Manufacturing Base, Sales Area and Its Competitors

Table 133. Advanced Gas Technologies Instrument Air Compressor Packages Product



Portfolios and Specifications

Table 134. Advanced Gas Technologies Instrument Air Compressor Packages Sales

(Units), Revenue (\$ Million), Price (US\$/Unit) and Gross Margin (2019-2024)

Table 135. Advanced Gas Technologies Main Business

Table 136. Advanced Gas Technologies Latest Developments

Table 137. BARON Basic Information, Instrument Air Compressor Packages

Manufacturing Base, Sales Area and Its Competitors

Table 138. BARON Instrument Air Compressor Packages Product Portfolios and Specifications

Table 139. BARON Instrument Air Compressor Packages Sales (Units), Revenue (\$

Million), Price (US\$/Unit) and Gross Margin (2019-2024)

Table 140. BARON Main Business

Table 141. BARON Latest Developments

Table 142. GENSTAR TECHNOLOGIES Basic Information, Instrument Air Compressor

Packages Manufacturing Base, Sales Area and Its Competitors

Table 143. GENSTAR TECHNOLOGIES Instrument Air Compressor Packages Product

Portfolios and Specifications

Table 144. GENSTAR TECHNOLOGIES Instrument Air Compressor Packages Sales

(Units), Revenue (\$ Million), Price (US\$/Unit) and Gross Margin (2019-2024)

Table 145. GENSTAR TECHNOLOGIES Main Business

Table 146. GENSTAR TECHNOLOGIES Latest Developments

Table 147. Blutek Basic Information, Instrument Air Compressor Packages

Manufacturing Base, Sales Area and Its Competitors

Table 148. Blutek Instrument Air Compressor Packages Product Portfolios and

Specifications

Table 149. Blutek Instrument Air Compressor Packages Sales (Units), Revenue (\$

Million), Price (US\$/Unit) and Gross Margin (2019-2024)

Table 150. Blutek Main Business

Table 151. Blutek Latest Developments

Table 152. Hitachi Basic Information, Instrument Air Compressor Packages

Manufacturing Base, Sales Area and Its Competitors

Table 153. Hitachi Instrument Air Compressor Packages Product Portfolios and

Specifications

Table 154. Hitachi Instrument Air Compressor Packages Sales (Units), Revenue (\$

Million), Price (US\$/Unit) and Gross Margin (2019-2024)

Table 155. Hitachi Main Business

Table 156. Hitachi Latest Developments



List Of Figures

LIST OF FIGURES

- Figure 1. Picture of Instrument Air Compressor Packages
- Figure 2. Instrument Air Compressor Packages Report Years Considered
- Figure 3. Research Objectives
- Figure 4. Research Methodology
- Figure 5. Research Process and Data Source
- Figure 6. Global Instrument Air Compressor Packages Sales Growth Rate 2019-2030 (Units)
- Figure 7. Global Instrument Air Compressor Packages Revenue Growth Rate 2019-2030 (\$ millions)
- Figure 8. Instrument Air Compressor Packages Sales by Geographic Region (2019, 2023 & 2030) & (\$ millions)
- Figure 9. Instrument Air Compressor Packages Sales Market Share by Country/Region (2023)
- Figure 10. Instrument Air Compressor Packages Sales Market Share by Country/Region (2019, 2023 & 2030)
- Figure 11. Product Picture of Heatless Adsorption Air Dryers
- Figure 12. Product Picture of Membrane Air Dryers
- Figure 13. Global Instrument Air Compressor Packages Sales Market Share by Type in 2023
- Figure 14. Global Instrument Air Compressor Packages Revenue Market Share by Type (2019-2024)
- Figure 15. Instrument Air Compressor Packages Consumed in Oil and Gas
- Figure 16. Global Instrument Air Compressor Packages Market: Oil and Gas (2019-2024) & (Units)
- Figure 17. Instrument Air Compressor Packages Consumed in Chemicals
- Figure 18. Global Instrument Air Compressor Packages Market: Chemicals (2019-2024) & (Units)
- Figure 19. Instrument Air Compressor Packages Consumed in Electricity
- Figure 20. Global Instrument Air Compressor Packages Market: Electricity (2019-2024) & (Units)
- Figure 21. Instrument Air Compressor Packages Consumed in Other
- Figure 22. Global Instrument Air Compressor Packages Market: Other (2019-2024) & (Units)
- Figure 23. Global Instrument Air Compressor Packages Sale Market Share by Application (2023)



- Figure 24. Global Instrument Air Compressor Packages Revenue Market Share by Application in 2023
- Figure 25. Instrument Air Compressor Packages Sales by Company in 2023 (Units)
- Figure 26. Global Instrument Air Compressor Packages Sales Market Share by Company in 2023
- Figure 27. Instrument Air Compressor Packages Revenue by Company in 2023 (\$ millions)
- Figure 28. Global Instrument Air Compressor Packages Revenue Market Share by Company in 2023
- Figure 29. Global Instrument Air Compressor Packages Sales Market Share by Geographic Region (2019-2024)
- Figure 30. Global Instrument Air Compressor Packages Revenue Market Share by Geographic Region in 2023
- Figure 31. Americas Instrument Air Compressor Packages Sales 2019-2024 (Units)
- Figure 32. Americas Instrument Air Compressor Packages Revenue 2019-2024 (\$ millions)
- Figure 33. APAC Instrument Air Compressor Packages Sales 2019-2024 (Units)
- Figure 34. APAC Instrument Air Compressor Packages Revenue 2019-2024 (\$ millions)
- Figure 35. Europe Instrument Air Compressor Packages Sales 2019-2024 (Units)
- Figure 36. Europe Instrument Air Compressor Packages Revenue 2019-2024 (\$ millions)
- Figure 37. Middle East & Africa Instrument Air Compressor Packages Sales 2019-2024 (Units)
- Figure 38. Middle East & Africa Instrument Air Compressor Packages Revenue 2019-2024 (\$ millions)
- Figure 39. Americas Instrument Air Compressor Packages Sales Market Share by Country in 2023
- Figure 40. Americas Instrument Air Compressor Packages Revenue Market Share by Country (2019-2024)
- Figure 41. Americas Instrument Air Compressor Packages Sales Market Share by Type (2019-2024)
- Figure 42. Americas Instrument Air Compressor Packages Sales Market Share by Application (2019-2024)
- Figure 43. United States Instrument Air Compressor Packages Revenue Growth 2019-2024 (\$ millions)
- Figure 44. Canada Instrument Air Compressor Packages Revenue Growth 2019-2024 (\$ millions)
- Figure 45. Mexico Instrument Air Compressor Packages Revenue Growth 2019-2024 (\$ millions)



- Figure 46. Brazil Instrument Air Compressor Packages Revenue Growth 2019-2024 (\$ millions)
- Figure 47. APAC Instrument Air Compressor Packages Sales Market Share by Region in 2023
- Figure 48. APAC Instrument Air Compressor Packages Revenue Market Share by Region (2019-2024)
- Figure 49. APAC Instrument Air Compressor Packages Sales Market Share by Type (2019-2024)
- Figure 50. APAC Instrument Air Compressor Packages Sales Market Share by Application (2019-2024)
- Figure 51. China Instrument Air Compressor Packages Revenue Growth 2019-2024 (\$ millions)
- Figure 52. Japan Instrument Air Compressor Packages Revenue Growth 2019-2024 (\$ millions)
- Figure 53. South Korea Instrument Air Compressor Packages Revenue Growth 2019-2024 (\$ millions)
- Figure 54. Southeast Asia Instrument Air Compressor Packages Revenue Growth 2019-2024 (\$ millions)
- Figure 55. India Instrument Air Compressor Packages Revenue Growth 2019-2024 (\$ millions)
- Figure 56. Australia Instrument Air Compressor Packages Revenue Growth 2019-2024 (\$ millions)
- Figure 57. China Taiwan Instrument Air Compressor Packages Revenue Growth 2019-2024 (\$ millions)
- Figure 58. Europe Instrument Air Compressor Packages Sales Market Share by Country in 2023
- Figure 59. Europe Instrument Air Compressor Packages Revenue Market Share by Country (2019-2024)
- Figure 60. Europe Instrument Air Compressor Packages Sales Market Share by Type (2019-2024)
- Figure 61. Europe Instrument Air Compressor Packages Sales Market Share by Application (2019-2024)
- Figure 62. Germany Instrument Air Compressor Packages Revenue Growth 2019-2024 (\$ millions)
- Figure 63. France Instrument Air Compressor Packages Revenue Growth 2019-2024 (\$ millions)
- Figure 64. UK Instrument Air Compressor Packages Revenue Growth 2019-2024 (\$ millions)
- Figure 65. Italy Instrument Air Compressor Packages Revenue Growth 2019-2024 (\$



millions)

Figure 66. Russia Instrument Air Compressor Packages Revenue Growth 2019-2024 (\$ millions)

Figure 67. Middle East & Africa Instrument Air Compressor Packages Sales Market Share by Country (2019-2024)

Figure 68. Middle East & Africa Instrument Air Compressor Packages Sales Market Share by Type (2019-2024)

Figure 69. Middle East & Africa Instrument Air Compressor Packages Sales Market Share by Application (2019-2024)

Figure 70. Egypt Instrument Air Compressor Packages Revenue Growth 2019-2024 (\$ millions)

Figure 71. South Africa Instrument Air Compressor Packages Revenue Growth 2019-2024 (\$ millions)

Figure 72. Israel Instrument Air Compressor Packages Revenue Growth 2019-2024 (\$ millions)

Figure 73. Turkey Instrument Air Compressor Packages Revenue Growth 2019-2024 (\$ millions)

Figure 74. GCC Countries Instrument Air Compressor Packages Revenue Growth 2019-2024 (\$ millions)

Figure 75. Manufacturing Cost Structure Analysis of Instrument Air Compressor Packages in 2023

Figure 76. Manufacturing Process Analysis of Instrument Air Compressor Packages

Figure 77. Industry Chain Structure of Instrument Air Compressor Packages

Figure 78. Channels of Distribution

Figure 79. Global Instrument Air Compressor Packages Sales Market Forecast by Region (2025-2030)

Figure 80. Global Instrument Air Compressor Packages Revenue Market Share Forecast by Region (2025-2030)

Figure 81. Global Instrument Air Compressor Packages Sales Market Share Forecast by Type (2025-2030)

Figure 82. Global Instrument Air Compressor Packages Revenue Market Share Forecast by Type (2025-2030)

Figure 83. Global Instrument Air Compressor Packages Sales Market Share Forecast by Application (2025-2030)

Figure 84. Global Instrument Air Compressor Packages Revenue Market Share Forecast by Application (2025-2030)



I would like to order

Product name: Global Instrument Air Compressor Packages Market Growth 2024-2030

Product link: https://marketpublishers.com/r/G58DA2C1EF60EN.html

Price: US\$ 3,660.00 (Single User License / Electronic Delivery)

If you want to order Corporate License or Hard Copy, please, contact our Customer

Service:

info@marketpublishers.com

Payment

First name:

To pay by Credit Card (Visa, MasterCard, American Express, PayPal), please, click button on product page https://marketpublishers.com/r/G58DA2C1EF60EN.html

To pay by Wire Transfer, please, fill in your contact details in the form below:

Last name:	
Email:	
Company:	
Address:	
City:	
Zip code:	
Country:	
Tel:	
Fax:	
Your message:	
	**All fields are required
	Custumer signature

Please, note that by ordering from marketpublishers.com you are agreeing to our Terms & Conditions at https://marketpublishers.com/docs/terms.html

To place an order via fax simply print this form, fill in the information below and fax the completed form to +44 20 7900 3970