

Global Inhalation Drug Delivery Devices Market Growth 2024-2030

https://marketpublishers.com/r/G87D0D09730EEN.html

Date: July 2024

Pages: 107

Price: US\$ 3,660.00 (Single User License)

ID: G87D0D09730EEN

Abstracts

The report requires updating with new data and is sent in 48 hours after order is placed.

Inhalation drug delivery devices are medical devices used to administer medications directly into the respiratory system for the treatment of respiratory diseases such as asthma, chronic obstructive pulmonary disease (COPD), and cystic fibrosis, as well as for systemic drug delivery. These devices enable patients to inhale medications in the form of aerosols, powders, or nebulized solutions, allowing for targeted delivery to the lungs while minimizing systemic side effects. Inhalation drug delivery devices include metered-dose inhalers (MDIs), dry powder inhalers (DPIs), nebulizers, and soft mist inhalers (SMIs), each offering different mechanisms for medication delivery and suitable for various patient populations. These devices are designed to ensure accurate dosing, optimal particle size for lung deposition, ease of use, and patient compliance, ultimately improving therapeutic outcomes and quality of life for patients with respiratory conditions.

The global Inhalation Drug Delivery Devices market size is projected to grow from US\$ million in 2024 to US\$ million in 2030; it is expected to grow at a CAGR of %from 2024 to 2030.

LP Information, Inc. (LPI) 'newest research report, the "Inhalation Drug Delivery Devices Industry Forecast" looks at past sales and reviews total world Inhalation Drug Delivery Devices sales in 2023, providing a comprehensive analysis by region and market sector of projected Inhalation Drug Delivery Devices sales for 2024 through 2030. With Inhalation Drug Delivery Devices sales broken down by region, market sector and sub-sector, this report provides a detailed analysis in US\$ millions of the world Inhalation Drug Delivery Devices industry.



This Insight Report provides a comprehensive analysis of the global Inhalation Drug Delivery Devices landscape and highlights key trends related to product segmentation, company formation, revenue, and market share, latest development, and M&A activity. This report also analyzes the strategies of leading global companies with a focus on Inhalation Drug Delivery Devices portfolios and capabilities, market entry strategies, market positions, and geographic footprints, to better understand these firms' unique position in an accelerating global Inhalation Drug Delivery Devices market.

This Insight Report evaluates the key market trends, drivers, and affecting factors shaping the global outlook for Inhalation Drug Delivery Devices and breaks down the forecast by Type, by Application, geography, and market size to highlight emerging pockets of opportunity. With a transparent methodology based on hundreds of bottom-up qualitative and quantitative market inputs, this study forecast offers a highly nuanced view of the current state and future trajectory in the global Inhalation Drug Delivery Devices.

United States market for Inhalation Drug Delivery Devices is estimated to increase from US\$ million in 2023 to US\$ million by 2030, at a CAGR of % from 2024 through 2030.

China market for Inhalation Drug Delivery Devices is estimated to increase from US\$ million in 2023 to US\$ million by 2030, at a CAGR of % from 2024 through 2030.

Europe market for Inhalation Drug Delivery Devices is estimated to increase from US\$ million in 2023 to US\$ million by 2030, at a CAGR of % from 2024 through 2030.

Global key Inhalation Drug Delivery Devices players cover GlaxoSmithKline (GSK), AstraZeneca, Boehringer Ingelheim, Viatris, Merck, etc. In terms of revenue, the global two largest companies occupied for a share nearly

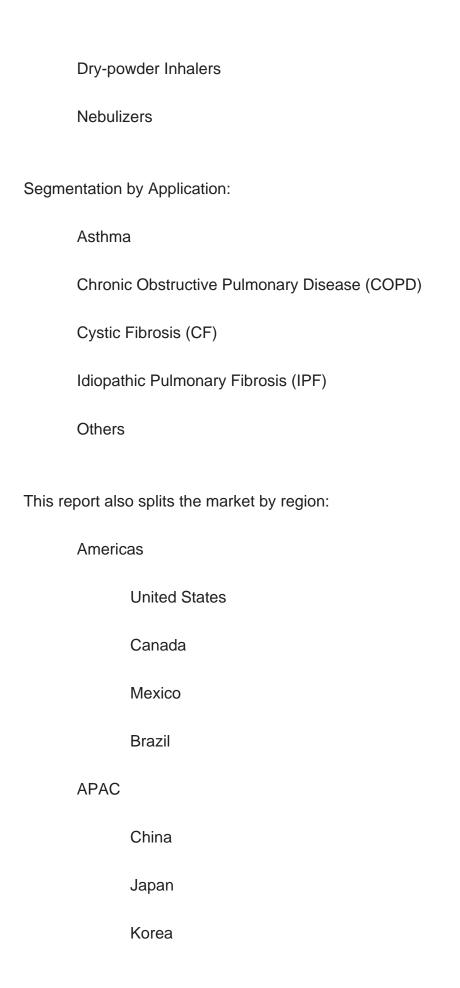
% in 2023.

This report presents a comprehensive overview, market shares, and growth opportunities of Inhalation Drug Delivery Devices market by product type, application, key manufacturers and key regions and countries.


Segmentation by Type:

Metered- dose Inhalers







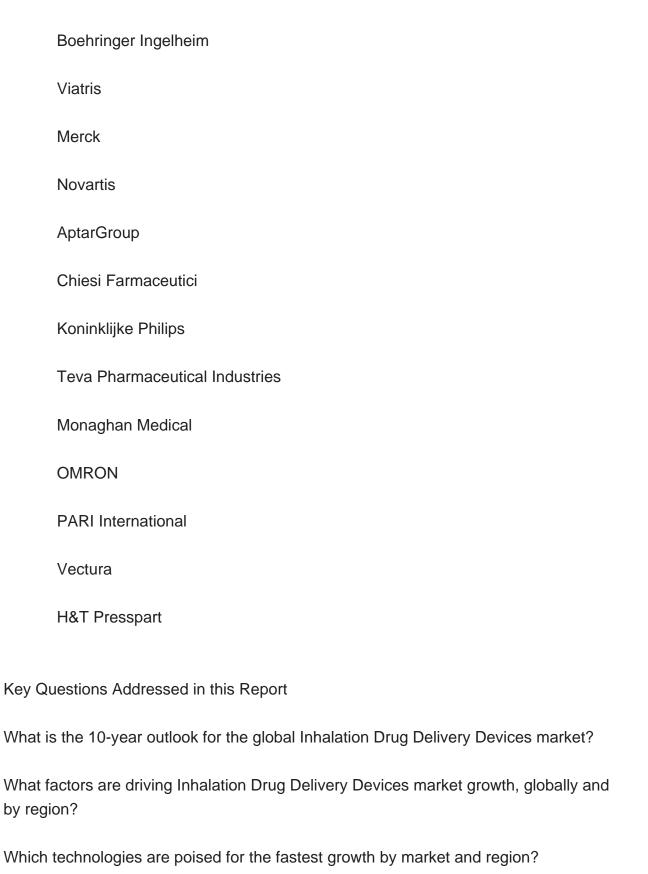


The below companies that are profiled have been selected based on inputs gathered from primary experts and analysing the company's coverage, product portfolio, its market penetration.

GlaxoSmithKline (GSK)

AstraZeneca





How do Inhalation Drug Delivery Devices market opportunities vary by end market size?

How does Inhalation Drug Delivery Devices break out by Type, by Application?

Global Inhalation Drug Delivery Devices Market Growth 2024-2030



Contents

1 SCOPE OF THE REPORT

- 1.1 Market Introduction
- 1.2 Years Considered
- 1.3 Research Objectives
- 1.4 Market Research Methodology
- 1.5 Research Process and Data Source
- 1.6 Economic Indicators
- 1.7 Currency Considered
- 1.8 Market Estimation Caveats

2 EXECUTIVE SUMMARY

- 2.1 World Market Overview
 - 2.1.1 Global Inhalation Drug Delivery Devices Annual Sales 2019-2030
- 2.1.2 World Current & Future Analysis for Inhalation Drug Delivery Devices by Geographic Region, 2019, 2023 & 2030
- 2.1.3 World Current & Future Analysis for Inhalation Drug Delivery Devices by Country/Region, 2019, 2023 & 2030
- 2.2 Inhalation Drug Delivery Devices Segment by Type
 - 2.2.1 Metered- dose Inhalers
 - 2.2.2 Dry-powder Inhalers
 - 2.2.3 Nebulizers
- 2.3 Inhalation Drug Delivery Devices Sales by Type
- 2.3.1 Global Inhalation Drug Delivery Devices Sales Market Share by Type (2019-2024)
- 2.3.2 Global Inhalation Drug Delivery Devices Revenue and Market Share by Type (2019-2024)
- 2.3.3 Global Inhalation Drug Delivery Devices Sale Price by Type (2019-2024)
- 2.4 Inhalation Drug Delivery Devices Segment by Application
 - 2.4.1 Asthma
 - 2.4.2 Chronic Obstructive Pulmonary Disease (COPD)
 - 2.4.3 Cystic Fibrosis (CF)
 - 2.4.4 Idiopathic Pulmonary Fibrosis (IPF)
 - 2.4.5 Others
- 2.5 Inhalation Drug Delivery Devices Sales by Application
- 2.5.1 Global Inhalation Drug Delivery Devices Sale Market Share by Application



(2019-2024)

- 2.5.2 Global Inhalation Drug Delivery Devices Revenue and Market Share by Application (2019-2024)
 - 2.5.3 Global Inhalation Drug Delivery Devices Sale Price by Application (2019-2024)

3 GLOBAL BY COMPANY

- 3.1 Global Inhalation Drug Delivery Devices Breakdown Data by Company
 - 3.1.1 Global Inhalation Drug Delivery Devices Annual Sales by Company (2019-2024)
- 3.1.2 Global Inhalation Drug Delivery Devices Sales Market Share by Company (2019-2024)
- 3.2 Global Inhalation Drug Delivery Devices Annual Revenue by Company (2019-2024)
- 3.2.1 Global Inhalation Drug Delivery Devices Revenue by Company (2019-2024)
- 3.2.2 Global Inhalation Drug Delivery Devices Revenue Market Share by Company (2019-2024)
- 3.3 Global Inhalation Drug Delivery Devices Sale Price by Company
- 3.4 Key Manufacturers Inhalation Drug Delivery Devices Producing Area Distribution, Sales Area, Product Type
- 3.4.1 Key Manufacturers Inhalation Drug Delivery Devices Product Location Distribution
- 3.4.2 Players Inhalation Drug Delivery Devices Products Offered
- 3.5 Market Concentration Rate Analysis
 - 3.5.1 Competition Landscape Analysis
- 3.5.2 Concentration Ratio (CR3, CR5 and CR10) & (2019-2024)
- 3.6 New Products and Potential Entrants
- 3.7 Market M&A Activity & Strategy

4 WORLD HISTORIC REVIEW FOR INHALATION DRUG DELIVERY DEVICES BY GEOGRAPHIC REGION

- 4.1 World Historic Inhalation Drug Delivery Devices Market Size by Geographic Region (2019-2024)
- 4.1.1 Global Inhalation Drug Delivery Devices Annual Sales by Geographic Region (2019-2024)
- 4.1.2 Global Inhalation Drug Delivery Devices Annual Revenue by Geographic Region (2019-2024)
- 4.2 World Historic Inhalation Drug Delivery Devices Market Size by Country/Region (2019-2024)
 - 4.2.1 Global Inhalation Drug Delivery Devices Annual Sales by Country/Region



(2019-2024)

- 4.2.2 Global Inhalation Drug Delivery Devices Annual Revenue by Country/Region (2019-2024)
- 4.3 Americas Inhalation Drug Delivery Devices Sales Growth
- 4.4 APAC Inhalation Drug Delivery Devices Sales Growth
- 4.5 Europe Inhalation Drug Delivery Devices Sales Growth
- 4.6 Middle East & Africa Inhalation Drug Delivery Devices Sales Growth

5 AMERICAS

- 5.1 Americas Inhalation Drug Delivery Devices Sales by Country
 - 5.1.1 Americas Inhalation Drug Delivery Devices Sales by Country (2019-2024)
 - 5.1.2 Americas Inhalation Drug Delivery Devices Revenue by Country (2019-2024)
- 5.2 Americas Inhalation Drug Delivery Devices Sales by Type (2019-2024)
- 5.3 Americas Inhalation Drug Delivery Devices Sales by Application (2019-2024)
- 5.4 United States
- 5.5 Canada
- 5.6 Mexico
- 5.7 Brazil

6 APAC

- 6.1 APAC Inhalation Drug Delivery Devices Sales by Region
- 6.1.1 APAC Inhalation Drug Delivery Devices Sales by Region (2019-2024)
- 6.1.2 APAC Inhalation Drug Delivery Devices Revenue by Region (2019-2024)
- 6.2 APAC Inhalation Drug Delivery Devices Sales by Type (2019-2024)
- 6.3 APAC Inhalation Drug Delivery Devices Sales by Application (2019-2024)
- 6.4 China
- 6.5 Japan
- 6.6 South Korea
- 6.7 Southeast Asia
- 6.8 India
- 6.9 Australia
- 6.10 China Taiwan

7 EUROPE

- 7.1 Europe Inhalation Drug Delivery Devices by Country
 - 7.1.1 Europe Inhalation Drug Delivery Devices Sales by Country (2019-2024)



- 7.1.2 Europe Inhalation Drug Delivery Devices Revenue by Country (2019-2024)
- 7.2 Europe Inhalation Drug Delivery Devices Sales by Type (2019-2024)
- 7.3 Europe Inhalation Drug Delivery Devices Sales by Application (2019-2024)
- 7.4 Germany
- 7.5 France
- 7.6 UK
- 7.7 Italy
- 7.8 Russia

8 MIDDLE EAST & AFRICA

- 8.1 Middle East & Africa Inhalation Drug Delivery Devices by Country
- 8.1.1 Middle East & Africa Inhalation Drug Delivery Devices Sales by Country (2019-2024)
- 8.1.2 Middle East & Africa Inhalation Drug Delivery Devices Revenue by Country (2019-2024)
- 8.2 Middle East & Africa Inhalation Drug Delivery Devices Sales by Type (2019-2024)
- 8.3 Middle East & Africa Inhalation Drug Delivery Devices Sales by Application (2019-2024)
- 8.4 Egypt
- 8.5 South Africa
- 8.6 Israel
- 8.7 Turkey
- 8.8 GCC Countries

9 MARKET DRIVERS, CHALLENGES AND TRENDS

- 9.1 Market Drivers & Growth Opportunities
- 9.2 Market Challenges & Risks
- 9.3 Industry Trends

10 MANUFACTURING COST STRUCTURE ANALYSIS

- 10.1 Raw Material and Suppliers
- 10.2 Manufacturing Cost Structure Analysis of Inhalation Drug Delivery Devices
- 10.3 Manufacturing Process Analysis of Inhalation Drug Delivery Devices
- 10.4 Industry Chain Structure of Inhalation Drug Delivery Devices

11 MARKETING, DISTRIBUTORS AND CUSTOMER



- 11.1 Sales Channel
 - 11.1.1 Direct Channels
 - 11.1.2 Indirect Channels
- 11.2 Inhalation Drug Delivery Devices Distributors
- 11.3 Inhalation Drug Delivery Devices Customer

12 WORLD FORECAST REVIEW FOR INHALATION DRUG DELIVERY DEVICES BY GEOGRAPHIC REGION

- 12.1 Global Inhalation Drug Delivery Devices Market Size Forecast by Region
 - 12.1.1 Global Inhalation Drug Delivery Devices Forecast by Region (2025-2030)
- 12.1.2 Global Inhalation Drug Delivery Devices Annual Revenue Forecast by Region (2025-2030)
- 12.2 Americas Forecast by Country (2025-2030)
- 12.3 APAC Forecast by Region (2025-2030)
- 12.4 Europe Forecast by Country (2025-2030)
- 12.5 Middle East & Africa Forecast by Country (2025-2030)
- 12.6 Global Inhalation Drug Delivery Devices Forecast by Type (2025-2030)
- 12.7 Global Inhalation Drug Delivery Devices Forecast by Application (2025-2030)

13 KEY PLAYERS ANALYSIS

- 13.1 GlaxoSmithKline (GSK)
 - 13.1.1 GlaxoSmithKline (GSK) Company Information
- 13.1.2 GlaxoSmithKline (GSK) Inhalation Drug Delivery Devices Product Portfolios and Specifications
- 13.1.3 GlaxoSmithKline (GSK) Inhalation Drug Delivery Devices Sales, Revenue,
- Price and Gross Margin (2019-2024)
 - 13.1.4 GlaxoSmithKline (GSK) Main Business Overview
 - 13.1.5 GlaxoSmithKline (GSK) Latest Developments
- 13.2 AstraZeneca
 - 13.2.1 AstraZeneca Company Information
- 13.2.2 AstraZeneca Inhalation Drug Delivery Devices Product Portfolios and Specifications
- 13.2.3 AstraZeneca Inhalation Drug Delivery Devices Sales, Revenue, Price and Gross Margin (2019-2024)
 - 13.2.4 AstraZeneca Main Business Overview
 - 13.2.5 AstraZeneca Latest Developments



- 13.3 Boehringer Ingelheim
 - 13.3.1 Boehringer Ingelheim Company Information
- 13.3.2 Boehringer Ingelheim Inhalation Drug Delivery Devices Product Portfolios and Specifications
- 13.3.3 Boehringer Ingelheim Inhalation Drug Delivery Devices Sales, Revenue, Price and Gross Margin (2019-2024)
 - 13.3.4 Boehringer Ingelheim Main Business Overview
 - 13.3.5 Boehringer Ingelheim Latest Developments
- 13.4 Viatris
 - 13.4.1 Viatris Company Information
 - 13.4.2 Viatris Inhalation Drug Delivery Devices Product Portfolios and Specifications
- 13.4.3 Viatris Inhalation Drug Delivery Devices Sales, Revenue, Price and Gross Margin (2019-2024)
 - 13.4.4 Viatris Main Business Overview
 - 13.4.5 Viatris Latest Developments
- 13.5 Merck
 - 13.5.1 Merck Company Information
 - 13.5.2 Merck Inhalation Drug Delivery Devices Product Portfolios and Specifications
- 13.5.3 Merck Inhalation Drug Delivery Devices Sales, Revenue, Price and Gross Margin (2019-2024)
 - 13.5.4 Merck Main Business Overview
 - 13.5.5 Merck Latest Developments
- 13.6 Novartis
 - 13.6.1 Novartis Company Information
 - 13.6.2 Novartis Inhalation Drug Delivery Devices Product Portfolios and Specifications
- 13.6.3 Novartis Inhalation Drug Delivery Devices Sales, Revenue, Price and Gross Margin (2019-2024)
 - 13.6.4 Novartis Main Business Overview
 - 13.6.5 Novartis Latest Developments
- 13.7 AptarGroup
 - 13.7.1 AptarGroup Company Information
- 13.7.2 AptarGroup Inhalation Drug Delivery Devices Product Portfolios and Specifications
- 13.7.3 AptarGroup Inhalation Drug Delivery Devices Sales, Revenue, Price and Gross Margin (2019-2024)
 - 13.7.4 AptarGroup Main Business Overview
 - 13.7.5 AptarGroup Latest Developments
- 13.8 Chiesi Farmaceutici
- 13.8.1 Chiesi Farmaceutici Company Information



- 13.8.2 Chiesi Farmaceutici Inhalation Drug Delivery Devices Product Portfolios and Specifications
- 13.8.3 Chiesi Farmaceutici Inhalation Drug Delivery Devices Sales, Revenue, Price and Gross Margin (2019-2024)
 - 13.8.4 Chiesi Farmaceutici Main Business Overview
 - 13.8.5 Chiesi Farmaceutici Latest Developments
- 13.9 Koninklijke Philips
 - 13.9.1 Koninklijke Philips Company Information
- 13.9.2 Koninklijke Philips Inhalation Drug Delivery Devices Product Portfolios and Specifications
- 13.9.3 Koninklijke Philips Inhalation Drug Delivery Devices Sales, Revenue, Price and Gross Margin (2019-2024)
 - 13.9.4 Koninklijke Philips Main Business Overview
 - 13.9.5 Koninklijke Philips Latest Developments
- 13.10 Teva Pharmaceutical Industries
- 13.10.1 Teva Pharmaceutical Industries Company Information
- 13.10.2 Teva Pharmaceutical Industries Inhalation Drug Delivery Devices Product Portfolios and Specifications
- 13.10.3 Teva Pharmaceutical Industries Inhalation Drug Delivery Devices Sales, Revenue, Price and Gross Margin (2019-2024)
 - 13.10.4 Teva Pharmaceutical Industries Main Business Overview
- 13.10.5 Teva Pharmaceutical Industries Latest Developments
- 13.11 Monaghan Medical
 - 13.11.1 Monaghan Medical Company Information
- 13.11.2 Monaghan Medical Inhalation Drug Delivery Devices Product Portfolios and Specifications
- 13.11.3 Monaghan Medical Inhalation Drug Delivery Devices Sales, Revenue, Price and Gross Margin (2019-2024)
 - 13.11.4 Monaghan Medical Main Business Overview
 - 13.11.5 Monaghan Medical Latest Developments
- 13.12 OMRON
 - 13.12.1 OMRON Company Information
- 13.12.2 OMRON Inhalation Drug Delivery Devices Product Portfolios and Specifications
- 13.12.3 OMRON Inhalation Drug Delivery Devices Sales, Revenue, Price and Gross Margin (2019-2024)
 - 13.12.4 OMRON Main Business Overview
 - 13.12.5 OMRON Latest Developments
- 13.13 PARI International



- 13.13.1 PARI International Company Information
- 13.13.2 PARI International Inhalation Drug Delivery Devices Product Portfolios and Specifications
- 13.13.3 PARI International Inhalation Drug Delivery Devices Sales, Revenue, Price and Gross Margin (2019-2024)
 - 13.13.4 PARI International Main Business Overview
 - 13.13.5 PARI International Latest Developments
- 13.14 Vectura
 - 13.14.1 Vectura Company Information
 - 13.14.2 Vectura Inhalation Drug Delivery Devices Product Portfolios and Specifications
- 13.14.3 Vectura Inhalation Drug Delivery Devices Sales, Revenue, Price and Gross Margin (2019-2024)
 - 13.14.4 Vectura Main Business Overview
 - 13.14.5 Vectura Latest Developments
- 13.15 H&T Presspart
 - 13.15.1 H&T Presspart Company Information
- 13.15.2 H&T Presspart Inhalation Drug Delivery Devices Product Portfolios and Specifications
- 13.15.3 H&T Presspart Inhalation Drug Delivery Devices Sales, Revenue, Price and Gross Margin (2019-2024)
 - 13.15.4 H&T Presspart Main Business Overview
 - 13.15.5 H&T Presspart Latest Developments

14 RESEARCH FINDINGS AND CONCLUSION



List Of Tables

LIST OF TABLES

- Table 1. Inhalation Drug Delivery Devices Annual Sales CAGR by Geographic Region (2019, 2023 & 2030) & (\$ millions)
- Table 2. Inhalation Drug Delivery Devices Annual Sales CAGR by Country/Region (2019, 2023 & 2030) & (\$ millions)
- Table 3. Major Players of Metered-dose Inhalers
- Table 4. Major Players of Dry-powder Inhalers
- Table 5. Major Players of Nebulizers
- Table 6. Global Inhalation Drug Delivery Devices Sales by Type (2019-2024) & (K Units)
- Table 7. Global Inhalation Drug Delivery Devices Sales Market Share by Type (2019-2024)
- Table 8. Global Inhalation Drug Delivery Devices Revenue by Type (2019-2024) & (\$ million)
- Table 9. Global Inhalation Drug Delivery Devices Revenue Market Share by Type (2019-2024)
- Table 10. Global Inhalation Drug Delivery Devices Sale Price by Type (2019-2024) & (US\$/Unit)
- Table 11. Global Inhalation Drug Delivery Devices Sale by Application (2019-2024) & (K Units)
- Table 12. Global Inhalation Drug Delivery Devices Sale Market Share by Application (2019-2024)
- Table 13. Global Inhalation Drug Delivery Devices Revenue by Application (2019-2024) & (\$ million)
- Table 14. Global Inhalation Drug Delivery Devices Revenue Market Share by Application (2019-2024)
- Table 15. Global Inhalation Drug Delivery Devices Sale Price by Application (2019-2024) & (US\$/Unit)
- Table 16. Global Inhalation Drug Delivery Devices Sales by Company (2019-2024) & (K Units)
- Table 17. Global Inhalation Drug Delivery Devices Sales Market Share by Company (2019-2024)
- Table 18. Global Inhalation Drug Delivery Devices Revenue by Company (2019-2024) & (\$ millions)
- Table 19. Global Inhalation Drug Delivery Devices Revenue Market Share by Company (2019-2024)



Table 20. Global Inhalation Drug Delivery Devices Sale Price by Company (2019-2024) & (US\$/Unit)

Table 21. Key Manufacturers Inhalation Drug Delivery Devices Producing Area Distribution and Sales Area

Table 22. Players Inhalation Drug Delivery Devices Products Offered

Table 23. Inhalation Drug Delivery Devices Concentration Ratio (CR3, CR5 and CR10) & (2019-2024)

Table 24. New Products and Potential Entrants

Table 25. Market M&A Activity & Strategy

Table 26. Global Inhalation Drug Delivery Devices Sales by Geographic Region (2019-2024) & (K Units)

Table 27. Global Inhalation Drug Delivery Devices Sales Market Share Geographic Region (2019-2024)

Table 28. Global Inhalation Drug Delivery Devices Revenue by Geographic Region (2019-2024) & (\$ millions)

Table 29. Global Inhalation Drug Delivery Devices Revenue Market Share by Geographic Region (2019-2024)

Table 30. Global Inhalation Drug Delivery Devices Sales by Country/Region (2019-2024) & (K Units)

Table 31. Global Inhalation Drug Delivery Devices Sales Market Share by Country/Region (2019-2024)

Table 32. Global Inhalation Drug Delivery Devices Revenue by Country/Region (2019-2024) & (\$ millions)

Table 33. Global Inhalation Drug Delivery Devices Revenue Market Share by Country/Region (2019-2024)

Table 34. Americas Inhalation Drug Delivery Devices Sales by Country (2019-2024) & (K Units)

Table 35. Americas Inhalation Drug Delivery Devices Sales Market Share by Country (2019-2024)

Table 36. Americas Inhalation Drug Delivery Devices Revenue by Country (2019-2024) & (\$ millions)

Table 37. Americas Inhalation Drug Delivery Devices Sales by Type (2019-2024) & (K Units)

Table 38. Americas Inhalation Drug Delivery Devices Sales by Application (2019-2024) & (K Units)

Table 39. APAC Inhalation Drug Delivery Devices Sales by Region (2019-2024) & (K Units)

Table 40. APAC Inhalation Drug Delivery Devices Sales Market Share by Region (2019-2024)



- Table 41. APAC Inhalation Drug Delivery Devices Revenue by Region (2019-2024) & (\$ millions)
- Table 42. APAC Inhalation Drug Delivery Devices Sales by Type (2019-2024) & (K Units)
- Table 43. APAC Inhalation Drug Delivery Devices Sales by Application (2019-2024) & (K Units)
- Table 44. Europe Inhalation Drug Delivery Devices Sales by Country (2019-2024) & (K Units)
- Table 45. Europe Inhalation Drug Delivery Devices Revenue by Country (2019-2024) & (\$ millions)
- Table 46. Europe Inhalation Drug Delivery Devices Sales by Type (2019-2024) & (K Units)
- Table 47. Europe Inhalation Drug Delivery Devices Sales by Application (2019-2024) & (K Units)
- Table 48. Middle East & Africa Inhalation Drug Delivery Devices Sales by Country (2019-2024) & (K Units)
- Table 49. Middle East & Africa Inhalation Drug Delivery Devices Revenue Market Share by Country (2019-2024)
- Table 50. Middle East & Africa Inhalation Drug Delivery Devices Sales by Type (2019-2024) & (K Units)
- Table 51. Middle East & Africa Inhalation Drug Delivery Devices Sales by Application (2019-2024) & (K Units)
- Table 52. Key Market Drivers & Growth Opportunities of Inhalation Drug Delivery Devices
- Table 53. Key Market Challenges & Risks of Inhalation Drug Delivery Devices
- Table 54. Key Industry Trends of Inhalation Drug Delivery Devices
- Table 55. Inhalation Drug Delivery Devices Raw Material
- Table 56. Key Suppliers of Raw Materials
- Table 57. Inhalation Drug Delivery Devices Distributors List
- Table 58. Inhalation Drug Delivery Devices Customer List
- Table 59. Global Inhalation Drug Delivery Devices Sales Forecast by Region (2025-2030) & (K Units)
- Table 60. Global Inhalation Drug Delivery Devices Revenue Forecast by Region (2025-2030) & (\$ millions)
- Table 61. Americas Inhalation Drug Delivery Devices Sales Forecast by Country (2025-2030) & (K Units)
- Table 62. Americas Inhalation Drug Delivery Devices Annual Revenue Forecast by Country (2025-2030) & (\$ millions)
- Table 63. APAC Inhalation Drug Delivery Devices Sales Forecast by Region



(2025-2030) & (K Units)

Table 64. APAC Inhalation Drug Delivery Devices Annual Revenue Forecast by Region (2025-2030) & (\$ millions)

Table 65. Europe Inhalation Drug Delivery Devices Sales Forecast by Country (2025-2030) & (K Units)

Table 66. Europe Inhalation Drug Delivery Devices Revenue Forecast by Country (2025-2030) & (\$ millions)

Table 67. Middle East & Africa Inhalation Drug Delivery Devices Sales Forecast by Country (2025-2030) & (K Units)

Table 68. Middle East & Africa Inhalation Drug Delivery Devices Revenue Forecast by Country (2025-2030) & (\$ millions)

Table 69. Global Inhalation Drug Delivery Devices Sales Forecast by Type (2025-2030) & (K Units)

Table 70. Global Inhalation Drug Delivery Devices Revenue Forecast by Type (2025-2030) & (\$ millions)

Table 71. Global Inhalation Drug Delivery Devices Sales Forecast by Application (2025-2030) & (K Units)

Table 72. Global Inhalation Drug Delivery Devices Revenue Forecast by Application (2025-2030) & (\$ millions)

Table 73. GlaxoSmithKline (GSK) Basic Information, Inhalation Drug Delivery Devices Manufacturing Base, Sales Area and Its Competitors

Table 74. GlaxoSmithKline (GSK) Inhalation Drug Delivery Devices Product Portfolios and Specifications

Table 75. GlaxoSmithKline (GSK) Inhalation Drug Delivery Devices Sales (K Units),

Revenue (\$ Million), Price (US\$/Unit) and Gross Margin (2019-2024)

Table 76. GlaxoSmithKline (GSK) Main Business

Table 77. GlaxoSmithKline (GSK) Latest Developments

Table 78. AstraZeneca Basic Information, Inhalation Drug Delivery Devices

Manufacturing Base, Sales Area and Its Competitors

Table 79. AstraZeneca Inhalation Drug Delivery Devices Product Portfolios and Specifications

Table 80. AstraZeneca Inhalation Drug Delivery Devices Sales (K Units), Revenue (\$ Million), Price (US\$/Unit) and Gross Margin (2019-2024)

Table 81. AstraZeneca Main Business

Table 82. AstraZeneca Latest Developments

Table 83. Boehringer Ingelheim Basic Information, Inhalation Drug Delivery Devices Manufacturing Base, Sales Area and Its Competitors

Table 84. Boehringer Ingelheim Inhalation Drug Delivery Devices Product Portfolios and Specifications



Table 85. Boehringer Ingelheim Inhalation Drug Delivery Devices Sales (K Units),

Revenue (\$ Million), Price (US\$/Unit) and Gross Margin (2019-2024)

Table 86. Boehringer Ingelheim Main Business

Table 87. Boehringer Ingelheim Latest Developments

Table 88. Viatris Basic Information, Inhalation Drug Delivery Devices Manufacturing

Base, Sales Area and Its Competitors

Table 89. Viatris Inhalation Drug Delivery Devices Product Portfolios and Specifications

Table 90. Viatris Inhalation Drug Delivery Devices Sales (K Units), Revenue (\$ Million),

Price (US\$/Unit) and Gross Margin (2019-2024)

Table 91. Viatris Main Business

Table 92. Viatris Latest Developments

Table 93. Merck Basic Information, Inhalation Drug Delivery Devices Manufacturing

Base, Sales Area and Its Competitors

Table 94. Merck Inhalation Drug Delivery Devices Product Portfolios and Specifications

Table 95. Merck Inhalation Drug Delivery Devices Sales (K Units), Revenue (\$ Million),

Price (US\$/Unit) and Gross Margin (2019-2024)

Table 96. Merck Main Business

Table 97. Merck Latest Developments

Table 98. Novartis Basic Information, Inhalation Drug Delivery Devices Manufacturing

Base, Sales Area and Its Competitors

Table 99. Novartis Inhalation Drug Delivery Devices Product Portfolios and

Specifications

Table 100. Novartis Inhalation Drug Delivery Devices Sales (K Units), Revenue (\$

Million), Price (US\$/Unit) and Gross Margin (2019-2024)

Table 101. Novartis Main Business

Table 102. Novartis Latest Developments

Table 103. AptarGroup Basic Information, Inhalation Drug Delivery Devices

Manufacturing Base, Sales Area and Its Competitors

Table 104. AptarGroup Inhalation Drug Delivery Devices Product Portfolios and

Specifications

Table 105. AptarGroup Inhalation Drug Delivery Devices Sales (K Units), Revenue (\$

Million), Price (US\$/Unit) and Gross Margin (2019-2024)

Table 106. AptarGroup Main Business

Table 107. AptarGroup Latest Developments

Table 108. Chiesi Farmaceutici Basic Information, Inhalation Drug Delivery Devices

Manufacturing Base, Sales Area and Its Competitors

Table 109. Chiesi Farmaceutici Inhalation Drug Delivery Devices Product Portfolios and

Specifications

Table 110. Chiesi Farmaceutici Inhalation Drug Delivery Devices Sales (K Units),



Revenue (\$ Million), Price (US\$/Unit) and Gross Margin (2019-2024)

Table 111. Chiesi Farmaceutici Main Business

Table 112. Chiesi Farmaceutici Latest Developments

Table 113. Koninklijke Philips Basic Information, Inhalation Drug Delivery Devices

Manufacturing Base, Sales Area and Its Competitors

Table 114. Koninklijke Philips Inhalation Drug Delivery Devices Product Portfolios and Specifications

Table 115. Koninklijke Philips Inhalation Drug Delivery Devices Sales (K Units),

Revenue (\$ Million), Price (US\$/Unit) and Gross Margin (2019-2024)

Table 116. Koninklijke Philips Main Business

Table 117. Koninklijke Philips Latest Developments

Table 118. Teva Pharmaceutical Industries Basic Information, Inhalation Drug Delivery Devices Manufacturing Base, Sales Area and Its Competitors

Table 119. Teva Pharmaceutical Industries Inhalation Drug Delivery Devices Product Portfolios and Specifications

Table 120. Teva Pharmaceutical Industries Inhalation Drug Delivery Devices Sales (K

Units), Revenue (\$ Million), Price (US\$/Unit) and Gross Margin (2019-2024)

Table 121. Teva Pharmaceutical Industries Main Business

Table 122. Teva Pharmaceutical Industries Latest Developments

Table 123. Monaghan Medical Basic Information, Inhalation Drug Delivery Devices Manufacturing Base, Sales Area and Its Competitors

Table 124. Monaghan Medical Inhalation Drug Delivery Devices Product Portfolios and Specifications

Table 125. Monaghan Medical Inhalation Drug Delivery Devices Sales (K Units),

Revenue (\$ Million), Price (US\$/Unit) and Gross Margin (2019-2024)

Table 126. Monaghan Medical Main Business

Table 127. Monaghan Medical Latest Developments

Table 128. OMRON Basic Information, Inhalation Drug Delivery Devices Manufacturing

Base, Sales Area and Its Competitors

Table 129. OMRON Inhalation Drug Delivery Devices Product Portfolios and Specifications

Table 130. OMRON Inhalation Drug Delivery Devices Sales (K Units), Revenue (\$

Million), Price (US\$/Unit) and Gross Margin (2019-2024)

Table 131. OMRON Main Business

Table 132. OMRON Latest Developments

Table 133. PARI International Basic Information, Inhalation Drug Delivery Devices

Manufacturing Base, Sales Area and Its Competitors

Table 134. PARI International Inhalation Drug Delivery Devices Product Portfolios and Specifications



Table 135. PARI International Inhalation Drug Delivery Devices Sales (K Units),

Revenue (\$ Million), Price (US\$/Unit) and Gross Margin (2019-2024)

Table 136. PARI International Main Business

Table 137. PARI International Latest Developments

Table 138. Vectura Basic Information, Inhalation Drug Delivery Devices Manufacturing

Base, Sales Area and Its Competitors

Table 139. Vectura Inhalation Drug Delivery Devices Product Portfolios and

Specifications

Table 140. Vectura Inhalation Drug Delivery Devices Sales (K Units), Revenue (\$

Million), Price (US\$/Unit) and Gross Margin (2019-2024)

Table 141. Vectura Main Business

Table 142. Vectura Latest Developments

Table 143. H&T Presspart Basic Information, Inhalation Drug Delivery Devices

Manufacturing Base, Sales Area and Its Competitors

Table 144. H&T Presspart Inhalation Drug Delivery Devices Product Portfolios and

Specifications

Table 145. H&T Presspart Inhalation Drug Delivery Devices Sales (K Units), Revenue

(\$ Million), Price (US\$/Unit) and Gross Margin (2019-2024)

Table 146. H&T Presspart Main Business

Table 147. H&T Presspart Latest Developments



List Of Figures

LIST OF FIGURES

- Figure 1. Picture of Inhalation Drug Delivery Devices
- Figure 2. Inhalation Drug Delivery Devices Report Years Considered
- Figure 3. Research Objectives
- Figure 4. Research Methodology
- Figure 5. Research Process and Data Source
- Figure 6. Global Inhalation Drug Delivery Devices Sales Growth Rate 2019-2030 (K Units)
- Figure 7. Global Inhalation Drug Delivery Devices Revenue Growth Rate 2019-2030 (\$ millions)
- Figure 8. Inhalation Drug Delivery Devices Sales by Geographic Region (2019, 2023 & 2030) & (\$ millions)
- Figure 9. Inhalation Drug Delivery Devices Sales Market Share by Country/Region (2023)
- Figure 10. Inhalation Drug Delivery Devices Sales Market Share by Country/Region (2019, 2023 & 2030)
- Figure 11. Product Picture of Metered- dose Inhalers
- Figure 12. Product Picture of Dry-powder Inhalers
- Figure 13. Product Picture of Nebulizers
- Figure 14. Global Inhalation Drug Delivery Devices Sales Market Share by Type in 2023
- Figure 15. Global Inhalation Drug Delivery Devices Revenue Market Share by Type (2019-2024)
- Figure 16. Inhalation Drug Delivery Devices Consumed in Asthma
- Figure 17. Global Inhalation Drug Delivery Devices Market: Asthma (2019-2024) & (K Units)
- Figure 18. Inhalation Drug Delivery Devices Consumed in Chronic Obstructive Pulmonary Disease (COPD)
- Figure 19. Global Inhalation Drug Delivery Devices Market: Chronic Obstructive Pulmonary Disease (COPD) (2019-2024) & (K Units)
- Figure 20. Inhalation Drug Delivery Devices Consumed in Cystic Fibrosis (CF)
- Figure 21. Global Inhalation Drug Delivery Devices Market: Cystic Fibrosis (CF) (2019-2024) & (K Units)
- Figure 22. Inhalation Drug Delivery Devices Consumed in Idiopathic Pulmonary Fibrosis (IPF)
- Figure 23. Global Inhalation Drug Delivery Devices Market: Idiopathic Pulmonary Fibrosis (IPF) (2019-2024) & (K Units)



- Figure 24. Inhalation Drug Delivery Devices Consumed in Others
- Figure 25. Global Inhalation Drug Delivery Devices Market: Others (2019-2024) & (K Units)
- Figure 26. Global Inhalation Drug Delivery Devices Sale Market Share by Application (2023)
- Figure 27. Global Inhalation Drug Delivery Devices Revenue Market Share by Application in 2023
- Figure 28. Inhalation Drug Delivery Devices Sales by Company in 2023 (K Units)
- Figure 29. Global Inhalation Drug Delivery Devices Sales Market Share by Company in 2023
- Figure 30. Inhalation Drug Delivery Devices Revenue by Company in 2023 (\$ millions)
- Figure 31. Global Inhalation Drug Delivery Devices Revenue Market Share by Company in 2023
- Figure 32. Global Inhalation Drug Delivery Devices Sales Market Share by Geographic Region (2019-2024)
- Figure 33. Global Inhalation Drug Delivery Devices Revenue Market Share by Geographic Region in 2023
- Figure 34. Americas Inhalation Drug Delivery Devices Sales 2019-2024 (K Units)
- Figure 35. Americas Inhalation Drug Delivery Devices Revenue 2019-2024 (\$ millions)
- Figure 36. APAC Inhalation Drug Delivery Devices Sales 2019-2024 (K Units)
- Figure 37. APAC Inhalation Drug Delivery Devices Revenue 2019-2024 (\$ millions)
- Figure 38. Europe Inhalation Drug Delivery Devices Sales 2019-2024 (K Units)
- Figure 39. Europe Inhalation Drug Delivery Devices Revenue 2019-2024 (\$ millions)
- Figure 40. Middle East & Africa Inhalation Drug Delivery Devices Sales 2019-2024 (K Units)
- Figure 41. Middle East & Africa Inhalation Drug Delivery Devices Revenue 2019-2024 (\$ millions)
- Figure 42. Americas Inhalation Drug Delivery Devices Sales Market Share by Country in 2023
- Figure 43. Americas Inhalation Drug Delivery Devices Revenue Market Share by Country (2019-2024)
- Figure 44. Americas Inhalation Drug Delivery Devices Sales Market Share by Type (2019-2024)
- Figure 45. Americas Inhalation Drug Delivery Devices Sales Market Share by Application (2019-2024)
- Figure 46. United States Inhalation Drug Delivery Devices Revenue Growth 2019-2024 (\$ millions)
- Figure 47. Canada Inhalation Drug Delivery Devices Revenue Growth 2019-2024 (\$ millions)



- Figure 48. Mexico Inhalation Drug Delivery Devices Revenue Growth 2019-2024 (\$ millions)
- Figure 49. Brazil Inhalation Drug Delivery Devices Revenue Growth 2019-2024 (\$ millions)
- Figure 50. APAC Inhalation Drug Delivery Devices Sales Market Share by Region in 2023
- Figure 51. APAC Inhalation Drug Delivery Devices Revenue Market Share by Region (2019-2024)
- Figure 52. APAC Inhalation Drug Delivery Devices Sales Market Share by Type (2019-2024)
- Figure 53. APAC Inhalation Drug Delivery Devices Sales Market Share by Application (2019-2024)
- Figure 54. China Inhalation Drug Delivery Devices Revenue Growth 2019-2024 (\$ millions)
- Figure 55. Japan Inhalation Drug Delivery Devices Revenue Growth 2019-2024 (\$ millions)
- Figure 56. South Korea Inhalation Drug Delivery Devices Revenue Growth 2019-2024 (\$ millions)
- Figure 57. Southeast Asia Inhalation Drug Delivery Devices Revenue Growth 2019-2024 (\$ millions)
- Figure 58. India Inhalation Drug Delivery Devices Revenue Growth 2019-2024 (\$ millions)
- Figure 59. Australia Inhalation Drug Delivery Devices Revenue Growth 2019-2024 (\$ millions)
- Figure 60. China Taiwan Inhalation Drug Delivery Devices Revenue Growth 2019-2024 (\$ millions)
- Figure 61. Europe Inhalation Drug Delivery Devices Sales Market Share by Country in 2023
- Figure 62. Europe Inhalation Drug Delivery Devices Revenue Market Share by Country (2019-2024)
- Figure 63. Europe Inhalation Drug Delivery Devices Sales Market Share by Type (2019-2024)
- Figure 64. Europe Inhalation Drug Delivery Devices Sales Market Share by Application (2019-2024)
- Figure 65. Germany Inhalation Drug Delivery Devices Revenue Growth 2019-2024 (\$ millions)
- Figure 66. France Inhalation Drug Delivery Devices Revenue Growth 2019-2024 (\$ millions)
- Figure 67. UK Inhalation Drug Delivery Devices Revenue Growth 2019-2024 (\$ millions)



- Figure 68. Italy Inhalation Drug Delivery Devices Revenue Growth 2019-2024 (\$ millions)
- Figure 69. Russia Inhalation Drug Delivery Devices Revenue Growth 2019-2024 (\$ millions)
- Figure 70. Middle East & Africa Inhalation Drug Delivery Devices Sales Market Share by Country (2019-2024)
- Figure 71. Middle East & Africa Inhalation Drug Delivery Devices Sales Market Share by Type (2019-2024)
- Figure 72. Middle East & Africa Inhalation Drug Delivery Devices Sales Market Share by Application (2019-2024)
- Figure 73. Egypt Inhalation Drug Delivery Devices Revenue Growth 2019-2024 (\$ millions)
- Figure 74. South Africa Inhalation Drug Delivery Devices Revenue Growth 2019-2024 (\$ millions)
- Figure 75. Israel Inhalation Drug Delivery Devices Revenue Growth 2019-2024 (\$ millions)
- Figure 76. Turkey Inhalation Drug Delivery Devices Revenue Growth 2019-2024 (\$ millions)
- Figure 77. GCC Countries Inhalation Drug Delivery Devices Revenue Growth 2019-2024 (\$ millions)
- Figure 78. Manufacturing Cost Structure Analysis of Inhalation Drug Delivery Devices in 2023
- Figure 79. Manufacturing Process Analysis of Inhalation Drug Delivery Devices
- Figure 80. Industry Chain Structure of Inhalation Drug Delivery Devices
- Figure 81. Channels of Distribution
- Figure 82. Global Inhalation Drug Delivery Devices Sales Market Forecast by Region (2025-2030)
- Figure 83. Global Inhalation Drug Delivery Devices Revenue Market Share Forecast by Region (2025-2030)
- Figure 84. Global Inhalation Drug Delivery Devices Sales Market Share Forecast by Type (2025-2030)
- Figure 85. Global Inhalation Drug Delivery Devices Revenue Market Share Forecast by Type (2025-2030)
- Figure 86. Global Inhalation Drug Delivery Devices Sales Market Share Forecast by Application (2025-2030)
- Figure 87. Global Inhalation Drug Delivery Devices Revenue Market Share Forecast by Application (2025-2030)



I would like to order

Product name: Global Inhalation Drug Delivery Devices Market Growth 2024-2030

Product link: https://marketpublishers.com/r/G87D0D09730EEN.html

Price: US\$ 3,660.00 (Single User License / Electronic Delivery)

If you want to order Corporate License or Hard Copy, please, contact our Customer

Service:

info@marketpublishers.com

Payment

To pay by Credit Card (Visa, MasterCard, American Express, PayPal), please, click button on product page https://marketpublishers.com/r/G87D0D09730EEN.html

To pay by Wire Transfer, please, fill in your contact details in the form below:

First name:		
Last name:		
Email:		
Company:		
Address:		
City:		
Zip code:		
Country:		
Tel:		
Fax:		
Your message:		
	**All fields are required	
	Custumer signature	

Please, note that by ordering from marketpublishers.com you are agreeing to our Terms & Conditions at https://marketpublishers.com/docs/terms.html

To place an order via fax simply print this form, fill in the information below and fax the completed form to +44 20 7900 3970