

Global Infrared Light Sources Market Growth 2024-2030

https://marketpublishers.com/r/GBD36A138182EN.html

Date: June 2024

Pages: 158

Price: US\$ 3,660.00 (Single User License)

ID: GBD36A138182EN

Abstracts

The report requires updating with new data and is sent in 48 hours after order is placed.

According to our LPI (LP Information) latest study, the global Infrared Light Sources market size was valued at US\$ million in 2023. With growing demand in downstream market, the Infrared Light Sources is forecast to a readjusted size of US\$ million by 2030 with a CAGR of % during review period.

The research report highlights the growth potential of the global Infrared Light Sources market. Infrared Light Sources are expected to show stable growth in the future market. However, product differentiation, reducing costs, and supply chain optimization remain crucial for the widespread adoption of Infrared Light Sources. Market players need to invest in research and development, forge strategic partnerships, and align their offerings with evolving consumer preferences to capitalize on the immense opportunities presented by the Infrared Light Sources market.

Infrared Light Sources operate through the heating of an element thus emitting in the infra-red range.

Key Features:

The report on Infrared Light Sources market reflects various aspects and provide valuable insights into the industry.

Market Size and Growth: The research report provide an overview of the current size and growth of the Infrared Light Sources market. It may include historical data, market segmentation by Type (e.g., NIR, MIR), and regional breakdowns.



Market Drivers and Challenges: The report can identify and analyse the factors driving the growth of the Infrared Light Sources market, such as government regulations, environmental concerns, technological advancements, and changing consumer preferences. It can also highlight the challenges faced by the industry, including infrastructure limitations, range anxiety, and high upfront costs.

Competitive Landscape: The research report provides analysis of the competitive landscape within the Infrared Light Sources market. It includes profiles of key players, their market share, strategies, and product offerings. The report can also highlight emerging players and their potential impact on the market.

Technological Developments: The research report can delve into the latest technological developments in the Infrared Light Sources industry. This include advancements in Infrared Light Sources technology, Infrared Light Sources new entrants, Infrared Light Sources new investment, and other innovations that are shaping the future of Infrared Light Sources.

Downstream Procumbent Preference: The report can shed light on customer procumbent behaviour and adoption trends in the Infrared Light Sources market. It includes factors influencing customer 'purchasing decisions, preferences for Infrared Light Sources product.

Government Policies and Incentives: The research report analyse the impact of government policies and incentives on the Infrared Light Sources market. This may include an assessment of regulatory frameworks, subsidies, tax incentives, and other measures aimed at promoting Infrared Light Sources market. The report also evaluates the effectiveness of these policies in driving market growth.

Environmental Impact and Sustainability: The research report assess the environmental impact and sustainability aspects of the Infrared Light Sources market.

Market Forecasts and Future Outlook: Based on the analysis conducted, the research report provide market forecasts and outlook for the Infrared Light Sources industry. This includes projections of market size, growth rates, regional trends, and predictions on technological advancements and policy developments.

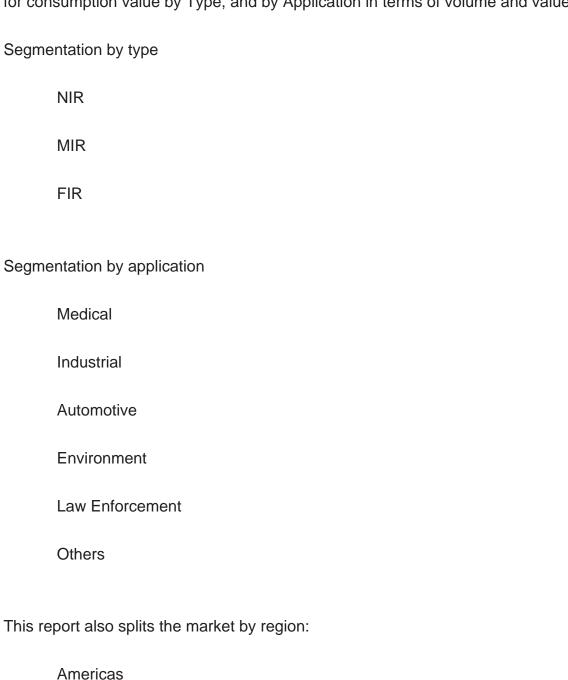
Recommendations and Opportunities: The report conclude with recommendations for industry stakeholders, policymakers, and investors. It highlights potential opportunities



for market players to capitalize on emerging trends, overcome challenges, and contribute to the growth and development of the Infrared Light Sources market.

Market Segmentation:

Infrared Light Sources market is split by Type and by Application. For the period 2019-2030, the growth among segments provides accurate calculations and forecasts for consumption value by Type, and by Application in terms of volume and value.



United States




	Canada		
	Mexico		
	Brazil		
APAC			
	China		
	Japan		
	Korea		
	Southeast Asia		
	India		
	Australia		
Europe			
	Germany		
	France		
	UK		
	Italy		
	Russia		
Middle East & Africa			
	Egypt		
	South Africa		
	To see I		

Israel

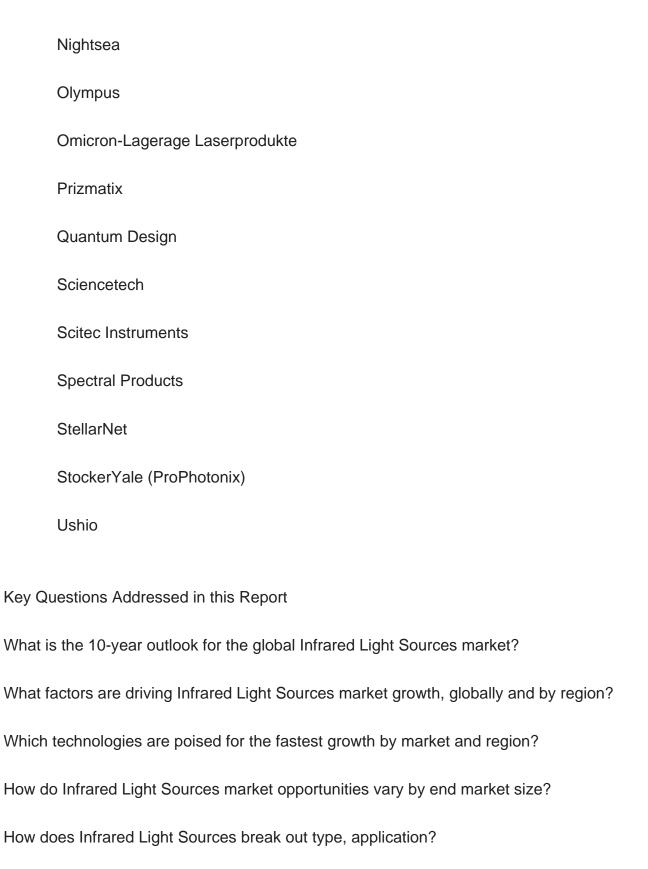


Lurkey	
GCC Co	ountries

The below companies that are profiled have been selected based on inputs gathered from primary experts and analyzing the company's coverage, product portfolio, its market penetration.









Contents

1 SCOPE OF THE REPORT

- 1.1 Market Introduction
- 1.2 Years Considered
- 1.3 Research Objectives
- 1.4 Market Research Methodology
- 1.5 Research Process and Data Source
- 1.6 Economic Indicators
- 1.7 Currency Considered
- 1.8 Market Estimation Caveats

2 EXECUTIVE SUMMARY

- 2.1 World Market Overview
- 2.1.1 Global Infrared Light Sources Annual Sales 2019-2030
- 2.1.2 World Current & Future Analysis for Infrared Light Sources by Geographic Region, 2019, 2023 & 2030
- 2.1.3 World Current & Future Analysis for Infrared Light Sources by Country/Region, 2019, 2023 & 2030
- 2.2 Infrared Light Sources Segment by Type
 - 2.2.1 NIR
 - 2.2.2 MIR
 - 2.2.3 FIR
- 2.3 Infrared Light Sources Sales by Type
 - 2.3.1 Global Infrared Light Sources Sales Market Share by Type (2019-2024)
 - 2.3.2 Global Infrared Light Sources Revenue and Market Share by Type (2019-2024)
 - 2.3.3 Global Infrared Light Sources Sale Price by Type (2019-2024)
- 2.4 Infrared Light Sources Segment by Application
 - 2.4.1 Medical
 - 2.4.2 Industrial
 - 2.4.3 Automotive
 - 2.4.4 Environment
 - 2.4.5 Law Enforcement
 - 2.4.6 Others
- 2.5 Infrared Light Sources Sales by Application
- 2.5.1 Global Infrared Light Sources Sale Market Share by Application (2019-2024)
- 2.5.2 Global Infrared Light Sources Revenue and Market Share by Application



(2019-2024)

2.5.3 Global Infrared Light Sources Sale Price by Application (2019-2024)

3 GLOBAL INFRARED LIGHT SOURCES BY COMPANY

- 3.1 Global Infrared Light Sources Breakdown Data by Company
 - 3.1.1 Global Infrared Light Sources Annual Sales by Company (2019-2024)
 - 3.1.2 Global Infrared Light Sources Sales Market Share by Company (2019-2024)
- 3.2 Global Infrared Light Sources Annual Revenue by Company (2019-2024)
 - 3.2.1 Global Infrared Light Sources Revenue by Company (2019-2024)
 - 3.2.2 Global Infrared Light Sources Revenue Market Share by Company (2019-2024)
- 3.3 Global Infrared Light Sources Sale Price by Company
- 3.4 Key Manufacturers Infrared Light Sources Producing Area Distribution, Sales Area, Product Type
 - 3.4.1 Key Manufacturers Infrared Light Sources Product Location Distribution
 - 3.4.2 Players Infrared Light Sources Products Offered
- 3.5 Market Concentration Rate Analysis
 - 3.5.1 Competition Landscape Analysis
 - 3.5.2 Concentration Ratio (CR3, CR5 and CR10) & (2019-2024)
- 3.6 New Products and Potential Entrants
- 3.7 Mergers & Acquisitions, Expansion

4 WORLD HISTORIC REVIEW FOR INFRARED LIGHT SOURCES BY GEOGRAPHIC REGION

- 4.1 World Historic Infrared Light Sources Market Size by Geographic Region (2019-2024)
 - 4.1.1 Global Infrared Light Sources Annual Sales by Geographic Region (2019-2024)
- 4.1.2 Global Infrared Light Sources Annual Revenue by Geographic Region (2019-2024)
- 4.2 World Historic Infrared Light Sources Market Size by Country/Region (2019-2024)
 - 4.2.1 Global Infrared Light Sources Annual Sales by Country/Region (2019-2024)
- 4.2.2 Global Infrared Light Sources Annual Revenue by Country/Region (2019-2024)
- 4.3 Americas Infrared Light Sources Sales Growth
- 4.4 APAC Infrared Light Sources Sales Growth
- 4.5 Europe Infrared Light Sources Sales Growth
- 4.6 Middle East & Africa Infrared Light Sources Sales Growth

5 AMERICAS



- 5.1 Americas Infrared Light Sources Sales by Country
 - 5.1.1 Americas Infrared Light Sources Sales by Country (2019-2024)
 - 5.1.2 Americas Infrared Light Sources Revenue by Country (2019-2024)
- 5.2 Americas Infrared Light Sources Sales by Type
- 5.3 Americas Infrared Light Sources Sales by Application
- 5.4 United States
- 5.5 Canada
- 5.6 Mexico
- 5.7 Brazil

6 APAC

- 6.1 APAC Infrared Light Sources Sales by Region
 - 6.1.1 APAC Infrared Light Sources Sales by Region (2019-2024)
- 6.1.2 APAC Infrared Light Sources Revenue by Region (2019-2024)
- 6.2 APAC Infrared Light Sources Sales by Type
- 6.3 APAC Infrared Light Sources Sales by Application
- 6.4 China
- 6.5 Japan
- 6.6 South Korea
- 6.7 Southeast Asia
- 6.8 India
- 6.9 Australia
- 6.10 China Taiwan

7 EUROPE

- 7.1 Europe Infrared Light Sources by Country
 - 7.1.1 Europe Infrared Light Sources Sales by Country (2019-2024)
- 7.1.2 Europe Infrared Light Sources Revenue by Country (2019-2024)
- 7.2 Europe Infrared Light Sources Sales by Type
- 7.3 Europe Infrared Light Sources Sales by Application
- 7.4 Germany
- 7.5 France
- 7.6 UK
- 7.7 Italy
- 7.8 Russia



8 MIDDLE EAST & AFRICA

- 8.1 Middle East & Africa Infrared Light Sources by Country
 - 8.1.1 Middle East & Africa Infrared Light Sources Sales by Country (2019-2024)
 - 8.1.2 Middle East & Africa Infrared Light Sources Revenue by Country (2019-2024)
- 8.2 Middle East & Africa Infrared Light Sources Sales by Type
- 8.3 Middle East & Africa Infrared Light Sources Sales by Application
- 8.4 Egypt
- 8.5 South Africa
- 8.6 Israel
- 8.7 Turkey
- 8.8 GCC Countries

9 MARKET DRIVERS, CHALLENGES AND TRENDS

- 9.1 Market Drivers & Growth Opportunities
- 9.2 Market Challenges & Risks
- 9.3 Industry Trends

10 MANUFACTURING COST STRUCTURE ANALYSIS

- 10.1 Raw Material and Suppliers
- 10.2 Manufacturing Cost Structure Analysis of Infrared Light Sources
- 10.3 Manufacturing Process Analysis of Infrared Light Sources
- 10.4 Industry Chain Structure of Infrared Light Sources

11 MARKETING, DISTRIBUTORS AND CUSTOMER

- 11.1 Sales Channel
 - 11.1.1 Direct Channels
 - 11.1.2 Indirect Channels
- 11.2 Infrared Light Sources Distributors
- 11.3 Infrared Light Sources Customer

12 WORLD FORECAST REVIEW FOR INFRARED LIGHT SOURCES BY GEOGRAPHIC REGION

- 12.1 Global Infrared Light Sources Market Size Forecast by Region
 - 12.1.1 Global Infrared Light Sources Forecast by Region (2025-2030)



- 12.1.2 Global Infrared Light Sources Annual Revenue Forecast by Region (2025-2030)
- 12.2 Americas Forecast by Country
- 12.3 APAC Forecast by Region
- 12.4 Europe Forecast by Country
- 12.5 Middle East & Africa Forecast by Country
- 12.6 Global Infrared Light Sources Forecast by Type
- 12.7 Global Infrared Light Sources Forecast by Application

13 KEY PLAYERS ANALYSIS

- 13.1 ARCoptix
- 13.1.1 ARCoptix Company Information
- 13.1.2 ARCoptix Infrared Light Sources Product Portfolios and Specifications
- 13.1.3 ARCoptix Infrared Light Sources Sales, Revenue, Price and Gross Margin (2019-2024)
 - 13.1.4 ARCoptix Main Business Overview
 - 13.1.5 ARCoptix Latest Developments
- 13.2 Avantes
 - 13.2.1 Avantes Company Information
 - 13.2.2 Avantes Infrared Light Sources Product Portfolios and Specifications
- 13.2.3 Avantes Infrared Light Sources Sales, Revenue, Price and Gross Margin (2019-2024)
 - 13.2.4 Avantes Main Business Overview
 - 13.2.5 Avantes Latest Developments
- 13.3 Bentham
 - 13.3.1 Bentham Company Information
 - 13.3.2 Bentham Infrared Light Sources Product Portfolios and Specifications
- 13.3.3 Bentham Infrared Light Sources Sales, Revenue, Price and Gross Margin (2019-2024)
 - 13.3.4 Bentham Main Business Overview
 - 13.3.5 Bentham Latest Developments
- 13.4 Boston Electronics
 - 13.4.1 Boston Electronics Company Information
 - 13.4.2 Boston Electronics Infrared Light Sources Product Portfolios and Specifications
- 13.4.3 Boston Electronics Infrared Light Sources Sales, Revenue, Price and Gross Margin (2019-2024)
 - 13.4.4 Boston Electronics Main Business Overview
 - 13.4.5 Boston Electronics Latest Developments
- 13.5 Excelitas



- 13.5.1 Excelitas Company Information
- 13.5.2 Excelitas Infrared Light Sources Product Portfolios and Specifications
- 13.5.3 Excelitas Infrared Light Sources Sales, Revenue, Price and Gross Margin (2019-2024)
- 13.5.4 Excelitas Main Business Overview
- 13.5.5 Excelitas Latest Developments
- 13.6 Foxfury
 - 13.6.1 Foxfury Company Information
 - 13.6.2 Foxfury Infrared Light Sources Product Portfolios and Specifications
- 13.6.3 Foxfury Infrared Light Sources Sales, Revenue, Price and Gross Margin (2019-2024)
 - 13.6.4 Foxfury Main Business Overview
 - 13.6.5 Foxfury Latest Developments
- 13.7 Gamma Scientific
 - 13.7.1 Gamma Scientific Company Information
 - 13.7.2 Gamma Scientific Infrared Light Sources Product Portfolios and Specifications
- 13.7.3 Gamma Scientific Infrared Light Sources Sales, Revenue, Price and Gross Margin (2019-2024)
 - 13.7.4 Gamma Scientific Main Business Overview
 - 13.7.5 Gamma Scientific Latest Developments
- 13.8 Halma (Ocean Insight)
 - 13.8.1 Halma (Ocean Insight) Company Information
- 13.8.2 Halma (Ocean Insight) Infrared Light Sources Product Portfolios and Specifications
- 13.8.3 Halma (Ocean Insight) Infrared Light Sources Sales, Revenue, Price and Gross Margin (2019-2024)
 - 13.8.4 Halma (Ocean Insight) Main Business Overview
 - 13.8.5 Halma (Ocean Insight) Latest Developments
- 13.9 Hamamatsu
 - 13.9.1 Hamamatsu Company Information
 - 13.9.2 Hamamatsu Infrared Light Sources Product Portfolios and Specifications
- 13.9.3 Hamamatsu Infrared Light Sources Sales, Revenue, Price and Gross Margin (2019-2024)
 - 13.9.4 Hamamatsu Main Business Overview
 - 13.9.5 Hamamatsu Latest Developments
- 13.10 HelioWorks
 - 13.10.1 HelioWorks Company Information
 - 13.10.2 HelioWorks Infrared Light Sources Product Portfolios and Specifications
- 13.10.3 HelioWorks Infrared Light Sources Sales, Revenue, Price and Gross Margin



(2019-2024)

13.10.4 HelioWorks Main Business Overview

13.10.5 HelioWorks Latest Developments

13.11 Horiba

13.11.1 Horiba Company Information

13.11.2 Horiba Infrared Light Sources Product Portfolios and Specifications

13.11.3 Horiba Infrared Light Sources Sales, Revenue, Price and Gross Margin (2019-2024)

13.11.4 Horiba Main Business Overview

13.11.5 Horiba Latest Developments

13.12 Leister Technologies (Axetris)

13.12.1 Leister Technologies (Axetris) Company Information

13.12.2 Leister Technologies (Axetris) Infrared Light Sources Product Portfolios and Specifications

13.12.3 Leister Technologies (Axetris) Infrared Light Sources Sales, Revenue, Price and Gross Margin (2019-2024)

13.12.4 Leister Technologies (Axetris) Main Business Overview

13.12.5 Leister Technologies (Axetris) Latest Developments

13.13 Lumibird (Quantel Laser)

13.13.1 Lumibird (Quantel Laser) Company Information

13.13.2 Lumibird (Quantel Laser) Infrared Light Sources Product Portfolios and Specifications

13.13.3 Lumibird (Quantel Laser) Infrared Light Sources Sales, Revenue, Price and Gross Margin (2019-2024)

13.13.4 Lumibird (Quantel Laser) Main Business Overview

13.13.5 Lumibird (Quantel Laser) Latest Developments

13.14 MKS Instruments (Oriel Instruments of Newport Corporation)

13.14.1 MKS Instruments (Oriel Instruments of Newport Corporation) Company Information

13.14.2 MKS Instruments (Oriel Instruments of Newport Corporation) Infrared Light Sources Product Portfolios and Specifications

13.14.3 MKS Instruments (Oriel Instruments of Newport Corporation) Infrared Light Sources Sales, Revenue, Price and Gross Margin (2019-2024)

13.14.4 MKS Instruments (Oriel Instruments of Newport Corporation) Main Business Overview

13.14.5 MKS Instruments (Oriel Instruments of Newport Corporation) Latest Developments

13.15 Moritex

13.15.1 Moritex Company Information



- 13.15.2 Moritex Infrared Light Sources Product Portfolios and Specifications
- 13.15.3 Moritex Infrared Light Sources Sales, Revenue, Price and Gross Margin (2019-2024)
 - 13.15.4 Moritex Main Business Overview
 - 13.15.5 Moritex Latest Developments
- 13.16 Nightsea
 - 13.16.1 Nightsea Company Information
 - 13.16.2 Nightsea Infrared Light Sources Product Portfolios and Specifications
- 13.16.3 Nightsea Infrared Light Sources Sales, Revenue, Price and Gross Margin (2019-2024)
 - 13.16.4 Nightsea Main Business Overview
 - 13.16.5 Nightsea Latest Developments
- 13.17 Olympus
 - 13.17.1 Olympus Company Information
- 13.17.2 Olympus Infrared Light Sources Product Portfolios and Specifications
- 13.17.3 Olympus Infrared Light Sources Sales, Revenue, Price and Gross Margin (2019-2024)
 - 13.17.4 Olympus Main Business Overview
 - 13.17.5 Olympus Latest Developments
- 13.18 Omicron-Lagerage Laserprodukte
 - 13.18.1 Omicron-Lagerage Laserprodukte Company Information
- 13.18.2 Omicron-Lagerage Laserprodukte Infrared Light Sources Product Portfolios and Specifications
- 13.18.3 Omicron-Lagerage Laserprodukte Infrared Light Sources Sales, Revenue, Price and Gross Margin (2019-2024)
 - 13.18.4 Omicron-Lagerage Laserprodukte Main Business Overview
 - 13.18.5 Omicron-Lagerage Laserprodukte Latest Developments
- 13.19 Prizmatix
 - 13.19.1 Prizmatix Company Information
 - 13.19.2 Prizmatix Infrared Light Sources Product Portfolios and Specifications
- 13.19.3 Prizmatix Infrared Light Sources Sales, Revenue, Price and Gross Margin (2019-2024)
 - 13.19.4 Prizmatix Main Business Overview
 - 13.19.5 Prizmatix Latest Developments
- 13.20 Quantum Design
 - 13.20.1 Quantum Design Company Information
 - 13.20.2 Quantum Design Infrared Light Sources Product Portfolios and Specifications
- 13.20.3 Quantum Design Infrared Light Sources Sales, Revenue, Price and Gross Margin (2019-2024)



- 13.20.4 Quantum Design Main Business Overview
- 13.20.5 Quantum Design Latest Developments
- 13.21 Sciencetech
 - 13.21.1 Sciencetech Company Information
 - 13.21.2 Sciencetech Infrared Light Sources Product Portfolios and Specifications
- 13.21.3 Sciencetech Infrared Light Sources Sales, Revenue, Price and Gross Margin (2019-2024)
 - 13.21.4 Sciencetech Main Business Overview
 - 13.21.5 Sciencetech Latest Developments
- 13.22 Scitec Instruments
- 13.22.1 Scitec Instruments Company Information
- 13.22.2 Scitec Instruments Infrared Light Sources Product Portfolios and
- Specifications
 13.22.3 Scitec Instruments Infrared Light Sources Sales, Revenue, Price and Gross
 - 13.22.4 Scitec Instruments Main Business Overview
 - 13.22.5 Scitec Instruments Latest Developments
- 13.23 Spectral Products

Margin (2019-2024)

- 13.23.1 Spectral Products Company Information
- 13.23.2 Spectral Products Infrared Light Sources Product Portfolios and Specifications
- 13.23.3 Spectral Products Infrared Light Sources Sales, Revenue, Price and Gross Margin (2019-2024)
 - 13.23.4 Spectral Products Main Business Overview
 - 13.23.5 Spectral Products Latest Developments
- 13.24 StellarNet
 - 13.24.1 StellarNet Company Information
 - 13.24.2 StellarNet Infrared Light Sources Product Portfolios and Specifications
- 13.24.3 StellarNet Infrared Light Sources Sales, Revenue, Price and Gross Margin (2019-2024)
 - 13.24.4 StellarNet Main Business Overview
 - 13.24.5 StellarNet Latest Developments
- 13.25 StockerYale (ProPhotonix)
 - 13.25.1 StockerYale (ProPhotonix) Company Information
- 13.25.2 StockerYale (ProPhotonix) Infrared Light Sources Product Portfolios and Specifications
- 13.25.3 StockerYale (ProPhotonix) Infrared Light Sources Sales, Revenue, Price and Gross Margin (2019-2024)
 - 13.25.4 StockerYale (ProPhotonix) Main Business Overview
 - 13.25.5 StockerYale (ProPhotonix) Latest Developments



13.26 Ushio

- 13.26.1 Ushio Company Information
- 13.26.2 Ushio Infrared Light Sources Product Portfolios and Specifications
- 13.26.3 Ushio Infrared Light Sources Sales, Revenue, Price and Gross Margin (2019-2024)
 - 13.26.4 Ushio Main Business Overview
 - 13.26.5 Ushio Latest Developments

14 RESEARCH FINDINGS AND CONCLUSION



List Of Tables

LIST OF TABLES

- Table 1. Infrared Light Sources Annual Sales CAGR by Geographic Region (2019, 2023
- & 2030) & (\$ millions)
- Table 2. Infrared Light Sources Annual Sales CAGR by Country/Region (2019, 2023 &
- 2030) & (\$ millions)
- Table 3. Major Players of NIR
- Table 4. Major Players of MIR
- Table 5. Major Players of FIR
- Table 6. Global Infrared Light Sources Sales by Type (2019-2024) & (Units)
- Table 7. Global Infrared Light Sources Sales Market Share by Type (2019-2024)
- Table 8. Global Infrared Light Sources Revenue by Type (2019-2024) & (\$ million)
- Table 9. Global Infrared Light Sources Revenue Market Share by Type (2019-2024)
- Table 10. Global Infrared Light Sources Sale Price by Type (2019-2024) & (USD/Unit)
- Table 11. Global Infrared Light Sources Sales by Application (2019-2024) & (Units)
- Table 12. Global Infrared Light Sources Sales Market Share by Application (2019-2024)
- Table 13. Global Infrared Light Sources Revenue by Application (2019-2024)
- Table 14. Global Infrared Light Sources Revenue Market Share by Application (2019-2024)
- Table 15. Global Infrared Light Sources Sale Price by Application (2019-2024) & (USD/Unit)
- Table 16. Global Infrared Light Sources Sales by Company (2019-2024) & (Units)
- Table 17. Global Infrared Light Sources Sales Market Share by Company (2019-2024)
- Table 18. Global Infrared Light Sources Revenue by Company (2019-2024) (\$ Millions)
- Table 19. Global Infrared Light Sources Revenue Market Share by Company (2019-2024)
- Table 20. Global Infrared Light Sources Sale Price by Company (2019-2024) & (USD/Unit)
- Table 21. Key Manufacturers Infrared Light Sources Producing Area Distribution and Sales Area
- Table 22. Players Infrared Light Sources Products Offered
- Table 23. Infrared Light Sources Concentration Ratio (CR3, CR5 and CR10) & (2019-2024)
- Table 24. New Products and Potential Entrants
- Table 25. Mergers & Acquisitions, Expansion
- Table 26. Global Infrared Light Sources Sales by Geographic Region (2019-2024) & (Units)



- Table 27. Global Infrared Light Sources Sales Market Share Geographic Region (2019-2024)
- Table 28. Global Infrared Light Sources Revenue by Geographic Region (2019-2024) & (\$ millions)
- Table 29. Global Infrared Light Sources Revenue Market Share by Geographic Region (2019-2024)
- Table 30. Global Infrared Light Sources Sales by Country/Region (2019-2024) & (Units)
- Table 31. Global Infrared Light Sources Sales Market Share by Country/Region (2019-2024)
- Table 32. Global Infrared Light Sources Revenue by Country/Region (2019-2024) & (\$ millions)
- Table 33. Global Infrared Light Sources Revenue Market Share by Country/Region (2019-2024)
- Table 34. Americas Infrared Light Sources Sales by Country (2019-2024) & (Units)
- Table 35. Americas Infrared Light Sources Sales Market Share by Country (2019-2024)
- Table 36. Americas Infrared Light Sources Revenue by Country (2019-2024) & (\$ Millions)
- Table 37. Americas Infrared Light Sources Revenue Market Share by Country (2019-2024)
- Table 38. Americas Infrared Light Sources Sales by Type (2019-2024) & (Units)
- Table 39. Americas Infrared Light Sources Sales by Application (2019-2024) & (Units)
- Table 40. APAC Infrared Light Sources Sales by Region (2019-2024) & (Units)
- Table 41. APAC Infrared Light Sources Sales Market Share by Region (2019-2024)
- Table 42. APAC Infrared Light Sources Revenue by Region (2019-2024) & (\$ Millions)
- Table 43. APAC Infrared Light Sources Revenue Market Share by Region (2019-2024)
- Table 44. APAC Infrared Light Sources Sales by Type (2019-2024) & (Units)
- Table 45. APAC Infrared Light Sources Sales by Application (2019-2024) & (Units)
- Table 46. Europe Infrared Light Sources Sales by Country (2019-2024) & (Units)
- Table 47. Europe Infrared Light Sources Sales Market Share by Country (2019-2024)
- Table 48. Europe Infrared Light Sources Revenue by Country (2019-2024) & (\$ Millions)
- Table 49. Europe Infrared Light Sources Revenue Market Share by Country (2019-2024)
- Table 50. Europe Infrared Light Sources Sales by Type (2019-2024) & (Units)
- Table 51. Europe Infrared Light Sources Sales by Application (2019-2024) & (Units)
- Table 52. Middle East & Africa Infrared Light Sources Sales by Country (2019-2024) & (Units)
- Table 53. Middle East & Africa Infrared Light Sources Sales Market Share by Country (2019-2024)
- Table 54. Middle East & Africa Infrared Light Sources Revenue by Country (2019-2024)



- & (\$ Millions)
- Table 55. Middle East & Africa Infrared Light Sources Revenue Market Share by Country (2019-2024)
- Table 56. Middle East & Africa Infrared Light Sources Sales by Type (2019-2024) & (Units)
- Table 57. Middle East & Africa Infrared Light Sources Sales by Application (2019-2024) & (Units)
- Table 58. Key Market Drivers & Growth Opportunities of Infrared Light Sources
- Table 59. Key Market Challenges & Risks of Infrared Light Sources
- Table 60. Key Industry Trends of Infrared Light Sources
- Table 61. Infrared Light Sources Raw Material
- Table 62. Key Suppliers of Raw Materials
- Table 63. Infrared Light Sources Distributors List
- Table 64. Infrared Light Sources Customer List
- Table 65. Global Infrared Light Sources Sales Forecast by Region (2025-2030) & (Units)
- Table 66. Global Infrared Light Sources Revenue Forecast by Region (2025-2030) & (\$ millions)
- Table 67. Americas Infrared Light Sources Sales Forecast by Country (2025-2030) & (Units)
- Table 68. Americas Infrared Light Sources Revenue Forecast by Country (2025-2030) & (\$ millions)
- Table 69. APAC Infrared Light Sources Sales Forecast by Region (2025-2030) & (Units)
- Table 70. APAC Infrared Light Sources Revenue Forecast by Region (2025-2030) & (\$ millions)
- Table 71. Europe Infrared Light Sources Sales Forecast by Country (2025-2030) & (Units)
- Table 72. Europe Infrared Light Sources Revenue Forecast by Country (2025-2030) & (\$ millions)
- Table 73. Middle East & Africa Infrared Light Sources Sales Forecast by Country (2025-2030) & (Units)
- Table 74. Middle East & Africa Infrared Light Sources Revenue Forecast by Country (2025-2030) & (\$ millions)
- Table 75. Global Infrared Light Sources Sales Forecast by Type (2025-2030) & (Units)
- Table 76. Global Infrared Light Sources Revenue Forecast by Type (2025-2030) & (\$ Millions)
- Table 77. Global Infrared Light Sources Sales Forecast by Application (2025-2030) & (Units)
- Table 78. Global Infrared Light Sources Revenue Forecast by Application (2025-2030)



& (\$ Millions)

Table 79. ARCoptix Basic Information, Infrared Light Sources Manufacturing Base, Sales Area and Its Competitors

Table 80. ARCoptix Infrared Light Sources Product Portfolios and Specifications

Table 81. ARCoptix Infrared Light Sources Sales (Units), Revenue (\$ Million), Price (USD/Unit) and Gross Margin (2019-2024)

Table 82. ARCoptix Main Business

Table 83. ARCoptix Latest Developments

Table 84. Avantes Basic Information, Infrared Light Sources Manufacturing Base, Sales Area and Its Competitors

Table 85. Avantes Infrared Light Sources Product Portfolios and Specifications

Table 86. Avantes Infrared Light Sources Sales (Units), Revenue (\$ Million), Price (USD/Unit) and Gross Margin (2019-2024)

Table 87. Avantes Main Business

Table 88. Avantes Latest Developments

Table 89. Bentham Basic Information, Infrared Light Sources Manufacturing Base,

Sales Area and Its Competitors

Table 90. Bentham Infrared Light Sources Product Portfolios and Specifications

Table 91. Bentham Infrared Light Sources Sales (Units), Revenue (\$ Million), Price (USD/Unit) and Gross Margin (2019-2024)

Table 92. Bentham Main Business

Table 93. Bentham Latest Developments

Table 94. Boston Electronics Basic Information, Infrared Light Sources Manufacturing

Base, Sales Area and Its Competitors

Table 95. Boston Electronics Infrared Light Sources Product Portfolios and Specifications

Table 96. Boston Electronics Infrared Light Sources Sales (Units), Revenue (\$ Million),

Price (USD/Unit) and Gross Margin (2019-2024)

Table 97. Boston Electronics Main Business

Table 98. Boston Electronics Latest Developments

Table 99. Excelitas Basic Information, Infrared Light Sources Manufacturing Base,

Sales Area and Its Competitors

Table 100. Excelitas Infrared Light Sources Product Portfolios and Specifications

Table 101. Excelitas Infrared Light Sources Sales (Units), Revenue (\$ Million), Price

(USD/Unit) and Gross Margin (2019-2024)

Table 102. Excelitas Main Business

Table 103. Excelitas Latest Developments

Table 104. Foxfury Basic Information, Infrared Light Sources Manufacturing Base, Sales Area and Its Competitors



Table 105. Foxfury Infrared Light Sources Product Portfolios and Specifications

Table 106. Foxfury Infrared Light Sources Sales (Units), Revenue (\$ Million), Price

(USD/Unit) and Gross Margin (2019-2024)

Table 107. Foxfury Main Business

Table 108. Foxfury Latest Developments

Table 109. Gamma Scientific Basic Information, Infrared Light Sources Manufacturing

Base, Sales Area and Its Competitors

Table 110. Gamma Scientific Infrared Light Sources Product Portfolios and

Specifications

Table 111. Gamma Scientific Infrared Light Sources Sales (Units), Revenue (\$ Million),

Price (USD/Unit) and Gross Margin (2019-2024)

Table 112. Gamma Scientific Main Business

Table 113. Gamma Scientific Latest Developments

Table 114. Halma (Ocean Insight) Basic Information, Infrared Light Sources

Manufacturing Base, Sales Area and Its Competitors

Table 115. Halma (Ocean Insight) Infrared Light Sources Product Portfolios and

Specifications

Table 116. Halma (Ocean Insight) Infrared Light Sources Sales (Units), Revenue (\$

Million), Price (USD/Unit) and Gross Margin (2019-2024)

Table 117. Halma (Ocean Insight) Main Business

Table 118. Halma (Ocean Insight) Latest Developments

Table 119. Hamamatsu Basic Information, Infrared Light Sources Manufacturing Base,

Sales Area and Its Competitors

Table 120. Hamamatsu Infrared Light Sources Product Portfolios and Specifications

Table 121. Hamamatsu Infrared Light Sources Sales (Units), Revenue (\$ Million), Price

(USD/Unit) and Gross Margin (2019-2024)

Table 122. Hamamatsu Main Business

Table 123. Hamamatsu Latest Developments

Table 124. HelioWorks Basic Information, Infrared Light Sources Manufacturing Base,

Sales Area and Its Competitors

Table 125. HelioWorks Infrared Light Sources Product Portfolios and Specifications

Table 126. HelioWorks Infrared Light Sources Sales (Units), Revenue (\$ Million), Price

(USD/Unit) and Gross Margin (2019-2024)

Table 127. HelioWorks Main Business

Table 128. HelioWorks Latest Developments

Table 129. Horiba Basic Information, Infrared Light Sources Manufacturing Base, Sales

Area and Its Competitors

Table 130. Horiba Infrared Light Sources Product Portfolios and Specifications

Table 131. Horiba Infrared Light Sources Sales (Units), Revenue (\$ Million), Price



(USD/Unit) and Gross Margin (2019-2024)

Table 132. Horiba Main Business

Table 133. Horiba Latest Developments

Table 134. Leister Technologies (Axetris) Basic Information, Infrared Light Sources Manufacturing Base, Sales Area and Its Competitors

Table 135. Leister Technologies (Axetris) Infrared Light Sources Product Portfolios and Specifications

Table 136. Leister Technologies (Axetris) Infrared Light Sources Sales (Units), Revenue (\$ Million), Price (USD/Unit) and Gross Margin (2019-2024)

Table 137. Leister Technologies (Axetris) Main Business

Table 138. Leister Technologies (Axetris) Latest Developments

Table 139. Lumibird (Quantel Laser) Basic Information, Infrared Light Sources

Manufacturing Base, Sales Area and Its Competitors

Table 140. Lumibird (Quantel Laser) Infrared Light Sources Product Portfolios and Specifications

Table 141. Lumibird (Quantel Laser) Infrared Light Sources Sales (Units), Revenue (\$ Million), Price (USD/Unit) and Gross Margin (2019-2024)

Table 142. Lumibird (Quantel Laser) Main Business

Table 143. Lumibird (Quantel Laser) Latest Developments

Table 144. MKS Instruments (Oriel Instruments of Newport Corporation) Basic Information, Infrared Light Sources Manufacturing Base, Sales Area and Its Competitors Table 145. MKS Instruments (Oriel Instruments of Newport Corporation) Infrared Light Sources Product Portfolios and Specifications

Table 146. MKS Instruments (Oriel Instruments of Newport Corporation) Infrared Light Sources Sales (Units), Revenue (\$ Million), Price (USD/Unit) and Gross Margin (2019-2024)

Table 147. MKS Instruments (Oriel Instruments of Newport Corporation) Main Business Table 148. MKS Instruments (Oriel Instruments of Newport Corporation) Latest Developments

Table 149. Moritex Basic Information, Infrared Light Sources Manufacturing Base, Sales Area and Its Competitors

Table 150. Moritex Infrared Light Sources Product Portfolios and Specifications

Table 151. Moritex Infrared Light Sources Sales (Units), Revenue (\$ Million), Price (USD/Unit) and Gross Margin (2019-2024)

Table 152. Moritex Main Business

Table 153. Moritex Latest Developments

Table 154. Nightsea Basic Information, Infrared Light Sources Manufacturing Base,

Sales Area and Its Competitors

Table 155. Nightsea Infrared Light Sources Product Portfolios and Specifications



Table 156. Nightsea Infrared Light Sources Sales (Units), Revenue (\$ Million), Price (USD/Unit) and Gross Margin (2019-2024)

Table 157. Nightsea Main Business

Table 158. Nightsea Latest Developments

Table 159. Olympus Basic Information, Infrared Light Sources Manufacturing Base,

Sales Area and Its Competitors

Table 160. Olympus Infrared Light Sources Product Portfolios and Specifications

Table 161. Olympus Infrared Light Sources Sales (Units), Revenue (\$ Million), Price (USD/Unit) and Gross Margin (2019-2024)

Table 162. Olympus Main Business

Table 163. Olympus Latest Developments

Table 164. Omicron-Lagerage Laserprodukte Basic Information, Infrared Light Sources Manufacturing Base, Sales Area and Its Competitors

Table 165. Omicron-Lagerage Laserprodukte Infrared Light Sources Product Portfolios and Specifications

Table 166. Omicron-Lagerage Laserprodukte Infrared Light Sources Sales (Units),

Revenue (\$ Million), Price (USD/Unit) and Gross Margin (2019-2024)

Table 167. Omicron-Lagerage Laserprodukte Main Business

Table 168. Omicron-Lagerage Laserprodukte Latest Developments

Table 169. Prizmatix Basic Information, Infrared Light Sources Manufacturing Base,

Sales Area and Its Competitors

Table 170. Prizmatix Infrared Light Sources Product Portfolios and Specifications

Table 171. Prizmatix Infrared Light Sources Sales (Units), Revenue (\$ Million), Price (USD/Unit) and Gross Margin (2019-2024)

Table 172. Prizmatix Main Business

Table 173. Prizmatix Latest Developments

Table 174. Quantum Design Basic Information, Infrared Light Sources Manufacturing

Base, Sales Area and Its Competitors

Table 175. Quantum Design Infrared Light Sources Product Portfolios and Specifications

Table 176. Quantum Design Infrared Light Sources Sales (Units), Revenue (\$ Million),

Price (USD/Unit) and Gross Margin (2019-2024)

Table 177. Quantum Design Main Business

Table 178. Quantum Design Latest Developments

Table 179. Sciencetech Basic Information, Infrared Light Sources Manufacturing Base,

Sales Area and Its Competitors

Table 180. Sciencetech Infrared Light Sources Product Portfolios and Specifications

Table 181. Sciencetech Infrared Light Sources Sales (Units), Revenue (\$ Million), Price

(USD/Unit) and Gross Margin (2019-2024)



Table 182. Sciencetech Main Business

Table 183. Sciencetech Latest Developments

Table 184. Scitec Instruments Basic Information, Infrared Light Sources Manufacturing

Base, Sales Area and Its Competitors

Table 185. Scitec Instruments Infrared Light Sources Product Portfolios and Specifications

Table 186. Scitec Instruments Infrared Light Sources Sales (Units), Revenue (\$ Million),

Price (USD/Unit) and Gross Margin (2019-2024)

Table 187. Scitec Instruments Main Business

Table 188. Scitec Instruments Latest Developments

Table 189. Spectral Products Basic Information, Infrared Light Sources Manufacturing

Base, Sales Area and Its Competitors

Table 190. Spectral Products Infrared Light Sources Product Portfolios and Specifications

Table 191. Spectral Products Infrared Light Sources Sales (Units), Revenue (\$ Million),

Price (USD/Unit) and Gross Margin (2019-2024)

Table 192. Spectral Products Main Business

Table 193. Spectral Products Latest Developments

Table 194. StellarNet Basic Information, Infrared Light Sources Manufacturing Base,

Sales Area and Its Competitors

Table 195. StellarNet Infrared Light Sources Product Portfolios and Specifications

Table 196. StellarNet Infrared Light Sources Sales (Units), Revenue (\$ Million), Price

(USD/Unit) and Gross Margin (2019-2024)

Table 197. StellarNet Main Business

Table 198. StellarNet Latest Developments

Table 199. StockerYale (ProPhotonix) Basic Information, Infrared Light Sources

Manufacturing Base, Sales Area and Its Competitors

Table 200. StockerYale (ProPhotonix) Infrared Light Sources Product Portfolios and Specifications

Table 201. StockerYale (ProPhotonix) Infrared Light Sources Sales (Units), Revenue (\$

Million), Price (USD/Unit) and Gross Margin (2019-2024)

Table 202. StockerYale (ProPhotonix) Main Business

Table 203. StockerYale (ProPhotonix) Latest Developments

Table 204. Ushio Basic Information, Infrared Light Sources Manufacturing Base, Sales Area and Its Competitors

Table 205. Ushio Infrared Light Sources Product Portfolios and Specifications

Table 206. Ushio Infrared Light Sources Sales (Units), Revenue (\$ Million), Price

(USD/Unit) and Gross Margin (2019-2024)

Table 207. Ushio Main Business



Table 208. Ushio Latest Developments



List Of Figures

LIST OF FIGURES

- Figure 1. Picture of Infrared Light Sources
- Figure 2. Infrared Light Sources Report Years Considered
- Figure 3. Research Objectives
- Figure 4. Research Methodology
- Figure 5. Research Process and Data Source
- Figure 6. Global Infrared Light Sources Sales Growth Rate 2019-2030 (Units)
- Figure 7. Global Infrared Light Sources Revenue Growth Rate 2019-2030 (\$ Millions)
- Figure 8. Infrared Light Sources Sales by Region (2019, 2023 & 2030) & (\$ Millions)
- Figure 9. Product Picture of NIR
- Figure 10. Product Picture of MIR
- Figure 11. Product Picture of FIR
- Figure 12. Global Infrared Light Sources Sales Market Share by Type in 2023
- Figure 13. Global Infrared Light Sources Revenue Market Share by Type (2019-2024)
- Figure 14. Infrared Light Sources Consumed in Medical
- Figure 15. Global Infrared Light Sources Market: Medical (2019-2024) & (Units)
- Figure 16. Infrared Light Sources Consumed in Industrial
- Figure 17. Global Infrared Light Sources Market: Industrial (2019-2024) & (Units)
- Figure 18. Infrared Light Sources Consumed in Automotive
- Figure 19. Global Infrared Light Sources Market: Automotive (2019-2024) & (Units)
- Figure 20. Infrared Light Sources Consumed in Environment
- Figure 21. Global Infrared Light Sources Market: Environment (2019-2024) & (Units)
- Figure 22. Infrared Light Sources Consumed in Law Enforcement
- Figure 23. Global Infrared Light Sources Market: Law Enforcement (2019-2024) & (Units)
- Figure 24. Infrared Light Sources Consumed in Others
- Figure 25. Global Infrared Light Sources Market: Others (2019-2024) & (Units)
- Figure 26. Global Infrared Light Sources Sales Market Share by Application (2023)
- Figure 27. Global Infrared Light Sources Revenue Market Share by Application in 2023
- Figure 28. Infrared Light Sources Sales Market by Company in 2023 (Units)
- Figure 29. Global Infrared Light Sources Sales Market Share by Company in 2023
- Figure 30. Infrared Light Sources Revenue Market by Company in 2023 (\$ Million)
- Figure 31. Global Infrared Light Sources Revenue Market Share by Company in 2023
- Figure 32. Global Infrared Light Sources Sales Market Share by Geographic Region (2019-2024)
- Figure 33. Global Infrared Light Sources Revenue Market Share by Geographic Region



in 2023

- Figure 34. Americas Infrared Light Sources Sales 2019-2024 (Units)
- Figure 35. Americas Infrared Light Sources Revenue 2019-2024 (\$ Millions)
- Figure 36. APAC Infrared Light Sources Sales 2019-2024 (Units)
- Figure 37. APAC Infrared Light Sources Revenue 2019-2024 (\$ Millions)
- Figure 38. Europe Infrared Light Sources Sales 2019-2024 (Units)
- Figure 39. Europe Infrared Light Sources Revenue 2019-2024 (\$ Millions)
- Figure 40. Middle East & Africa Infrared Light Sources Sales 2019-2024 (Units)
- Figure 41. Middle East & Africa Infrared Light Sources Revenue 2019-2024 (\$ Millions)
- Figure 42. Americas Infrared Light Sources Sales Market Share by Country in 2023
- Figure 43. Americas Infrared Light Sources Revenue Market Share by Country in 2023
- Figure 44. Americas Infrared Light Sources Sales Market Share by Type (2019-2024)
- Figure 45. Americas Infrared Light Sources Sales Market Share by Application (2019-2024)
- Figure 46. United States Infrared Light Sources Revenue Growth 2019-2024 (\$ Millions)
- Figure 47. Canada Infrared Light Sources Revenue Growth 2019-2024 (\$ Millions)
- Figure 48. Mexico Infrared Light Sources Revenue Growth 2019-2024 (\$ Millions)
- Figure 49. Brazil Infrared Light Sources Revenue Growth 2019-2024 (\$ Millions)
- Figure 50. APAC Infrared Light Sources Sales Market Share by Region in 2023
- Figure 51. APAC Infrared Light Sources Revenue Market Share by Regions in 2023
- Figure 52. APAC Infrared Light Sources Sales Market Share by Type (2019-2024)
- Figure 53. APAC Infrared Light Sources Sales Market Share by Application (2019-2024)
- Figure 54. China Infrared Light Sources Revenue Growth 2019-2024 (\$ Millions)
- Figure 55. Japan Infrared Light Sources Revenue Growth 2019-2024 (\$ Millions)
- Figure 56. South Korea Infrared Light Sources Revenue Growth 2019-2024 (\$ Millions)
- Figure 57. Southeast Asia Infrared Light Sources Revenue Growth 2019-2024 (\$ Millions)
- Figure 58. India Infrared Light Sources Revenue Growth 2019-2024 (\$ Millions)
- Figure 59. Australia Infrared Light Sources Revenue Growth 2019-2024 (\$ Millions)
- Figure 60. China Taiwan Infrared Light Sources Revenue Growth 2019-2024 (\$ Millions)
- Figure 61. Europe Infrared Light Sources Sales Market Share by Country in 2023
- Figure 62. Europe Infrared Light Sources Revenue Market Share by Country in 2023
- Figure 63. Europe Infrared Light Sources Sales Market Share by Type (2019-2024)
- Figure 64. Europe Infrared Light Sources Sales Market Share by Application (2019-2024)
- Figure 65. Germany Infrared Light Sources Revenue Growth 2019-2024 (\$ Millions)
- Figure 66. France Infrared Light Sources Revenue Growth 2019-2024 (\$ Millions)
- Figure 67. UK Infrared Light Sources Revenue Growth 2019-2024 (\$ Millions)
- Figure 68. Italy Infrared Light Sources Revenue Growth 2019-2024 (\$ Millions)



Figure 69. Russia Infrared Light Sources Revenue Growth 2019-2024 (\$ Millions)

Figure 70. Middle East & Africa Infrared Light Sources Sales Market Share by Country in 2023

Figure 71. Middle East & Africa Infrared Light Sources Revenue Market Share by Country in 2023

Figure 72. Middle East & Africa Infrared Light Sources Sales Market Share by Type (2019-2024)

Figure 73. Middle East & Africa Infrared Light Sources Sales Market Share by Application (2019-2024)

Figure 74. Egypt Infrared Light Sources Revenue Growth 2019-2024 (\$ Millions)

Figure 75. South Africa Infrared Light Sources Revenue Growth 2019-2024 (\$ Millions)

Figure 76. Israel Infrared Light Sources Revenue Growth 2019-2024 (\$ Millions)

Figure 77. Turkey Infrared Light Sources Revenue Growth 2019-2024 (\$ Millions)

Figure 78. GCC Country Infrared Light Sources Revenue Growth 2019-2024 (\$ Millions)

Figure 79. Manufacturing Cost Structure Analysis of Infrared Light Sources in 2023

Figure 80. Manufacturing Process Analysis of Infrared Light Sources

Figure 81. Industry Chain Structure of Infrared Light Sources

Figure 82. Channels of Distribution

Figure 83. Global Infrared Light Sources Sales Market Forecast by Region (2025-2030)

Figure 84. Global Infrared Light Sources Revenue Market Share Forecast by Region (2025-2030)

Figure 85. Global Infrared Light Sources Sales Market Share Forecast by Type (2025-2030)

Figure 86. Global Infrared Light Sources Revenue Market Share Forecast by Type (2025-2030)

Figure 87. Global Infrared Light Sources Sales Market Share Forecast by Application (2025-2030)

Figure 88. Global Infrared Light Sources Revenue Market Share Forecast by Application (2025-2030)



I would like to order

Product name: Global Infrared Light Sources Market Growth 2024-2030
Product link: https://marketpublishers.com/r/GBD36A138182EN.html

Price: US\$ 3,660.00 (Single User License / Electronic Delivery)

If you want to order Corporate License or Hard Copy, please, contact our Customer

Service:

info@marketpublishers.com

Payment

To pay by Credit Card (Visa, MasterCard, American Express, PayPal), please, click button on product page https://marketpublishers.com/r/GBD36A138182EN.html

To pay by Wire Transfer, please, fill in your contact details in the form below:

First name:	
Last name:	
Email:	
Company:	
Address:	
City:	
Zip code:	
Country:	
Tel:	
Fax:	
Your message:	
	**All fields are required
	Custumer signature

Please, note that by ordering from marketpublishers.com you are agreeing to our Terms & Conditions at https://marketpublishers.com/docs/terms.html

To place an order via fax simply print this form, fill in the information below and fax the completed form to +44 20 7900 3970