

Global Infrared Lamps Market Growth 2024-2030

https://marketpublishers.com/r/GBAE300EE79DEN.html

Date: February 2024

Pages: 120

Price: US\$ 3,660.00 (Single User License)

ID: GBAE300EE79DEN

Abstracts

The report requires updating with new data and is sent in 48 hours after order is placed.

According to our LPI (LP Information) latest study, the global Infrared Lamps market size was valued at US\$ million in 2023. With growing demand in downstream market, the Infrared Lamps is forecast to a readjusted size of US\$ million by 2030 with a CAGR of % during review period.

The research report highlights the growth potential of the global Infrared Lamps market. Infrared Lamps are expected to show stable growth in the future market. However, product differentiation, reducing costs, and supply chain optimization remain crucial for the widespread adoption of Infrared Lamps. Market players need to invest in research and development, forge strategic partnerships, and align their offerings with evolving consumer preferences to capitalize on the immense opportunities presented by the Infrared Lamps market.

Infrared lamps are electrical devices which emit infrared radiation. Infrared lamps are commonly used in radiant heating for industrial processes and building heating. Infrared LEDs are used for communication over optical fibers and in remote control devices.

Key Features:

The report on Infrared Lamps market reflects various aspects and provide valuable insights into the industry.

Market Size and Growth: The research report provide an overview of the current size and growth of the Infrared Lamps market. It may include historical data, market segmentation by Type (e.g., Near Infrared, Medium Infrared), and regional breakdowns.



Market Drivers and Challenges: The report can identify and analyse the factors driving the growth of the Infrared Lamps market, such as government regulations, environmental concerns, technological advancements, and changing consumer preferences. It can also highlight the challenges faced by the industry, including infrastructure limitations, range anxiety, and high upfront costs.

Competitive Landscape: The research report provides analysis of the competitive landscape within the Infrared Lamps market. It includes profiles of key players, their market share, strategies, and product offerings. The report can also highlight emerging players and their potential impact on the market.

Technological Developments: The research report can delve into the latest technological developments in the Infrared Lamps industry. This include advancements in Infrared Lamps technology, Infrared Lamps new entrants, Infrared Lamps new investment, and other innovations that are shaping the future of Infrared Lamps.

Downstream Procumbent Preference: The report can shed light on customer procumbent behaviour and adoption trends in the Infrared Lamps market. It includes factors influencing customer 'purchasing decisions, preferences for Infrared Lamps product.

Government Policies and Incentives: The research report analyse the impact of government policies and incentives on the Infrared Lamps market. This may include an assessment of regulatory frameworks, subsidies, tax incentives, and other measures aimed at promoting Infrared Lamps market. The report also evaluates the effectiveness of these policies in driving market growth.

Environmental Impact and Sustainability: The research report assess the environmental impact and sustainability aspects of the Infrared Lamps market.

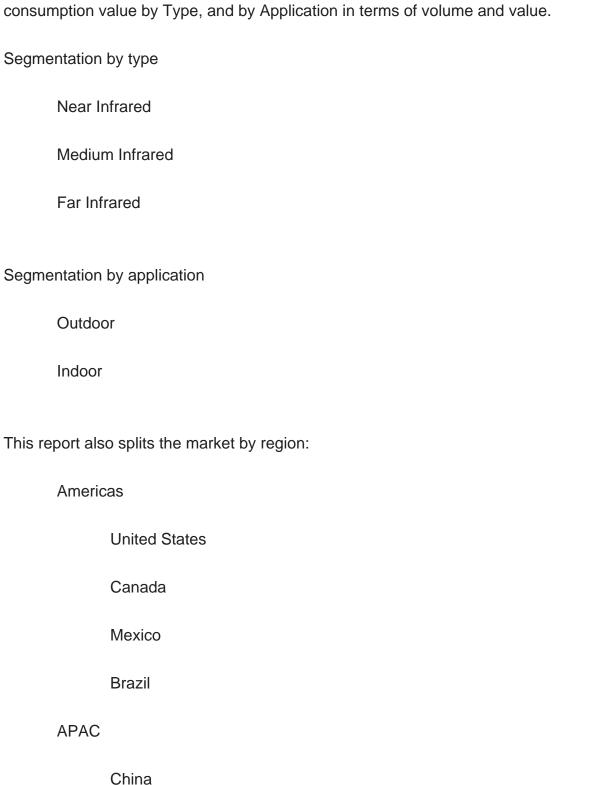
Market Forecasts and Future Outlook: Based on the analysis conducted, the research report provide market forecasts and outlook for the Infrared Lamps industry. This includes projections of market size, growth rates, regional trends, and predictions on technological advancements and policy developments.

Recommendations and Opportunities: The report conclude with recommendations for industry stakeholders, policymakers, and investors. It highlights potential opportunities for market players to capitalize on emerging trends, overcome challenges, and contribute to the growth and development of the Infrared Lamps market.

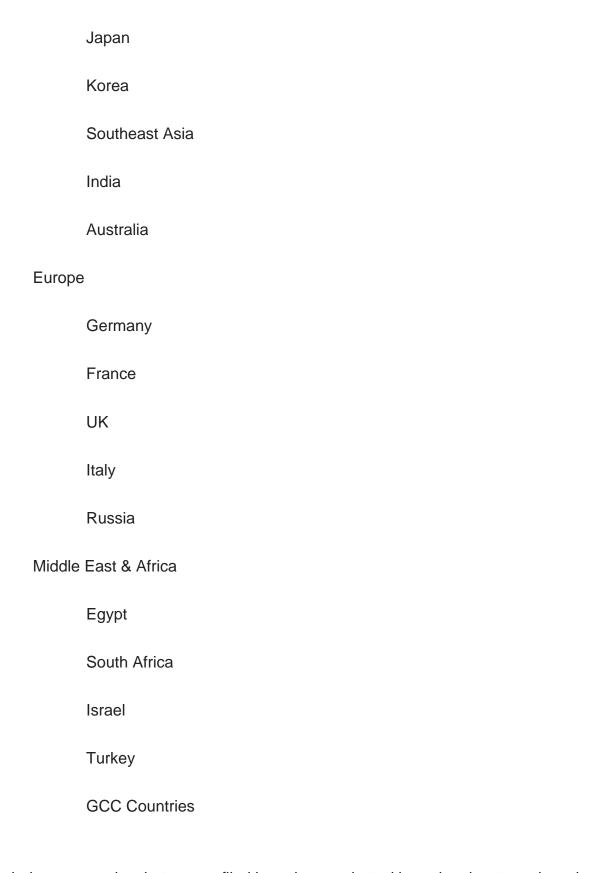


Market Segmentation:

Infrared Lamps market is split by Type and by Application. For the period 2019-2030, the growth among segments provides accurate calculations and forecasts for consumption value by Type, and by Application in terms of volume and value.

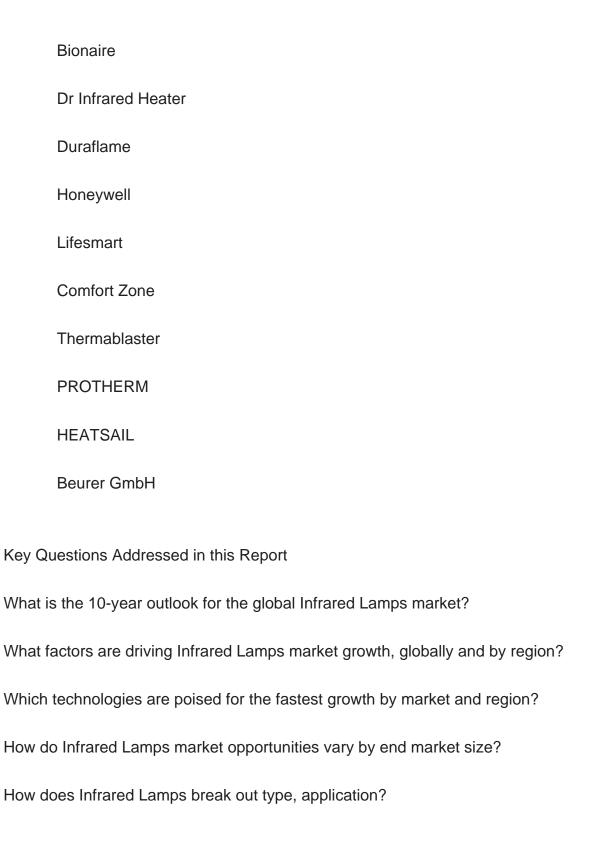






The below companies that are profiled have been selected based on inputs gathered from primary experts and analyzing the company's coverage, product portfolio, its market penetration.







Contents

1 SCOPE OF THE REPORT

- 1.1 Market Introduction
- 1.2 Years Considered
- 1.3 Research Objectives
- 1.4 Market Research Methodology
- 1.5 Research Process and Data Source
- 1.6 Economic Indicators
- 1.7 Currency Considered
- 1.8 Market Estimation Caveats

2 EXECUTIVE SUMMARY

- 2.1 World Market Overview
 - 2.1.1 Global Infrared Lamps Annual Sales 2019-2030
- 2.1.2 World Current & Future Analysis for Infrared Lamps by Geographic Region, 2019, 2023 & 2030
- 2.1.3 World Current & Future Analysis for Infrared Lamps by Country/Region, 2019, 2023 & 2030
- 2.2 Infrared Lamps Segment by Type
 - 2.2.1 Near Infrared
 - 2.2.2 Medium Infrared
 - 2.2.3 Far Infrared
- 2.3 Infrared Lamps Sales by Type
 - 2.3.1 Global Infrared Lamps Sales Market Share by Type (2019-2024)
 - 2.3.2 Global Infrared Lamps Revenue and Market Share by Type (2019-2024)
 - 2.3.3 Global Infrared Lamps Sale Price by Type (2019-2024)
- 2.4 Infrared Lamps Segment by Application
 - 2.4.1 Outdoor
 - 2.4.2 Indoor
- 2.5 Infrared Lamps Sales by Application
 - 2.5.1 Global Infrared Lamps Sale Market Share by Application (2019-2024)
 - 2.5.2 Global Infrared Lamps Revenue and Market Share by Application (2019-2024)
 - 2.5.3 Global Infrared Lamps Sale Price by Application (2019-2024)

3 GLOBAL INFRARED LAMPS BY COMPANY



- 3.1 Global Infrared Lamps Breakdown Data by Company
 - 3.1.1 Global Infrared Lamps Annual Sales by Company (2019-2024)
 - 3.1.2 Global Infrared Lamps Sales Market Share by Company (2019-2024)
- 3.2 Global Infrared Lamps Annual Revenue by Company (2019-2024)
 - 3.2.1 Global Infrared Lamps Revenue by Company (2019-2024)
- 3.2.2 Global Infrared Lamps Revenue Market Share by Company (2019-2024)
- 3.3 Global Infrared Lamps Sale Price by Company
- 3.4 Key Manufacturers Infrared Lamps Producing Area Distribution, Sales Area, Product Type
 - 3.4.1 Key Manufacturers Infrared Lamps Product Location Distribution
 - 3.4.2 Players Infrared Lamps Products Offered
- 3.5 Market Concentration Rate Analysis
 - 3.5.1 Competition Landscape Analysis
 - 3.5.2 Concentration Ratio (CR3, CR5 and CR10) & (2019-2024)
- 3.6 New Products and Potential Entrants
- 3.7 Mergers & Acquisitions, Expansion

4 WORLD HISTORIC REVIEW FOR INFRARED LAMPS BY GEOGRAPHIC REGION

- 4.1 World Historic Infrared Lamps Market Size by Geographic Region (2019-2024)
 - 4.1.1 Global Infrared Lamps Annual Sales by Geographic Region (2019-2024)
- 4.1.2 Global Infrared Lamps Annual Revenue by Geographic Region (2019-2024)
- 4.2 World Historic Infrared Lamps Market Size by Country/Region (2019-2024)
 - 4.2.1 Global Infrared Lamps Annual Sales by Country/Region (2019-2024)
 - 4.2.2 Global Infrared Lamps Annual Revenue by Country/Region (2019-2024)
- 4.3 Americas Infrared Lamps Sales Growth
- 4.4 APAC Infrared Lamps Sales Growth
- 4.5 Europe Infrared Lamps Sales Growth
- 4.6 Middle East & Africa Infrared Lamps Sales Growth

5 AMERICAS

- 5.1 Americas Infrared Lamps Sales by Country
 - 5.1.1 Americas Infrared Lamps Sales by Country (2019-2024)
 - 5.1.2 Americas Infrared Lamps Revenue by Country (2019-2024)
- 5.2 Americas Infrared Lamps Sales by Type
- 5.3 Americas Infrared Lamps Sales by Application
- 5.4 United States
- 5.5 Canada



- 5.6 Mexico
- 5.7 Brazil

6 APAC

- 6.1 APAC Infrared Lamps Sales by Region
 - 6.1.1 APAC Infrared Lamps Sales by Region (2019-2024)
- 6.1.2 APAC Infrared Lamps Revenue by Region (2019-2024)
- 6.2 APAC Infrared Lamps Sales by Type
- 6.3 APAC Infrared Lamps Sales by Application
- 6.4 China
- 6.5 Japan
- 6.6 South Korea
- 6.7 Southeast Asia
- 6.8 India
- 6.9 Australia
- 6.10 China Taiwan

7 EUROPE

- 7.1 Europe Infrared Lamps by Country
 - 7.1.1 Europe Infrared Lamps Sales by Country (2019-2024)
 - 7.1.2 Europe Infrared Lamps Revenue by Country (2019-2024)
- 7.2 Europe Infrared Lamps Sales by Type
- 7.3 Europe Infrared Lamps Sales by Application
- 7.4 Germany
- 7.5 France
- 7.6 UK
- 7.7 Italy
- 7.8 Russia

8 MIDDLE EAST & AFRICA

- 8.1 Middle East & Africa Infrared Lamps by Country
 - 8.1.1 Middle East & Africa Infrared Lamps Sales by Country (2019-2024)
 - 8.1.2 Middle East & Africa Infrared Lamps Revenue by Country (2019-2024)
- 8.2 Middle East & Africa Infrared Lamps Sales by Type
- 8.3 Middle East & Africa Infrared Lamps Sales by Application
- 8.4 Egypt



- 8.5 South Africa
- 8.6 Israel
- 8.7 Turkey
- 8.8 GCC Countries

9 MARKET DRIVERS, CHALLENGES AND TRENDS

- 9.1 Market Drivers & Growth Opportunities
- 9.2 Market Challenges & Risks
- 9.3 Industry Trends

10 MANUFACTURING COST STRUCTURE ANALYSIS

- 10.1 Raw Material and Suppliers
- 10.2 Manufacturing Cost Structure Analysis of Infrared Lamps
- 10.3 Manufacturing Process Analysis of Infrared Lamps
- 10.4 Industry Chain Structure of Infrared Lamps

11 MARKETING, DISTRIBUTORS AND CUSTOMER

- 11.1 Sales Channel
 - 11.1.1 Direct Channels
 - 11.1.2 Indirect Channels
- 11.2 Infrared Lamps Distributors
- 11.3 Infrared Lamps Customer

12 WORLD FORECAST REVIEW FOR INFRARED LAMPS BY GEOGRAPHIC REGION

- 12.1 Global Infrared Lamps Market Size Forecast by Region
 - 12.1.1 Global Infrared Lamps Forecast by Region (2025-2030)
- 12.1.2 Global Infrared Lamps Annual Revenue Forecast by Region (2025-2030)
- 12.2 Americas Forecast by Country
- 12.3 APAC Forecast by Region
- 12.4 Europe Forecast by Country
- 12.5 Middle East & Africa Forecast by Country
- 12.6 Global Infrared Lamps Forecast by Type
- 12.7 Global Infrared Lamps Forecast by Application



13 KEY PLAYERS ANALYSIS

	$\overline{}$							
1	٦.	. 1	к	\cap	ın	ล	П	re

- 13.1.1 Bionaire Company Information
- 13.1.2 Bionaire Infrared Lamps Product Portfolios and Specifications
- 13.1.3 Bionaire Infrared Lamps Sales, Revenue, Price and Gross Margin (2019-2024)
- 13.1.4 Bionaire Main Business Overview
- 13.1.5 Bionaire Latest Developments
- 13.2 Dr Infrared Heater
 - 13.2.1 Dr Infrared Heater Company Information
 - 13.2.2 Dr Infrared Heater Infrared Lamps Product Portfolios and Specifications
- 13.2.3 Dr Infrared Heater Infrared Lamps Sales, Revenue, Price and Gross Margin (2019-2024)
 - 13.2.4 Dr Infrared Heater Main Business Overview
 - 13.2.5 Dr Infrared Heater Latest Developments
- 13.3 Duraflame
 - 13.3.1 Duraflame Company Information
 - 13.3.2 Duraflame Infrared Lamps Product Portfolios and Specifications
- 13.3.3 Duraflame Infrared Lamps Sales, Revenue, Price and Gross Margin (2019-2024)
 - 13.3.4 Duraflame Main Business Overview
 - 13.3.5 Duraflame Latest Developments
- 13.4 Honeywell
 - 13.4.1 Honeywell Company Information
 - 13.4.2 Honeywell Infrared Lamps Product Portfolios and Specifications
- 13.4.3 Honeywell Infrared Lamps Sales, Revenue, Price and Gross Margin (2019-2024)
 - 13.4.4 Honeywell Main Business Overview
 - 13.4.5 Honeywell Latest Developments
- 13.5 Lifesmart
 - 13.5.1 Lifesmart Company Information
 - 13.5.2 Lifesmart Infrared Lamps Product Portfolios and Specifications
 - 13.5.3 Lifesmart Infrared Lamps Sales, Revenue, Price and Gross Margin (2019-2024)
 - 13.5.4 Lifesmart Main Business Overview
 - 13.5.5 Lifesmart Latest Developments
- 13.6 Comfort Zone
 - 13.6.1 Comfort Zone Company Information
- 13.6.2 Comfort Zone Infrared Lamps Product Portfolios and Specifications
- 13.6.3 Comfort Zone Infrared Lamps Sales, Revenue, Price and Gross Margin



(2019-2024)

- 13.6.4 Comfort Zone Main Business Overview
- 13.6.5 Comfort Zone Latest Developments
- 13.7 Thermablaster
 - 13.7.1 Thermablaster Company Information
 - 13.7.2 Thermablaster Infrared Lamps Product Portfolios and Specifications
- 13.7.3 Thermablaster Infrared Lamps Sales, Revenue, Price and Gross Margin (2019-2024)
 - 13.7.4 Thermablaster Main Business Overview
 - 13.7.5 Thermablaster Latest Developments
- 13.8 PROTHERM
 - 13.8.1 PROTHERM Company Information
 - 13.8.2 PROTHERM Infrared Lamps Product Portfolios and Specifications
- 13.8.3 PROTHERM Infrared Lamps Sales, Revenue, Price and Gross Margin (2019-2024)
- 13.8.4 PROTHERM Main Business Overview
- 13.8.5 PROTHERM Latest Developments
- 13.9 HEATSAIL
 - 13.9.1 HEATSAIL Company Information
 - 13.9.2 HEATSAIL Infrared Lamps Product Portfolios and Specifications
- 13.9.3 HEATSAIL Infrared Lamps Sales, Revenue, Price and Gross Margin (2019-2024)
 - 13.9.4 HEATSAIL Main Business Overview
 - 13.9.5 HEATSAIL Latest Developments
- 13.10 Beurer GmbH
 - 13.10.1 Beurer GmbH Company Information
 - 13.10.2 Beurer GmbH Infrared Lamps Product Portfolios and Specifications
- 13.10.3 Beurer GmbH Infrared Lamps Sales, Revenue, Price and Gross Margin (2019-2024)
 - 13.10.4 Beurer GmbH Main Business Overview
 - 13.10.5 Beurer GmbH Latest Developments

14 RESEARCH FINDINGS AND CONCLUSION



List Of Tables

LIST OF TABLES

- Table 1. Infrared Lamps Annual Sales CAGR by Geographic Region (2019, 2023 &
- 2030) & (\$ millions)
- Table 2. Infrared Lamps Annual Sales CAGR by Country/Region (2019, 2023 & 2030) & (\$ millions)
- Table 3. Major Players of Near Infrared
- Table 4. Major Players of Medium Infrared
- Table 5. Major Players of Far Infrared
- Table 6. Global Infrared Lamps Sales by Type (2019-2024) & (K Units)
- Table 7. Global Infrared Lamps Sales Market Share by Type (2019-2024)
- Table 8. Global Infrared Lamps Revenue by Type (2019-2024) & (\$ million)
- Table 9. Global Infrared Lamps Revenue Market Share by Type (2019-2024)
- Table 10. Global Infrared Lamps Sale Price by Type (2019-2024) & (USD/Unit)
- Table 11. Global Infrared Lamps Sales by Application (2019-2024) & (K Units)
- Table 12. Global Infrared Lamps Sales Market Share by Application (2019-2024)
- Table 13. Global Infrared Lamps Revenue by Application (2019-2024)
- Table 14. Global Infrared Lamps Revenue Market Share by Application (2019-2024)
- Table 15. Global Infrared Lamps Sale Price by Application (2019-2024) & (USD/Unit)
- Table 16. Global Infrared Lamps Sales by Company (2019-2024) & (K Units)
- Table 17. Global Infrared Lamps Sales Market Share by Company (2019-2024)
- Table 18. Global Infrared Lamps Revenue by Company (2019-2024) (\$ Millions)
- Table 19. Global Infrared Lamps Revenue Market Share by Company (2019-2024)
- Table 20. Global Infrared Lamps Sale Price by Company (2019-2024) & (USD/Unit)
- Table 21. Key Manufacturers Infrared Lamps Producing Area Distribution and Sales Area
- Table 22. Players Infrared Lamps Products Offered
- Table 23. Infrared Lamps Concentration Ratio (CR3, CR5 and CR10) & (2019-2024)
- Table 24. New Products and Potential Entrants
- Table 25. Mergers & Acquisitions, Expansion
- Table 26. Global Infrared Lamps Sales by Geographic Region (2019-2024) & (K Units)
- Table 27. Global Infrared Lamps Sales Market Share Geographic Region (2019-2024)
- Table 28. Global Infrared Lamps Revenue by Geographic Region (2019-2024) & (\$ millions)
- Table 29. Global Infrared Lamps Revenue Market Share by Geographic Region (2019-2024)
- Table 30. Global Infrared Lamps Sales by Country/Region (2019-2024) & (K Units)



- Table 31. Global Infrared Lamps Sales Market Share by Country/Region (2019-2024)
- Table 32. Global Infrared Lamps Revenue by Country/Region (2019-2024) & (\$ millions)
- Table 33. Global Infrared Lamps Revenue Market Share by Country/Region (2019-2024)
- Table 34. Americas Infrared Lamps Sales by Country (2019-2024) & (K Units)
- Table 35. Americas Infrared Lamps Sales Market Share by Country (2019-2024)
- Table 36. Americas Infrared Lamps Revenue by Country (2019-2024) & (\$ Millions)
- Table 37. Americas Infrared Lamps Revenue Market Share by Country (2019-2024)
- Table 38. Americas Infrared Lamps Sales by Type (2019-2024) & (K Units)
- Table 39. Americas Infrared Lamps Sales by Application (2019-2024) & (K Units)
- Table 40. APAC Infrared Lamps Sales by Region (2019-2024) & (K Units)
- Table 41. APAC Infrared Lamps Sales Market Share by Region (2019-2024)
- Table 42. APAC Infrared Lamps Revenue by Region (2019-2024) & (\$ Millions)
- Table 43. APAC Infrared Lamps Revenue Market Share by Region (2019-2024)
- Table 44. APAC Infrared Lamps Sales by Type (2019-2024) & (K Units)
- Table 45. APAC Infrared Lamps Sales by Application (2019-2024) & (K Units)
- Table 46. Europe Infrared Lamps Sales by Country (2019-2024) & (K Units)
- Table 47. Europe Infrared Lamps Sales Market Share by Country (2019-2024)
- Table 48. Europe Infrared Lamps Revenue by Country (2019-2024) & (\$ Millions)
- Table 49. Europe Infrared Lamps Revenue Market Share by Country (2019-2024)
- Table 50. Europe Infrared Lamps Sales by Type (2019-2024) & (K Units)
- Table 51. Europe Infrared Lamps Sales by Application (2019-2024) & (K Units)
- Table 52. Middle East & Africa Infrared Lamps Sales by Country (2019-2024) & (K Units)
- Table 53. Middle East & Africa Infrared Lamps Sales Market Share by Country (2019-2024)
- Table 54. Middle East & Africa Infrared Lamps Revenue by Country (2019-2024) & (\$ Millions)
- Table 55. Middle East & Africa Infrared Lamps Revenue Market Share by Country (2019-2024)
- Table 56. Middle East & Africa Infrared Lamps Sales by Type (2019-2024) & (K Units)
- Table 57. Middle East & Africa Infrared Lamps Sales by Application (2019-2024) & (K Units)
- Table 58. Key Market Drivers & Growth Opportunities of Infrared Lamps
- Table 59. Key Market Challenges & Risks of Infrared Lamps
- Table 60. Key Industry Trends of Infrared Lamps
- Table 61. Infrared Lamps Raw Material
- Table 62. Key Suppliers of Raw Materials
- Table 63. Infrared Lamps Distributors List



- Table 64. Infrared Lamps Customer List
- Table 65. Global Infrared Lamps Sales Forecast by Region (2025-2030) & (K Units)
- Table 66. Global Infrared Lamps Revenue Forecast by Region (2025-2030) & (\$ millions)
- Table 67. Americas Infrared Lamps Sales Forecast by Country (2025-2030) & (K Units)
- Table 68. Americas Infrared Lamps Revenue Forecast by Country (2025-2030) & (\$ millions)
- Table 69. APAC Infrared Lamps Sales Forecast by Region (2025-2030) & (K Units)
- Table 70. APAC Infrared Lamps Revenue Forecast by Region (2025-2030) & (\$ millions)
- Table 71. Europe Infrared Lamps Sales Forecast by Country (2025-2030) & (K Units)
- Table 72. Europe Infrared Lamps Revenue Forecast by Country (2025-2030) & (\$ millions)
- Table 73. Middle East & Africa Infrared Lamps Sales Forecast by Country (2025-2030) & (K Units)
- Table 74. Middle East & Africa Infrared Lamps Revenue Forecast by Country (2025-2030) & (\$ millions)
- Table 75. Global Infrared Lamps Sales Forecast by Type (2025-2030) & (K Units)
- Table 76. Global Infrared Lamps Revenue Forecast by Type (2025-2030) & (\$ Millions)
- Table 77. Global Infrared Lamps Sales Forecast by Application (2025-2030) & (K Units)
- Table 78. Global Infrared Lamps Revenue Forecast by Application (2025-2030) & (\$ Millions)
- Table 79. Bionaire Basic Information, Infrared Lamps Manufacturing Base, Sales Area and Its Competitors
- Table 80. Bionaire Infrared Lamps Product Portfolios and Specifications
- Table 81. Bionaire Infrared Lamps Sales (K Units), Revenue (\$ Million), Price (USD/Unit) and Gross Margin (2019-2024)
- Table 82. Bionaire Main Business
- Table 83. Bionaire Latest Developments
- Table 84. Dr Infrared Heater Basic Information, Infrared Lamps Manufacturing Base, Sales Area and Its Competitors
- Table 85. Dr Infrared Heater Infrared Lamps Product Portfolios and Specifications
- Table 86. Dr Infrared Heater Infrared Lamps Sales (K Units), Revenue (\$ Million), Price (USD/Unit) and Gross Margin (2019-2024)
- Table 87. Dr Infrared Heater Main Business
- Table 88. Dr Infrared Heater Latest Developments
- Table 89. Duraflame Basic Information, Infrared Lamps Manufacturing Base, Sales Area and Its Competitors
- Table 90. Duraflame Infrared Lamps Product Portfolios and Specifications



Table 91. Duraflame Infrared Lamps Sales (K Units), Revenue (\$ Million), Price (USD/Unit) and Gross Margin (2019-2024)

Table 92. Duraflame Main Business

Table 93. Duraflame Latest Developments

Table 94. Honeywell Basic Information, Infrared Lamps Manufacturing Base, Sales Area and Its Competitors

Table 95. Honeywell Infrared Lamps Product Portfolios and Specifications

Table 96. Honeywell Infrared Lamps Sales (K Units), Revenue (\$ Million), Price

(USD/Unit) and Gross Margin (2019-2024)

Table 97. Honeywell Main Business

Table 98. Honeywell Latest Developments

Table 99. Lifesmart Basic Information, Infrared Lamps Manufacturing Base, Sales Area and Its Competitors

Table 100. Lifesmart Infrared Lamps Product Portfolios and Specifications

Table 101. Lifesmart Infrared Lamps Sales (K Units), Revenue (\$ Million), Price (USD/Unit) and Gross Margin (2019-2024)

Table 102. Lifesmart Main Business

Table 103. Lifesmart Latest Developments

Table 104. Comfort Zone Basic Information, Infrared Lamps Manufacturing Base, Sales Area and Its Competitors

Table 105. Comfort Zone Infrared Lamps Product Portfolios and Specifications

Table 106. Comfort Zone Infrared Lamps Sales (K Units), Revenue (\$ Million), Price (USD/Unit) and Gross Margin (2019-2024)

Table 107. Comfort Zone Main Business

Table 108. Comfort Zone Latest Developments

Table 109. Thermablaster Basic Information, Infrared Lamps Manufacturing Base, Sales Area and Its Competitors

Table 110. Thermablaster Infrared Lamps Product Portfolios and Specifications

Table 111. Thermablaster Infrared Lamps Sales (K Units), Revenue (\$ Million), Price (USD/Unit) and Gross Margin (2019-2024)

Table 112. Thermablaster Main Business

Table 113. Thermablaster Latest Developments

Table 114. PROTHERM Basic Information, Infrared Lamps Manufacturing Base, Sales Area and Its Competitors

Table 115. PROTHERM Infrared Lamps Product Portfolios and Specifications

Table 116. PROTHERM Infrared Lamps Sales (K Units), Revenue (\$ Million), Price

(USD/Unit) and Gross Margin (2019-2024)

Table 117. PROTHERM Main Business

Table 118. PROTHERM Latest Developments



Table 119. HEATSAIL Basic Information, Infrared Lamps Manufacturing Base, Sales Area and Its Competitors

Table 120. HEATSAIL Infrared Lamps Product Portfolios and Specifications

Table 121. HEATSAIL Infrared Lamps Sales (K Units), Revenue (\$ Million), Price (USD/Unit) and Gross Margin (2019-2024)

Table 122. HEATSAIL Main Business

Table 123. HEATSAIL Latest Developments

Table 124. Beurer GmbH Basic Information, Infrared Lamps Manufacturing Base, Sales Area and Its Competitors

Table 125. Beurer GmbH Infrared Lamps Product Portfolios and Specifications

Table 126. Beurer GmbH Infrared Lamps Sales (K Units), Revenue (\$ Million), Price (USD/Unit) and Gross Margin (2019-2024)

Table 127. Beurer GmbH Main Business

Table 128. Beurer GmbH Latest Developments



List Of Figures

LIST OF FIGURES

- Figure 1. Picture of Infrared Lamps
- Figure 2. Infrared Lamps Report Years Considered
- Figure 3. Research Objectives
- Figure 4. Research Methodology
- Figure 5. Research Process and Data Source
- Figure 6. Global Infrared Lamps Sales Growth Rate 2019-2030 (K Units)
- Figure 7. Global Infrared Lamps Revenue Growth Rate 2019-2030 (\$ Millions)
- Figure 8. Infrared Lamps Sales by Region (2019, 2023 & 2030) & (\$ Millions)
- Figure 9. Product Picture of Near Infrared
- Figure 10. Product Picture of Medium Infrared
- Figure 11. Product Picture of Far Infrared
- Figure 12. Global Infrared Lamps Sales Market Share by Type in 2023
- Figure 13. Global Infrared Lamps Revenue Market Share by Type (2019-2024)
- Figure 14. Infrared Lamps Consumed in Outdoor
- Figure 15. Global Infrared Lamps Market: Outdoor (2019-2024) & (K Units)
- Figure 16. Infrared Lamps Consumed in Indoor
- Figure 17. Global Infrared Lamps Market: Indoor (2019-2024) & (K Units)
- Figure 18. Global Infrared Lamps Sales Market Share by Application (2023)
- Figure 19. Global Infrared Lamps Revenue Market Share by Application in 2023
- Figure 20. Infrared Lamps Sales Market by Company in 2023 (K Units)
- Figure 21. Global Infrared Lamps Sales Market Share by Company in 2023
- Figure 22. Infrared Lamps Revenue Market by Company in 2023 (\$ Million)
- Figure 23. Global Infrared Lamps Revenue Market Share by Company in 2023
- Figure 24. Global Infrared Lamps Sales Market Share by Geographic Region (2019-2024)
- Figure 25. Global Infrared Lamps Revenue Market Share by Geographic Region in 2023
- Figure 26. Americas Infrared Lamps Sales 2019-2024 (K Units)
- Figure 27. Americas Infrared Lamps Revenue 2019-2024 (\$ Millions)
- Figure 28. APAC Infrared Lamps Sales 2019-2024 (K Units)
- Figure 29. APAC Infrared Lamps Revenue 2019-2024 (\$ Millions)
- Figure 30. Europe Infrared Lamps Sales 2019-2024 (K Units)
- Figure 31. Europe Infrared Lamps Revenue 2019-2024 (\$ Millions)
- Figure 32. Middle East & Africa Infrared Lamps Sales 2019-2024 (K Units)
- Figure 33. Middle East & Africa Infrared Lamps Revenue 2019-2024 (\$ Millions)



- Figure 34. Americas Infrared Lamps Sales Market Share by Country in 2023
- Figure 35. Americas Infrared Lamps Revenue Market Share by Country in 2023
- Figure 36. Americas Infrared Lamps Sales Market Share by Type (2019-2024)
- Figure 37. Americas Infrared Lamps Sales Market Share by Application (2019-2024)
- Figure 38. United States Infrared Lamps Revenue Growth 2019-2024 (\$ Millions)
- Figure 39. Canada Infrared Lamps Revenue Growth 2019-2024 (\$ Millions)
- Figure 40. Mexico Infrared Lamps Revenue Growth 2019-2024 (\$ Millions)
- Figure 41. Brazil Infrared Lamps Revenue Growth 2019-2024 (\$ Millions)
- Figure 42. APAC Infrared Lamps Sales Market Share by Region in 2023
- Figure 43. APAC Infrared Lamps Revenue Market Share by Regions in 2023
- Figure 44. APAC Infrared Lamps Sales Market Share by Type (2019-2024)
- Figure 45. APAC Infrared Lamps Sales Market Share by Application (2019-2024)
- Figure 46. China Infrared Lamps Revenue Growth 2019-2024 (\$ Millions)
- Figure 47. Japan Infrared Lamps Revenue Growth 2019-2024 (\$ Millions)
- Figure 48. South Korea Infrared Lamps Revenue Growth 2019-2024 (\$ Millions)
- Figure 49. Southeast Asia Infrared Lamps Revenue Growth 2019-2024 (\$ Millions)
- Figure 50. India Infrared Lamps Revenue Growth 2019-2024 (\$ Millions)
- Figure 51. Australia Infrared Lamps Revenue Growth 2019-2024 (\$ Millions)
- Figure 52. China Taiwan Infrared Lamps Revenue Growth 2019-2024 (\$ Millions)
- Figure 53. Europe Infrared Lamps Sales Market Share by Country in 2023
- Figure 54. Europe Infrared Lamps Revenue Market Share by Country in 2023
- Figure 55. Europe Infrared Lamps Sales Market Share by Type (2019-2024)
- Figure 56. Europe Infrared Lamps Sales Market Share by Application (2019-2024)
- Figure 57. Germany Infrared Lamps Revenue Growth 2019-2024 (\$ Millions)
- Figure 58. France Infrared Lamps Revenue Growth 2019-2024 (\$ Millions)
- Figure 59. UK Infrared Lamps Revenue Growth 2019-2024 (\$ Millions)
- Figure 60. Italy Infrared Lamps Revenue Growth 2019-2024 (\$ Millions)
- Figure 61. Russia Infrared Lamps Revenue Growth 2019-2024 (\$ Millions)
- Figure 62. Middle East & Africa Infrared Lamps Sales Market Share by Country in 2023
- Figure 63. Middle East & Africa Infrared Lamps Revenue Market Share by Country in 2023
- Figure 64. Middle East & Africa Infrared Lamps Sales Market Share by Type (2019-2024)
- Figure 65. Middle East & Africa Infrared Lamps Sales Market Share by Application (2019-2024)
- Figure 66. Egypt Infrared Lamps Revenue Growth 2019-2024 (\$ Millions)
- Figure 67. South Africa Infrared Lamps Revenue Growth 2019-2024 (\$ Millions)
- Figure 68. Israel Infrared Lamps Revenue Growth 2019-2024 (\$ Millions)
- Figure 69. Turkey Infrared Lamps Revenue Growth 2019-2024 (\$ Millions)



- Figure 70. GCC Country Infrared Lamps Revenue Growth 2019-2024 (\$ Millions)
- Figure 71. Manufacturing Cost Structure Analysis of Infrared Lamps in 2023
- Figure 72. Manufacturing Process Analysis of Infrared Lamps
- Figure 73. Industry Chain Structure of Infrared Lamps
- Figure 74. Channels of Distribution
- Figure 75. Global Infrared Lamps Sales Market Forecast by Region (2025-2030)
- Figure 76. Global Infrared Lamps Revenue Market Share Forecast by Region (2025-2030)
- Figure 77. Global Infrared Lamps Sales Market Share Forecast by Type (2025-2030)
- Figure 78. Global Infrared Lamps Revenue Market Share Forecast by Type (2025-2030)
- Figure 79. Global Infrared Lamps Sales Market Share Forecast by Application (2025-2030)
- Figure 80. Global Infrared Lamps Revenue Market Share Forecast by Application (2025-2030)



I would like to order

Product name: Global Infrared Lamps Market Growth 2024-2030

Product link: https://marketpublishers.com/r/GBAE300EE79DEN.html

Price: US\$ 3,660.00 (Single User License / Electronic Delivery)

If you want to order Corporate License or Hard Copy, please, contact our Customer

Service:

info@marketpublishers.com

Payment

First name:

To pay by Credit Card (Visa, MasterCard, American Express, PayPal), please, click button on product page https://marketpublishers.com/r/GBAE300EE79DEN.html

To pay by Wire Transfer, please, fill in your contact details in the form below:

Last name:					
Email:					
Company:					
Address:					
City:					
Zip code:					
Country:					
Tel:					
Fax:					
Your message:					
	**All fields are required				
	Custumer signature				

To place an order via fax simply print this form, fill in the information below and fax the completed form to +44 20 7900 3970

& Conditions at https://marketpublishers.com/docs/terms.html

Please, note that by ordering from marketpublishers.com you are agreeing to our Terms