

Global Industrial Vacuum for Woodworking Market Growth 2024-2030

https://marketpublishers.com/r/GB6381E6A8DFEN.html

Date: February 2024

Pages: 109

Price: US\$ 3,660.00 (Single User License)

ID: GB6381E6A8DFEN

Abstracts

The report requires updating with new data and is sent in 48 hours after order is placed.

According to our LPI (LP Information) latest study, the global Industrial Vacuum for Woodworking market size was valued at US\$ million in 2023. With growing demand in downstream market, the Industrial Vacuum for Woodworking is forecast to a readjusted size of US\$ million by 2030 with a CAGR of % during review period.

The research report highlights the growth potential of the global Industrial Vacuum for Woodworking market. Industrial Vacuum for Woodworking are expected to show stable growth in the future market. However, product differentiation, reducing costs, and supply chain optimization remain crucial for the widespread adoption of Industrial Vacuum for Woodworking. Market players need to invest in research and development, forge strategic partnerships, and align their offerings with evolving consumer preferences to capitalize on the immense opportunities presented by the Industrial Vacuum for Woodworking market.

Key Features:

The report on Industrial Vacuum for Woodworking market reflects various aspects and provide valuable insights into the industry.

Market Size and Growth: The research report provide an overview of the current size and growth of the Industrial Vacuum for Woodworking market. It may include historical data, market segmentation by Type (e.g., ?5 HP, ?5 HP), and regional breakdowns.

Market Drivers and Challenges: The report can identify and analyse the factors driving



the growth of the Industrial Vacuum for Woodworking market, such as government regulations, environmental concerns, technological advancements, and changing consumer preferences. It can also highlight the challenges faced by the industry, including infrastructure limitations, range anxiety, and high upfront costs.

Competitive Landscape: The research report provides analysis of the competitive landscape within the Industrial Vacuum for Woodworking market. It includes profiles of key players, their market share, strategies, and product offerings. The report can also highlight emerging players and their potential impact on the market.

Technological Developments: The research report can delve into the latest technological developments in the Industrial Vacuum for Woodworking industry. This include advancements in Industrial Vacuum for Woodworking technology, Industrial Vacuum for Woodworking new entrants, Industrial Vacuum for Woodworking new investment, and other innovations that are shaping the future of Industrial Vacuum for Woodworking.

Downstream Procumbent Preference: The report can shed light on customer procumbent behaviour and adoption trends in the Industrial Vacuum for Woodworking market. It includes factors influencing customer ' purchasing decisions, preferences for Industrial Vacuum for Woodworking product.

Government Policies and Incentives: The research report analyse the impact of government policies and incentives on the Industrial Vacuum for Woodworking market. This may include an assessment of regulatory frameworks, subsidies, tax incentives, and other measures aimed at promoting Industrial Vacuum for Woodworking market. The report also evaluates the effectiveness of these policies in driving market growth.

Environmental Impact and Sustainability: The research report assess the environmental impact and sustainability aspects of the Industrial Vacuum for Woodworking market.

Market Forecasts and Future Outlook: Based on the analysis conducted, the research report provide market forecasts and outlook for the Industrial Vacuum for Woodworking industry. This includes projections of market size, growth rates, regional trends, and predictions on technological advancements and policy developments.

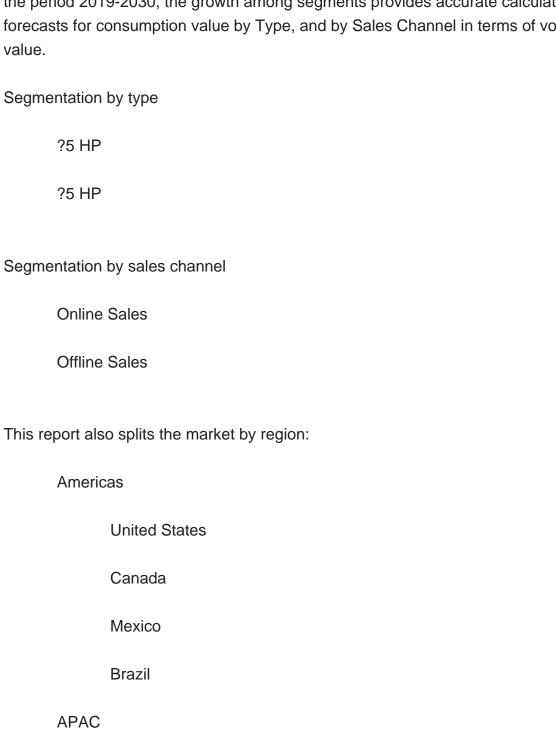
Recommendations and Opportunities: The report conclude with recommendations for industry stakeholders, policymakers, and investors. It highlights potential opportunities for market players to capitalize on emerging trends, overcome challenges, and



contribute to the growth and development of the Industrial Vacuum for Woodworking market.

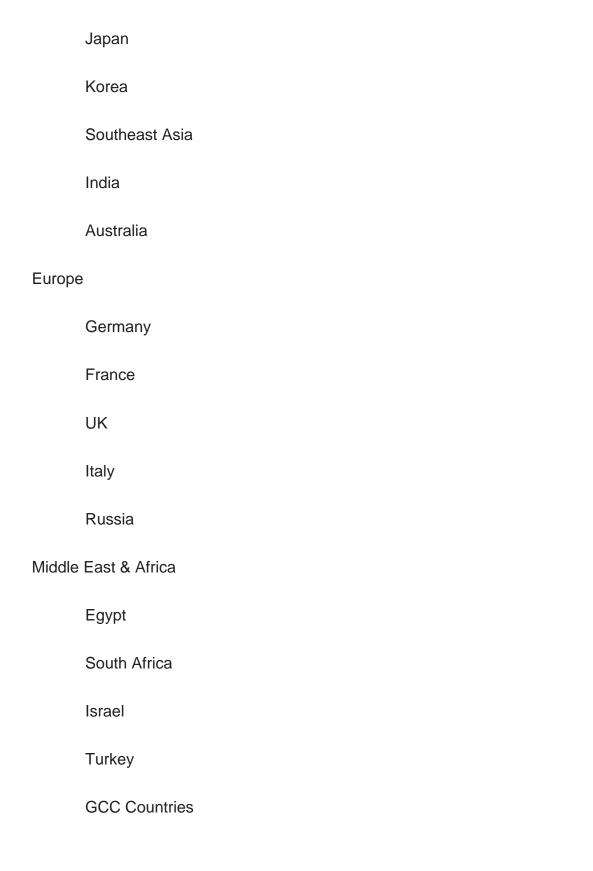
Market Segmentation:

Industrial Vacuum for Woodworking market is split by Type and by Sales Channel. For the period 2019-2030, the growth among segments provides accurate calculations and forecasts for consumption value by Type, and by Sales Channel in terms of volume and



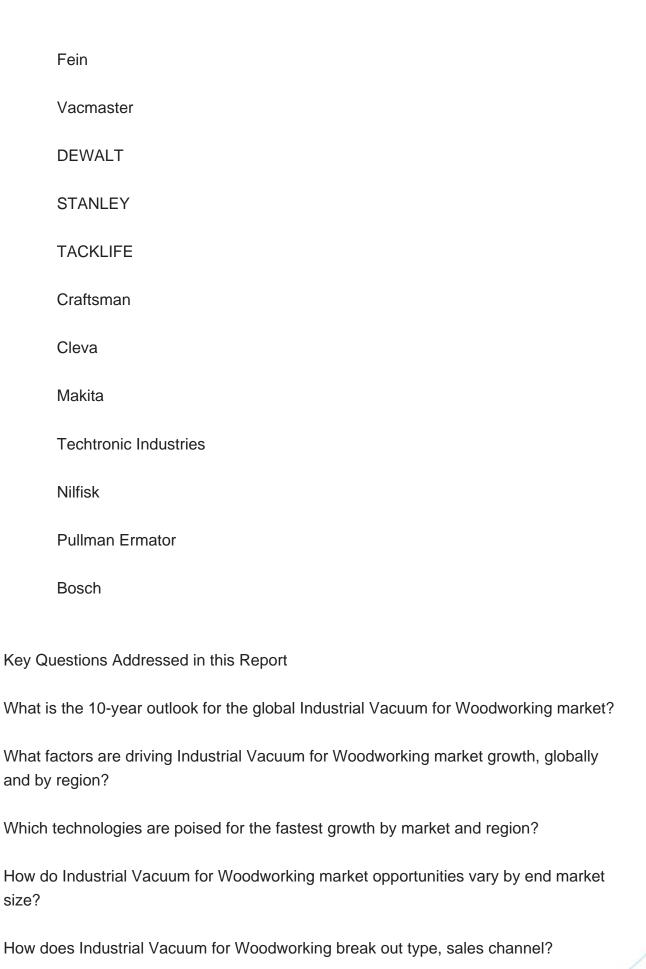
China





The below companies that are profiled have been selected based on inputs gathered from primary experts and analyzing the company's coverage, product portfolio, its market penetration.







Contents

1 SCOPE OF THE REPORT

- 1.1 Market Introduction
- 1.2 Years Considered
- 1.3 Research Objectives
- 1.4 Market Research Methodology
- 1.5 Research Process and Data Source
- 1.6 Economic Indicators
- 1.7 Currency Considered
- 1.8 Market Estimation Caveats

2 EXECUTIVE SUMMARY

- 2.1 World Market Overview
 - 2.1.1 Global Industrial Vacuum for Woodworking Annual Sales 2019-2030
- 2.1.2 World Current & Future Analysis for Industrial Vacuum for Woodworking by Geographic Region, 2019, 2023 & 2030
- 2.1.3 World Current & Future Analysis for Industrial Vacuum for Woodworking by Country/Region, 2019, 2023 & 2030
- 2.2 Industrial Vacuum for Woodworking Segment by Type
 - 2.2.1 ?5 HP
 - 2.2.2 ?5 HP
- 2.3 Industrial Vacuum for Woodworking Sales by Type
- 2.3.1 Global Industrial Vacuum for Woodworking Sales Market Share by Type (2019-2024)
- 2.3.2 Global Industrial Vacuum for Woodworking Revenue and Market Share by Type (2019-2024)
- 2.3.3 Global Industrial Vacuum for Woodworking Sale Price by Type (2019-2024)
- 2.4 Industrial Vacuum for Woodworking Segment by Sales Channel
 - 2.4.1 Online Sales
 - 2.4.2 Offline Sales
- 2.5 Industrial Vacuum for Woodworking Sales by Sales Channel
- 2.5.1 Global Industrial Vacuum for Woodworking Sale Market Share by Sales Channel (2019-2024)
- 2.5.2 Global Industrial Vacuum for Woodworking Revenue and Market Share by Sales Channel (2019-2024)
- 2.5.3 Global Industrial Vacuum for Woodworking Sale Price by Sales Channel



(2019-2024)

3 GLOBAL INDUSTRIAL VACUUM FOR WOODWORKING BY COMPANY

- 3.1 Global Industrial Vacuum for Woodworking Breakdown Data by Company
- 3.1.1 Global Industrial Vacuum for Woodworking Annual Sales by Company (2019-2024)
- 3.1.2 Global Industrial Vacuum for Woodworking Sales Market Share by Company (2019-2024)
- 3.2 Global Industrial Vacuum for Woodworking Annual Revenue by Company (2019-2024)
 - 3.2.1 Global Industrial Vacuum for Woodworking Revenue by Company (2019-2024)
- 3.2.2 Global Industrial Vacuum for Woodworking Revenue Market Share by Company (2019-2024)
- 3.3 Global Industrial Vacuum for Woodworking Sale Price by Company
- 3.4 Key Manufacturers Industrial Vacuum for Woodworking Producing Area Distribution, Sales Area, Product Type
- 3.4.1 Key Manufacturers Industrial Vacuum for Woodworking Product Location Distribution
- 3.4.2 Players Industrial Vacuum for Woodworking Products Offered
- 3.5 Market Concentration Rate Analysis
 - 3.5.1 Competition Landscape Analysis
 - 3.5.2 Concentration Ratio (CR3, CR5 and CR10) & (2019-2024)
- 3.6 New Products and Potential Entrants
- 3.7 Mergers & Acquisitions, Expansion

4 WORLD HISTORIC REVIEW FOR INDUSTRIAL VACUUM FOR WOODWORKING BY GEOGRAPHIC REGION

- 4.1 World Historic Industrial Vacuum for Woodworking Market Size by Geographic Region (2019-2024)
- 4.1.1 Global Industrial Vacuum for Woodworking Annual Sales by Geographic Region (2019-2024)
- 4.1.2 Global Industrial Vacuum for Woodworking Annual Revenue by Geographic Region (2019-2024)
- 4.2 World Historic Industrial Vacuum for Woodworking Market Size by Country/Region (2019-2024)
- 4.2.1 Global Industrial Vacuum for Woodworking Annual Sales by Country/Region (2019-2024)



- 4.2.2 Global Industrial Vacuum for Woodworking Annual Revenue by Country/Region (2019-2024)
- 4.3 Americas Industrial Vacuum for Woodworking Sales Growth
- 4.4 APAC Industrial Vacuum for Woodworking Sales Growth
- 4.5 Europe Industrial Vacuum for Woodworking Sales Growth
- 4.6 Middle East & Africa Industrial Vacuum for Woodworking Sales Growth

5 AMERICAS

- 5.1 Americas Industrial Vacuum for Woodworking Sales by Country
 - 5.1.1 Americas Industrial Vacuum for Woodworking Sales by Country (2019-2024)
- 5.1.2 Americas Industrial Vacuum for Woodworking Revenue by Country (2019-2024)
- 5.2 Americas Industrial Vacuum for Woodworking Sales by Type
- 5.3 Americas Industrial Vacuum for Woodworking Sales by Sales Channel
- 5.4 United States
- 5.5 Canada
- 5.6 Mexico
- 5.7 Brazil

6 APAC

- 6.1 APAC Industrial Vacuum for Woodworking Sales by Region
 - 6.1.1 APAC Industrial Vacuum for Woodworking Sales by Region (2019-2024)
- 6.1.2 APAC Industrial Vacuum for Woodworking Revenue by Region (2019-2024)
- 6.2 APAC Industrial Vacuum for Woodworking Sales by Type
- 6.3 APAC Industrial Vacuum for Woodworking Sales by Sales Channel
- 6.4 China
- 6.5 Japan
- 6.6 South Korea
- 6.7 Southeast Asia
- 6.8 India
- 6.9 Australia
- 6.10 China Taiwan

7 EUROPE

- 7.1 Europe Industrial Vacuum for Woodworking by Country
- 7.1.1 Europe Industrial Vacuum for Woodworking Sales by Country (2019-2024)
- 7.1.2 Europe Industrial Vacuum for Woodworking Revenue by Country (2019-2024)



- 7.2 Europe Industrial Vacuum for Woodworking Sales by Type
- 7.3 Europe Industrial Vacuum for Woodworking Sales by Sales Channel
- 7.4 Germany
- 7.5 France
- 7.6 UK
- 7.7 Italy
- 7.8 Russia

8 MIDDLE EAST & AFRICA

- 8.1 Middle East & Africa Industrial Vacuum for Woodworking by Country
- 8.1.1 Middle East & Africa Industrial Vacuum for Woodworking Sales by Country (2019-2024)
- 8.1.2 Middle East & Africa Industrial Vacuum for Woodworking Revenue by Country (2019-2024)
- 8.2 Middle East & Africa Industrial Vacuum for Woodworking Sales by Type
- 8.3 Middle East & Africa Industrial Vacuum for Woodworking Sales by Sales Channel
- 8.4 Egypt
- 8.5 South Africa
- 8.6 Israel
- 8.7 Turkey
- 8.8 GCC Countries

9 MARKET DRIVERS, CHALLENGES AND TRENDS

- 9.1 Market Drivers & Growth Opportunities
- 9.2 Market Challenges & Risks
- 9.3 Industry Trends

10 MANUFACTURING COST STRUCTURE ANALYSIS

- 10.1 Raw Material and Suppliers
- 10.2 Manufacturing Cost Structure Analysis of Industrial Vacuum for Woodworking
- 10.3 Manufacturing Process Analysis of Industrial Vacuum for Woodworking
- 10.4 Industry Chain Structure of Industrial Vacuum for Woodworking

11 MARKETING, DISTRIBUTORS AND CUSTOMER

11.1 Sales Channel



- 11.1.1 Direct Channels
- 11.1.2 Indirect Channels
- 11.2 Industrial Vacuum for Woodworking Distributors
- 11.3 Industrial Vacuum for Woodworking Customer

12 WORLD FORECAST REVIEW FOR INDUSTRIAL VACUUM FOR WOODWORKING BY GEOGRAPHIC REGION

- 12.1 Global Industrial Vacuum for Woodworking Market Size Forecast by Region
 - 12.1.1 Global Industrial Vacuum for Woodworking Forecast by Region (2025-2030)
- 12.1.2 Global Industrial Vacuum for Woodworking Annual Revenue Forecast by Region (2025-2030)
- 12.2 Americas Forecast by Country
- 12.3 APAC Forecast by Region
- 12.4 Europe Forecast by Country
- 12.5 Middle East & Africa Forecast by Country
- 12.6 Global Industrial Vacuum for Woodworking Forecast by Type
- 12.7 Global Industrial Vacuum for Woodworking Forecast by Sales Channel

13 KEY PLAYERS ANALYSIS

- 13.1 Fein
 - 13.1.1 Fein Company Information
- 13.1.2 Fein Industrial Vacuum for Woodworking Product Portfolios and Specifications
- 13.1.3 Fein Industrial Vacuum for Woodworking Sales, Revenue, Price and Gross Margin (2019-2024)
 - 13.1.4 Fein Main Business Overview
 - 13.1.5 Fein Latest Developments
- 13.2 Vacmaster
 - 13.2.1 Vacmaster Company Information
- 13.2.2 Vacmaster Industrial Vacuum for Woodworking Product Portfolios and Specifications
- 13.2.3 Vacmaster Industrial Vacuum for Woodworking Sales, Revenue, Price and Gross Margin (2019-2024)
 - 13.2.4 Vacmaster Main Business Overview
 - 13.2.5 Vacmaster Latest Developments
- **13.3 DEWALT**
 - 13.3.1 DEWALT Company Information
 - 13.3.2 DEWALT Industrial Vacuum for Woodworking Product Portfolios and



Specifications

- 13.3.3 DEWALT Industrial Vacuum for Woodworking Sales, Revenue, Price and Gross Margin (2019-2024)
 - 13.3.4 DEWALT Main Business Overview
 - 13.3.5 DEWALT Latest Developments
- 13.4 STANLEY
 - 13.4.1 STANLEY Company Information
- 13.4.2 STANLEY Industrial Vacuum for Woodworking Product Portfolios and Specifications
- 13.4.3 STANLEY Industrial Vacuum for Woodworking Sales, Revenue, Price and Gross Margin (2019-2024)
 - 13.4.4 STANLEY Main Business Overview
 - 13.4.5 STANLEY Latest Developments
- 13.5 TACKLIFE
 - 13.5.1 TACKLIFE Company Information
- 13.5.2 TACKLIFE Industrial Vacuum for Woodworking Product Portfolios and Specifications
- 13.5.3 TACKLIFE Industrial Vacuum for Woodworking Sales, Revenue, Price and Gross Margin (2019-2024)
 - 13.5.4 TACKLIFE Main Business Overview
 - 13.5.5 TACKLIFE Latest Developments
- 13.6 Craftsman
 - 13.6.1 Craftsman Company Information
- 13.6.2 Craftsman Industrial Vacuum for Woodworking Product Portfolios and Specifications
- 13.6.3 Craftsman Industrial Vacuum for Woodworking Sales, Revenue, Price and Gross Margin (2019-2024)
 - 13.6.4 Craftsman Main Business Overview
 - 13.6.5 Craftsman Latest Developments
- 13.7 Cleva
 - 13.7.1 Cleva Company Information
 - 13.7.2 Cleva Industrial Vacuum for Woodworking Product Portfolios and Specifications
- 13.7.3 Cleva Industrial Vacuum for Woodworking Sales, Revenue, Price and Gross Margin (2019-2024)
 - 13.7.4 Cleva Main Business Overview
 - 13.7.5 Cleva Latest Developments
- 13.8 Makita
 - 13.8.1 Makita Company Information
 - 13.8.2 Makita Industrial Vacuum for Woodworking Product Portfolios and



Specifications

- 13.8.3 Makita Industrial Vacuum for Woodworking Sales, Revenue, Price and Gross Margin (2019-2024)
 - 13.8.4 Makita Main Business Overview
 - 13.8.5 Makita Latest Developments
- 13.9 Techtronic Industries
 - 13.9.1 Techtronic Industries Company Information
- 13.9.2 Techtronic Industries Industrial Vacuum for Woodworking Product Portfolios and Specifications
- 13.9.3 Techtronic Industries Industrial Vacuum for Woodworking Sales, Revenue, Price and Gross Margin (2019-2024)
 - 13.9.4 Techtronic Industries Main Business Overview
- 13.9.5 Techtronic Industries Latest Developments
- 13.10 Nilfisk
 - 13.10.1 Nilfisk Company Information
- 13.10.2 Nilfisk Industrial Vacuum for Woodworking Product Portfolios and Specifications
- 13.10.3 Nilfisk Industrial Vacuum for Woodworking Sales, Revenue, Price and Gross Margin (2019-2024)
 - 13.10.4 Nilfisk Main Business Overview
 - 13.10.5 Nilfisk Latest Developments
- 13.11 Pullman Ermator
 - 13.11.1 Pullman Ermator Company Information
- 13.11.2 Pullman Ermator Industrial Vacuum for Woodworking Product Portfolios and Specifications
- 13.11.3 Pullman Ermator Industrial Vacuum for Woodworking Sales, Revenue, Price and Gross Margin (2019-2024)
 - 13.11.4 Pullman Ermator Main Business Overview
 - 13.11.5 Pullman Ermator Latest Developments
- 13.12 Bosch
 - 13.12.1 Bosch Company Information
- 13.12.2 Bosch Industrial Vacuum for Woodworking Product Portfolios and Specifications
- 13.12.3 Bosch Industrial Vacuum for Woodworking Sales, Revenue, Price and Gross Margin (2019-2024)
 - 13.12.4 Bosch Main Business Overview
 - 13.12.5 Bosch Latest Developments

14 RESEARCH FINDINGS AND CONCLUSION







List Of Tables

LIST OF TABLES

Table 1. Industrial Vacuum for Woodworking Annual Sales CAGR by Geographic Region (2019, 2023 & 2030) & (\$ millions)

Table 2. Industrial Vacuum for Woodworking Annual Sales CAGR by Country/Region (2019, 2023 & 2030) & (\$ millions)

Table 3. Major Players of ?5 HP

Table 4. Major Players of ?5 HP

Table 5. Global Industrial Vacuum for Woodworking Sales by Type (2019-2024) & (K Units)

Table 6. Global Industrial Vacuum for Woodworking Sales Market Share by Type (2019-2024)

Table 7. Global Industrial Vacuum for Woodworking Revenue by Type (2019-2024) & (\$ million)

Table 8. Global Industrial Vacuum for Woodworking Revenue Market Share by Type (2019-2024)

Table 9. Global Industrial Vacuum for Woodworking Sale Price by Type (2019-2024) & (US\$/Unit)

Table 10. Global Industrial Vacuum for Woodworking Sales by Sales Channel (2019-2024) & (K Units)

Table 11. Global Industrial Vacuum for Woodworking Sales Market Share by Sales Channel (2019-2024)

Table 12. Global Industrial Vacuum for Woodworking Revenue by Sales Channel (2019-2024)

Table 13. Global Industrial Vacuum for Woodworking Revenue Market Share by Sales Channel (2019-2024)

Table 14. Global Industrial Vacuum for Woodworking Sale Price by Sales Channel (2019-2024) & (US\$/Unit)

Table 15. Global Industrial Vacuum for Woodworking Sales by Company (2019-2024) & (K Units)

Table 16. Global Industrial Vacuum for Woodworking Sales Market Share by Company (2019-2024)

Table 17. Global Industrial Vacuum for Woodworking Revenue by Company (2019-2024) (\$ Millions)

Table 18. Global Industrial Vacuum for Woodworking Revenue Market Share by Company (2019-2024)

Table 19. Global Industrial Vacuum for Woodworking Sale Price by Company



(2019-2024) & (US\$/Unit)

Table 20. Key Manufacturers Industrial Vacuum for Woodworking Producing Area Distribution and Sales Area

Table 21. Players Industrial Vacuum for Woodworking Products Offered

Table 22. Industrial Vacuum for Woodworking Concentration Ratio (CR3, CR5 and CR10) & (2019-2024)

Table 23. New Products and Potential Entrants

Table 24. Mergers & Acquisitions, Expansion

Table 25. Global Industrial Vacuum for Woodworking Sales by Geographic Region (2019-2024) & (K Units)

Table 26. Global Industrial Vacuum for Woodworking Sales Market Share Geographic Region (2019-2024)

Table 27. Global Industrial Vacuum for Woodworking Revenue by Geographic Region (2019-2024) & (\$ millions)

Table 28. Global Industrial Vacuum for Woodworking Revenue Market Share by Geographic Region (2019-2024)

Table 29. Global Industrial Vacuum for Woodworking Sales by Country/Region (2019-2024) & (K Units)

Table 30. Global Industrial Vacuum for Woodworking Sales Market Share by Country/Region (2019-2024)

Table 31. Global Industrial Vacuum for Woodworking Revenue by Country/Region (2019-2024) & (\$ millions)

Table 32. Global Industrial Vacuum for Woodworking Revenue Market Share by Country/Region (2019-2024)

Table 33. Americas Industrial Vacuum for Woodworking Sales by Country (2019-2024) & (K Units)

Table 34. Americas Industrial Vacuum for Woodworking Sales Market Share by Country (2019-2024)

Table 35. Americas Industrial Vacuum for Woodworking Revenue by Country (2019-2024) & (\$ Millions)

Table 36. Americas Industrial Vacuum for Woodworking Revenue Market Share by Country (2019-2024)

Table 37. Americas Industrial Vacuum for Woodworking Sales by Type (2019-2024) & (K Units)

Table 38. Americas Industrial Vacuum for Woodworking Sales by Sales Channel (2019-2024) & (K Units)

Table 39. APAC Industrial Vacuum for Woodworking Sales by Region (2019-2024) & (K Units)

Table 40. APAC Industrial Vacuum for Woodworking Sales Market Share by Region



(2019-2024)

Table 41. APAC Industrial Vacuum for Woodworking Revenue by Region (2019-2024) & (\$ Millions)

Table 42. APAC Industrial Vacuum for Woodworking Revenue Market Share by Region (2019-2024)

Table 43. APAC Industrial Vacuum for Woodworking Sales by Type (2019-2024) & (K Units)

Table 44. APAC Industrial Vacuum for Woodworking Sales by Sales Channel (2019-2024) & (K Units)

Table 45. Europe Industrial Vacuum for Woodworking Sales by Country (2019-2024) & (K Units)

Table 46. Europe Industrial Vacuum for Woodworking Sales Market Share by Country (2019-2024)

Table 47. Europe Industrial Vacuum for Woodworking Revenue by Country (2019-2024) & (\$ Millions)

Table 48. Europe Industrial Vacuum for Woodworking Revenue Market Share by Country (2019-2024)

Table 49. Europe Industrial Vacuum for Woodworking Sales by Type (2019-2024) & (K Units)

Table 50. Europe Industrial Vacuum for Woodworking Sales by Sales Channel (2019-2024) & (K Units)

Table 51. Middle East & Africa Industrial Vacuum for Woodworking Sales by Country (2019-2024) & (K Units)

Table 52. Middle East & Africa Industrial Vacuum for Woodworking Sales Market Share by Country (2019-2024)

Table 53. Middle East & Africa Industrial Vacuum for Woodworking Revenue by Country (2019-2024) & (\$ Millions)

Table 54. Middle East & Africa Industrial Vacuum for Woodworking Revenue Market Share by Country (2019-2024)

Table 55. Middle East & Africa Industrial Vacuum for Woodworking Sales by Type (2019-2024) & (K Units)

Table 56. Middle East & Africa Industrial Vacuum for Woodworking Sales by Sales Channel (2019-2024) & (K Units)

Table 57. Key Market Drivers & Growth Opportunities of Industrial Vacuum for Woodworking

Table 58. Key Market Challenges & Risks of Industrial Vacuum for Woodworking

Table 59. Key Industry Trends of Industrial Vacuum for Woodworking

Table 60. Industrial Vacuum for Woodworking Raw Material

Table 61. Key Suppliers of Raw Materials



- Table 62. Industrial Vacuum for Woodworking Distributors List
- Table 63. Industrial Vacuum for Woodworking Customer List
- Table 64. Global Industrial Vacuum for Woodworking Sales Forecast by Region (2025-2030) & (K Units)
- Table 65. Global Industrial Vacuum for Woodworking Revenue Forecast by Region (2025-2030) & (\$ millions)
- Table 66. Americas Industrial Vacuum for Woodworking Sales Forecast by Country (2025-2030) & (K Units)
- Table 67. Americas Industrial Vacuum for Woodworking Revenue Forecast by Country (2025-2030) & (\$ millions)
- Table 68. APAC Industrial Vacuum for Woodworking Sales Forecast by Region (2025-2030) & (K Units)
- Table 69. APAC Industrial Vacuum for Woodworking Revenue Forecast by Region (2025-2030) & (\$ millions)
- Table 70. Europe Industrial Vacuum for Woodworking Sales Forecast by Country (2025-2030) & (K Units)
- Table 71. Europe Industrial Vacuum for Woodworking Revenue Forecast by Country (2025-2030) & (\$ millions)
- Table 72. Middle East & Africa Industrial Vacuum for Woodworking Sales Forecast by Country (2025-2030) & (K Units)
- Table 73. Middle East & Africa Industrial Vacuum for Woodworking Revenue Forecast by Country (2025-2030) & (\$ millions)
- Table 74. Global Industrial Vacuum for Woodworking Sales Forecast by Type (2025-2030) & (K Units)
- Table 75. Global Industrial Vacuum for Woodworking Revenue Forecast by Type (2025-2030) & (\$ Millions)
- Table 76. Global Industrial Vacuum for Woodworking Sales Forecast by Sales Channel (2025-2030) & (K Units)
- Table 77. Global Industrial Vacuum for Woodworking Revenue Forecast by Sales Channel (2025-2030) & (\$ Millions)
- Table 78. Fein Basic Information, Industrial Vacuum for Woodworking Manufacturing Base, Sales Area and Its Competitors
- Table 79. Fein Industrial Vacuum for Woodworking Product Portfolios and Specifications
- Table 80. Fein Industrial Vacuum for Woodworking Sales (K Units), Revenue (\$ Million), Price (US\$/Unit) and Gross Margin (2019-2024)
- Table 81. Fein Main Business
- Table 82. Fein Latest Developments
- Table 83. Vacmaster Basic Information, Industrial Vacuum for Woodworking



Manufacturing Base, Sales Area and Its Competitors

Table 84. Vacmaster Industrial Vacuum for Woodworking Product Portfolios and Specifications

Table 85. Vacmaster Industrial Vacuum for Woodworking Sales (K Units), Revenue (\$ Million), Price (US\$/Unit) and Gross Margin (2019-2024)

Table 86. Vacmaster Main Business

Table 87. Vacmaster Latest Developments

Table 88. DEWALT Basic Information, Industrial Vacuum for Woodworking

Manufacturing Base, Sales Area and Its Competitors

Table 89. DEWALT Industrial Vacuum for Woodworking Product Portfolios and Specifications

Table 90. DEWALT Industrial Vacuum for Woodworking Sales (K Units), Revenue (\$ Million), Price (US\$/Unit) and Gross Margin (2019-2024)

Table 91. DEWALT Main Business

Table 92. DEWALT Latest Developments

Table 93. STANLEY Basic Information, Industrial Vacuum for Woodworking

Manufacturing Base, Sales Area and Its Competitors

Table 94. STANLEY Industrial Vacuum for Woodworking Product Portfolios and Specifications

Table 95. STANLEY Industrial Vacuum for Woodworking Sales (K Units), Revenue (\$ Million), Price (US\$/Unit) and Gross Margin (2019-2024)

Table 96. STANLEY Main Business

Table 97. STANLEY Latest Developments

Table 98. TACKLIFE Basic Information, Industrial Vacuum for Woodworking

Manufacturing Base, Sales Area and Its Competitors

Table 99. TACKLIFE Industrial Vacuum for Woodworking Product Portfolios and Specifications

Table 100. TACKLIFE Industrial Vacuum for Woodworking Sales (K Units), Revenue (\$ Million), Price (US\$/Unit) and Gross Margin (2019-2024)

Table 101. TACKLIFE Main Business

Table 102. TACKLIFE Latest Developments

Table 103. Craftsman Basic Information, Industrial Vacuum for Woodworking

Manufacturing Base, Sales Area and Its Competitors

Table 104. Craftsman Industrial Vacuum for Woodworking Product Portfolios and Specifications

Table 105. Craftsman Industrial Vacuum for Woodworking Sales (K Units), Revenue (\$ Million), Price (US\$/Unit) and Gross Margin (2019-2024)

Table 106. Craftsman Main Business

Table 107. Craftsman Latest Developments



Table 108. Cleva Basic Information, Industrial Vacuum for Woodworking Manufacturing Base, Sales Area and Its Competitors

Table 109. Cleva Industrial Vacuum for Woodworking Product Portfolios and Specifications

Table 110. Cleva Industrial Vacuum for Woodworking Sales (K Units), Revenue (\$ Million), Price (US\$/Unit) and Gross Margin (2019-2024)

Table 111. Cleva Main Business

Table 112. Cleva Latest Developments

Table 113. Makita Basic Information, Industrial Vacuum for Woodworking Manufacturing Base, Sales Area and Its Competitors

Table 114. Makita Industrial Vacuum for Woodworking Product Portfolios and Specifications

Table 115. Makita Industrial Vacuum for Woodworking Sales (K Units), Revenue (\$ Million), Price (US\$/Unit) and Gross Margin (2019-2024)

Table 116. Makita Main Business

Table 117. Makita Latest Developments

Table 118. Techtronic Industries Basic Information, Industrial Vacuum for Woodworking Manufacturing Base, Sales Area and Its Competitors

Table 119. Techtronic Industries Industrial Vacuum for Woodworking Product Portfolios and Specifications

Table 120. Techtronic Industries Industrial Vacuum for Woodworking Sales (K Units),

Revenue (\$ Million), Price (US\$/Unit) and Gross Margin (2019-2024)

Table 121. Techtronic Industries Main Business

Table 122. Techtronic Industries Latest Developments

Table 123. Nilfisk Basic Information, Industrial Vacuum for Woodworking Manufacturing Base, Sales Area and Its Competitors

Table 124. Nilfisk Industrial Vacuum for Woodworking Product Portfolios and Specifications

Table 125. Nilfisk Industrial Vacuum for Woodworking Sales (K Units), Revenue (\$ Million), Price (US\$/Unit) and Gross Margin (2019-2024)

Table 126. Nilfisk Main Business

Table 127. Nilfisk Latest Developments

Table 128. Pullman Ermator Basic Information, Industrial Vacuum for Woodworking Manufacturing Base, Sales Area and Its Competitors

Table 129. Pullman Ermator Industrial Vacuum for Woodworking Product Portfolios and Specifications

Table 130. Pullman Ermator Industrial Vacuum for Woodworking Sales (K Units),

Revenue (\$ Million), Price (US\$/Unit) and Gross Margin (2019-2024)

Table 131. Pullman Ermator Main Business



Table 132. Pullman Ermator Latest Developments

Table 133. Bosch Basic Information, Industrial Vacuum for Woodworking Manufacturing

Base, Sales Area and Its Competitors

Table 134. Bosch Industrial Vacuum for Woodworking Product Portfolios and

Specifications

Table 135. Bosch Industrial Vacuum for Woodworking Sales (K Units), Revenue (\$

Million), Price (US\$/Unit) and Gross Margin (2019-2024)

Table 136. Bosch Main Business

Table 137. Bosch Latest Developments



List Of Figures

LIST OF FIGURES

- Figure 1. Picture of Industrial Vacuum for Woodworking
- Figure 2. Industrial Vacuum for Woodworking Report Years Considered
- Figure 3. Research Objectives
- Figure 4. Research Methodology
- Figure 5. Research Process and Data Source
- Figure 6. Global Industrial Vacuum for Woodworking Sales Growth Rate 2019-2030 (K Units)
- Figure 7. Global Industrial Vacuum for Woodworking Revenue Growth Rate 2019-2030 (\$ Millions)
- Figure 8. Industrial Vacuum for Woodworking Sales by Region (2019, 2023 & 2030) & (\$ Millions)
- Figure 9. Product Picture of ?5 HP
- Figure 10. Product Picture of ?5 HP
- Figure 11. Global Industrial Vacuum for Woodworking Sales Market Share by Type in 2023
- Figure 12. Global Industrial Vacuum for Woodworking Revenue Market Share by Type (2019-2024)
- Figure 13. Industrial Vacuum for Woodworking Consumed in Online Sales
- Figure 14. Global Industrial Vacuum for Woodworking Market: Online Sales (2019-2024) & (K Units)
- Figure 15. Industrial Vacuum for Woodworking Consumed in Offline Sales
- Figure 16. Global Industrial Vacuum for Woodworking Market: Offline Sales (2019-2024) & (K Units)
- Figure 17. Global Industrial Vacuum for Woodworking Sales Market Share by Sales Channel (2023)
- Figure 18. Global Industrial Vacuum for Woodworking Revenue Market Share by Sales Channel in 2023
- Figure 19. Industrial Vacuum for Woodworking Sales Market by Company in 2023 (K Units)
- Figure 20. Global Industrial Vacuum for Woodworking Sales Market Share by Company in 2023
- Figure 21. Industrial Vacuum for Woodworking Revenue Market by Company in 2023 (\$ Million)
- Figure 22. Global Industrial Vacuum for Woodworking Revenue Market Share by Company in 2023



- Figure 23. Global Industrial Vacuum for Woodworking Sales Market Share by Geographic Region (2019-2024)
- Figure 24. Global Industrial Vacuum for Woodworking Revenue Market Share by Geographic Region in 2023
- Figure 25. Americas Industrial Vacuum for Woodworking Sales 2019-2024 (K Units)
- Figure 26. Americas Industrial Vacuum for Woodworking Revenue 2019-2024 (\$ Millions)
- Figure 27. APAC Industrial Vacuum for Woodworking Sales 2019-2024 (K Units)
- Figure 28. APAC Industrial Vacuum for Woodworking Revenue 2019-2024 (\$ Millions)
- Figure 29. Europe Industrial Vacuum for Woodworking Sales 2019-2024 (K Units)
- Figure 30. Europe Industrial Vacuum for Woodworking Revenue 2019-2024 (\$ Millions)
- Figure 31. Middle East & Africa Industrial Vacuum for Woodworking Sales 2019-2024 (K Units)
- Figure 32. Middle East & Africa Industrial Vacuum for Woodworking Revenue 2019-2024 (\$ Millions)
- Figure 33. Americas Industrial Vacuum for Woodworking Sales Market Share by Country in 2023
- Figure 34. Americas Industrial Vacuum for Woodworking Revenue Market Share by Country in 2023
- Figure 35. Americas Industrial Vacuum for Woodworking Sales Market Share by Type (2019-2024)
- Figure 36. Americas Industrial Vacuum for Woodworking Sales Market Share by Sales Channel (2019-2024)
- Figure 37. United States Industrial Vacuum for Woodworking Revenue Growth 2019-2024 (\$ Millions)
- Figure 38. Canada Industrial Vacuum for Woodworking Revenue Growth 2019-2024 (\$ Millions)
- Figure 39. Mexico Industrial Vacuum for Woodworking Revenue Growth 2019-2024 (\$ Millions)
- Figure 40. Brazil Industrial Vacuum for Woodworking Revenue Growth 2019-2024 (\$ Millions)
- Figure 41. APAC Industrial Vacuum for Woodworking Sales Market Share by Region in 2023
- Figure 42. APAC Industrial Vacuum for Woodworking Revenue Market Share by Regions in 2023
- Figure 43. APAC Industrial Vacuum for Woodworking Sales Market Share by Type (2019-2024)
- Figure 44. APAC Industrial Vacuum for Woodworking Sales Market Share by Sales Channel (2019-2024)



- Figure 45. China Industrial Vacuum for Woodworking Revenue Growth 2019-2024 (\$ Millions)
- Figure 46. Japan Industrial Vacuum for Woodworking Revenue Growth 2019-2024 (\$ Millions)
- Figure 47. South Korea Industrial Vacuum for Woodworking Revenue Growth 2019-2024 (\$ Millions)
- Figure 48. Southeast Asia Industrial Vacuum for Woodworking Revenue Growth 2019-2024 (\$ Millions)
- Figure 49. India Industrial Vacuum for Woodworking Revenue Growth 2019-2024 (\$ Millions)
- Figure 50. Australia Industrial Vacuum for Woodworking Revenue Growth 2019-2024 (\$ Millions)
- Figure 51. China Taiwan Industrial Vacuum for Woodworking Revenue Growth 2019-2024 (\$ Millions)
- Figure 52. Europe Industrial Vacuum for Woodworking Sales Market Share by Country in 2023
- Figure 53. Europe Industrial Vacuum for Woodworking Revenue Market Share by Country in 2023
- Figure 54. Europe Industrial Vacuum for Woodworking Sales Market Share by Type (2019-2024)
- Figure 55. Europe Industrial Vacuum for Woodworking Sales Market Share by Sales Channel (2019-2024)
- Figure 56. Germany Industrial Vacuum for Woodworking Revenue Growth 2019-2024 (\$ Millions)
- Figure 57. France Industrial Vacuum for Woodworking Revenue Growth 2019-2024 (\$ Millions)
- Figure 58. UK Industrial Vacuum for Woodworking Revenue Growth 2019-2024 (\$ Millions)
- Figure 59. Italy Industrial Vacuum for Woodworking Revenue Growth 2019-2024 (\$ Millions)
- Figure 60. Russia Industrial Vacuum for Woodworking Revenue Growth 2019-2024 (\$ Millions)
- Figure 61. Middle East & Africa Industrial Vacuum for Woodworking Sales Market Share by Country in 2023
- Figure 62. Middle East & Africa Industrial Vacuum for Woodworking Revenue Market Share by Country in 2023
- Figure 63. Middle East & Africa Industrial Vacuum for Woodworking Sales Market Share by Type (2019-2024)
- Figure 64. Middle East & Africa Industrial Vacuum for Woodworking Sales Market Share



by Sales Channel (2019-2024)

Figure 65. Egypt Industrial Vacuum for Woodworking Revenue Growth 2019-2024 (\$ Millions)

Figure 66. South Africa Industrial Vacuum for Woodworking Revenue Growth 2019-2024 (\$ Millions)

Figure 67. Israel Industrial Vacuum for Woodworking Revenue Growth 2019-2024 (\$ Millions)

Figure 68. Turkey Industrial Vacuum for Woodworking Revenue Growth 2019-2024 (\$ Millions)

Figure 69. GCC Country Industrial Vacuum for Woodworking Revenue Growth 2019-2024 (\$ Millions)

Figure 70. Manufacturing Cost Structure Analysis of Industrial Vacuum for Woodworking in 2023

Figure 71. Manufacturing Process Analysis of Industrial Vacuum for Woodworking

Figure 72. Industry Chain Structure of Industrial Vacuum for Woodworking

Figure 73. Channels of Distribution

Figure 74. Global Industrial Vacuum for Woodworking Sales Market Forecast by Region (2025-2030)

Figure 75. Global Industrial Vacuum for Woodworking Revenue Market Share Forecast by Region (2025-2030)

Figure 76. Global Industrial Vacuum for Woodworking Sales Market Share Forecast by Type (2025-2030)

Figure 77. Global Industrial Vacuum for Woodworking Revenue Market Share Forecast by Type (2025-2030)

Figure 78. Global Industrial Vacuum for Woodworking Sales Market Share Forecast by Sales Channel (2025-2030)

Figure 79. Global Industrial Vacuum for Woodworking Revenue Market Share Forecast by Sales Channel (2025-2030)



I would like to order

Product name: Global Industrial Vacuum for Woodworking Market Growth 2024-2030

Product link: https://marketpublishers.com/r/GB6381E6A8DFEN.html

Price: US\$ 3,660.00 (Single User License / Electronic Delivery)

If you want to order Corporate License or Hard Copy, please, contact our Customer

Service:

info@marketpublishers.com

Payment

First name: Last name:

To pay by Credit Card (Visa, MasterCard, American Express, PayPal), please, click button on product page https://marketpublishers.com/r/GB6381E6A8DFEN.html

To pay by Wire Transfer, please, fill in your contact details in the form below:

Email:	
Company:	
Address:	
City:	
Zip code:	
Country:	
Tel:	
Fax:	
Your message:	
	**All fields are required
	Custumer signature

Please, note that by ordering from marketpublishers.com you are agreeing to our Terms & Conditions at https://marketpublishers.com/docs/terms.html

To place an order via fax simply print this form, fill in the information below and fax the completed form to +44 20 7900 3970