

Global Industrial Thermocouples Market Growth 2024-2030

https://marketpublishers.com/r/GC70FA8335BEN.html

Date: March 2024

Pages: 139

Price: US\$ 3,660.00 (Single User License)

ID: GC70FA8335BEN

Abstracts

The report requires updating with new data and is sent in 48 hours after order is placed.

According to our LPI (LP Information) latest study, the global Industrial Thermocouples market size was valued at US\$ 1792.5 million in 2023. With growing demand in downstream market, the Industrial Thermocouples is forecast to a readjusted size of US\$ 3163.8 million by 2030 with a CAGR of 8.5% during review period.

The research report highlights the growth potential of the global Industrial Thermocouples market. Industrial Thermocouples are expected to show stable growth in the future market. However, product differentiation, reducing costs, and supply chain optimization remain crucial for the widespread adoption of Industrial Thermocouples. Market players need to invest in research and development, forge strategic partnerships, and align their offerings with evolving consumer preferences to capitalize on the immense opportunities presented by the Industrial Thermocouples market.

Industrial thermocouples are widely used in process industry applications. Thermocouples are generally selected by determining the particular conditions under which it must perform.

Key Features:

The report on Industrial Thermocouples market reflects various aspects and provide valuable insights into the industry.

Market Size and Growth: The research report provide an overview of the current size and growth of the Industrial Thermocouples market. It may include historical data,



market segmentation by Type (e.g., Type K, Type E), and regional breakdowns.

Market Drivers and Challenges: The report can identify and analyse the factors driving the growth of the Industrial Thermocouples market, such as government regulations, environmental concerns, technological advancements, and changing consumer preferences. It can also highlight the challenges faced by the industry, including infrastructure limitations, range anxiety, and high upfront costs.

Competitive Landscape: The research report provides analysis of the competitive landscape within the Industrial Thermocouples market. It includes profiles of key players, their market share, strategies, and product offerings. The report can also highlight emerging players and their potential impact on the market.

Technological Developments: The research report can delve into the latest technological developments in the Industrial Thermocouples industry. This include advancements in Industrial Thermocouples technology, Industrial Thermocouples new entrants, Industrial Thermocouples new investment, and other innovations that are shaping the future of Industrial Thermocouples.

Downstream Procumbent Preference: The report can shed light on customer procumbent behaviour and adoption trends in the Industrial Thermocouples market. It includes factors influencing customer 'purchasing decisions, preferences for Industrial Thermocouples product.

Government Policies and Incentives: The research report analyse the impact of government policies and incentives on the Industrial Thermocouples market. This may include an assessment of regulatory frameworks, subsidies, tax incentives, and other measures aimed at promoting Industrial Thermocouples market. The report also evaluates the effectiveness of these policies in driving market growth.

Environmental Impact and Sustainability: The research report assess the environmental impact and sustainability aspects of the Industrial Thermocouples market.

Market Forecasts and Future Outlook: Based on the analysis conducted, the research report provide market forecasts and outlook for the Industrial Thermocouples industry. This includes projections of market size, growth rates, regional trends, and predictions on technological advancements and policy developments.

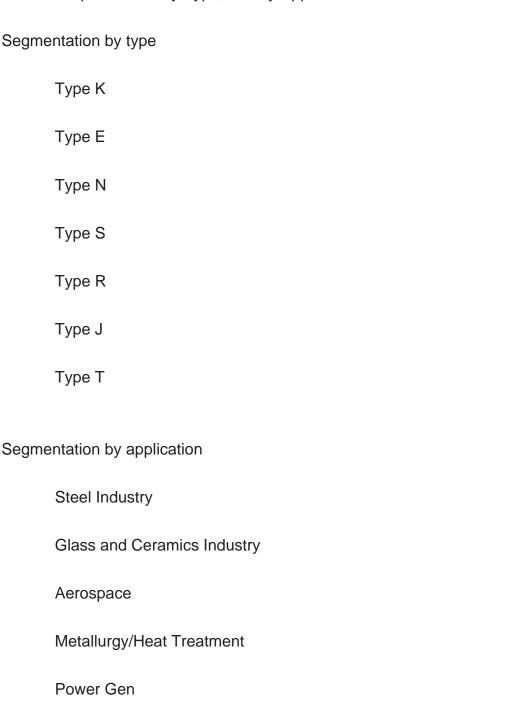
Recommendations and Opportunities: The report conclude with recommendations for



industry stakeholders, policymakers, and investors. It highlights potential opportunities for market players to capitalize on emerging trends, overcome challenges, and contribute to the growth and development of the Industrial Thermocouples market.

Market Segmentation:

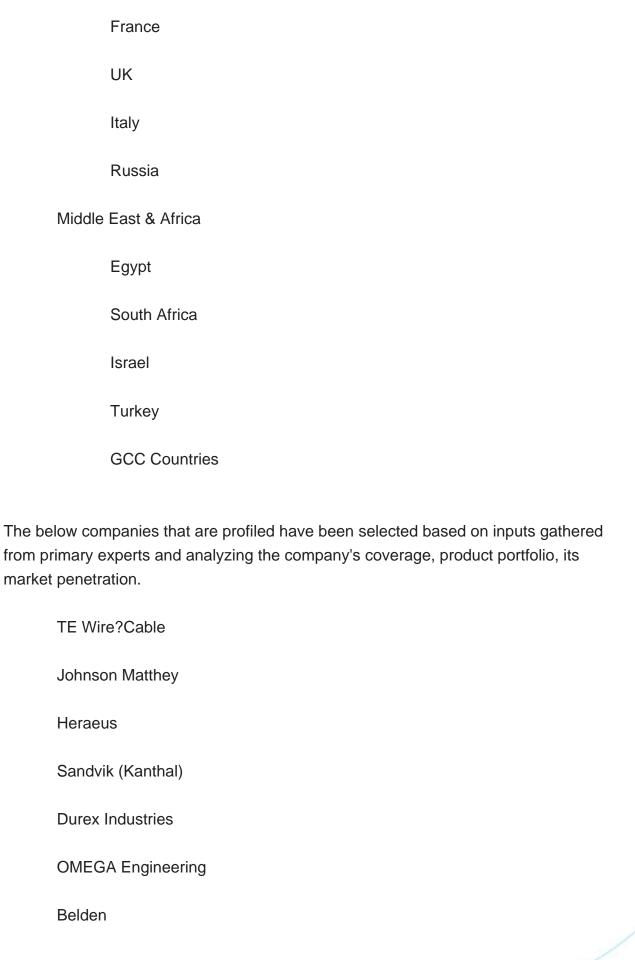
Industrial Thermocouples market is split by Type and by Application. For the period 2019-2030, the growth among segments provides accurate calculations and forecasts for consumption value by Type, and by Application in terms of volume and value.



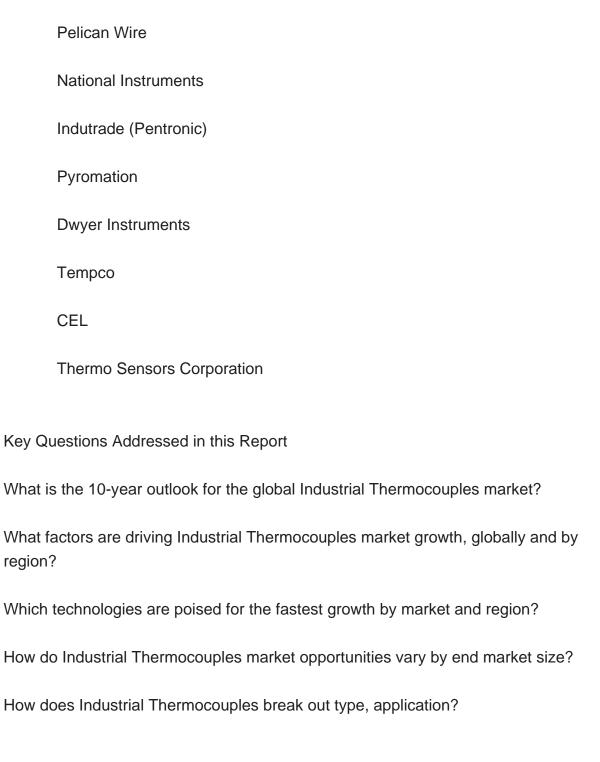


Aircraf	t Jet Engines
Autom	otive/RTD
Medica	
Medica	ai
Others	
This report als	o splits the market by region:
Americ	cas
	United States
	Canada
	Mexico
	Brazil
APAC	
	China
	Japan
	Korea
	Southeast Asia
	India
	Australia
Europe	
	Germany











Contents

1 SCOPE OF THE REPORT

- 1.1 Market Introduction
- 1.2 Years Considered
- 1.3 Research Objectives
- 1.4 Market Research Methodology
- 1.5 Research Process and Data Source
- 1.6 Economic Indicators
- 1.7 Currency Considered
- 1.8 Market Estimation Caveats

2 EXECUTIVE SUMMARY

- 2.1 World Market Overview
 - 2.1.1 Global Industrial Thermocouples Annual Sales 2019-2030
- 2.1.2 World Current & Future Analysis for Industrial Thermocouples by Geographic Region, 2019, 2023 & 2030
- 2.1.3 World Current & Future Analysis for Industrial Thermocouples by Country/Region, 2019, 2023 & 2030
- 2.2 Industrial Thermocouples Segment by Type
 - 2.2.1 Type K
 - 2.2.2 Type E
 - 2.2.3 Type N
 - 2.2.4 Type S
 - 2.2.5 Type R
 - 2.2.6 Type J
 - 2.2.7 Type T
- 2.3 Industrial Thermocouples Sales by Type
 - 2.3.1 Global Industrial Thermocouples Sales Market Share by Type (2019-2024)
- 2.3.2 Global Industrial Thermocouples Revenue and Market Share by Type (2019-2024)
- 2.3.3 Global Industrial Thermocouples Sale Price by Type (2019-2024)
- 2.4 Industrial Thermocouples Segment by Application
 - 2.4.1 Steel Industry
 - 2.4.2 Glass and Ceramics Industry
 - 2.4.3 Aerospace
 - 2.4.4 Metallurgy/Heat Treatment



- 2.4.5 Power Gen
- 2.4.6 Aircraft Jet Engines
- 2.4.7 Automotive/RTD
- 2.4.8 Medical
- 2.4.9 Others
- 2.5 Industrial Thermocouples Sales by Application
 - 2.5.1 Global Industrial Thermocouples Sale Market Share by Application (2019-2024)
- 2.5.2 Global Industrial Thermocouples Revenue and Market Share by Application (2019-2024)
- 2.5.3 Global Industrial Thermocouples Sale Price by Application (2019-2024)

3 GLOBAL INDUSTRIAL THERMOCOUPLES BY COMPANY

- 3.1 Global Industrial Thermocouples Breakdown Data by Company
 - 3.1.1 Global Industrial Thermocouples Annual Sales by Company (2019-2024)
- 3.1.2 Global Industrial Thermocouples Sales Market Share by Company (2019-2024)
- 3.2 Global Industrial Thermocouples Annual Revenue by Company (2019-2024)
 - 3.2.1 Global Industrial Thermocouples Revenue by Company (2019-2024)
- 3.2.2 Global Industrial Thermocouples Revenue Market Share by Company (2019-2024)
- 3.3 Global Industrial Thermocouples Sale Price by Company
- 3.4 Key Manufacturers Industrial Thermocouples Producing Area Distribution, Sales Area, Product Type
 - 3.4.1 Key Manufacturers Industrial Thermocouples Product Location Distribution
 - 3.4.2 Players Industrial Thermocouples Products Offered
- 3.5 Market Concentration Rate Analysis
 - 3.5.1 Competition Landscape Analysis
 - 3.5.2 Concentration Ratio (CR3, CR5 and CR10) & (2019-2024)
- 3.6 New Products and Potential Entrants
- 3.7 Mergers & Acquisitions, Expansion

4 WORLD HISTORIC REVIEW FOR INDUSTRIAL THERMOCOUPLES BY GEOGRAPHIC REGION

- 4.1 World Historic Industrial Thermocouples Market Size by Geographic Region (2019-2024)
- 4.1.1 Global Industrial Thermocouples Annual Sales by Geographic Region (2019-2024)
 - 4.1.2 Global Industrial Thermocouples Annual Revenue by Geographic Region



(2019-2024)

- 4.2 World Historic Industrial Thermocouples Market Size by Country/Region (2019-2024)
 - 4.2.1 Global Industrial Thermocouples Annual Sales by Country/Region (2019-2024)
- 4.2.2 Global Industrial Thermocouples Annual Revenue by Country/Region (2019-2024)
- 4.3 Americas Industrial Thermocouples Sales Growth
- 4.4 APAC Industrial Thermocouples Sales Growth
- 4.5 Europe Industrial Thermocouples Sales Growth
- 4.6 Middle East & Africa Industrial Thermocouples Sales Growth

5 AMERICAS

- 5.1 Americas Industrial Thermocouples Sales by Country
 - 5.1.1 Americas Industrial Thermocouples Sales by Country (2019-2024)
- 5.1.2 Americas Industrial Thermocouples Revenue by Country (2019-2024)
- 5.2 Americas Industrial Thermocouples Sales by Type
- 5.3 Americas Industrial Thermocouples Sales by Application
- 5.4 United States
- 5.5 Canada
- 5.6 Mexico
- 5.7 Brazil

6 APAC

- 6.1 APAC Industrial Thermocouples Sales by Region
 - 6.1.1 APAC Industrial Thermocouples Sales by Region (2019-2024)
 - 6.1.2 APAC Industrial Thermocouples Revenue by Region (2019-2024)
- 6.2 APAC Industrial Thermocouples Sales by Type
- 6.3 APAC Industrial Thermocouples Sales by Application
- 6.4 China
- 6.5 Japan
- 6.6 South Korea
- 6.7 Southeast Asia
- 6.8 India
- 6.9 Australia
- 6.10 China Taiwan

7 EUROPE



- 7.1 Europe Industrial Thermocouples by Country
 - 7.1.1 Europe Industrial Thermocouples Sales by Country (2019-2024)
 - 7.1.2 Europe Industrial Thermocouples Revenue by Country (2019-2024)
- 7.2 Europe Industrial Thermocouples Sales by Type
- 7.3 Europe Industrial Thermocouples Sales by Application
- 7.4 Germany
- 7.5 France
- 7.6 UK
- 7.7 Italy
- 7.8 Russia

8 MIDDLE EAST & AFRICA

- 8.1 Middle East & Africa Industrial Thermocouples by Country
- 8.1.1 Middle East & Africa Industrial Thermocouples Sales by Country (2019-2024)
- 8.1.2 Middle East & Africa Industrial Thermocouples Revenue by Country (2019-2024)
- 8.2 Middle East & Africa Industrial Thermocouples Sales by Type
- 8.3 Middle East & Africa Industrial Thermocouples Sales by Application
- 8.4 Egypt
- 8.5 South Africa
- 8.6 Israel
- 8.7 Turkey
- 8.8 GCC Countries

9 MARKET DRIVERS, CHALLENGES AND TRENDS

- 9.1 Market Drivers & Growth Opportunities
- 9.2 Market Challenges & Risks
- 9.3 Industry Trends

10 MANUFACTURING COST STRUCTURE ANALYSIS

- 10.1 Raw Material and Suppliers
- 10.2 Manufacturing Cost Structure Analysis of Industrial Thermocouples
- 10.3 Manufacturing Process Analysis of Industrial Thermocouples
- 10.4 Industry Chain Structure of Industrial Thermocouples

11 MARKETING, DISTRIBUTORS AND CUSTOMER



- 11.1 Sales Channel
 - 11.1.1 Direct Channels
 - 11.1.2 Indirect Channels
- 11.2 Industrial Thermocouples Distributors
- 11.3 Industrial Thermocouples Customer

12 WORLD FORECAST REVIEW FOR INDUSTRIAL THERMOCOUPLES BY GEOGRAPHIC REGION

- 12.1 Global Industrial Thermocouples Market Size Forecast by Region
- 12.1.1 Global Industrial Thermocouples Forecast by Region (2025-2030)
- 12.1.2 Global Industrial Thermocouples Annual Revenue Forecast by Region (2025-2030)
- 12.2 Americas Forecast by Country
- 12.3 APAC Forecast by Region
- 12.4 Europe Forecast by Country
- 12.5 Middle East & Africa Forecast by Country
- 12.6 Global Industrial Thermocouples Forecast by Type
- 12.7 Global Industrial Thermocouples Forecast by Application

13 KEY PLAYERS ANALYSIS

- 13.1 TE Wire?Cable
 - 13.1.1 TE Wire? Cable Company Information
 - 13.1.2 TE Wire? Cable Industrial Thermocouples Product Portfolios and Specifications
- 13.1.3 TE Wire?Cable Industrial Thermocouples Sales, Revenue, Price and Gross Margin (2019-2024)
 - 13.1.4 TE Wire? Cable Main Business Overview
 - 13.1.5 TE Wire?Cable Latest Developments
- 13.2 Johnson Matthey
 - 13.2.1 Johnson Matthey Company Information
- 13.2.2 Johnson Matthey Industrial Thermocouples Product Portfolios and Specifications
- 13.2.3 Johnson Matthey Industrial Thermocouples Sales, Revenue, Price and Gross Margin (2019-2024)
 - 13.2.4 Johnson Matthey Main Business Overview
 - 13.2.5 Johnson Matthey Latest Developments
- 13.3 Heraeus



- 13.3.1 Heraeus Company Information
- 13.3.2 Heraeus Industrial Thermocouples Product Portfolios and Specifications
- 13.3.3 Heraeus Industrial Thermocouples Sales, Revenue, Price and Gross Margin (2019-2024)
 - 13.3.4 Heraeus Main Business Overview
 - 13.3.5 Heraeus Latest Developments
- 13.4 Sandvik (Kanthal)
 - 13.4.1 Sandvik (Kanthal) Company Information
- 13.4.2 Sandvik (Kanthal) Industrial Thermocouples Product Portfolios and Specifications
- 13.4.3 Sandvik (Kanthal) Industrial Thermocouples Sales, Revenue, Price and Gross Margin (2019-2024)
 - 13.4.4 Sandvik (Kanthal) Main Business Overview
 - 13.4.5 Sandvik (Kanthal) Latest Developments
- 13.5 Durex Industries
 - 13.5.1 Durex Industries Company Information
 - 13.5.2 Durex Industries Industrial Thermocouples Product Portfolios and Specifications
- 13.5.3 Durex Industries Industrial Thermocouples Sales, Revenue, Price and Gross Margin (2019-2024)
 - 13.5.4 Durex Industries Main Business Overview
 - 13.5.5 Durex Industries Latest Developments
- 13.6 OMEGA Engineering
 - 13.6.1 OMEGA Engineering Company Information
- 13.6.2 OMEGA Engineering Industrial Thermocouples Product Portfolios and Specifications
- 13.6.3 OMEGA Engineering Industrial Thermocouples Sales, Revenue, Price and Gross Margin (2019-2024)
 - 13.6.4 OMEGA Engineering Main Business Overview
 - 13.6.5 OMEGA Engineering Latest Developments
- 13.7 Belden
 - 13.7.1 Belden Company Information
 - 13.7.2 Belden Industrial Thermocouples Product Portfolios and Specifications
- 13.7.3 Belden Industrial Thermocouples Sales, Revenue, Price and Gross Margin (2019-2024)
 - 13.7.4 Belden Main Business Overview
 - 13.7.5 Belden Latest Developments
- 13.8 Pelican Wire
 - 13.8.1 Pelican Wire Company Information
- 13.8.2 Pelican Wire Industrial Thermocouples Product Portfolios and Specifications



- 13.8.3 Pelican Wire Industrial Thermocouples Sales, Revenue, Price and Gross Margin (2019-2024)
 - 13.8.4 Pelican Wire Main Business Overview
 - 13.8.5 Pelican Wire Latest Developments
- 13.9 National Instruments
 - 13.9.1 National Instruments Company Information
- 13.9.2 National Instruments Industrial Thermocouples Product Portfolios and Specifications
- 13.9.3 National Instruments Industrial Thermocouples Sales, Revenue, Price and Gross Margin (2019-2024)
 - 13.9.4 National Instruments Main Business Overview
 - 13.9.5 National Instruments Latest Developments
- 13.10 Indutrade (Pentronic)
 - 13.10.1 Indutrade (Pentronic) Company Information
- 13.10.2 Indutrade (Pentronic) Industrial Thermocouples Product Portfolios and Specifications
- 13.10.3 Indutrade (Pentronic) Industrial Thermocouples Sales, Revenue, Price and Gross Margin (2019-2024)
 - 13.10.4 Indutrade (Pentronic) Main Business Overview
 - 13.10.5 Indutrade (Pentronic) Latest Developments
- 13.11 Pyromation
 - 13.11.1 Pyromation Company Information
 - 13.11.2 Pyromation Industrial Thermocouples Product Portfolios and Specifications
- 13.11.3 Pyromation Industrial Thermocouples Sales, Revenue, Price and Gross Margin (2019-2024)
 - 13.11.4 Pyromation Main Business Overview
 - 13.11.5 Pyromation Latest Developments
- 13.12 Dwyer Instruments
- 13.12.1 Dwyer Instruments Company Information
- 13.12.2 Dwyer Instruments Industrial Thermocouples Product Portfolios and Specifications
- 13.12.3 Dwyer Instruments Industrial Thermocouples Sales, Revenue, Price and Gross Margin (2019-2024)
 - 13.12.4 Dwyer Instruments Main Business Overview
 - 13.12.5 Dwyer Instruments Latest Developments
- 13.13 Tempco
- 13.13.1 Tempco Company Information
- 13.13.2 Tempco Industrial Thermocouples Product Portfolios and Specifications
- 13.13.3 Tempco Industrial Thermocouples Sales, Revenue, Price and Gross Margin



(2019-2024)

- 13.13.4 Tempco Main Business Overview
- 13.13.5 Tempco Latest Developments

13.14 CEL

- 13.14.1 CEL Company Information
- 13.14.2 CEL Industrial Thermocouples Product Portfolios and Specifications
- 13.14.3 CEL Industrial Thermocouples Sales, Revenue, Price and Gross Margin (2019-2024)
 - 13.14.4 CEL Main Business Overview
 - 13.14.5 CEL Latest Developments
- 13.15 Thermo Sensors Corporation
 - 13.15.1 Thermo Sensors Corporation Company Information
- 13.15.2 Thermo Sensors Corporation Industrial Thermocouples Product Portfolios and Specifications
- 13.15.3 Thermo Sensors Corporation Industrial Thermocouples Sales, Revenue, Price and Gross Margin (2019-2024)
 - 13.15.4 Thermo Sensors Corporation Main Business Overview
 - 13.15.5 Thermo Sensors Corporation Latest Developments

14 RESEARCH FINDINGS AND CONCLUSION



List Of Tables

LIST OF TABLES

Table 1. Industrial Thermocouples Annual Sales CAGR by Geographic Region (2019, 2023 & 2030) & (\$ millions)

Table 2. Industrial Thermocouples Annual Sales CAGR by Country/Region (2019, 2023 & 2030) & (\$ millions)

Table 3. Major Players of Type K

Table 4. Major Players of Type E

Table 5. Major Players of Type N

Table 6. Major Players of Type S

Table 7. Major Players of Type R

Table 8. Major Players of Type J

Table 9. Major Players of Type T

Table 10. Global Industrial Thermocouples Sales by Type (2019-2024) & (K Units)

Table 11. Global Industrial Thermocouples Sales Market Share by Type (2019-2024)

Table 12. Global Industrial Thermocouples Revenue by Type (2019-2024) & (\$ million)

Table 13. Global Industrial Thermocouples Revenue Market Share by Type (2019-2024)

Table 14. Global Industrial Thermocouples Sale Price by Type (2019-2024) & (USD/Unit)

Table 15. Global Industrial Thermocouples Sales by Application (2019-2024) & (K Units)

Table 16. Global Industrial Thermocouples Sales Market Share by Application (2019-2024)

Table 17. Global Industrial Thermocouples Revenue by Application (2019-2024)

Table 18. Global Industrial Thermocouples Revenue Market Share by Application (2019-2024)

Table 19. Global Industrial Thermocouples Sale Price by Application (2019-2024) & (USD/Unit)

Table 20. Global Industrial Thermocouples Sales by Company (2019-2024) & (K Units)

Table 21. Global Industrial Thermocouples Sales Market Share by Company (2019-2024)

Table 22. Global Industrial Thermocouples Revenue by Company (2019-2024) (\$ Millions)

Table 23. Global Industrial Thermocouples Revenue Market Share by Company (2019-2024)

Table 24. Global Industrial Thermocouples Sale Price by Company (2019-2024) & (USD/Unit)

Table 25. Key Manufacturers Industrial Thermocouples Producing Area Distribution and



Sales Area

- Table 26. Players Industrial Thermocouples Products Offered
- Table 27. Industrial Thermocouples Concentration Ratio (CR3, CR5 and CR10) & (2019-2024)
- Table 28. New Products and Potential Entrants
- Table 29. Mergers & Acquisitions, Expansion
- Table 30. Global Industrial Thermocouples Sales by Geographic Region (2019-2024) & (K Units)
- Table 31. Global Industrial Thermocouples Sales Market Share Geographic Region (2019-2024)
- Table 32. Global Industrial Thermocouples Revenue by Geographic Region (2019-2024) & (\$ millions)
- Table 33. Global Industrial Thermocouples Revenue Market Share by Geographic Region (2019-2024)
- Table 34. Global Industrial Thermocouples Sales by Country/Region (2019-2024) & (K Units)
- Table 35. Global Industrial Thermocouples Sales Market Share by Country/Region (2019-2024)
- Table 36. Global Industrial Thermocouples Revenue by Country/Region (2019-2024) & (\$ millions)
- Table 37. Global Industrial Thermocouples Revenue Market Share by Country/Region (2019-2024)
- Table 38. Americas Industrial Thermocouples Sales by Country (2019-2024) & (K Units)
- Table 39. Americas Industrial Thermocouples Sales Market Share by Country (2019-2024)
- Table 40. Americas Industrial Thermocouples Revenue by Country (2019-2024) & (\$ Millions)
- Table 41. Americas Industrial Thermocouples Revenue Market Share by Country (2019-2024)
- Table 42. Americas Industrial Thermocouples Sales by Type (2019-2024) & (K Units)
- Table 43. Americas Industrial Thermocouples Sales by Application (2019-2024) & (K Units)
- Table 44. APAC Industrial Thermocouples Sales by Region (2019-2024) & (K Units)
- Table 45. APAC Industrial Thermocouples Sales Market Share by Region (2019-2024)
- Table 46. APAC Industrial Thermocouples Revenue by Region (2019-2024) & (\$ Millions)
- Table 47. APAC Industrial Thermocouples Revenue Market Share by Region (2019-2024)
- Table 48. APAC Industrial Thermocouples Sales by Type (2019-2024) & (K Units)



- Table 49. APAC Industrial Thermocouples Sales by Application (2019-2024) & (K Units)
- Table 50. Europe Industrial Thermocouples Sales by Country (2019-2024) & (K Units)
- Table 51. Europe Industrial Thermocouples Sales Market Share by Country (2019-2024)
- Table 52. Europe Industrial Thermocouples Revenue by Country (2019-2024) & (\$ Millions)
- Table 53. Europe Industrial Thermocouples Revenue Market Share by Country (2019-2024)
- Table 54. Europe Industrial Thermocouples Sales by Type (2019-2024) & (K Units)
- Table 55. Europe Industrial Thermocouples Sales by Application (2019-2024) & (K Units)
- Table 56. Middle East & Africa Industrial Thermocouples Sales by Country (2019-2024) & (K Units)
- Table 57. Middle East & Africa Industrial Thermocouples Sales Market Share by Country (2019-2024)
- Table 58. Middle East & Africa Industrial Thermocouples Revenue by Country (2019-2024) & (\$ Millions)
- Table 59. Middle East & Africa Industrial Thermocouples Revenue Market Share by Country (2019-2024)
- Table 60. Middle East & Africa Industrial Thermocouples Sales by Type (2019-2024) & (K Units)
- Table 61. Middle East & Africa Industrial Thermocouples Sales by Application (2019-2024) & (K Units)
- Table 62. Key Market Drivers & Growth Opportunities of Industrial Thermocouples
- Table 63. Key Market Challenges & Risks of Industrial Thermocouples
- Table 64. Key Industry Trends of Industrial Thermocouples
- Table 65. Industrial Thermocouples Raw Material
- Table 66. Key Suppliers of Raw Materials
- Table 67. Industrial Thermocouples Distributors List
- Table 68. Industrial Thermocouples Customer List
- Table 69. Global Industrial Thermocouples Sales Forecast by Region (2025-2030) & (K Units)
- Table 70. Global Industrial Thermocouples Revenue Forecast by Region (2025-2030) & (\$ millions)
- Table 71. Americas Industrial Thermocouples Sales Forecast by Country (2025-2030) & (K Units)
- Table 72. Americas Industrial Thermocouples Revenue Forecast by Country (2025-2030) & (\$ millions)
- Table 73. APAC Industrial Thermocouples Sales Forecast by Region (2025-2030) & (K



Units)

Table 74. APAC Industrial Thermocouples Revenue Forecast by Region (2025-2030) & (\$ millions)

Table 75. Europe Industrial Thermocouples Sales Forecast by Country (2025-2030) & (K Units)

Table 76. Europe Industrial Thermocouples Revenue Forecast by Country (2025-2030) & (\$ millions)

Table 77. Middle East & Africa Industrial Thermocouples Sales Forecast by Country (2025-2030) & (K Units)

Table 78. Middle East & Africa Industrial Thermocouples Revenue Forecast by Country (2025-2030) & (\$ millions)

Table 79. Global Industrial Thermocouples Sales Forecast by Type (2025-2030) & (K Units)

Table 80. Global Industrial Thermocouples Revenue Forecast by Type (2025-2030) & (\$ Millions)

Table 81. Global Industrial Thermocouples Sales Forecast by Application (2025-2030) & (K Units)

Table 82. Global Industrial Thermocouples Revenue Forecast by Application (2025-2030) & (\$ Millions)

Table 83. TE Wire? Cable Basic Information, Industrial Thermocouples Manufacturing Base, Sales Area and Its Competitors

Table 84. TE Wire?Cable Industrial Thermocouples Product Portfolios and Specifications

Table 85. TE Wire?Cable Industrial Thermocouples Sales (K Units), Revenue (\$ Million), Price (USD/Unit) and Gross Margin (2019-2024)

Table 86. TE Wire? Cable Main Business

Table 87. TE Wire? Cable Latest Developments

Table 88. Johnson Matthey Basic Information, Industrial Thermocouples Manufacturing Base, Sales Area and Its Competitors

Table 89. Johnson Matthey Industrial Thermocouples Product Portfolios and Specifications

Table 90. Johnson Matthey Industrial Thermocouples Sales (K Units), Revenue (\$ Million), Price (USD/Unit) and Gross Margin (2019-2024)

Table 91. Johnson Matthey Main Business

Table 92. Johnson Matthey Latest Developments

Table 93. Heraeus Basic Information, Industrial Thermocouples Manufacturing Base,

Sales Area and Its Competitors

Table 94. Heraeus Industrial Thermocouples Product Portfolios and Specifications

Table 95. Heraeus Industrial Thermocouples Sales (K Units), Revenue (\$ Million), Price



(USD/Unit) and Gross Margin (2019-2024)

Table 96. Heraeus Main Business

Table 97. Heraeus Latest Developments

Table 98. Sandvik (Kanthal) Basic Information, Industrial Thermocouples Manufacturing

Base, Sales Area and Its Competitors

Table 99. Sandvik (Kanthal) Industrial Thermocouples Product Portfolios and

Specifications

Table 100. Sandvik (Kanthal) Industrial Thermocouples Sales (K Units), Revenue (\$

Million), Price (USD/Unit) and Gross Margin (2019-2024)

Table 101. Sandvik (Kanthal) Main Business

Table 102. Sandvik (Kanthal) Latest Developments

Table 103. Durex Industries Basic Information, Industrial Thermocouples Manufacturing

Base, Sales Area and Its Competitors

Table 104. Durex Industries Industrial Thermocouples Product Portfolios and

Specifications

Table 105. Durex Industries Industrial Thermocouples Sales (K Units), Revenue (\$

Million), Price (USD/Unit) and Gross Margin (2019-2024)

Table 106. Durex Industries Main Business

Table 107. Durex Industries Latest Developments

Table 108. OMEGA Engineering Basic Information, Industrial Thermocouples

Manufacturing Base, Sales Area and Its Competitors

Table 109. OMEGA Engineering Industrial Thermocouples Product Portfolios and

Specifications

Table 110. OMEGA Engineering Industrial Thermocouples Sales (K Units), Revenue (\$

Million), Price (USD/Unit) and Gross Margin (2019-2024)

Table 111. OMEGA Engineering Main Business

Table 112. OMEGA Engineering Latest Developments

Table 113. Belden Basic Information, Industrial Thermocouples Manufacturing Base,

Sales Area and Its Competitors

Table 114. Belden Industrial Thermocouples Product Portfolios and Specifications

Table 115. Belden Industrial Thermocouples Sales (K Units), Revenue (\$ Million), Price

(USD/Unit) and Gross Margin (2019-2024)

Table 116. Belden Main Business

Table 117. Belden Latest Developments

Table 118. Pelican Wire Basic Information, Industrial Thermocouples Manufacturing

Base, Sales Area and Its Competitors

Table 119. Pelican Wire Industrial Thermocouples Product Portfolios and Specifications

Table 120. Pelican Wire Industrial Thermocouples Sales (K Units), Revenue (\$ Million),

Price (USD/Unit) and Gross Margin (2019-2024)



Table 121. Pelican Wire Main Business

Table 122. Pelican Wire Latest Developments

Table 123. National Instruments Basic Information, Industrial Thermocouples

Manufacturing Base, Sales Area and Its Competitors

Table 124. National Instruments Industrial Thermocouples Product Portfolios and Specifications

Table 125. National Instruments Industrial Thermocouples Sales (K Units), Revenue (\$ Million), Price (USD/Unit) and Gross Margin (2019-2024)

Table 126. National Instruments Main Business

Table 127. National Instruments Latest Developments

Table 128. Indutrade (Pentronic) Basic Information, Industrial Thermocouples

Manufacturing Base, Sales Area and Its Competitors

Table 129. Indutrade (Pentronic) Industrial Thermocouples Product Portfolios and Specifications

Table 130. Indutrade (Pentronic) Industrial Thermocouples Sales (K Units), Revenue (\$ Million), Price (USD/Unit) and Gross Margin (2019-2024)

Table 131. Indutrade (Pentronic) Main Business

Table 132. Indutrade (Pentronic) Latest Developments

Table 133. Pyromation Basic Information, Industrial Thermocouples Manufacturing

Base, Sales Area and Its Competitors

Table 134. Pyromation Industrial Thermocouples Product Portfolios and Specifications

Table 135. Pyromation Industrial Thermocouples Sales (K Units), Revenue (\$ Million),

Price (USD/Unit) and Gross Margin (2019-2024)

Table 136. Pyromation Main Business

Table 137. Pyromation Latest Developments

Table 138. Dwyer Instruments Basic Information, Industrial Thermocouples

Manufacturing Base, Sales Area and Its Competitors

Table 139. Dwyer Instruments Industrial Thermocouples Product Portfolios and Specifications

Table 140. Dwyer Instruments Industrial Thermocouples Sales (K Units), Revenue (\$ Million), Price (USD/Unit) and Gross Margin (2019-2024)

Table 141. Dwyer Instruments Main Business

Table 142. Dwyer Instruments Latest Developments

Table 143. Tempco Basic Information, Industrial Thermocouples Manufacturing Base, Sales Area and Its Competitors

Table 144. Tempco Industrial Thermocouples Product Portfolios and Specifications

Table 145. Tempco Industrial Thermocouples Sales (K Units), Revenue (\$ Million),

Price (USD/Unit) and Gross Margin (2019-2024)

Table 146. Tempco Main Business



Table 147. Tempco Latest Developments

Table 148. CEL Basic Information, Industrial Thermocouples Manufacturing Base, Sales Area and Its Competitors

Table 149. CEL Industrial Thermocouples Product Portfolios and Specifications

Table 150. CEL Industrial Thermocouples Sales (K Units), Revenue (\$ Million), Price (USD/Unit) and Gross Margin (2019-2024)

Table 151. CEL Main Business

Table 152. CEL Latest Developments

Table 153. Thermo Sensors Corporation Basic Information, Industrial Thermocouples Manufacturing Base, Sales Area and Its Competitors

Table 154. Thermo Sensors Corporation Industrial Thermocouples Product Portfolios and Specifications

Table 155. Thermo Sensors Corporation Industrial Thermocouples Sales (K Units),

Revenue (\$ Million), Price (USD/Unit) and Gross Margin (2019-2024)

Table 156. Thermo Sensors Corporation Main Business

Table 157. Thermo Sensors Corporation Latest Developments



List Of Figures

LIST OF FIGURES

- Figure 1. Picture of Industrial Thermocouples
- Figure 2. Industrial Thermocouples Report Years Considered
- Figure 3. Research Objectives
- Figure 4. Research Methodology
- Figure 5. Research Process and Data Source
- Figure 6. Global Industrial Thermocouples Sales Growth Rate 2019-2030 (K Units)
- Figure 7. Global Industrial Thermocouples Revenue Growth Rate 2019-2030 (\$ Millions)
- Figure 8. Industrial Thermocouples Sales by Region (2019, 2023 & 2030) & (\$ Millions)
- Figure 9. Product Picture of Type K
- Figure 10. Product Picture of Type E
- Figure 11. Product Picture of Type N
- Figure 12. Product Picture of Type S
- Figure 13. Product Picture of Type R
- Figure 14. Product Picture of Type J
- Figure 15. Product Picture of Type T
- Figure 16. Global Industrial Thermocouples Sales Market Share by Type in 2023
- Figure 17. Global Industrial Thermocouples Revenue Market Share by Type (2019-2024)
- Figure 18. Industrial Thermocouples Consumed in Steel Industry
- Figure 19. Global Industrial Thermocouples Market: Steel Industry (2019-2024) & (K Units)
- Figure 20. Industrial Thermocouples Consumed in Glass and Ceramics Industry
- Figure 21. Global Industrial Thermocouples Market: Glass and Ceramics Industry (2019-2024) & (K Units)
- Figure 22. Industrial Thermocouples Consumed in Aerospace
- Figure 23. Global Industrial Thermocouples Market: Aerospace (2019-2024) & (K Units)
- Figure 24. Industrial Thermocouples Consumed in Metallurgy/Heat Treatment
- Figure 25. Global Industrial Thermocouples Market: Metallurgy/Heat Treatment (2019-2024) & (K Units)
- Figure 26. Industrial Thermocouples Consumed in Power Gen
- Figure 27. Global Industrial Thermocouples Market: Power Gen (2019-2024) & (K Units)
- Figure 28. Industrial Thermocouples Consumed in Aircraft Jet Engines
- Figure 29. Global Industrial Thermocouples Market: Aircraft Jet Engines (2019-2024) & (K Units)
- Figure 30. Industrial Thermocouples Consumed in Automotive/RTD



- Figure 31. Global Industrial Thermocouples Market: Automotive/RTD (2019-2024) & (K Units)
- Figure 32. Industrial Thermocouples Consumed in Medical
- Figure 33. Global Industrial Thermocouples Market: Medical (2019-2024) & (K Units)
- Figure 34. Industrial Thermocouples Consumed in Others
- Figure 35. Global Industrial Thermocouples Market: Others (2019-2024) & (K Units)
- Figure 36. Global Industrial Thermocouples Sales Market Share by Application (2023)
- Figure 37. Global Industrial Thermocouples Revenue Market Share by Application in 2023
- Figure 38. Industrial Thermocouples Sales Market by Company in 2023 (K Units)
- Figure 39. Global Industrial Thermocouples Sales Market Share by Company in 2023
- Figure 40. Industrial Thermocouples Revenue Market by Company in 2023 (\$ Million)
- Figure 41. Global Industrial Thermocouples Revenue Market Share by Company in 2023
- Figure 42. Global Industrial Thermocouples Sales Market Share by Geographic Region (2019-2024)
- Figure 43. Global Industrial Thermocouples Revenue Market Share by Geographic Region in 2023
- Figure 44. Americas Industrial Thermocouples Sales 2019-2024 (K Units)
- Figure 45. Americas Industrial Thermocouples Revenue 2019-2024 (\$ Millions)
- Figure 46. APAC Industrial Thermocouples Sales 2019-2024 (K Units)
- Figure 47. APAC Industrial Thermocouples Revenue 2019-2024 (\$ Millions)
- Figure 48. Europe Industrial Thermocouples Sales 2019-2024 (K Units)
- Figure 49. Europe Industrial Thermocouples Revenue 2019-2024 (\$ Millions)
- Figure 50. Middle East & Africa Industrial Thermocouples Sales 2019-2024 (K Units)
- Figure 51. Middle East & Africa Industrial Thermocouples Revenue 2019-2024 (\$ Millions)
- Figure 52. Americas Industrial Thermocouples Sales Market Share by Country in 2023
- Figure 53. Americas Industrial Thermocouples Revenue Market Share by Country in 2023
- Figure 54. Americas Industrial Thermocouples Sales Market Share by Type (2019-2024)
- Figure 55. Americas Industrial Thermocouples Sales Market Share by Application (2019-2024)
- Figure 56. United States Industrial Thermocouples Revenue Growth 2019-2024 (\$ Millions)
- Figure 57. Canada Industrial Thermocouples Revenue Growth 2019-2024 (\$ Millions)
- Figure 58. Mexico Industrial Thermocouples Revenue Growth 2019-2024 (\$ Millions)
- Figure 59. Brazil Industrial Thermocouples Revenue Growth 2019-2024 (\$ Millions)



- Figure 60. APAC Industrial Thermocouples Sales Market Share by Region in 2023
- Figure 61. APAC Industrial Thermocouples Revenue Market Share by Regions in 2023
- Figure 62. APAC Industrial Thermocouples Sales Market Share by Type (2019-2024)
- Figure 63. APAC Industrial Thermocouples Sales Market Share by Application (2019-2024)
- Figure 64. China Industrial Thermocouples Revenue Growth 2019-2024 (\$ Millions)
- Figure 65. Japan Industrial Thermocouples Revenue Growth 2019-2024 (\$ Millions)
- Figure 66. South Korea Industrial Thermocouples Revenue Growth 2019-2024 (\$ Millions)
- Figure 67. Southeast Asia Industrial Thermocouples Revenue Growth 2019-2024 (\$ Millions)
- Figure 68. India Industrial Thermocouples Revenue Growth 2019-2024 (\$ Millions)
- Figure 69. Australia Industrial Thermocouples Revenue Growth 2019-2024 (\$ Millions)
- Figure 70. China Taiwan Industrial Thermocouples Revenue Growth 2019-2024 (\$ Millions)
- Figure 71. Europe Industrial Thermocouples Sales Market Share by Country in 2023
- Figure 72. Europe Industrial Thermocouples Revenue Market Share by Country in 2023
- Figure 73. Europe Industrial Thermocouples Sales Market Share by Type (2019-2024)
- Figure 74. Europe Industrial Thermocouples Sales Market Share by Application (2019-2024)
- Figure 75. Germany Industrial Thermocouples Revenue Growth 2019-2024 (\$ Millions)
- Figure 76. France Industrial Thermocouples Revenue Growth 2019-2024 (\$ Millions)
- Figure 77. UK Industrial Thermocouples Revenue Growth 2019-2024 (\$ Millions)
- Figure 78. Italy Industrial Thermocouples Revenue Growth 2019-2024 (\$ Millions)
- Figure 79. Russia Industrial Thermocouples Revenue Growth 2019-2024 (\$ Millions)
- Figure 80. Middle East & Africa Industrial Thermocouples Sales Market Share by Country in 2023
- Figure 81. Middle East & Africa Industrial Thermocouples Revenue Market Share by Country in 2023
- Figure 82. Middle East & Africa Industrial Thermocouples Sales Market Share by Type (2019-2024)
- Figure 83. Middle East & Africa Industrial Thermocouples Sales Market Share by Application (2019-2024)
- Figure 84. Egypt Industrial Thermocouples Revenue Growth 2019-2024 (\$ Millions)
- Figure 85. South Africa Industrial Thermocouples Revenue Growth 2019-2024 (\$ Millions)
- Figure 86. Israel Industrial Thermocouples Revenue Growth 2019-2024 (\$ Millions)
- Figure 87. Turkey Industrial Thermocouples Revenue Growth 2019-2024 (\$ Millions)
- Figure 88. GCC Country Industrial Thermocouples Revenue Growth 2019-2024 (\$



Millions)

- Figure 89. Manufacturing Cost Structure Analysis of Industrial Thermocouples in 2023
- Figure 90. Manufacturing Process Analysis of Industrial Thermocouples
- Figure 91. Industry Chain Structure of Industrial Thermocouples
- Figure 92. Channels of Distribution
- Figure 93. Global Industrial Thermocouples Sales Market Forecast by Region (2025-2030)
- Figure 94. Global Industrial Thermocouples Revenue Market Share Forecast by Region (2025-2030)
- Figure 95. Global Industrial Thermocouples Sales Market Share Forecast by Type (2025-2030)
- Figure 96. Global Industrial Thermocouples Revenue Market Share Forecast by Type (2025-2030)
- Figure 97. Global Industrial Thermocouples Sales Market Share Forecast by Application (2025-2030)
- Figure 98. Global Industrial Thermocouples Revenue Market Share Forecast by Application (2025-2030)



I would like to order

Product name: Global Industrial Thermocouples Market Growth 2024-2030

Product link: https://marketpublishers.com/r/GC70FA8335BEN.html

Price: US\$ 3,660.00 (Single User License / Electronic Delivery)

If you want to order Corporate License or Hard Copy, please, contact our Customer

Service:

info@marketpublishers.com

Payment

To pay by Credit Card (Visa, MasterCard, American Express, PayPal), please, click button on product page https://marketpublishers.com/r/GC70FA8335BEN.html

To pay by Wire Transfer, please, fill in your contact details in the form below:

First name:		
Last name:		
Email:		
Company:		
Address:		
City:		
Zip code:		
Country:		
Tel:		
Fax:		
Your message:		
	**All fields are required	
	Custumer signature	

Please, note that by ordering from marketpublishers.com you are agreeing to our Terms & Conditions at https://marketpublishers.com/docs/terms.html

To place an order via fax simply print this form, fill in the information below and fax the completed form to +44 20 7900 3970