

Global Industrial Plasticine Market Growth 2023-2029

https://marketpublishers.com/r/GF231F0C8C8FEN.html

Date: October 2023

Pages: 101

Price: US\$ 3,660.00 (Single User License)

ID: GF231F0C8C8FEN

Abstracts

The report requires updating with new data and is sent in 48 hours after order is placed.

According to our LPI (LP Information) latest study, the global Industrial Plasticine market size was valued at US\$ million in 2022. With growing demand in downstream market and recovery from influence of COVID-19 and the Russia-Ukraine War, the Industrial Plasticine is forecast to a readjusted size of US\$ million by 2029 with a CAGR of % during review period.

The research report highlights the growth potential of the global Industrial Plasticine market. With recovery from influence of COVID-19 and the Russia-Ukraine War, Industrial Plasticine are expected to show stable growth in the future market. However, product differentiation, reducing costs, and supply chain optimization remain crucial for the widespread adoption of Industrial Plasticine. Market players need to invest in research and development, forge strategic partnerships, and align their offerings with evolving consumer preferences to capitalize on the immense opportunities presented by the Industrial Plasticine market.

Key Features:

The report on Industrial Plasticine market reflects various aspects and provide valuable insights into the industry.

Market Size and Growth: The research report provide an overview of the current size and growth of the Industrial Plasticine market. It may include historical data, market segmentation by Type (e.g., Sulfur-free, Sulfurous), and regional breakdowns.

Market Drivers and Challenges: The report can identify and analyse the factors driving the growth of the Industrial Plasticine market, such as government regulations,



environmental concerns, technological advancements, and changing consumer preferences. It can also highlight the challenges faced by the industry, including infrastructure limitations, range anxiety, and high upfront costs.

Competitive Landscape: The research report provides analysis of the competitive landscape within the Industrial Plasticine market. It includes profiles of key players, their market share, strategies, and product offerings. The report can also highlight emerging players and their potential impact on the market.

Technological Developments: The research report can delve into the latest technological developments in the Industrial Plasticine industry. This include advancements in Industrial Plasticine technology, Industrial Plasticine new entrants, Industrial Plasticine new investment, and other innovations that are shaping the future of Industrial Plasticine.

Downstream Procumbent Preference: The report can shed light on customer procumbent behaviour and adoption trends in the Industrial Plasticine market. It includes factors influencing customer 'purchasing decisions, preferences for Industrial Plasticine product.

Government Policies and Incentives: The research report analyse the impact of government policies and incentives on the Industrial Plasticine market. This may include an assessment of regulatory frameworks, subsidies, tax incentives, and other measures aimed at promoting Industrial Plasticine market. The report also evaluates the effectiveness of these policies in driving market growth.

Environmental Impact and Sustainability: The research report assess the environmental impact and sustainability aspects of the Industrial Plasticine market.

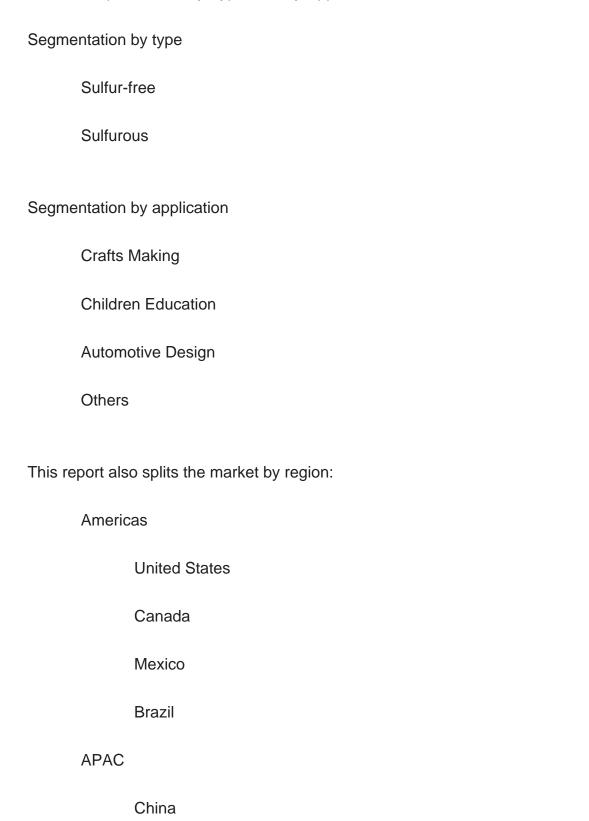
Market Forecasts and Future Outlook: Based on the analysis conducted, the research report provide market forecasts and outlook for the Industrial Plasticine industry. This includes projections of market size, growth rates, regional trends, and predictions on technological advancements and policy developments.

Recommendations and Opportunities: The report conclude with recommendations for industry stakeholders, policymakers, and investors. It highlights potential opportunities for market players to capitalize on emerging trends, overcome challenges, and contribute to the growth and development of the Industrial Plasticine market.

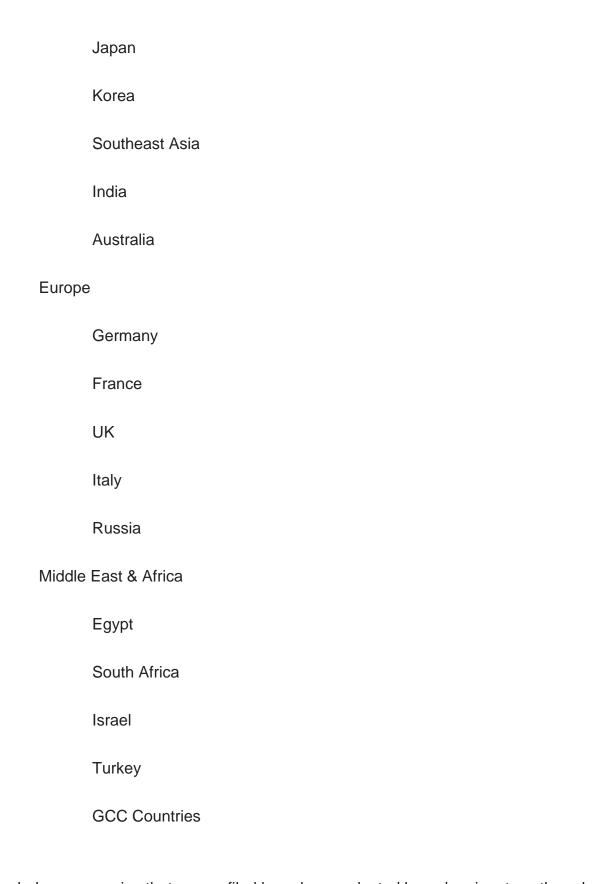


Market Segmentation:

Industrial Plasticine market is split by Type and by Application. For the period 2018-2029, the growth among segments provides accurate calculations and forecasts for consumption value by Type, and by Application in terms of volume and value.

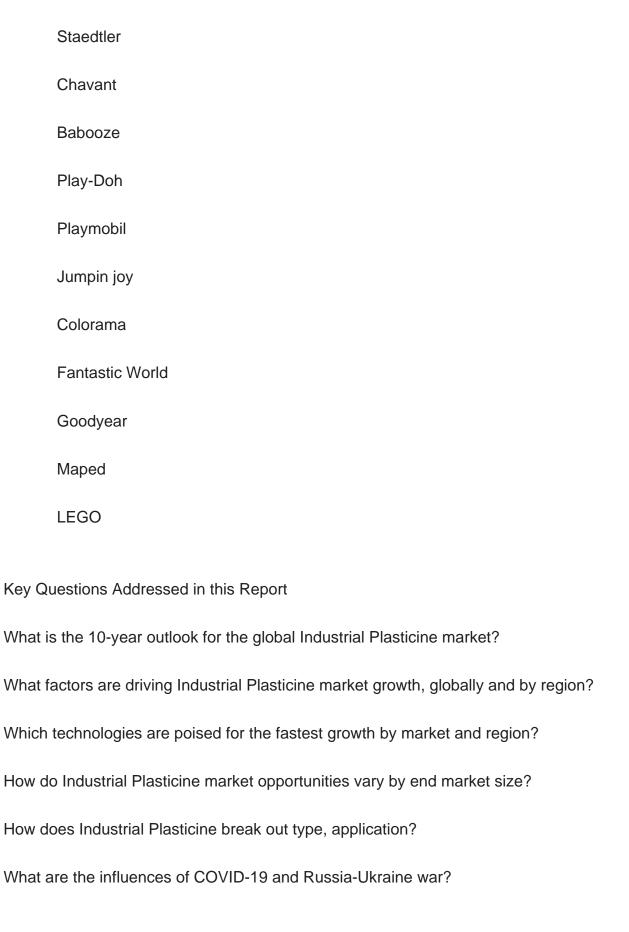






The below companies that are profiled have been selected based on inputs gathered from primary experts and analyzing the company's coverage, product portfolio, its market penetration.







Contents

1 SCOPE OF THE REPORT

- 1.1 Market Introduction
- 1.2 Years Considered
- 1.3 Research Objectives
- 1.4 Market Research Methodology
- 1.5 Research Process and Data Source
- 1.6 Economic Indicators
- 1.7 Currency Considered
- 1.8 Market Estimation Caveats

2 EXECUTIVE SUMMARY

- 2.1 World Market Overview
 - 2.1.1 Global Industrial Plasticine Annual Sales 2018-2029
- 2.1.2 World Current & Future Analysis for Industrial Plasticine by Geographic Region, 2018, 2022 & 2029
- 2.1.3 World Current & Future Analysis for Industrial Plasticine by Country/Region, 2018, 2022 & 2029
- 2.2 Industrial Plasticine Segment by Type
 - 2.2.1 Sulfur-free
 - 2.2.2 Sulfurous
- 2.3 Industrial Plasticine Sales by Type
 - 2.3.1 Global Industrial Plasticine Sales Market Share by Type (2018-2023)
 - 2.3.2 Global Industrial Plasticine Revenue and Market Share by Type (2018-2023)
 - 2.3.3 Global Industrial Plasticine Sale Price by Type (2018-2023)
- 2.4 Industrial Plasticine Segment by Application
 - 2.4.1 Crafts Making
 - 2.4.2 Children Education
 - 2.4.3 Automotive Design
 - 2.4.4 Others
- 2.5 Industrial Plasticine Sales by Application
- 2.5.1 Global Industrial Plasticine Sale Market Share by Application (2018-2023)
- 2.5.2 Global Industrial Plasticine Revenue and Market Share by Application (2018-2023)
 - 2.5.3 Global Industrial Plasticine Sale Price by Application (2018-2023)



3 GLOBAL INDUSTRIAL PLASTICINE BY COMPANY

- 3.1 Global Industrial Plasticine Breakdown Data by Company
 - 3.1.1 Global Industrial Plasticine Annual Sales by Company (2018-2023)
 - 3.1.2 Global Industrial Plasticine Sales Market Share by Company (2018-2023)
- 3.2 Global Industrial Plasticine Annual Revenue by Company (2018-2023)
 - 3.2.1 Global Industrial Plasticine Revenue by Company (2018-2023)
 - 3.2.2 Global Industrial Plasticine Revenue Market Share by Company (2018-2023)
- 3.3 Global Industrial Plasticine Sale Price by Company
- 3.4 Key Manufacturers Industrial Plasticine Producing Area Distribution, Sales Area, Product Type
 - 3.4.1 Key Manufacturers Industrial Plasticine Product Location Distribution
 - 3.4.2 Players Industrial Plasticine Products Offered
- 3.5 Market Concentration Rate Analysis
 - 3.5.1 Competition Landscape Analysis
 - 3.5.2 Concentration Ratio (CR3, CR5 and CR10) & (2018-2023)
- 3.6 New Products and Potential Entrants
- 3.7 Mergers & Acquisitions, Expansion

4 WORLD HISTORIC REVIEW FOR INDUSTRIAL PLASTICINE BY GEOGRAPHIC REGION

- 4.1 World Historic Industrial Plasticine Market Size by Geographic Region (2018-2023)
- 4.1.1 Global Industrial Plasticine Annual Sales by Geographic Region (2018-2023)
- 4.1.2 Global Industrial Plasticine Annual Revenue by Geographic Region (2018-2023)
- 4.2 World Historic Industrial Plasticine Market Size by Country/Region (2018-2023)
 - 4.2.1 Global Industrial Plasticine Annual Sales by Country/Region (2018-2023)
 - 4.2.2 Global Industrial Plasticine Annual Revenue by Country/Region (2018-2023)
- 4.3 Americas Industrial Plasticine Sales Growth
- 4.4 APAC Industrial Plasticine Sales Growth
- 4.5 Europe Industrial Plasticine Sales Growth
- 4.6 Middle East & Africa Industrial Plasticine Sales Growth

5 AMERICAS

- 5.1 Americas Industrial Plasticine Sales by Country
 - 5.1.1 Americas Industrial Plasticine Sales by Country (2018-2023)
 - 5.1.2 Americas Industrial Plasticine Revenue by Country (2018-2023)
- 5.2 Americas Industrial Plasticine Sales by Type



- 5.3 Americas Industrial Plasticine Sales by Application
- 5.4 United States
- 5.5 Canada
- 5.6 Mexico
- 5.7 Brazil

6 APAC

- 6.1 APAC Industrial Plasticine Sales by Region
 - 6.1.1 APAC Industrial Plasticine Sales by Region (2018-2023)
 - 6.1.2 APAC Industrial Plasticine Revenue by Region (2018-2023)
- 6.2 APAC Industrial Plasticine Sales by Type
- 6.3 APAC Industrial Plasticine Sales by Application
- 6.4 China
- 6.5 Japan
- 6.6 South Korea
- 6.7 Southeast Asia
- 6.8 India
- 6.9 Australia
- 6.10 China Taiwan

7 EUROPE

- 7.1 Europe Industrial Plasticine by Country
- 7.1.1 Europe Industrial Plasticine Sales by Country (2018-2023)
- 7.1.2 Europe Industrial Plasticine Revenue by Country (2018-2023)
- 7.2 Europe Industrial Plasticine Sales by Type
- 7.3 Europe Industrial Plasticine Sales by Application
- 7.4 Germany
- 7.5 France
- 7.6 UK
- 7.7 Italy
- 7.8 Russia

8 MIDDLE EAST & AFRICA

- 8.1 Middle East & Africa Industrial Plasticine by Country
- 8.1.1 Middle East & Africa Industrial Plasticine Sales by Country (2018-2023)
- 8.1.2 Middle East & Africa Industrial Plasticine Revenue by Country (2018-2023)



- 8.2 Middle East & Africa Industrial Plasticine Sales by Type
- 8.3 Middle East & Africa Industrial Plasticine Sales by Application
- 8.4 Egypt
- 8.5 South Africa
- 8.6 Israel
- 8.7 Turkey
- 8.8 GCC Countries

9 MARKET DRIVERS, CHALLENGES AND TRENDS

- 9.1 Market Drivers & Growth Opportunities
- 9.2 Market Challenges & Risks
- 9.3 Industry Trends

10 MANUFACTURING COST STRUCTURE ANALYSIS

- 10.1 Raw Material and Suppliers
- 10.2 Manufacturing Cost Structure Analysis of Industrial Plasticine
- 10.3 Manufacturing Process Analysis of Industrial Plasticine
- 10.4 Industry Chain Structure of Industrial Plasticine

11 MARKETING, DISTRIBUTORS AND CUSTOMER

- 11.1 Sales Channel
 - 11.1.1 Direct Channels
 - 11.1.2 Indirect Channels
- 11.2 Industrial Plasticine Distributors
- 11.3 Industrial Plasticine Customer

12 WORLD FORECAST REVIEW FOR INDUSTRIAL PLASTICINE BY GEOGRAPHIC REGION

- 12.1 Global Industrial Plasticine Market Size Forecast by Region
 - 12.1.1 Global Industrial Plasticine Forecast by Region (2024-2029)
 - 12.1.2 Global Industrial Plasticine Annual Revenue Forecast by Region (2024-2029)
- 12.2 Americas Forecast by Country
- 12.3 APAC Forecast by Region
- 12.4 Europe Forecast by Country
- 12.5 Middle East & Africa Forecast by Country



- 12.6 Global Industrial Plasticine Forecast by Type
- 12.7 Global Industrial Plasticine Forecast by Application

13 KEY PLAYERS ANALYSIS

- 13.1 Staedtler
 - 13.1.1 Staedtler Company Information
 - 13.1.2 Staedtler Industrial Plasticine Product Portfolios and Specifications
- 13.1.3 Staedtler Industrial Plasticine Sales, Revenue, Price and Gross Margin (2018-2023)
 - 13.1.4 Staedtler Main Business Overview
 - 13.1.5 Staedtler Latest Developments
- 13.2 Chavant
 - 13.2.1 Chavant Company Information
 - 13.2.2 Chavant Industrial Plasticine Product Portfolios and Specifications
- 13.2.3 Chavant Industrial Plasticine Sales, Revenue, Price and Gross Margin (2018-2023)
 - 13.2.4 Chavant Main Business Overview
 - 13.2.5 Chavant Latest Developments
- 13.3 Babooze
 - 13.3.1 Babooze Company Information
 - 13.3.2 Babooze Industrial Plasticine Product Portfolios and Specifications
- 13.3.3 Babooze Industrial Plasticine Sales, Revenue, Price and Gross Margin (2018-2023)
 - 13.3.4 Babooze Main Business Overview
 - 13.3.5 Babooze Latest Developments
- 13.4 Play-Doh
- 13.4.1 Play-Doh Company Information
- 13.4.2 Play-Doh Industrial Plasticine Product Portfolios and Specifications
- 13.4.3 Play-Doh Industrial Plasticine Sales, Revenue, Price and Gross Margin (2018-2023)
 - 13.4.4 Play-Doh Main Business Overview
 - 13.4.5 Play-Doh Latest Developments
- 13.5 Playmobil
- 13.5.1 Playmobil Company Information
- 13.5.2 Playmobil Industrial Plasticine Product Portfolios and Specifications
- 13.5.3 Playmobil Industrial Plasticine Sales, Revenue, Price and Gross Margin (2018-2023)
 - 13.5.4 Playmobil Main Business Overview



- 13.5.5 Playmobil Latest Developments
- 13.6 Jumpin joy
 - 13.6.1 Jumpin joy Company Information
 - 13.6.2 Jumpin joy Industrial Plasticine Product Portfolios and Specifications
- 13.6.3 Jumpin joy Industrial Plasticine Sales, Revenue, Price and Gross Margin (2018-2023)
 - 13.6.4 Jumpin joy Main Business Overview
 - 13.6.5 Jumpin joy Latest Developments
- 13.7 Colorama
 - 13.7.1 Colorama Company Information
 - 13.7.2 Colorama Industrial Plasticine Product Portfolios and Specifications
- 13.7.3 Colorama Industrial Plasticine Sales, Revenue, Price and Gross Margin (2018-2023)
 - 13.7.4 Colorama Main Business Overview
 - 13.7.5 Colorama Latest Developments
- 13.8 Fantastic World
 - 13.8.1 Fantastic World Company Information
 - 13.8.2 Fantastic World Industrial Plasticine Product Portfolios and Specifications
- 13.8.3 Fantastic World Industrial Plasticine Sales, Revenue, Price and Gross Margin (2018-2023)
 - 13.8.4 Fantastic World Main Business Overview
 - 13.8.5 Fantastic World Latest Developments
- 13.9 Goodyear
 - 13.9.1 Goodyear Company Information
 - 13.9.2 Goodyear Industrial Plasticine Product Portfolios and Specifications
- 13.9.3 Goodyear Industrial Plasticine Sales, Revenue, Price and Gross Margin (2018-2023)
 - 13.9.4 Goodyear Main Business Overview
 - 13.9.5 Goodyear Latest Developments
- 13.10 Maped
 - 13.10.1 Maped Company Information
 - 13.10.2 Maped Industrial Plasticine Product Portfolios and Specifications
- 13.10.3 Maped Industrial Plasticine Sales, Revenue, Price and Gross Margin (2018-2023)
 - 13.10.4 Maped Main Business Overview
 - 13.10.5 Maped Latest Developments
- 13.11 LEGO
- 13.11.1 LEGO Company Information
- 13.11.2 LEGO Industrial Plasticine Product Portfolios and Specifications



13.11.3 LEGO Industrial Plasticine Sales, Revenue, Price and Gross Margin (2018-2023)

13.11.4 LEGO Main Business Overview

13.11.5 LEGO Latest Developments

14 RESEARCH FINDINGS AND CONCLUSION



List Of Tables

LIST OF TABLES

- Table 1. Industrial Plasticine Annual Sales CAGR by Geographic Region (2018, 2022 &
- 2029) & (\$ millions)
- Table 2. Industrial Plasticine Annual Sales CAGR by Country/Region (2018, 2022 &
- 2029) & (\$ millions)
- Table 3. Major Players of Sulfur-free
- Table 4. Major Players of Sulfurous
- Table 5. Global Industrial Plasticine Sales by Type (2018-2023) & (Tons)
- Table 6. Global Industrial Plasticine Sales Market Share by Type (2018-2023)
- Table 7. Global Industrial Plasticine Revenue by Type (2018-2023) & (\$ million)
- Table 8. Global Industrial Plasticine Revenue Market Share by Type (2018-2023)
- Table 9. Global Industrial Plasticine Sale Price by Type (2018-2023) & (US\$/Ton)
- Table 10. Global Industrial Plasticine Sales by Application (2018-2023) & (Tons)
- Table 11. Global Industrial Plasticine Sales Market Share by Application (2018-2023)
- Table 12. Global Industrial Plasticine Revenue by Application (2018-2023)
- Table 13. Global Industrial Plasticine Revenue Market Share by Application (2018-2023)
- Table 14. Global Industrial Plasticine Sale Price by Application (2018-2023) & (US\$/Ton)
- Table 15. Global Industrial Plasticine Sales by Company (2018-2023) & (Tons)
- Table 16. Global Industrial Plasticine Sales Market Share by Company (2018-2023)
- Table 17. Global Industrial Plasticine Revenue by Company (2018-2023) (\$ Millions)
- Table 18. Global Industrial Plasticine Revenue Market Share by Company (2018-2023)
- Table 19. Global Industrial Plasticine Sale Price by Company (2018-2023) & (US\$/Ton)
- Table 20. Key Manufacturers Industrial Plasticine Producing Area Distribution and Sales Area
- Table 21. Players Industrial Plasticine Products Offered
- Table 22. Industrial Plasticine Concentration Ratio (CR3, CR5 and CR10) & (2018-2023)
- Table 23. New Products and Potential Entrants
- Table 24. Mergers & Acquisitions, Expansion
- Table 25. Global Industrial Plasticine Sales by Geographic Region (2018-2023) & (Tons)
- Table 26. Global Industrial Plasticine Sales Market Share Geographic Region (2018-2023)
- Table 27. Global Industrial Plasticine Revenue by Geographic Region (2018-2023) & (\$



millions)

- Table 28. Global Industrial Plasticine Revenue Market Share by Geographic Region (2018-2023)
- Table 29. Global Industrial Plasticine Sales by Country/Region (2018-2023) & (Tons)
- Table 30. Global Industrial Plasticine Sales Market Share by Country/Region (2018-2023)
- Table 31. Global Industrial Plasticine Revenue by Country/Region (2018-2023) & (\$ millions)
- Table 32. Global Industrial Plasticine Revenue Market Share by Country/Region (2018-2023)
- Table 33. Americas Industrial Plasticine Sales by Country (2018-2023) & (Tons)
- Table 34. Americas Industrial Plasticine Sales Market Share by Country (2018-2023)
- Table 35. Americas Industrial Plasticine Revenue by Country (2018-2023) & (\$ Millions)
- Table 36. Americas Industrial Plasticine Revenue Market Share by Country (2018-2023)
- Table 37. Americas Industrial Plasticine Sales by Type (2018-2023) & (Tons)
- Table 38. Americas Industrial Plasticine Sales by Application (2018-2023) & (Tons)
- Table 39. APAC Industrial Plasticine Sales by Region (2018-2023) & (Tons)
- Table 40. APAC Industrial Plasticine Sales Market Share by Region (2018-2023)
- Table 41. APAC Industrial Plasticine Revenue by Region (2018-2023) & (\$ Millions)
- Table 42. APAC Industrial Plasticine Revenue Market Share by Region (2018-2023)
- Table 43. APAC Industrial Plasticine Sales by Type (2018-2023) & (Tons)
- Table 44. APAC Industrial Plasticine Sales by Application (2018-2023) & (Tons)
- Table 45. Europe Industrial Plasticine Sales by Country (2018-2023) & (Tons)
- Table 46. Europe Industrial Plasticine Sales Market Share by Country (2018-2023)
- Table 47. Europe Industrial Plasticine Revenue by Country (2018-2023) & (\$ Millions)
- Table 48. Europe Industrial Plasticine Revenue Market Share by Country (2018-2023)
- Table 49. Europe Industrial Plasticine Sales by Type (2018-2023) & (Tons)
- Table 50. Europe Industrial Plasticine Sales by Application (2018-2023) & (Tons)
- Table 51. Middle East & Africa Industrial Plasticine Sales by Country (2018-2023) & (Tons)
- Table 52. Middle East & Africa Industrial Plasticine Sales Market Share by Country (2018-2023)
- Table 53. Middle East & Africa Industrial Plasticine Revenue by Country (2018-2023) & (\$ Millions)
- Table 54. Middle East & Africa Industrial Plasticine Revenue Market Share by Country (2018-2023)
- Table 55. Middle East & Africa Industrial Plasticine Sales by Type (2018-2023) & (Tons)
- Table 56. Middle East & Africa Industrial Plasticine Sales by Application (2018-2023) & (Tons)



- Table 57. Key Market Drivers & Growth Opportunities of Industrial Plasticine
- Table 58. Key Market Challenges & Risks of Industrial Plasticine
- Table 59. Key Industry Trends of Industrial Plasticine
- Table 60. Industrial Plasticine Raw Material
- Table 61. Key Suppliers of Raw Materials
- Table 62. Industrial Plasticine Distributors List
- Table 63. Industrial Plasticine Customer List
- Table 64. Global Industrial Plasticine Sales Forecast by Region (2024-2029) & (Tons)
- Table 65. Global Industrial Plasticine Revenue Forecast by Region (2024-2029) & (\$ millions)
- Table 66. Americas Industrial Plasticine Sales Forecast by Country (2024-2029) & (Tons)
- Table 67. Americas Industrial Plasticine Revenue Forecast by Country (2024-2029) & (\$ millions)
- Table 68. APAC Industrial Plasticine Sales Forecast by Region (2024-2029) & (Tons)
- Table 69. APAC Industrial Plasticine Revenue Forecast by Region (2024-2029) & (\$ millions)
- Table 70. Europe Industrial Plasticine Sales Forecast by Country (2024-2029) & (Tons)
- Table 71. Europe Industrial Plasticine Revenue Forecast by Country (2024-2029) & (\$ millions)
- Table 72. Middle East & Africa Industrial Plasticine Sales Forecast by Country (2024-2029) & (Tons)
- Table 73. Middle East & Africa Industrial Plasticine Revenue Forecast by Country (2024-2029) & (\$ millions)
- Table 74. Global Industrial Plasticine Sales Forecast by Type (2024-2029) & (Tons)
- Table 75. Global Industrial Plasticine Revenue Forecast by Type (2024-2029) & (\$ Millions)
- Table 76. Global Industrial Plasticine Sales Forecast by Application (2024-2029) & (Tons)
- Table 77. Global Industrial Plasticine Revenue Forecast by Application (2024-2029) & (\$ Millions)
- Table 78. Staedtler Basic Information, Industrial Plasticine Manufacturing Base, Sales Area and Its Competitors
- Table 79. Staedtler Industrial Plasticine Product Portfolios and Specifications
- Table 80. Staedtler Industrial Plasticine Sales (Tons), Revenue (\$ Million), Price (US\$/Ton) and Gross Margin (2018-2023)
- Table 81. Staedtler Main Business
- Table 82. Staedtler Latest Developments
- Table 83. Chavant Basic Information, Industrial Plasticine Manufacturing Base, Sales



Area and Its Competitors

Table 84. Chavant Industrial Plasticine Product Portfolios and Specifications

Table 85. Chavant Industrial Plasticine Sales (Tons), Revenue (\$ Million), Price

(US\$/Ton) and Gross Margin (2018-2023)

Table 86. Chavant Main Business

Table 87. Chavant Latest Developments

Table 88. Babooze Basic Information, Industrial Plasticine Manufacturing Base, Sales

Area and Its Competitors

Table 89. Babooze Industrial Plasticine Product Portfolios and Specifications

Table 90. Babooze Industrial Plasticine Sales (Tons), Revenue (\$ Million), Price

(US\$/Ton) and Gross Margin (2018-2023)

Table 91. Babooze Main Business

Table 92. Babooze Latest Developments

Table 93. Play-Doh Basic Information, Industrial Plasticine Manufacturing Base, Sales

Area and Its Competitors

Table 94. Play-Doh Industrial Plasticine Product Portfolios and Specifications

Table 95. Play-Doh Industrial Plasticine Sales (Tons), Revenue (\$ Million), Price

(US\$/Ton) and Gross Margin (2018-2023)

Table 96. Play-Doh Main Business

Table 97. Play-Doh Latest Developments

Table 98. Playmobil Basic Information, Industrial Plasticine Manufacturing Base, Sales

Area and Its Competitors

Table 99. Playmobil Industrial Plasticine Product Portfolios and Specifications

Table 100. Playmobil Industrial Plasticine Sales (Tons), Revenue (\$ Million), Price

(US\$/Ton) and Gross Margin (2018-2023)

Table 101. Playmobil Main Business

Table 102. Playmobil Latest Developments

Table 103. Jumpin joy Basic Information, Industrial Plasticine Manufacturing Base,

Sales Area and Its Competitors

Table 104. Jumpin joy Industrial Plasticine Product Portfolios and Specifications

Table 105. Jumpin joy Industrial Plasticine Sales (Tons), Revenue (\$ Million), Price

(US\$/Ton) and Gross Margin (2018-2023)

Table 106. Jumpin joy Main Business

Table 107. Jumpin joy Latest Developments

Table 108. Colorama Basic Information, Industrial Plasticine Manufacturing Base, Sales

Area and Its Competitors

Table 109. Colorama Industrial Plasticine Product Portfolios and Specifications

Table 110. Colorama Industrial Plasticine Sales (Tons), Revenue (\$ Million), Price

(US\$/Ton) and Gross Margin (2018-2023)



- Table 111. Colorama Main Business
- Table 112. Colorama Latest Developments
- Table 113. Fantastic World Basic Information, Industrial Plasticine Manufacturing Base,

Sales Area and Its Competitors

- Table 114. Fantastic World Industrial Plasticine Product Portfolios and Specifications
- Table 115. Fantastic World Industrial Plasticine Sales (Tons), Revenue (\$ Million), Price

(US\$/Ton) and Gross Margin (2018-2023)

- Table 116. Fantastic World Main Business
- Table 117. Fantastic World Latest Developments
- Table 118. Goodyear Basic Information, Industrial Plasticine Manufacturing Base, Sales Area and Its Competitors
- Table 119. Goodyear Industrial Plasticine Product Portfolios and Specifications
- Table 120. Goodyear Industrial Plasticine Sales (Tons), Revenue (\$ Million), Price

(US\$/Ton) and Gross Margin (2018-2023)

- Table 121. Goodyear Main Business
- Table 122. Goodyear Latest Developments
- Table 123. Maped Basic Information, Industrial Plasticine Manufacturing Base, Sales Area and Its Competitors
- Table 124. Maped Industrial Plasticine Product Portfolios and Specifications
- Table 125. Maped Industrial Plasticine Sales (Tons), Revenue (\$ Million), Price

(US\$/Ton) and Gross Margin (2018-2023)

- Table 126. Maped Main Business
- Table 127. Maped Latest Developments
- Table 128. LEGO Basic Information, Industrial Plasticine Manufacturing Base, Sales Area and Its Competitors
- Table 129. LEGO Industrial Plasticine Product Portfolios and Specifications
- Table 130. LEGO Industrial Plasticine Sales (Tons), Revenue (\$ Million), Price

(US\$/Ton) and Gross Margin (2018-2023)

- Table 131. LEGO Main Business
- Table 132. LEGO Latest Developments



List Of Figures

LIST OF FIGURES

- Figure 1. Picture of Industrial Plasticine
- Figure 2. Industrial Plasticine Report Years Considered
- Figure 3. Research Objectives
- Figure 4. Research Methodology
- Figure 5. Research Process and Data Source
- Figure 6. Global Industrial Plasticine Sales Growth Rate 2018-2029 (Tons)
- Figure 7. Global Industrial Plasticine Revenue Growth Rate 2018-2029 (\$ Millions)
- Figure 8. Industrial Plasticine Sales by Region (2018, 2022 & 2029) & (\$ Millions)
- Figure 9. Product Picture of Sulfur-free
- Figure 10. Product Picture of Sulfurous
- Figure 11. Global Industrial Plasticine Sales Market Share by Type in 2022
- Figure 12. Global Industrial Plasticine Revenue Market Share by Type (2018-2023)
- Figure 13. Industrial Plasticine Consumed in Crafts Making
- Figure 14. Global Industrial Plasticine Market: Crafts Making (2018-2023) & (Tons)
- Figure 15. Industrial Plasticine Consumed in Children Education
- Figure 16. Global Industrial Plasticine Market: Children Education (2018-2023) & (Tons)
- Figure 17. Industrial Plasticine Consumed in Automotive Design
- Figure 18. Global Industrial Plasticine Market: Automotive Design (2018-2023) & (Tons)
- Figure 19. Industrial Plasticine Consumed in Others
- Figure 20. Global Industrial Plasticine Market: Others (2018-2023) & (Tons)
- Figure 21. Global Industrial Plasticine Sales Market Share by Application (2022)
- Figure 22. Global Industrial Plasticine Revenue Market Share by Application in 2022
- Figure 23. Industrial Plasticine Sales Market by Company in 2022 (Tons)
- Figure 24. Global Industrial Plasticine Sales Market Share by Company in 2022
- Figure 25. Industrial Plasticine Revenue Market by Company in 2022 (\$ Million)
- Figure 26. Global Industrial Plasticine Revenue Market Share by Company in 2022
- Figure 27. Global Industrial Plasticine Sales Market Share by Geographic Region (2018-2023)
- Figure 28. Global Industrial Plasticine Revenue Market Share by Geographic Region in 2022
- Figure 29. Americas Industrial Plasticine Sales 2018-2023 (Tons)
- Figure 30. Americas Industrial Plasticine Revenue 2018-2023 (\$ Millions)
- Figure 31. APAC Industrial Plasticine Sales 2018-2023 (Tons)
- Figure 32. APAC Industrial Plasticine Revenue 2018-2023 (\$ Millions)
- Figure 33. Europe Industrial Plasticine Sales 2018-2023 (Tons)



- Figure 34. Europe Industrial Plasticine Revenue 2018-2023 (\$ Millions)
- Figure 35. Middle East & Africa Industrial Plasticine Sales 2018-2023 (Tons)
- Figure 36. Middle East & Africa Industrial Plasticine Revenue 2018-2023 (\$ Millions)
- Figure 37. Americas Industrial Plasticine Sales Market Share by Country in 2022
- Figure 38. Americas Industrial Plasticine Revenue Market Share by Country in 2022
- Figure 39. Americas Industrial Plasticine Sales Market Share by Type (2018-2023)
- Figure 40. Americas Industrial Plasticine Sales Market Share by Application (2018-2023)
- Figure 41. United States Industrial Plasticine Revenue Growth 2018-2023 (\$ Millions)
- Figure 42. Canada Industrial Plasticine Revenue Growth 2018-2023 (\$ Millions)
- Figure 43. Mexico Industrial Plasticine Revenue Growth 2018-2023 (\$ Millions)
- Figure 44. Brazil Industrial Plasticine Revenue Growth 2018-2023 (\$ Millions)
- Figure 45. APAC Industrial Plasticine Sales Market Share by Region in 2022
- Figure 46. APAC Industrial Plasticine Revenue Market Share by Regions in 2022
- Figure 47. APAC Industrial Plasticine Sales Market Share by Type (2018-2023)
- Figure 48. APAC Industrial Plasticine Sales Market Share by Application (2018-2023)
- Figure 49. China Industrial Plasticine Revenue Growth 2018-2023 (\$ Millions)
- Figure 50. Japan Industrial Plasticine Revenue Growth 2018-2023 (\$ Millions)
- Figure 51. South Korea Industrial Plasticine Revenue Growth 2018-2023 (\$ Millions)
- Figure 52. Southeast Asia Industrial Plasticine Revenue Growth 2018-2023 (\$ Millions)
- Figure 53. India Industrial Plasticine Revenue Growth 2018-2023 (\$ Millions)
- Figure 54. Australia Industrial Plasticine Revenue Growth 2018-2023 (\$ Millions)
- Figure 55. China Taiwan Industrial Plasticine Revenue Growth 2018-2023 (\$ Millions)
- Figure 56. Europe Industrial Plasticine Sales Market Share by Country in 2022
- Figure 57. Europe Industrial Plasticine Revenue Market Share by Country in 2022
- Figure 58. Europe Industrial Plasticine Sales Market Share by Type (2018-2023)
- Figure 59. Europe Industrial Plasticine Sales Market Share by Application (2018-2023)
- Figure 60. Germany Industrial Plasticine Revenue Growth 2018-2023 (\$ Millions)
- Figure 61. France Industrial Plasticine Revenue Growth 2018-2023 (\$ Millions)
- Figure 62. UK Industrial Plasticine Revenue Growth 2018-2023 (\$ Millions)
- Figure 63. Italy Industrial Plasticine Revenue Growth 2018-2023 (\$ Millions)
- Figure 64. Russia Industrial Plasticine Revenue Growth 2018-2023 (\$ Millions)
- Figure 65. Middle East & Africa Industrial Plasticine Sales Market Share by Country in 2022
- Figure 66. Middle East & Africa Industrial Plasticine Revenue Market Share by Country in 2022
- Figure 67. Middle East & Africa Industrial Plasticine Sales Market Share by Type (2018-2023)
- Figure 68. Middle East & Africa Industrial Plasticine Sales Market Share by Application



(2018-2023)

- Figure 69. Egypt Industrial Plasticine Revenue Growth 2018-2023 (\$ Millions)
- Figure 70. South Africa Industrial Plasticine Revenue Growth 2018-2023 (\$ Millions)
- Figure 71. Israel Industrial Plasticine Revenue Growth 2018-2023 (\$ Millions)
- Figure 72. Turkey Industrial Plasticine Revenue Growth 2018-2023 (\$ Millions)
- Figure 73. GCC Country Industrial Plasticine Revenue Growth 2018-2023 (\$ Millions)
- Figure 74. Manufacturing Cost Structure Analysis of Industrial Plasticine in 2022
- Figure 75. Manufacturing Process Analysis of Industrial Plasticine
- Figure 76. Industry Chain Structure of Industrial Plasticine
- Figure 77. Channels of Distribution
- Figure 78. Global Industrial Plasticine Sales Market Forecast by Region (2024-2029)
- Figure 79. Global Industrial Plasticine Revenue Market Share Forecast by Region (2024-2029)
- Figure 80. Global Industrial Plasticine Sales Market Share Forecast by Type (2024-2029)
- Figure 81. Global Industrial Plasticine Revenue Market Share Forecast by Type (2024-2029)
- Figure 82. Global Industrial Plasticine Sales Market Share Forecast by Application (2024-2029)
- Figure 83. Global Industrial Plasticine Revenue Market Share Forecast by Application (2024-2029)



I would like to order

Product name: Global Industrial Plasticine Market Growth 2023-2029
Product link: https://marketpublishers.com/r/GF231F0C8C8FEN.html

Price: US\$ 3,660.00 (Single User License / Electronic Delivery)

If you want to order Corporate License or Hard Copy, please, contact our Customer

Service:

info@marketpublishers.com

Payment

To pay by Credit Card (Visa, MasterCard, American Express, PayPal), please, click button on product page https://marketpublishers.com/r/GF231F0C8C8FEN.html

To pay by Wire Transfer, please, fill in your contact details in the form below:

First name:	
Last name:	
Email:	
Company:	
Address:	
City:	
Zip code:	
Country:	
Tel:	
Fax:	
Your message:	
	**All fields are required
	Custumer signature

Please, note that by ordering from marketpublishers.com you are agreeing to our Terms & Conditions at https://marketpublishers.com/docs/terms.html

To place an order via fax simply print this form, fill in the information below and fax the completed form to +44 20 7900 3970