

Global Industrial Hyperspectral Imaging Camera Market Growth 2024-2030

https://marketpublishers.com/r/GE21EB9E5A7FEN.html

Date: July 2024

Pages: 122

Price: US\$ 3,660.00 (Single User License)

ID: GE21EB9E5A7FEN

Abstracts

The report requires updating with new data and is sent in 48 hours after order is placed.

Hyperspectral imaging cameras are advanced imaging devices that capture detailed spectral information across a wide range of wavelengths. Unlike traditional cameras that capture images in three color channels (red, green, and blue), hyperspectral cameras capture images in hundreds or even thousands of narrow spectral bands across the electromagnetic spectrum. This enables them to detect subtle differences in spectral signatures that are not visible to the human eye.

The global Industrial Hyperspectral Imaging Camera market size is projected to grow from US\$ million in 2024 to US\$ million in 2030; it is expected to grow at a CAGR of %from 2024 to 2030.

LP Information, Inc. (LPI) 'newest research report, the "Industrial Hyperspectral Imaging Camera Industry Forecast" looks at past sales and reviews total world Industrial Hyperspectral Imaging Camera sales in 2023, providing a comprehensive analysis by region and market sector of projected Industrial Hyperspectral Imaging Camera sales for 2024 through 2030. With Industrial Hyperspectral Imaging Camera sales broken down by region, market sector and sub-sector, this report provides a detailed analysis in US\$ millions of the world Industrial Hyperspectral Imaging Camera industry.

This Insight Report provides a comprehensive analysis of the global Industrial Hyperspectral Imaging Camera landscape and highlights key trends related to product segmentation, company formation, revenue, and market share, latest development, and M&A activity. This report also analyzes the strategies of leading global companies with



a focus on Industrial Hyperspectral Imaging Camera portfolios and capabilities, market entry strategies, market positions, and geographic footprints, to better understand these firms' unique position in an accelerating global Industrial Hyperspectral Imaging Camera market.

This Insight Report evaluates the key market trends, drivers, and affecting factors shaping the global outlook for Industrial Hyperspectral Imaging Camera and breaks down the forecast by Type, by Application, geography, and market size to highlight emerging pockets of opportunity. With a transparent methodology based on hundreds of bottom-up qualitative and quantitative market inputs, this study forecast offers a highly nuanced view of the current state and future trajectory in the global Industrial Hyperspectral Imaging Camera.

United States market for Industrial Hyperspectral Imaging Camera is estimated to increase from US\$ million in 2023 to US\$ million by 2030, at a CAGR of % from 2024 through 2030.

China market for Industrial Hyperspectral Imaging Camera is estimated to increase from US\$ million in 2023 to US\$ million by 2030, at a CAGR of % from 2024 through 2030.

Europe market for Industrial Hyperspectral Imaging Camera is estimated to increase from US\$ million in 2023 to US\$ million by 2030, at a CAGR of % from 2024 through 2030.

Global key Industrial Hyperspectral Imaging Camera players cover Specim, Konica Minolta Sensing, Headwall Photonics, Telops, Cubert GmbH, etc. In terms of revenue, the global two largest companies occupied for a share nearly

% in 2023.

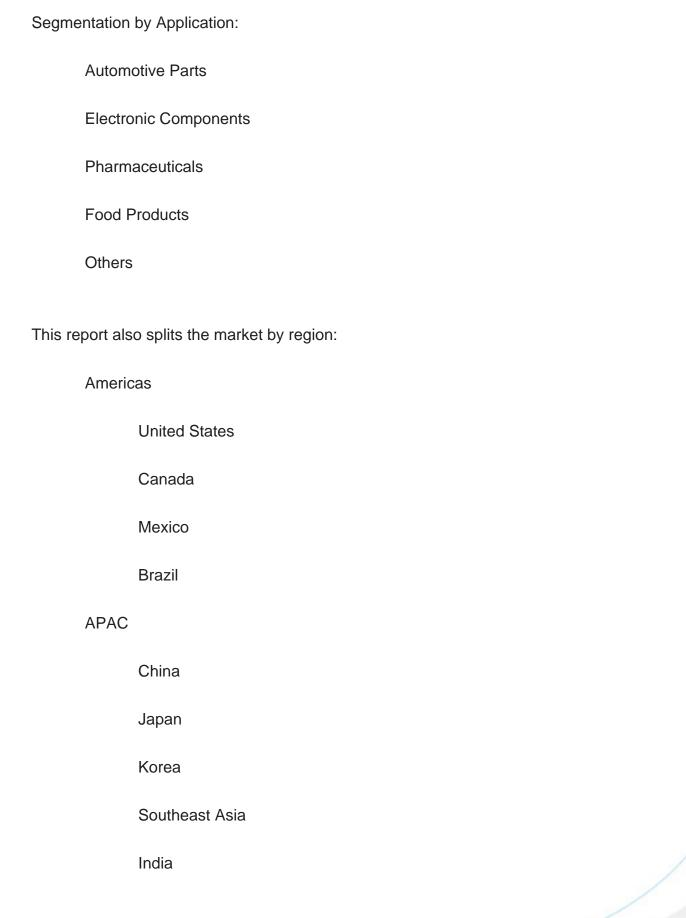
This report presents a comprehensive overview, market shares, and growth opportunities of Industrial Hyperspectral Imaging Camera market by product type, application, key manufacturers and key regions and countries.

Segmentation by Type:

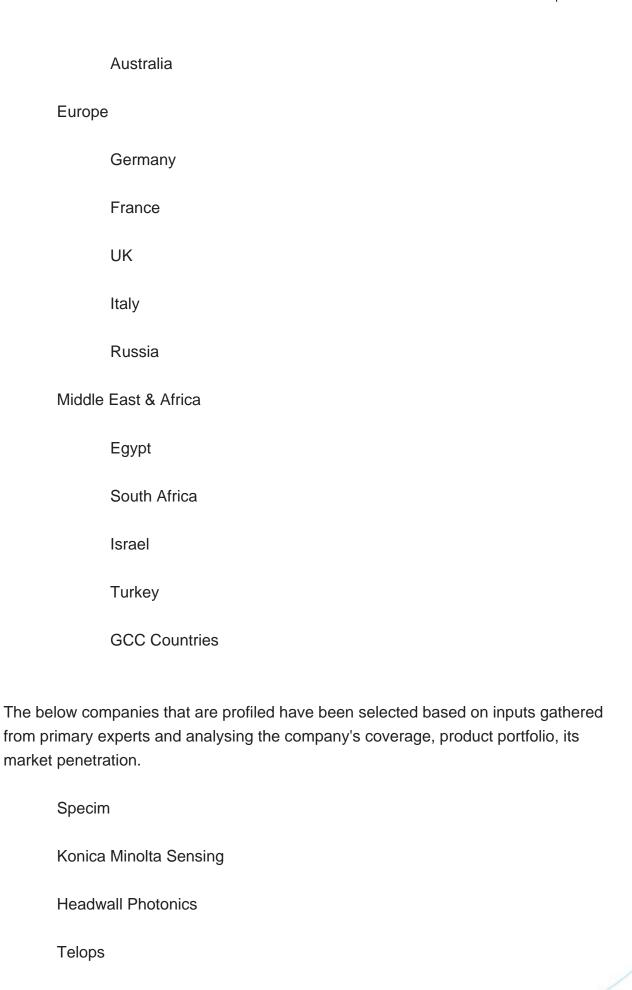
Pushbroom Hyperspectral Cameras

Snapshot Hyperspectral Cameras

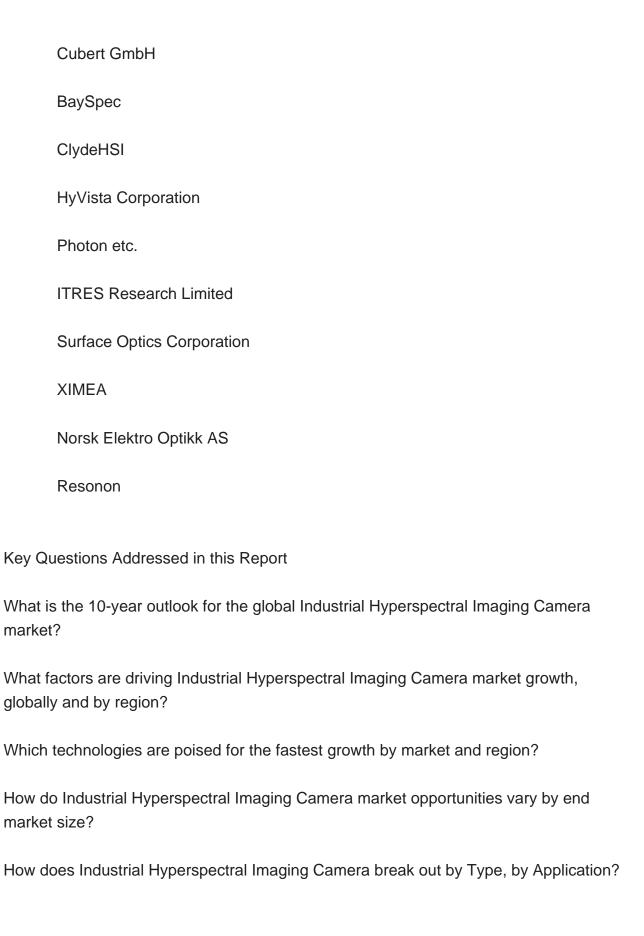














Contents

1 SCOPE OF THE REPORT

- 1.1 Market Introduction
- 1.2 Years Considered
- 1.3 Research Objectives
- 1.4 Market Research Methodology
- 1.5 Research Process and Data Source
- 1.6 Economic Indicators
- 1.7 Currency Considered
- 1.8 Market Estimation Caveats

2 EXECUTIVE SUMMARY

- 2.1 World Market Overview
 - 2.1.1 Global Industrial Hyperspectral Imaging Camera Annual Sales 2019-2030
- 2.1.2 World Current & Future Analysis for Industrial Hyperspectral Imaging Camera by Geographic Region, 2019, 2023 & 2030
- 2.1.3 World Current & Future Analysis for Industrial Hyperspectral Imaging Camera by Country/Region, 2019, 2023 & 2030
- 2.2 Industrial Hyperspectral Imaging Camera Segment by Type
 - 2.2.1 Pushbroom Hyperspectral Cameras
 - 2.2.2 Snapshot Hyperspectral Cameras
- 2.3 Industrial Hyperspectral Imaging Camera Sales by Type
- 2.3.1 Global Industrial Hyperspectral Imaging Camera Sales Market Share by Type (2019-2024)
- 2.3.2 Global Industrial Hyperspectral Imaging Camera Revenue and Market Share by Type (2019-2024)
- 2.3.3 Global Industrial Hyperspectral Imaging Camera Sale Price by Type (2019-2024)
- 2.4 Industrial Hyperspectral Imaging Camera Segment by Application
 - 2.4.1 Automotive Parts
 - 2.4.2 Electronic Components
 - 2.4.3 Pharmaceuticals
 - 2.4.4 Food Products
 - 2.4.5 Others
- 2.5 Industrial Hyperspectral Imaging Camera Sales by Application
- 2.5.1 Global Industrial Hyperspectral Imaging Camera Sale Market Share by Application (2019-2024)



- 2.5.2 Global Industrial Hyperspectral Imaging Camera Revenue and Market Share by Application (2019-2024)
- 2.5.3 Global Industrial Hyperspectral Imaging Camera Sale Price by Application (2019-2024)

3 GLOBAL BY COMPANY

- 3.1 Global Industrial Hyperspectral Imaging Camera Breakdown Data by Company
- 3.1.1 Global Industrial Hyperspectral Imaging Camera Annual Sales by Company (2019-2024)
- 3.1.2 Global Industrial Hyperspectral Imaging Camera Sales Market Share by Company (2019-2024)
- 3.2 Global Industrial Hyperspectral Imaging Camera Annual Revenue by Company (2019-2024)
- 3.2.1 Global Industrial Hyperspectral Imaging Camera Revenue by Company (2019-2024)
- 3.2.2 Global Industrial Hyperspectral Imaging Camera Revenue Market Share by Company (2019-2024)
- 3.3 Global Industrial Hyperspectral Imaging Camera Sale Price by Company
- 3.4 Key Manufacturers Industrial Hyperspectral Imaging Camera Producing Area Distribution, Sales Area, Product Type
- 3.4.1 Key Manufacturers Industrial Hyperspectral Imaging Camera Product Location Distribution
- 3.4.2 Players Industrial Hyperspectral Imaging Camera Products Offered
- 3.5 Market Concentration Rate Analysis
 - 3.5.1 Competition Landscape Analysis
 - 3.5.2 Concentration Ratio (CR3, CR5 and CR10) & (2019-2024)
- 3.6 New Products and Potential Entrants
- 3.7 Market M&A Activity & Strategy

4 WORLD HISTORIC REVIEW FOR INDUSTRIAL HYPERSPECTRAL IMAGING CAMERA BY GEOGRAPHIC REGION

- 4.1 World Historic Industrial Hyperspectral Imaging Camera Market Size by Geographic Region (2019-2024)
- 4.1.1 Global Industrial Hyperspectral Imaging Camera Annual Sales by Geographic Region (2019-2024)
- 4.1.2 Global Industrial Hyperspectral Imaging Camera Annual Revenue by Geographic Region (2019-2024)



- 4.2 World Historic Industrial Hyperspectral Imaging Camera Market Size by Country/Region (2019-2024)
- 4.2.1 Global Industrial Hyperspectral Imaging Camera Annual Sales by Country/Region (2019-2024)
- 4.2.2 Global Industrial Hyperspectral Imaging Camera Annual Revenue by Country/Region (2019-2024)
- 4.3 Americas Industrial Hyperspectral Imaging Camera Sales Growth
- 4.4 APAC Industrial Hyperspectral Imaging Camera Sales Growth
- 4.5 Europe Industrial Hyperspectral Imaging Camera Sales Growth
- 4.6 Middle East & Africa Industrial Hyperspectral Imaging Camera Sales Growth

5 AMERICAS

- 5.1 Americas Industrial Hyperspectral Imaging Camera Sales by Country
- 5.1.1 Americas Industrial Hyperspectral Imaging Camera Sales by Country (2019-2024)
- 5.1.2 Americas Industrial Hyperspectral Imaging Camera Revenue by Country (2019-2024)
- 5.2 Americas Industrial Hyperspectral Imaging Camera Sales by Type (2019-2024)
- 5.3 Americas Industrial Hyperspectral Imaging Camera Sales by Application (2019-2024)
- 5.4 United States
- 5.5 Canada
- 5.6 Mexico
- 5.7 Brazil

6 APAC

- 6.1 APAC Industrial Hyperspectral Imaging Camera Sales by Region
 - 6.1.1 APAC Industrial Hyperspectral Imaging Camera Sales by Region (2019-2024)
- 6.1.2 APAC Industrial Hyperspectral Imaging Camera Revenue by Region (2019-2024)
- 6.2 APAC Industrial Hyperspectral Imaging Camera Sales by Type (2019-2024)
- 6.3 APAC Industrial Hyperspectral Imaging Camera Sales by Application (2019-2024)
- 6.4 China
- 6.5 Japan
- 6.6 South Korea
- 6.7 Southeast Asia
- 6.8 India



- 6.9 Australia
- 6.10 China Taiwan

7 EUROPE

- 7.1 Europe Industrial Hyperspectral Imaging Camera by Country
 - 7.1.1 Europe Industrial Hyperspectral Imaging Camera Sales by Country (2019-2024)
- 7.1.2 Europe Industrial Hyperspectral Imaging Camera Revenue by Country (2019-2024)
- 7.2 Europe Industrial Hyperspectral Imaging Camera Sales by Type (2019-2024)
- 7.3 Europe Industrial Hyperspectral Imaging Camera Sales by Application (2019-2024)
- 7.4 Germany
- 7.5 France
- 7.6 UK
- 7.7 Italy
- 7.8 Russia

8 MIDDLE EAST & AFRICA

- 8.1 Middle East & Africa Industrial Hyperspectral Imaging Camera by Country
- 8.1.1 Middle East & Africa Industrial Hyperspectral Imaging Camera Sales by Country (2019-2024)
- 8.1.2 Middle East & Africa Industrial Hyperspectral Imaging Camera Revenue by Country (2019-2024)
- 8.2 Middle East & Africa Industrial Hyperspectral Imaging Camera Sales by Type (2019-2024)
- 8.3 Middle East & Africa Industrial Hyperspectral Imaging Camera Sales by Application (2019-2024)
- 8.4 Egypt
- 8.5 South Africa
- 8.6 Israel
- 8.7 Turkey
- 8.8 GCC Countries

9 MARKET DRIVERS, CHALLENGES AND TRENDS

- 9.1 Market Drivers & Growth Opportunities
- 9.2 Market Challenges & Risks
- 9.3 Industry Trends



10 MANUFACTURING COST STRUCTURE ANALYSIS

- 10.1 Raw Material and Suppliers
- 10.2 Manufacturing Cost Structure Analysis of Industrial Hyperspectral Imaging Camera
- 10.3 Manufacturing Process Analysis of Industrial Hyperspectral Imaging Camera
- 10.4 Industry Chain Structure of Industrial Hyperspectral Imaging Camera

11 MARKETING, DISTRIBUTORS AND CUSTOMER

- 11.1 Sales Channel
 - 11.1.1 Direct Channels
- 11.1.2 Indirect Channels
- 11.2 Industrial Hyperspectral Imaging Camera Distributors
- 11.3 Industrial Hyperspectral Imaging Camera Customer

12 WORLD FORECAST REVIEW FOR INDUSTRIAL HYPERSPECTRAL IMAGING CAMERA BY GEOGRAPHIC REGION

- 12.1 Global Industrial Hyperspectral Imaging Camera Market Size Forecast by Region
- 12.1.1 Global Industrial Hyperspectral Imaging Camera Forecast by Region (2025-2030)
- 12.1.2 Global Industrial Hyperspectral Imaging Camera Annual Revenue Forecast by Region (2025-2030)
- 12.2 Americas Forecast by Country (2025-2030)
- 12.3 APAC Forecast by Region (2025-2030)
- 12.4 Europe Forecast by Country (2025-2030)
- 12.5 Middle East & Africa Forecast by Country (2025-2030)
- 12.6 Global Industrial Hyperspectral Imaging Camera Forecast by Type (2025-2030)
- 12.7 Global Industrial Hyperspectral Imaging Camera Forecast by Application (2025-2030)

13 KEY PLAYERS ANALYSIS

- 13.1 Specim
 - 13.1.1 Specim Company Information
- 13.1.2 Specim Industrial Hyperspectral Imaging Camera Product Portfolios and Specifications
 - 13.1.3 Specim Industrial Hyperspectral Imaging Camera Sales, Revenue, Price and



Gross Margin (2019-2024)

- 13.1.4 Specim Main Business Overview
- 13.1.5 Specim Latest Developments
- 13.2 Konica Minolta Sensing
- 13.2.1 Konica Minolta Sensing Company Information
- 13.2.2 Konica Minolta Sensing Industrial Hyperspectral Imaging Camera Product Portfolios and Specifications
- 13.2.3 Konica Minolta Sensing Industrial Hyperspectral Imaging Camera Sales,

Revenue, Price and Gross Margin (2019-2024)

- 13.2.4 Konica Minolta Sensing Main Business Overview
- 13.2.5 Konica Minolta Sensing Latest Developments
- 13.3 Headwall Photonics
 - 13.3.1 Headwall Photonics Company Information
- 13.3.2 Headwall Photonics Industrial Hyperspectral Imaging Camera Product

Portfolios and Specifications

13.3.3 Headwall Photonics Industrial Hyperspectral Imaging Camera Sales, Revenue,

Price and Gross Margin (2019-2024)

- 13.3.4 Headwall Photonics Main Business Overview
- 13.3.5 Headwall Photonics Latest Developments
- 13.4 Telops
 - 13.4.1 Telops Company Information
- 13.4.2 Telops Industrial Hyperspectral Imaging Camera Product Portfolios and Specifications
- 13.4.3 Telops Industrial Hyperspectral Imaging Camera Sales, Revenue, Price and Gross Margin (2019-2024)
 - 13.4.4 Telops Main Business Overview
 - 13.4.5 Telops Latest Developments
- 13.5 Cubert GmbH
 - 13.5.1 Cubert GmbH Company Information
- 13.5.2 Cubert GmbH Industrial Hyperspectral Imaging Camera Product Portfolios and Specifications
- 13.5.3 Cubert GmbH Industrial Hyperspectral Imaging Camera Sales, Revenue, Price and Gross Margin (2019-2024)
 - 13.5.4 Cubert GmbH Main Business Overview
 - 13.5.5 Cubert GmbH Latest Developments
- 13.6 BaySpec
 - 13.6.1 BaySpec Company Information
- 13.6.2 BaySpec Industrial Hyperspectral Imaging Camera Product Portfolios and Specifications



- 13.6.3 BaySpec Industrial Hyperspectral Imaging Camera Sales, Revenue, Price and Gross Margin (2019-2024)
 - 13.6.4 BaySpec Main Business Overview
 - 13.6.5 BaySpec Latest Developments
- 13.7 ClydeHSI
 - 13.7.1 ClydeHSI Company Information
- 13.7.2 ClydeHSI Industrial Hyperspectral Imaging Camera Product Portfolios and Specifications
- 13.7.3 ClydeHSI Industrial Hyperspectral Imaging Camera Sales, Revenue, Price and Gross Margin (2019-2024)
 - 13.7.4 ClydeHSI Main Business Overview
 - 13.7.5 ClydeHSI Latest Developments
- 13.8 HyVista Corporation
 - 13.8.1 HyVista Corporation Company Information
- 13.8.2 HyVista Corporation Industrial Hyperspectral Imaging Camera Product
- Portfolios and Specifications
- 13.8.3 HyVista Corporation Industrial Hyperspectral Imaging Camera Sales, Revenue, Price and Gross Margin (2019-2024)
 - 13.8.4 HyVista Corporation Main Business Overview
 - 13.8.5 HyVista Corporation Latest Developments
- 13.9 Photon etc.
 - 13.9.1 Photon etc. Company Information
- 13.9.2 Photon etc. Industrial Hyperspectral Imaging Camera Product Portfolios and Specifications
- 13.9.3 Photon etc. Industrial Hyperspectral Imaging Camera Sales, Revenue, Price and Gross Margin (2019-2024)
 - 13.9.4 Photon etc. Main Business Overview
 - 13.9.5 Photon etc. Latest Developments
- 13.10 ITRES Research Limited
 - 13.10.1 ITRES Research Limited Company Information
- 13.10.2 ITRES Research Limited Industrial Hyperspectral Imaging Camera Product Portfolios and Specifications
- 13.10.3 ITRES Research Limited Industrial Hyperspectral Imaging Camera Sales, Revenue, Price and Gross Margin (2019-2024)
 - 13.10.4 ITRES Research Limited Main Business Overview
 - 13.10.5 ITRES Research Limited Latest Developments
- 13.11 Surface Optics Corporation
- 13.11.1 Surface Optics Corporation Company Information
- 13.11.2 Surface Optics Corporation Industrial Hyperspectral Imaging Camera Product



Portfolios and Specifications

- 13.11.3 Surface Optics Corporation Industrial Hyperspectral Imaging Camera Sales, Revenue, Price and Gross Margin (2019-2024)
 - 13.11.4 Surface Optics Corporation Main Business Overview
 - 13.11.5 Surface Optics Corporation Latest Developments
- 13.12 XIMEA
- 13.12.1 XIMEA Company Information
- 13.12.2 XIMEA Industrial Hyperspectral Imaging Camera Product Portfolios and Specifications
- 13.12.3 XIMEA Industrial Hyperspectral Imaging Camera Sales, Revenue, Price and Gross Margin (2019-2024)
 - 13.12.4 XIMEA Main Business Overview
 - 13.12.5 XIMEA Latest Developments
- 13.13 Norsk Elektro Optikk AS
- 13.13.1 Norsk Elektro Optikk AS Company Information
- 13.13.2 Norsk Elektro Optikk AS Industrial Hyperspectral Imaging Camera Product Portfolios and Specifications
- 13.13.3 Norsk Elektro Optikk AS Industrial Hyperspectral Imaging Camera Sales, Revenue, Price and Gross Margin (2019-2024)
 - 13.13.4 Norsk Elektro Optikk AS Main Business Overview
 - 13.13.5 Norsk Elektro Optikk AS Latest Developments
- 13.14 Resonon
 - 13.14.1 Resonon Company Information
- 13.14.2 Resonon Industrial Hyperspectral Imaging Camera Product Portfolios and Specifications
- 13.14.3 Resonon Industrial Hyperspectral Imaging Camera Sales, Revenue, Price and Gross Margin (2019-2024)
 - 13.14.4 Resonon Main Business Overview
 - 13.14.5 Resonon Latest Developments

14 RESEARCH FINDINGS AND CONCLUSION



List Of Tables

LIST OF TABLES

Table 1. Industrial Hyperspectral Imaging Camera Annual Sales CAGR by Geographic Region (2019, 2023 & 2030) & (\$ millions)

Table 2. Industrial Hyperspectral Imaging Camera Annual Sales CAGR by Country/Region (2019, 2023 & 2030) & (\$ millions)

Table 3. Major Players of Pushbroom Hyperspectral Cameras

Table 4. Major Players of Snapshot Hyperspectral Cameras

Table 5. Global Industrial Hyperspectral Imaging Camera Sales by Type (2019-2024) & (Units)

Table 6. Global Industrial Hyperspectral Imaging Camera Sales Market Share by Type (2019-2024)

Table 7. Global Industrial Hyperspectral Imaging Camera Revenue by Type (2019-2024) & (\$ million)

Table 8. Global Industrial Hyperspectral Imaging Camera Revenue Market Share by Type (2019-2024)

Table 9. Global Industrial Hyperspectral Imaging Camera Sale Price by Type (2019-2024) & (US\$/Unit)

Table 10. Global Industrial Hyperspectral Imaging Camera Sale by Application (2019-2024) & (Units)

Table 11. Global Industrial Hyperspectral Imaging Camera Sale Market Share by Application (2019-2024)

Table 12. Global Industrial Hyperspectral Imaging Camera Revenue by Application (2019-2024) & (\$ million)

Table 13. Global Industrial Hyperspectral Imaging Camera Revenue Market Share by Application (2019-2024)

Table 14. Global Industrial Hyperspectral Imaging Camera Sale Price by Application (2019-2024) & (US\$/Unit)

Table 15. Global Industrial Hyperspectral Imaging Camera Sales by Company (2019-2024) & (Units)

Table 16. Global Industrial Hyperspectral Imaging Camera Sales Market Share by Company (2019-2024)

Table 17. Global Industrial Hyperspectral Imaging Camera Revenue by Company (2019-2024) & (\$ millions)

Table 18. Global Industrial Hyperspectral Imaging Camera Revenue Market Share by Company (2019-2024)

Table 19. Global Industrial Hyperspectral Imaging Camera Sale Price by Company



(2019-2024) & (US\$/Unit)

Table 20. Key Manufacturers Industrial Hyperspectral Imaging Camera Producing Area Distribution and Sales Area

Table 21. Players Industrial Hyperspectral Imaging Camera Products Offered

Table 22. Industrial Hyperspectral Imaging Camera Concentration Ratio (CR3, CR5 and CR10) & (2019-2024)

Table 23. New Products and Potential Entrants

Table 24. Market M&A Activity & Strategy

Table 25. Global Industrial Hyperspectral Imaging Camera Sales by Geographic Region (2019-2024) & (Units)

Table 26. Global Industrial Hyperspectral Imaging Camera Sales Market Share Geographic Region (2019-2024)

Table 27. Global Industrial Hyperspectral Imaging Camera Revenue by Geographic Region (2019-2024) & (\$ millions)

Table 28. Global Industrial Hyperspectral Imaging Camera Revenue Market Share by Geographic Region (2019-2024)

Table 29. Global Industrial Hyperspectral Imaging Camera Sales by Country/Region (2019-2024) & (Units)

Table 30. Global Industrial Hyperspectral Imaging Camera Sales Market Share by Country/Region (2019-2024)

Table 31. Global Industrial Hyperspectral Imaging Camera Revenue by Country/Region (2019-2024) & (\$ millions)

Table 32. Global Industrial Hyperspectral Imaging Camera Revenue Market Share by Country/Region (2019-2024)

Table 33. Americas Industrial Hyperspectral Imaging Camera Sales by Country (2019-2024) & (Units)

Table 34. Americas Industrial Hyperspectral Imaging Camera Sales Market Share by Country (2019-2024)

Table 35. Americas Industrial Hyperspectral Imaging Camera Revenue by Country (2019-2024) & (\$ millions)

Table 36. Americas Industrial Hyperspectral Imaging Camera Sales by Type (2019-2024) & (Units)

Table 37. Americas Industrial Hyperspectral Imaging Camera Sales by Application (2019-2024) & (Units)

Table 38. APAC Industrial Hyperspectral Imaging Camera Sales by Region (2019-2024) & (Units)

Table 39. APAC Industrial Hyperspectral Imaging Camera Sales Market Share by Region (2019-2024)

Table 40. APAC Industrial Hyperspectral Imaging Camera Revenue by Region



(2019-2024) & (\$ millions)

Table 41. APAC Industrial Hyperspectral Imaging Camera Sales by Type (2019-2024) & (Units)

Table 42. APAC Industrial Hyperspectral Imaging Camera Sales by Application (2019-2024) & (Units)

Table 43. Europe Industrial Hyperspectral Imaging Camera Sales by Country (2019-2024) & (Units)

Table 44. Europe Industrial Hyperspectral Imaging Camera Revenue by Country (2019-2024) & (\$ millions)

Table 45. Europe Industrial Hyperspectral Imaging Camera Sales by Type (2019-2024) & (Units)

Table 46. Europe Industrial Hyperspectral Imaging Camera Sales by Application (2019-2024) & (Units)

Table 47. Middle East & Africa Industrial Hyperspectral Imaging Camera Sales by Country (2019-2024) & (Units)

Table 48. Middle East & Africa Industrial Hyperspectral Imaging Camera Revenue Market Share by Country (2019-2024)

Table 49. Middle East & Africa Industrial Hyperspectral Imaging Camera Sales by Type (2019-2024) & (Units)

Table 50. Middle East & Africa Industrial Hyperspectral Imaging Camera Sales by Application (2019-2024) & (Units)

Table 51. Key Market Drivers & Growth Opportunities of Industrial Hyperspectral Imaging Camera

Table 52. Key Market Challenges & Risks of Industrial Hyperspectral Imaging Camera

Table 53. Key Industry Trends of Industrial Hyperspectral Imaging Camera

Table 54. Industrial Hyperspectral Imaging Camera Raw Material

Table 55. Key Suppliers of Raw Materials

Table 56. Industrial Hyperspectral Imaging Camera Distributors List

Table 57. Industrial Hyperspectral Imaging Camera Customer List

Table 58. Global Industrial Hyperspectral Imaging Camera Sales Forecast by Region (2025-2030) & (Units)

Table 59. Global Industrial Hyperspectral Imaging Camera Revenue Forecast by Region (2025-2030) & (\$ millions)

Table 60. Americas Industrial Hyperspectral Imaging Camera Sales Forecast by Country (2025-2030) & (Units)

Table 61. Americas Industrial Hyperspectral Imaging Camera Annual Revenue Forecast by Country (2025-2030) & (\$ millions)

Table 62. APAC Industrial Hyperspectral Imaging Camera Sales Forecast by Region (2025-2030) & (Units)



Table 63. APAC Industrial Hyperspectral Imaging Camera Annual Revenue Forecast by Region (2025-2030) & (\$ millions)

Table 64. Europe Industrial Hyperspectral Imaging Camera Sales Forecast by Country (2025-2030) & (Units)

Table 65. Europe Industrial Hyperspectral Imaging Camera Revenue Forecast by Country (2025-2030) & (\$ millions)

Table 66. Middle East & Africa Industrial Hyperspectral Imaging Camera Sales Forecast by Country (2025-2030) & (Units)

Table 67. Middle East & Africa Industrial Hyperspectral Imaging Camera Revenue Forecast by Country (2025-2030) & (\$ millions)

Table 68. Global Industrial Hyperspectral Imaging Camera Sales Forecast by Type (2025-2030) & (Units)

Table 69. Global Industrial Hyperspectral Imaging Camera Revenue Forecast by Type (2025-2030) & (\$ millions)

Table 70. Global Industrial Hyperspectral Imaging Camera Sales Forecast by Application (2025-2030) & (Units)

Table 71. Global Industrial Hyperspectral Imaging Camera Revenue Forecast by Application (2025-2030) & (\$ millions)

Table 72. Specim Basic Information, Industrial Hyperspectral Imaging Camera Manufacturing Base, Sales Area and Its Competitors

Table 73. Specim Industrial Hyperspectral Imaging Camera Product Portfolios and Specifications

Table 74. Specim Industrial Hyperspectral Imaging Camera Sales (Units), Revenue (\$ Million), Price (US\$/Unit) and Gross Margin (2019-2024)

Table 75. Specim Main Business

Table 76. Specim Latest Developments

Table 77. Konica Minolta Sensing Basic Information, Industrial Hyperspectral Imaging Camera Manufacturing Base, Sales Area and Its Competitors

Table 78. Konica Minolta Sensing Industrial Hyperspectral Imaging Camera Product Portfolios and Specifications

Table 79. Konica Minolta Sensing Industrial Hyperspectral Imaging Camera Sales (Units), Revenue (\$ Million), Price (US\$/Unit) and Gross Margin (2019-2024)

Table 80. Konica Minolta Sensing Main Business

Table 81. Konica Minolta Sensing Latest Developments

Table 82. Headwall Photonics Basic Information, Industrial Hyperspectral Imaging Camera Manufacturing Base, Sales Area and Its Competitors

Table 83. Headwall Photonics Industrial Hyperspectral Imaging Camera Product Portfolios and Specifications

Table 84. Headwall Photonics Industrial Hyperspectral Imaging Camera Sales (Units),



Revenue (\$ Million), Price (US\$/Unit) and Gross Margin (2019-2024)

Table 85. Headwall Photonics Main Business

Table 86. Headwall Photonics Latest Developments

Table 87. Telops Basic Information, Industrial Hyperspectral Imaging Camera

Manufacturing Base, Sales Area and Its Competitors

Table 88. Telops Industrial Hyperspectral Imaging Camera Product Portfolios and Specifications

Table 89. Telops Industrial Hyperspectral Imaging Camera Sales (Units), Revenue (\$ Million), Price (US\$/Unit) and Gross Margin (2019-2024)

Table 90. Telops Main Business

Table 91. Telops Latest Developments

Table 92. Cubert GmbH Basic Information, Industrial Hyperspectral Imaging Camera Manufacturing Base, Sales Area and Its Competitors

Table 93. Cubert GmbH Industrial Hyperspectral Imaging Camera Product Portfolios and Specifications

Table 94. Cubert GmbH Industrial Hyperspectral Imaging Camera Sales (Units),

Revenue (\$ Million), Price (US\$/Unit) and Gross Margin (2019-2024)

Table 95. Cubert GmbH Main Business

Table 96. Cubert GmbH Latest Developments

Table 97. BaySpec Basic Information, Industrial Hyperspectral Imaging Camera

Manufacturing Base, Sales Area and Its Competitors

Table 98. BaySpec Industrial Hyperspectral Imaging Camera Product Portfolios and Specifications

Table 99. BaySpec Industrial Hyperspectral Imaging Camera Sales (Units), Revenue (\$ Million), Price (US\$/Unit) and Gross Margin (2019-2024)

Table 100. BaySpec Main Business

Table 101. BaySpec Latest Developments

Table 102. ClydeHSI Basic Information, Industrial Hyperspectral Imaging Camera Manufacturing Base, Sales Area and Its Competitors

Table 103. ClydeHSI Industrial Hyperspectral Imaging Camera Product Portfolios and Specifications

Table 104. ClydeHSI Industrial Hyperspectral Imaging Camera Sales (Units), Revenue (\$ Million), Price (US\$/Unit) and Gross Margin (2019-2024)

Table 105. ClydeHSI Main Business

Table 106. ClydeHSI Latest Developments

Table 107. HyVista Corporation Basic Information, Industrial Hyperspectral Imaging Camera Manufacturing Base, Sales Area and Its Competitors

Table 108. HyVista Corporation Industrial Hyperspectral Imaging Camera Product Portfolios and Specifications



Table 109. HyVista Corporation Industrial Hyperspectral Imaging Camera Sales (Units),

Revenue (\$ Million), Price (US\$/Unit) and Gross Margin (2019-2024)

Table 110. HyVista Corporation Main Business

Table 111. HyVista Corporation Latest Developments

Table 112. Photon etc. Basic Information, Industrial Hyperspectral Imaging Camera

Manufacturing Base, Sales Area and Its Competitors

Table 113. Photon etc. Industrial Hyperspectral Imaging Camera Product Portfolios and Specifications

Table 114. Photon etc. Industrial Hyperspectral Imaging Camera Sales (Units),

Revenue (\$ Million), Price (US\$/Unit) and Gross Margin (2019-2024)

Table 115. Photon etc. Main Business

Table 116. Photon etc. Latest Developments

Table 117. ITRES Research Limited Basic Information, Industrial Hyperspectral Imaging

Camera Manufacturing Base, Sales Area and Its Competitors

Table 118. ITRES Research Limited Industrial Hyperspectral Imaging Camera Product Portfolios and Specifications

Table 119. ITRES Research Limited Industrial Hyperspectral Imaging Camera Sales

(Units), Revenue (\$ Million), Price (US\$/Unit) and Gross Margin (2019-2024)

Table 120. ITRES Research Limited Main Business

Table 121. ITRES Research Limited Latest Developments

Table 122. Surface Optics Corporation Basic Information, Industrial Hyperspectral

Imaging Camera Manufacturing Base, Sales Area and Its Competitors

Table 123. Surface Optics Corporation Industrial Hyperspectral Imaging Camera

Product Portfolios and Specifications

Table 124. Surface Optics Corporation Industrial Hyperspectral Imaging Camera Sales

(Units), Revenue (\$ Million), Price (US\$/Unit) and Gross Margin (2019-2024)

Table 125. Surface Optics Corporation Main Business

Table 126. Surface Optics Corporation Latest Developments

Table 127. XIMEA Basic Information, Industrial Hyperspectral Imaging Camera

Manufacturing Base, Sales Area and Its Competitors

Table 128. XIMEA Industrial Hyperspectral Imaging Camera Product Portfolios and

Specifications

Table 129. XIMEA Industrial Hyperspectral Imaging Camera Sales (Units), Revenue (\$

Million), Price (US\$/Unit) and Gross Margin (2019-2024)

Table 130. XIMEA Main Business

Table 131. XIMEA Latest Developments

Table 132. Norsk Elektro Optikk AS Basic Information, Industrial Hyperspectral Imaging

Camera Manufacturing Base, Sales Area and Its Competitors

Table 133. Norsk Elektro Optikk AS Industrial Hyperspectral Imaging Camera Product



Portfolios and Specifications

Table 134. Norsk Elektro Optikk AS Industrial Hyperspectral Imaging Camera Sales (Units), Revenue (\$ Million), Price (US\$/Unit) and Gross Margin (2019-2024)

Table 135. Norsk Elektro Optikk AS Main Business

Table 136. Norsk Elektro Optikk AS Latest Developments

Table 137. Resonon Basic Information, Industrial Hyperspectral Imaging Camera Manufacturing Base, Sales Area and Its Competitors

Table 138. Resonon Industrial Hyperspectral Imaging Camera Product Portfolios and Specifications

Table 139. Resonon Industrial Hyperspectral Imaging Camera Sales (Units), Revenue (\$ Million), Price (US\$/Unit) and Gross Margin (2019-2024)

Table 140. Resonon Main Business

Table 141. Resonon Latest Developments



List Of Figures

LIST OF FIGURES

- Figure 1. Picture of Industrial Hyperspectral Imaging Camera
- Figure 2. Industrial Hyperspectral Imaging Camera Report Years Considered
- Figure 3. Research Objectives
- Figure 4. Research Methodology
- Figure 5. Research Process and Data Source
- Figure 6. Global Industrial Hyperspectral Imaging Camera Sales Growth Rate 2019-2030 (Units)
- Figure 7. Global Industrial Hyperspectral Imaging Camera Revenue Growth Rate 2019-2030 (\$ millions)
- Figure 8. Industrial Hyperspectral Imaging Camera Sales by Geographic Region (2019, 2023 & 2030) & (\$ millions)
- Figure 9. Industrial Hyperspectral Imaging Camera Sales Market Share by Country/Region (2023)
- Figure 10. Industrial Hyperspectral Imaging Camera Sales Market Share by Country/Region (2019, 2023 & 2030)
- Figure 11. Product Picture of Pushbroom Hyperspectral Cameras
- Figure 12. Product Picture of Snapshot Hyperspectral Cameras
- Figure 13. Global Industrial Hyperspectral Imaging Camera Sales Market Share by Type in 2023
- Figure 14. Global Industrial Hyperspectral Imaging Camera Revenue Market Share by Type (2019-2024)
- Figure 15. Industrial Hyperspectral Imaging Camera Consumed in Automotive Parts
- Figure 16. Global Industrial Hyperspectral Imaging Camera Market: Automotive Parts (2019-2024) & (Units)
- Figure 17. Industrial Hyperspectral Imaging Camera Consumed in Electronic Components
- Figure 18. Global Industrial Hyperspectral Imaging Camera Market: Electronic Components (2019-2024) & (Units)
- Figure 19. Industrial Hyperspectral Imaging Camera Consumed in Pharmaceuticals
- Figure 20. Global Industrial Hyperspectral Imaging Camera Market: Pharmaceuticals (2019-2024) & (Units)
- Figure 21. Industrial Hyperspectral Imaging Camera Consumed in Food Products
- Figure 22. Global Industrial Hyperspectral Imaging Camera Market: Food Products (2019-2024) & (Units)
- Figure 23. Industrial Hyperspectral Imaging Camera Consumed in Others



- Figure 24. Global Industrial Hyperspectral Imaging Camera Market: Others (2019-2024) & (Units)
- Figure 25. Global Industrial Hyperspectral Imaging Camera Sale Market Share by Application (2023)
- Figure 26. Global Industrial Hyperspectral Imaging Camera Revenue Market Share by Application in 2023
- Figure 27. Industrial Hyperspectral Imaging Camera Sales by Company in 2023 (Units)
- Figure 28. Global Industrial Hyperspectral Imaging Camera Sales Market Share by Company in 2023
- Figure 29. Industrial Hyperspectral Imaging Camera Revenue by Company in 2023 (\$ millions)
- Figure 30. Global Industrial Hyperspectral Imaging Camera Revenue Market Share by Company in 2023
- Figure 31. Global Industrial Hyperspectral Imaging Camera Sales Market Share by Geographic Region (2019-2024)
- Figure 32. Global Industrial Hyperspectral Imaging Camera Revenue Market Share by Geographic Region in 2023
- Figure 33. Americas Industrial Hyperspectral Imaging Camera Sales 2019-2024 (Units)
- Figure 34. Americas Industrial Hyperspectral Imaging Camera Revenue 2019-2024 (\$ millions)
- Figure 35. APAC Industrial Hyperspectral Imaging Camera Sales 2019-2024 (Units)
- Figure 36. APAC Industrial Hyperspectral Imaging Camera Revenue 2019-2024 (\$ millions)
- Figure 37. Europe Industrial Hyperspectral Imaging Camera Sales 2019-2024 (Units)
- Figure 38. Europe Industrial Hyperspectral Imaging Camera Revenue 2019-2024 (\$ millions)
- Figure 39. Middle East & Africa Industrial Hyperspectral Imaging Camera Sales 2019-2024 (Units)
- Figure 40. Middle East & Africa Industrial Hyperspectral Imaging Camera Revenue 2019-2024 (\$ millions)
- Figure 41. Americas Industrial Hyperspectral Imaging Camera Sales Market Share by Country in 2023
- Figure 42. Americas Industrial Hyperspectral Imaging Camera Revenue Market Share by Country (2019-2024)
- Figure 43. Americas Industrial Hyperspectral Imaging Camera Sales Market Share by Type (2019-2024)
- Figure 44. Americas Industrial Hyperspectral Imaging Camera Sales Market Share by Application (2019-2024)
- Figure 45. United States Industrial Hyperspectral Imaging Camera Revenue Growth



2019-2024 (\$ millions)

Figure 46. Canada Industrial Hyperspectral Imaging Camera Revenue Growth 2019-2024 (\$ millions)

Figure 47. Mexico Industrial Hyperspectral Imaging Camera Revenue Growth 2019-2024 (\$ millions)

Figure 48. Brazil Industrial Hyperspectral Imaging Camera Revenue Growth 2019-2024 (\$ millions)

Figure 49. APAC Industrial Hyperspectral Imaging Camera Sales Market Share by Region in 2023

Figure 50. APAC Industrial Hyperspectral Imaging Camera Revenue Market Share by Region (2019-2024)

Figure 51. APAC Industrial Hyperspectral Imaging Camera Sales Market Share by Type (2019-2024)

Figure 52. APAC Industrial Hyperspectral Imaging Camera Sales Market Share by Application (2019-2024)

Figure 53. China Industrial Hyperspectral Imaging Camera Revenue Growth 2019-2024 (\$ millions)

Figure 54. Japan Industrial Hyperspectral Imaging Camera Revenue Growth 2019-2024 (\$ millions)

Figure 55. South Korea Industrial Hyperspectral Imaging Camera Revenue Growth 2019-2024 (\$ millions)

Figure 56. Southeast Asia Industrial Hyperspectral Imaging Camera Revenue Growth 2019-2024 (\$ millions)

Figure 57. India Industrial Hyperspectral Imaging Camera Revenue Growth 2019-2024 (\$ millions)

Figure 58. Australia Industrial Hyperspectral Imaging Camera Revenue Growth 2019-2024 (\$ millions)

Figure 59. China Taiwan Industrial Hyperspectral Imaging Camera Revenue Growth 2019-2024 (\$ millions)

Figure 60. Europe Industrial Hyperspectral Imaging Camera Sales Market Share by Country in 2023

Figure 61. Europe Industrial Hyperspectral Imaging Camera Revenue Market Share by Country (2019-2024)

Figure 62. Europe Industrial Hyperspectral Imaging Camera Sales Market Share by Type (2019-2024)

Figure 63. Europe Industrial Hyperspectral Imaging Camera Sales Market Share by Application (2019-2024)

Figure 64. Germany Industrial Hyperspectral Imaging Camera Revenue Growth 2019-2024 (\$ millions)



Figure 65. France Industrial Hyperspectral Imaging Camera Revenue Growth 2019-2024 (\$ millions)

Figure 66. UK Industrial Hyperspectral Imaging Camera Revenue Growth 2019-2024 (\$ millions)

Figure 67. Italy Industrial Hyperspectral Imaging Camera Revenue Growth 2019-2024 (\$ millions)

Figure 68. Russia Industrial Hyperspectral Imaging Camera Revenue Growth 2019-2024 (\$ millions)

Figure 69. Middle East & Africa Industrial Hyperspectral Imaging Camera Sales Market Share by Country (2019-2024)

Figure 70. Middle East & Africa Industrial Hyperspectral Imaging Camera Sales Market Share by Type (2019-2024)

Figure 71. Middle East & Africa Industrial Hyperspectral Imaging Camera Sales Market Share by Application (2019-2024)

Figure 72. Egypt Industrial Hyperspectral Imaging Camera Revenue Growth 2019-2024 (\$ millions)

Figure 73. South Africa Industrial Hyperspectral Imaging Camera Revenue Growth 2019-2024 (\$ millions)

Figure 74. Israel Industrial Hyperspectral Imaging Camera Revenue Growth 2019-2024 (\$ millions)

Figure 75. Turkey Industrial Hyperspectral Imaging Camera Revenue Growth 2019-2024 (\$ millions)

Figure 76. GCC Countries Industrial Hyperspectral Imaging Camera Revenue Growth 2019-2024 (\$ millions)

Figure 77. Manufacturing Cost Structure Analysis of Industrial Hyperspectral Imaging Camera in 2023

Figure 78. Manufacturing Process Analysis of Industrial Hyperspectral Imaging Camera

Figure 79. Industry Chain Structure of Industrial Hyperspectral Imaging Camera

Figure 80. Channels of Distribution

Figure 81. Global Industrial Hyperspectral Imaging Camera Sales Market Forecast by Region (2025-2030)

Figure 82. Global Industrial Hyperspectral Imaging Camera Revenue Market Share Forecast by Region (2025-2030)

Figure 83. Global Industrial Hyperspectral Imaging Camera Sales Market Share Forecast by Type (2025-2030)

Figure 84. Global Industrial Hyperspectral Imaging Camera Revenue Market Share Forecast by Type (2025-2030)

Figure 85. Global Industrial Hyperspectral Imaging Camera Sales Market Share Forecast by Application (2025-2030)



Figure 86. Global Industrial Hyperspectral Imaging Camera Revenue Market Share Forecast by Application (2025-2030)



I would like to order

Product name: Global Industrial Hyperspectral Imaging Camera Market Growth 2024-2030

Product link: https://marketpublishers.com/r/GE21EB9E5A7FEN.html

Price: US\$ 3,660.00 (Single User License / Electronic Delivery)

If you want to order Corporate License or Hard Copy, please, contact our Customer

Service:

info@marketpublishers.com

Payment

To pay by Credit Card (Visa, MasterCard, American Express, PayPal), please, click button on product page https://marketpublishers.com/r/GE21EB9E5A7FEN.html

To pay by Wire Transfer, please, fill in your contact details in the form below:

First name:	
Last name:	
Email:	
Company:	
Address:	
City:	
Zip code:	
Country:	
Tel:	
Fax:	
Your message:	
	**All fields are required
	Custumer signature

Please, note that by ordering from marketpublishers.com you are agreeing to our Terms & Conditions at https://marketpublishers.com/docs/terms.html

To place an order via fax simply print this form, fill in the information below and fax the completed form to +44 20 7900 3970