

Global Industrial Cycloid Gears Market Growth 2024-2030

https://marketpublishers.com/r/G5EB2C45A1E2EN.html

Date: June 2024

Pages: 102

Price: US\$ 3,660.00 (Single User License)

ID: G5EB2C45A1E2EN

Abstracts

The report requires updating with new data and is sent in 48 hours after order is placed.

According to our LPI (LP Information) latest study, the global Industrial Cycloid Gears market size was valued at US\$ million in 2023. With growing demand in downstream market, the Industrial Cycloid Gears is forecast to a readjusted size of US\$ million by 2030 with a CAGR of % during review period.

The research report highlights the growth potential of the global Industrial Cycloid Gears market. Industrial Cycloid Gears are expected to show stable growth in the future market. However, product differentiation, reducing costs, and supply chain optimization remain crucial for the widespread adoption of Industrial Cycloid Gears. Market players need to invest in research and development, forge strategic partnerships, and align their offerings with evolving consumer preferences to capitalize on the immense opportunities presented by the Industrial Cycloid Gears market.

Key Features:

The report on Industrial Cycloid Gears market reflects various aspects and provide valuable insights into the industry.

Market Size and Growth: The research report provide an overview of the current size and growth of the Industrial Cycloid Gears market. It may include historical data, market segmentation by Type (e.g., Single Stage Gears, Double-Stage Gears), and regional breakdowns.

Market Drivers and Challenges: The report can identify and analyse the factors driving



the growth of the Industrial Cycloid Gears market, such as government regulations, environmental concerns, technological advancements, and changing consumer preferences. It can also highlight the challenges faced by the industry, including infrastructure limitations, range anxiety, and high upfront costs.

Competitive Landscape: The research report provides analysis of the competitive landscape within the Industrial Cycloid Gears market. It includes profiles of key players, their market share, strategies, and product offerings. The report can also highlight emerging players and their potential impact on the market.

Technological Developments: The research report can delve into the latest technological developments in the Industrial Cycloid Gears industry. This include advancements in Industrial Cycloid Gears technology, Industrial Cycloid Gears new entrants, Industrial Cycloid Gears new investment, and other innovations that are shaping the future of Industrial Cycloid Gears.

Downstream Procumbent Preference: The report can shed light on customer procumbent behaviour and adoption trends in the Industrial Cycloid Gears market. It includes factors influencing customer 'purchasing decisions, preferences for Industrial Cycloid Gears product.

Government Policies and Incentives: The research report analyse the impact of government policies and incentives on the Industrial Cycloid Gears market. This may include an assessment of regulatory frameworks, subsidies, tax incentives, and other measures aimed at promoting Industrial Cycloid Gears market. The report also evaluates the effectiveness of these policies in driving market growth.

Environmental Impact and Sustainability: The research report assess the environmental impact and sustainability aspects of the Industrial Cycloid Gears market.

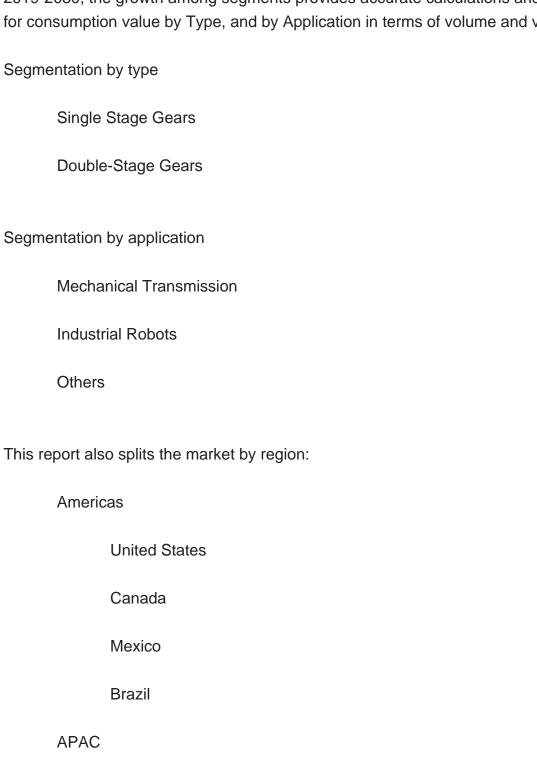
Market Forecasts and Future Outlook: Based on the analysis conducted, the research report provide market forecasts and outlook for the Industrial Cycloid Gears industry. This includes projections of market size, growth rates, regional trends, and predictions on technological advancements and policy developments.

Recommendations and Opportunities: The report conclude with recommendations for industry stakeholders, policymakers, and investors. It highlights potential opportunities for market players to capitalize on emerging trends, overcome challenges, and contribute to the growth and development of the Industrial Cycloid Gears market.



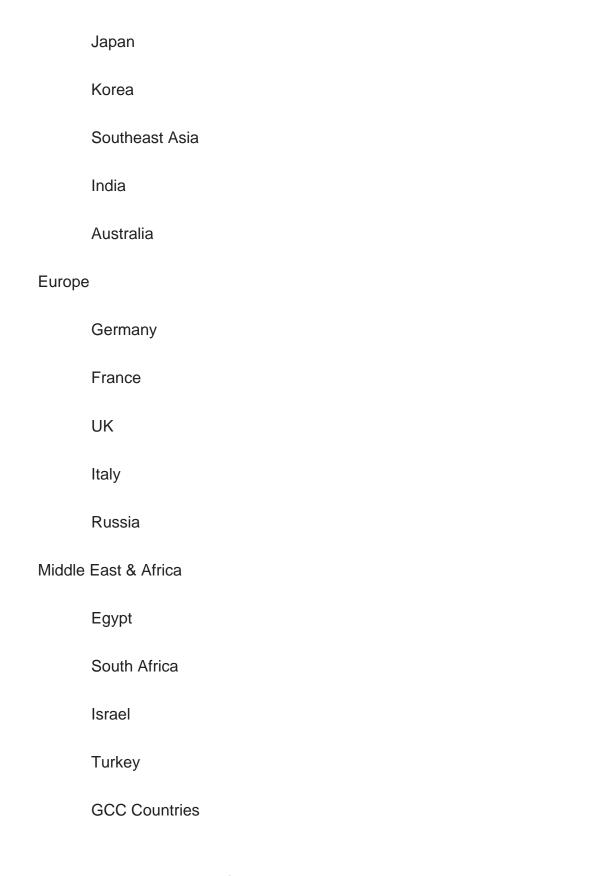
Market Segmentation:

Industrial Cycloid Gears market is split by Type and by Application. For the period 2019-2030, the growth among segments provides accurate calculations and forecasts for consumption value by Type, and by Application in terms of volume and value.



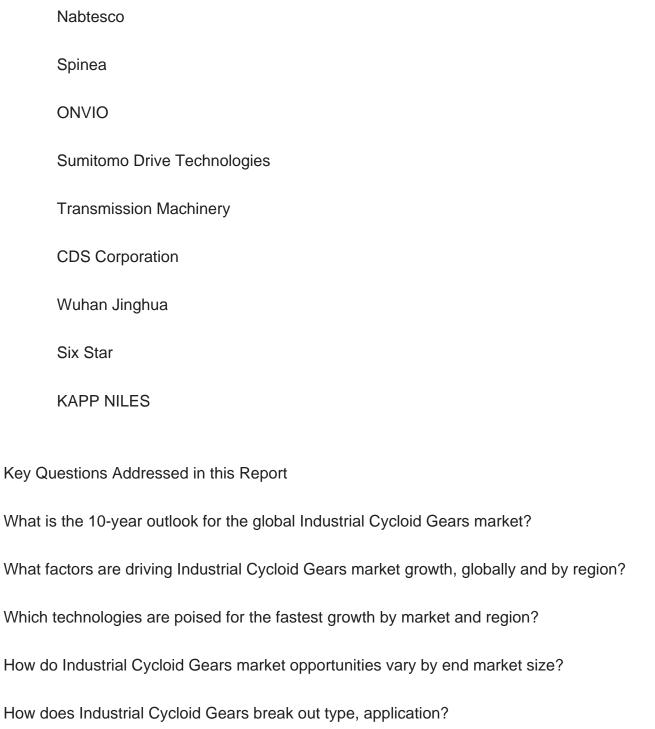
China





The below companies that are profiled have been selected based on inputs gathered from primary experts and analyzing the company's coverage, product portfolio, its market penetration.







Contents

1 SCOPE OF THE REPORT

- 1.1 Market Introduction
- 1.2 Years Considered
- 1.3 Research Objectives
- 1.4 Market Research Methodology
- 1.5 Research Process and Data Source
- 1.6 Economic Indicators
- 1.7 Currency Considered
- 1.8 Market Estimation Caveats

2 EXECUTIVE SUMMARY

- 2.1 World Market Overview
- 2.1.1 Global Industrial Cycloid Gears Annual Sales 2019-2030
- 2.1.2 World Current & Future Analysis for Industrial Cycloid Gears by Geographic Region, 2019, 2023 & 2030
- 2.1.3 World Current & Future Analysis for Industrial Cycloid Gears by Country/Region, 2019, 2023 & 2030
- 2.2 Industrial Cycloid Gears Segment by Type
 - 2.2.1 Single Stage Gears
 - 2.2.2 Double-Stage Gears
- 2.3 Industrial Cycloid Gears Sales by Type
 - 2.3.1 Global Industrial Cycloid Gears Sales Market Share by Type (2019-2024)
 - 2.3.2 Global Industrial Cycloid Gears Revenue and Market Share by Type (2019-2024)
 - 2.3.3 Global Industrial Cycloid Gears Sale Price by Type (2019-2024)
- 2.4 Industrial Cycloid Gears Segment by Application
 - 2.4.1 Mechanical Transmission
 - 2.4.2 Industrial Robots
 - 2.4.3 Others
- 2.5 Industrial Cycloid Gears Sales by Application
 - 2.5.1 Global Industrial Cycloid Gears Sale Market Share by Application (2019-2024)
- 2.5.2 Global Industrial Cycloid Gears Revenue and Market Share by Application (2019-2024)
 - 2.5.3 Global Industrial Cycloid Gears Sale Price by Application (2019-2024)

3 GLOBAL INDUSTRIAL CYCLOID GEARS BY COMPANY



- 3.1 Global Industrial Cycloid Gears Breakdown Data by Company
 - 3.1.1 Global Industrial Cycloid Gears Annual Sales by Company (2019-2024)
- 3.1.2 Global Industrial Cycloid Gears Sales Market Share by Company (2019-2024)
- 3.2 Global Industrial Cycloid Gears Annual Revenue by Company (2019-2024)
 - 3.2.1 Global Industrial Cycloid Gears Revenue by Company (2019-2024)
- 3.2.2 Global Industrial Cycloid Gears Revenue Market Share by Company (2019-2024)
- 3.3 Global Industrial Cycloid Gears Sale Price by Company
- 3.4 Key Manufacturers Industrial Cycloid Gears Producing Area Distribution, Sales Area, Product Type
 - 3.4.1 Key Manufacturers Industrial Cycloid Gears Product Location Distribution
 - 3.4.2 Players Industrial Cycloid Gears Products Offered
- 3.5 Market Concentration Rate Analysis
 - 3.5.1 Competition Landscape Analysis
 - 3.5.2 Concentration Ratio (CR3, CR5 and CR10) & (2019-2024)
- 3.6 New Products and Potential Entrants
- 3.7 Mergers & Acquisitions, Expansion

4 WORLD HISTORIC REVIEW FOR INDUSTRIAL CYCLOID GEARS BY GEOGRAPHIC REGION

- 4.1 World Historic Industrial Cycloid Gears Market Size by Geographic Region (2019-2024)
 - 4.1.1 Global Industrial Cycloid Gears Annual Sales by Geographic Region (2019-2024)
- 4.1.2 Global Industrial Cycloid Gears Annual Revenue by Geographic Region (2019-2024)
- 4.2 World Historic Industrial Cycloid Gears Market Size by Country/Region (2019-2024)
 - 4.2.1 Global Industrial Cycloid Gears Annual Sales by Country/Region (2019-2024)
- 4.2.2 Global Industrial Cycloid Gears Annual Revenue by Country/Region (2019-2024)
- 4.3 Americas Industrial Cycloid Gears Sales Growth
- 4.4 APAC Industrial Cycloid Gears Sales Growth
- 4.5 Europe Industrial Cycloid Gears Sales Growth
- 4.6 Middle East & Africa Industrial Cycloid Gears Sales Growth

5 AMERICAS

- 5.1 Americas Industrial Cycloid Gears Sales by Country
 - 5.1.1 Americas Industrial Cycloid Gears Sales by Country (2019-2024)



- 5.1.2 Americas Industrial Cycloid Gears Revenue by Country (2019-2024)
- 5.2 Americas Industrial Cycloid Gears Sales by Type
- 5.3 Americas Industrial Cycloid Gears Sales by Application
- 5.4 United States
- 5.5 Canada
- 5.6 Mexico
- 5.7 Brazil

6 APAC

- 6.1 APAC Industrial Cycloid Gears Sales by Region
- 6.1.1 APAC Industrial Cycloid Gears Sales by Region (2019-2024)
- 6.1.2 APAC Industrial Cycloid Gears Revenue by Region (2019-2024)
- 6.2 APAC Industrial Cycloid Gears Sales by Type
- 6.3 APAC Industrial Cycloid Gears Sales by Application
- 6.4 China
- 6.5 Japan
- 6.6 South Korea
- 6.7 Southeast Asia
- 6.8 India
- 6.9 Australia
- 6.10 China Taiwan

7 EUROPE

- 7.1 Europe Industrial Cycloid Gears by Country
- 7.1.1 Europe Industrial Cycloid Gears Sales by Country (2019-2024)
- 7.1.2 Europe Industrial Cycloid Gears Revenue by Country (2019-2024)
- 7.2 Europe Industrial Cycloid Gears Sales by Type
- 7.3 Europe Industrial Cycloid Gears Sales by Application
- 7.4 Germany
- 7.5 France
- 7.6 UK
- 7.7 Italy
- 7.8 Russia

8 MIDDLE EAST & AFRICA

8.1 Middle East & Africa Industrial Cycloid Gears by Country



- 8.1.1 Middle East & Africa Industrial Cycloid Gears Sales by Country (2019-2024)
- 8.1.2 Middle East & Africa Industrial Cycloid Gears Revenue by Country (2019-2024)
- 8.2 Middle East & Africa Industrial Cycloid Gears Sales by Type
- 8.3 Middle East & Africa Industrial Cycloid Gears Sales by Application
- 8.4 Egypt
- 8.5 South Africa
- 8.6 Israel
- 8.7 Turkey
- 8.8 GCC Countries

9 MARKET DRIVERS, CHALLENGES AND TRENDS

- 9.1 Market Drivers & Growth Opportunities
- 9.2 Market Challenges & Risks
- 9.3 Industry Trends

10 MANUFACTURING COST STRUCTURE ANALYSIS

- 10.1 Raw Material and Suppliers
- 10.2 Manufacturing Cost Structure Analysis of Industrial Cycloid Gears
- 10.3 Manufacturing Process Analysis of Industrial Cycloid Gears
- 10.4 Industry Chain Structure of Industrial Cycloid Gears

11 MARKETING, DISTRIBUTORS AND CUSTOMER

- 11.1 Sales Channel
 - 11.1.1 Direct Channels
 - 11.1.2 Indirect Channels
- 11.2 Industrial Cycloid Gears Distributors
- 11.3 Industrial Cycloid Gears Customer

12 WORLD FORECAST REVIEW FOR INDUSTRIAL CYCLOID GEARS BY GEOGRAPHIC REGION

- 12.1 Global Industrial Cycloid Gears Market Size Forecast by Region
 - 12.1.1 Global Industrial Cycloid Gears Forecast by Region (2025-2030)
- 12.1.2 Global Industrial Cycloid Gears Annual Revenue Forecast by Region (2025-2030)
- 12.2 Americas Forecast by Country



- 12.3 APAC Forecast by Region
- 12.4 Europe Forecast by Country
- 12.5 Middle East & Africa Forecast by Country
- 12.6 Global Industrial Cycloid Gears Forecast by Type
- 12.7 Global Industrial Cycloid Gears Forecast by Application

13 KEY PLAYERS ANALYSIS

- 13.1 Nabtesco
 - 13.1.1 Nabtesco Company Information
 - 13.1.2 Nabtesco Industrial Cycloid Gears Product Portfolios and Specifications
- 13.1.3 Nabtesco Industrial Cycloid Gears Sales, Revenue, Price and Gross Margin (2019-2024)
 - 13.1.4 Nabtesco Main Business Overview
 - 13.1.5 Nabtesco Latest Developments
- 13.2 Spinea
 - 13.2.1 Spinea Company Information
 - 13.2.2 Spinea Industrial Cycloid Gears Product Portfolios and Specifications
- 13.2.3 Spinea Industrial Cycloid Gears Sales, Revenue, Price and Gross Margin (2019-2024)
 - 13.2.4 Spinea Main Business Overview
 - 13.2.5 Spinea Latest Developments
- **13.3 ONVIO**
 - 13.3.1 ONVIO Company Information
 - 13.3.2 ONVIO Industrial Cycloid Gears Product Portfolios and Specifications
- 13.3.3 ONVIO Industrial Cycloid Gears Sales, Revenue, Price and Gross Margin (2019-2024)
 - 13.3.4 ONVIO Main Business Overview
 - 13.3.5 ONVIO Latest Developments
- 13.4 Sumitomo Drive Technologies
 - 13.4.1 Sumitomo Drive Technologies Company Information
- 13.4.2 Sumitomo Drive Technologies Industrial Cycloid Gears Product Portfolios and Specifications
- 13.4.3 Sumitomo Drive Technologies Industrial Cycloid Gears Sales, Revenue, Price and Gross Margin (2019-2024)
 - 13.4.4 Sumitomo Drive Technologies Main Business Overview
 - 13.4.5 Sumitomo Drive Technologies Latest Developments
- 13.5 Transmission Machinery
 - 13.5.1 Transmission Machinery Company Information



- 13.5.2 Transmission Machinery Industrial Cycloid Gears Product Portfolios and Specifications
- 13.5.3 Transmission Machinery Industrial Cycloid Gears Sales, Revenue, Price and Gross Margin (2019-2024)
 - 13.5.4 Transmission Machinery Main Business Overview
 - 13.5.5 Transmission Machinery Latest Developments
- 13.6 CDS Corporation
 - 13.6.1 CDS Corporation Company Information
- 13.6.2 CDS Corporation Industrial Cycloid Gears Product Portfolios and Specifications
- 13.6.3 CDS Corporation Industrial Cycloid Gears Sales, Revenue, Price and Gross Margin (2019-2024)
 - 13.6.4 CDS Corporation Main Business Overview
 - 13.6.5 CDS Corporation Latest Developments
- 13.7 Wuhan Jinghua
 - 13.7.1 Wuhan Jinghua Company Information
- 13.7.2 Wuhan Jinghua Industrial Cycloid Gears Product Portfolios and Specifications
- 13.7.3 Wuhan Jinghua Industrial Cycloid Gears Sales, Revenue, Price and Gross Margin (2019-2024)
 - 13.7.4 Wuhan Jinghua Main Business Overview
 - 13.7.5 Wuhan Jinghua Latest Developments
- 13.8 Six Star
 - 13.8.1 Six Star Company Information
 - 13.8.2 Six Star Industrial Cycloid Gears Product Portfolios and Specifications
- 13.8.3 Six Star Industrial Cycloid Gears Sales, Revenue, Price and Gross Margin (2019-2024)
 - 13.8.4 Six Star Main Business Overview
 - 13.8.5 Six Star Latest Developments
- 13.9 KAPP NILES
 - 13.9.1 KAPP NILES Company Information
 - 13.9.2 KAPP NILES Industrial Cycloid Gears Product Portfolios and Specifications
- 13.9.3 KAPP NILES Industrial Cycloid Gears Sales, Revenue, Price and Gross Margin (2019-2024)
 - 13.9.4 KAPP NILES Main Business Overview
 - 13.9.5 KAPP NILES Latest Developments

14 RESEARCH FINDINGS AND CONCLUSION



List Of Tables

LIST OF TABLES

- Table 1. Industrial Cycloid Gears Annual Sales CAGR by Geographic Region (2019, 2023 & 2030) & (\$ millions)
- Table 2. Industrial Cycloid Gears Annual Sales CAGR by Country/Region (2019, 2023 & 2030) & (\$ millions)
- Table 3. Major Players of Single Stage Gears
- Table 4. Major Players of Double-Stage Gears
- Table 5. Global Industrial Cycloid Gears Sales by Type (2019-2024) & (K Units)
- Table 6. Global Industrial Cycloid Gears Sales Market Share by Type (2019-2024)
- Table 7. Global Industrial Cycloid Gears Revenue by Type (2019-2024) & (\$ million)
- Table 8. Global Industrial Cycloid Gears Revenue Market Share by Type (2019-2024)
- Table 9. Global Industrial Cycloid Gears Sale Price by Type (2019-2024) & (US\$/Unit)
- Table 10. Global Industrial Cycloid Gears Sales by Application (2019-2024) & (K Units)
- Table 11. Global Industrial Cycloid Gears Sales Market Share by Application (2019-2024)
- Table 12. Global Industrial Cycloid Gears Revenue by Application (2019-2024)
- Table 13. Global Industrial Cycloid Gears Revenue Market Share by Application (2019-2024)
- Table 14. Global Industrial Cycloid Gears Sale Price by Application (2019-2024) & (US\$/Unit)
- Table 15. Global Industrial Cycloid Gears Sales by Company (2019-2024) & (K Units)
- Table 16. Global Industrial Cycloid Gears Sales Market Share by Company (2019-2024)
- Table 17. Global Industrial Cycloid Gears Revenue by Company (2019-2024) (\$ Millions)
- Table 18. Global Industrial Cycloid Gears Revenue Market Share by Company (2019-2024)
- Table 19. Global Industrial Cycloid Gears Sale Price by Company (2019-2024) & (US\$/Unit)
- Table 20. Key Manufacturers Industrial Cycloid Gears Producing Area Distribution and Sales Area
- Table 21. Players Industrial Cycloid Gears Products Offered
- Table 22. Industrial Cycloid Gears Concentration Ratio (CR3, CR5 and CR10) & (2019-2024)
- Table 23. New Products and Potential Entrants
- Table 24. Mergers & Acquisitions, Expansion
- Table 25. Global Industrial Cycloid Gears Sales by Geographic Region (2019-2024) &



(K Units)

- Table 26. Global Industrial Cycloid Gears Sales Market Share Geographic Region (2019-2024)
- Table 27. Global Industrial Cycloid Gears Revenue by Geographic Region (2019-2024) & (\$ millions)
- Table 28. Global Industrial Cycloid Gears Revenue Market Share by Geographic Region (2019-2024)
- Table 29. Global Industrial Cycloid Gears Sales by Country/Region (2019-2024) & (K Units)
- Table 30. Global Industrial Cycloid Gears Sales Market Share by Country/Region (2019-2024)
- Table 31. Global Industrial Cycloid Gears Revenue by Country/Region (2019-2024) & (\$ millions)
- Table 32. Global Industrial Cycloid Gears Revenue Market Share by Country/Region (2019-2024)
- Table 33. Americas Industrial Cycloid Gears Sales by Country (2019-2024) & (K Units)
- Table 34. Americas Industrial Cycloid Gears Sales Market Share by Country (2019-2024)
- Table 35. Americas Industrial Cycloid Gears Revenue by Country (2019-2024) & (\$ Millions)
- Table 36. Americas Industrial Cycloid Gears Revenue Market Share by Country (2019-2024)
- Table 37. Americas Industrial Cycloid Gears Sales by Type (2019-2024) & (K Units)
- Table 38. Americas Industrial Cycloid Gears Sales by Application (2019-2024) & (K Units)
- Table 39. APAC Industrial Cycloid Gears Sales by Region (2019-2024) & (K Units)
- Table 40. APAC Industrial Cycloid Gears Sales Market Share by Region (2019-2024)
- Table 41. APAC Industrial Cycloid Gears Revenue by Region (2019-2024) & (\$ Millions)
- Table 42. APAC Industrial Cycloid Gears Revenue Market Share by Region (2019-2024)
- Table 43. APAC Industrial Cycloid Gears Sales by Type (2019-2024) & (K Units)
- Table 44. APAC Industrial Cycloid Gears Sales by Application (2019-2024) & (K Units)
- Table 45. Europe Industrial Cycloid Gears Sales by Country (2019-2024) & (K Units)
- Table 46. Europe Industrial Cycloid Gears Sales Market Share by Country (2019-2024)
- Table 47. Europe Industrial Cycloid Gears Revenue by Country (2019-2024) & (\$ Millions)
- Table 48. Europe Industrial Cycloid Gears Revenue Market Share by Country (2019-2024)
- Table 49. Europe Industrial Cycloid Gears Sales by Type (2019-2024) & (K Units)



- Table 50. Europe Industrial Cycloid Gears Sales by Application (2019-2024) & (K Units)
- Table 51. Middle East & Africa Industrial Cycloid Gears Sales by Country (2019-2024) & (K Units)
- Table 52. Middle East & Africa Industrial Cycloid Gears Sales Market Share by Country (2019-2024)
- Table 53. Middle East & Africa Industrial Cycloid Gears Revenue by Country (2019-2024) & (\$ Millions)
- Table 54. Middle East & Africa Industrial Cycloid Gears Revenue Market Share by Country (2019-2024)
- Table 55. Middle East & Africa Industrial Cycloid Gears Sales by Type (2019-2024) & (K Units)
- Table 56. Middle East & Africa Industrial Cycloid Gears Sales by Application (2019-2024) & (K Units)
- Table 57. Key Market Drivers & Growth Opportunities of Industrial Cycloid Gears
- Table 58. Key Market Challenges & Risks of Industrial Cycloid Gears
- Table 59. Key Industry Trends of Industrial Cycloid Gears
- Table 60. Industrial Cycloid Gears Raw Material
- Table 61. Key Suppliers of Raw Materials
- Table 62. Industrial Cycloid Gears Distributors List
- Table 63. Industrial Cycloid Gears Customer List
- Table 64. Global Industrial Cycloid Gears Sales Forecast by Region (2025-2030) & (K Units)
- Table 65. Global Industrial Cycloid Gears Revenue Forecast by Region (2025-2030) & (\$ millions)
- Table 66. Americas Industrial Cycloid Gears Sales Forecast by Country (2025-2030) & (K Units)
- Table 67. Americas Industrial Cycloid Gears Revenue Forecast by Country (2025-2030) & (\$ millions)
- Table 68. APAC Industrial Cycloid Gears Sales Forecast by Region (2025-2030) & (K Units)
- Table 69. APAC Industrial Cycloid Gears Revenue Forecast by Region (2025-2030) & (\$ millions)
- Table 70. Europe Industrial Cycloid Gears Sales Forecast by Country (2025-2030) & (K Units)
- Table 71. Europe Industrial Cycloid Gears Revenue Forecast by Country (2025-2030) & (\$ millions)
- Table 72. Middle East & Africa Industrial Cycloid Gears Sales Forecast by Country (2025-2030) & (K Units)
- Table 73. Middle East & Africa Industrial Cycloid Gears Revenue Forecast by Country



(2025-2030) & (\$ millions)

Table 74. Global Industrial Cycloid Gears Sales Forecast by Type (2025-2030) & (K Units)

Table 75. Global Industrial Cycloid Gears Revenue Forecast by Type (2025-2030) & (\$ Millions)

Table 76. Global Industrial Cycloid Gears Sales Forecast by Application (2025-2030) & (K Units)

Table 77. Global Industrial Cycloid Gears Revenue Forecast by Application (2025-2030) & (\$ Millions)

Table 78. Nabtesco Basic Information, Industrial Cycloid Gears Manufacturing Base, Sales Area and Its Competitors

Table 79. Nabtesco Industrial Cycloid Gears Product Portfolios and Specifications

Table 80. Nabtesco Industrial Cycloid Gears Sales (K Units), Revenue (\$ Million), Price (US\$/Unit) and Gross Margin (2019-2024)

Table 81. Nabtesco Main Business

Table 82. Nabtesco Latest Developments

Table 83. Spinea Basic Information, Industrial Cycloid Gears Manufacturing Base, Sales Area and Its Competitors

Table 84. Spinea Industrial Cycloid Gears Product Portfolios and Specifications

Table 85. Spinea Industrial Cycloid Gears Sales (K Units), Revenue (\$ Million), Price (US\$/Unit) and Gross Margin (2019-2024)

Table 86. Spinea Main Business

Table 87. Spinea Latest Developments

Table 88. ONVIO Basic Information, Industrial Cycloid Gears Manufacturing Base,

Sales Area and Its Competitors

Table 89. ONVIO Industrial Cycloid Gears Product Portfolios and Specifications

Table 90. ONVIO Industrial Cycloid Gears Sales (K Units), Revenue (\$ Million), Price (US\$/Unit) and Gross Margin (2019-2024)

Table 91. ONVIO Main Business

Table 92. ONVIO Latest Developments

Table 93. Sumitomo Drive Technologies Basic Information, Industrial Cycloid Gears Manufacturing Base, Sales Area and Its Competitors

Table 94. Sumitomo Drive Technologies Industrial Cycloid Gears Product Portfolios and Specifications

Table 95. Sumitomo Drive Technologies Industrial Cycloid Gears Sales (K Units),

Revenue (\$ Million), Price (US\$/Unit) and Gross Margin (2019-2024)

Table 96. Sumitomo Drive Technologies Main Business

Table 97. Sumitomo Drive Technologies Latest Developments

Table 98. Transmission Machinery Basic Information, Industrial Cycloid Gears



Manufacturing Base, Sales Area and Its Competitors

Table 99. Transmission Machinery Industrial Cycloid Gears Product Portfolios and Specifications

Table 100. Transmission Machinery Industrial Cycloid Gears Sales (K Units), Revenue (\$ Million), Price (US\$/Unit) and Gross Margin (2019-2024)

Table 101. Transmission Machinery Main Business

Table 102. Transmission Machinery Latest Developments

Table 103. CDS Corporation Basic Information, Industrial Cycloid Gears Manufacturing Base, Sales Area and Its Competitors

Table 104. CDS Corporation Industrial Cycloid Gears Product Portfolios and Specifications

Table 105. CDS Corporation Industrial Cycloid Gears Sales (K Units), Revenue (\$ Million), Price (US\$/Unit) and Gross Margin (2019-2024)

Table 106. CDS Corporation Main Business

Table 107. CDS Corporation Latest Developments

Table 108. Wuhan Jinghua Basic Information, Industrial Cycloid Gears Manufacturing

Base, Sales Area and Its Competitors

Table 109. Wuhan Jinghua Industrial Cycloid Gears Product Portfolios and Specifications

Table 110. Wuhan Jinghua Industrial Cycloid Gears Sales (K Units), Revenue (\$

Million), Price (US\$/Unit) and Gross Margin (2019-2024)

Table 111. Wuhan Jinghua Main Business

Table 112. Wuhan Jinghua Latest Developments

Table 113. Six Star Basic Information, Industrial Cycloid Gears Manufacturing Base,

Sales Area and Its Competitors

Table 114. Six Star Industrial Cycloid Gears Product Portfolios and Specifications

Table 115. Six Star Industrial Cycloid Gears Sales (K Units), Revenue (\$ Million), Price (US\$/Unit) and Gross Margin (2019-2024)

Table 116. Six Star Main Business

Table 117. Six Star Latest Developments

Table 118. KAPP NILES Basic Information, Industrial Cycloid Gears Manufacturing

Base, Sales Area and Its Competitors

Table 119. KAPP NILES Industrial Cycloid Gears Product Portfolios and Specifications

Table 120. KAPP NILES Industrial Cycloid Gears Sales (K Units), Revenue (\$ Million),

Price (US\$/Unit) and Gross Margin (2019-2024)

Table 121. KAPP NILES Main Business

Table 122. KAPP NILES Latest Developments



List Of Figures

LIST OF FIGURES

- Figure 1. Picture of Industrial Cycloid Gears
- Figure 2. Industrial Cycloid Gears Report Years Considered
- Figure 3. Research Objectives
- Figure 4. Research Methodology
- Figure 5. Research Process and Data Source
- Figure 6. Global Industrial Cycloid Gears Sales Growth Rate 2019-2030 (K Units)
- Figure 7. Global Industrial Cycloid Gears Revenue Growth Rate 2019-2030 (\$ Millions)
- Figure 8. Industrial Cycloid Gears Sales by Region (2019, 2023 & 2030) & (\$ Millions)
- Figure 9. Product Picture of Single Stage Gears
- Figure 10. Product Picture of Double-Stage Gears
- Figure 11. Global Industrial Cycloid Gears Sales Market Share by Type in 2023
- Figure 12. Global Industrial Cycloid Gears Revenue Market Share by Type (2019-2024)
- Figure 13. Industrial Cycloid Gears Consumed in Mechanical Transmission
- Figure 14. Global Industrial Cycloid Gears Market: Mechanical Transmission (2019-2024) & (K Units)
- Figure 15. Industrial Cycloid Gears Consumed in Industrial Robots
- Figure 16. Global Industrial Cycloid Gears Market: Industrial Robots (2019-2024) & (K Units)
- Figure 17. Industrial Cycloid Gears Consumed in Others
- Figure 18. Global Industrial Cycloid Gears Market: Others (2019-2024) & (K Units)
- Figure 19. Global Industrial Cycloid Gears Sales Market Share by Application (2023)
- Figure 20. Global Industrial Cycloid Gears Revenue Market Share by Application in 2023
- Figure 21. Industrial Cycloid Gears Sales Market by Company in 2023 (K Units)
- Figure 22. Global Industrial Cycloid Gears Sales Market Share by Company in 2023
- Figure 23. Industrial Cycloid Gears Revenue Market by Company in 2023 (\$ Million)
- Figure 24. Global Industrial Cycloid Gears Revenue Market Share by Company in 2023
- Figure 25. Global Industrial Cycloid Gears Sales Market Share by Geographic Region (2019-2024)
- Figure 26. Global Industrial Cycloid Gears Revenue Market Share by Geographic Region in 2023
- Figure 27. Americas Industrial Cycloid Gears Sales 2019-2024 (K Units)
- Figure 28. Americas Industrial Cycloid Gears Revenue 2019-2024 (\$ Millions)
- Figure 29. APAC Industrial Cycloid Gears Sales 2019-2024 (K Units)
- Figure 30. APAC Industrial Cycloid Gears Revenue 2019-2024 (\$ Millions)



- Figure 31. Europe Industrial Cycloid Gears Sales 2019-2024 (K Units)
- Figure 32. Europe Industrial Cycloid Gears Revenue 2019-2024 (\$ Millions)
- Figure 33. Middle East & Africa Industrial Cycloid Gears Sales 2019-2024 (K Units)
- Figure 34. Middle East & Africa Industrial Cycloid Gears Revenue 2019-2024 (\$ Millions)
- Figure 35. Americas Industrial Cycloid Gears Sales Market Share by Country in 2023
- Figure 36. Americas Industrial Cycloid Gears Revenue Market Share by Country in 2023
- Figure 37. Americas Industrial Cycloid Gears Sales Market Share by Type (2019-2024)
- Figure 38. Americas Industrial Cycloid Gears Sales Market Share by Application (2019-2024)
- Figure 39. United States Industrial Cycloid Gears Revenue Growth 2019-2024 (\$ Millions)
- Figure 40. Canada Industrial Cycloid Gears Revenue Growth 2019-2024 (\$ Millions)
- Figure 41. Mexico Industrial Cycloid Gears Revenue Growth 2019-2024 (\$ Millions)
- Figure 42. Brazil Industrial Cycloid Gears Revenue Growth 2019-2024 (\$ Millions)
- Figure 43. APAC Industrial Cycloid Gears Sales Market Share by Region in 2023
- Figure 44. APAC Industrial Cycloid Gears Revenue Market Share by Regions in 2023
- Figure 45. APAC Industrial Cycloid Gears Sales Market Share by Type (2019-2024)
- Figure 46. APAC Industrial Cycloid Gears Sales Market Share by Application (2019-2024)
- Figure 47. China Industrial Cycloid Gears Revenue Growth 2019-2024 (\$ Millions)
- Figure 48. Japan Industrial Cycloid Gears Revenue Growth 2019-2024 (\$ Millions)
- Figure 49. South Korea Industrial Cycloid Gears Revenue Growth 2019-2024 (\$ Millions)
- Figure 50. Southeast Asia Industrial Cycloid Gears Revenue Growth 2019-2024 (\$ Millions)
- Figure 51. India Industrial Cycloid Gears Revenue Growth 2019-2024 (\$ Millions)
- Figure 52. Australia Industrial Cycloid Gears Revenue Growth 2019-2024 (\$ Millions)
- Figure 53. China Taiwan Industrial Cycloid Gears Revenue Growth 2019-2024 (\$ Millions)
- Figure 54. Europe Industrial Cycloid Gears Sales Market Share by Country in 2023
- Figure 55. Europe Industrial Cycloid Gears Revenue Market Share by Country in 2023
- Figure 56. Europe Industrial Cycloid Gears Sales Market Share by Type (2019-2024)
- Figure 57. Europe Industrial Cycloid Gears Sales Market Share by Application (2019-2024)
- Figure 58. Germany Industrial Cycloid Gears Revenue Growth 2019-2024 (\$ Millions)
- Figure 59. France Industrial Cycloid Gears Revenue Growth 2019-2024 (\$ Millions)
- Figure 60. UK Industrial Cycloid Gears Revenue Growth 2019-2024 (\$ Millions)



- Figure 61. Italy Industrial Cycloid Gears Revenue Growth 2019-2024 (\$ Millions)
- Figure 62. Russia Industrial Cycloid Gears Revenue Growth 2019-2024 (\$ Millions)
- Figure 63. Middle East & Africa Industrial Cycloid Gears Sales Market Share by Country in 2023
- Figure 64. Middle East & Africa Industrial Cycloid Gears Revenue Market Share by Country in 2023
- Figure 65. Middle East & Africa Industrial Cycloid Gears Sales Market Share by Type (2019-2024)
- Figure 66. Middle East & Africa Industrial Cycloid Gears Sales Market Share by Application (2019-2024)
- Figure 67. Egypt Industrial Cycloid Gears Revenue Growth 2019-2024 (\$ Millions)
- Figure 68. South Africa Industrial Cycloid Gears Revenue Growth 2019-2024 (\$ Millions)
- Figure 69. Israel Industrial Cycloid Gears Revenue Growth 2019-2024 (\$ Millions)
- Figure 70. Turkey Industrial Cycloid Gears Revenue Growth 2019-2024 (\$ Millions)
- Figure 71. GCC Country Industrial Cycloid Gears Revenue Growth 2019-2024 (\$ Millions)
- Figure 72. Manufacturing Cost Structure Analysis of Industrial Cycloid Gears in 2023
- Figure 73. Manufacturing Process Analysis of Industrial Cycloid Gears
- Figure 74. Industry Chain Structure of Industrial Cycloid Gears
- Figure 75. Channels of Distribution
- Figure 76. Global Industrial Cycloid Gears Sales Market Forecast by Region (2025-2030)
- Figure 77. Global Industrial Cycloid Gears Revenue Market Share Forecast by Region (2025-2030)
- Figure 78. Global Industrial Cycloid Gears Sales Market Share Forecast by Type (2025-2030)
- Figure 79. Global Industrial Cycloid Gears Revenue Market Share Forecast by Type (2025-2030)
- Figure 80. Global Industrial Cycloid Gears Sales Market Share Forecast by Application (2025-2030)
- Figure 81. Global Industrial Cycloid Gears Revenue Market Share Forecast by Application (2025-2030)



I would like to order

Product name: Global Industrial Cycloid Gears Market Growth 2024-2030 Product link: https://marketpublishers.com/r/G5EB2C45A1E2EN.html

Price: US\$ 3,660.00 (Single User License / Electronic Delivery)

If you want to order Corporate License or Hard Copy, please, contact our Customer

Service:

info@marketpublishers.com

Payment

To pay by Credit Card (Visa, MasterCard, American Express, PayPal), please, click button on product page https://marketpublishers.com/r/G5EB2C45A1E2EN.html

To pay by Wire Transfer, please, fill in your contact details in the form below:

First name:	
Last name:	
Email:	
Company:	
Address:	
City:	
Zip code:	
Country:	
Tel:	
Fax:	
Your message:	
	**All fields are required
	Custumer signature

Please, note that by ordering from marketpublishers.com you are agreeing to our Terms & Conditions at https://marketpublishers.com/docs/terms.html

To place an order via fax simply print this form, fill in the information below and fax the completed form to +44 20 7900 3970