

Global Indoximod Market Growth 2024-2030

https://marketpublishers.com/r/GE6AAE84D037EN.html

Date: June 2024

Pages: 115

Price: US\$ 3,660.00 (Single User License)

ID: GE6AAE84D037EN

Abstracts

The report requires updating with new data and is sent in 48 hours after order is placed.

According to our LPI (LP Information) latest study, the global Indoximod market size was valued at US\$ million in 2023. With growing demand in downstream market, the Indoximod is forecast to a readjusted size of US\$ million by 2030 with a CAGR of % during review period.

The research report highlights the growth potential of the global Indoximod market. Indoximod are expected to show stable growth in the future market. However, product differentiation, reducing costs, and supply chain optimization remain crucial for the widespread adoption of Indoximod. Market players need to invest in research and development, forge strategic partnerships, and align their offerings with evolving consumer preferences to capitalize on the immense opportunities presented by the Indoximod market.

Indoximod, a methylated tryptophan, acts as an IDO (indoleamine-(2,3)-dioxygenase) pathway inhibitor, and reverses IDO-mediated immune suppression.

Key Features:

The report on Indoximod market reflects various aspects and provide valuable insights into the industry.

Market Size and Growth: The research report provide an overview of the current size and growth of the Indoximod market. It may include historical data, market segmentation by Type (e.g., Min Purity Less Than 98%, Min Purity 98%-99%), and regional breakdowns.



Market Drivers and Challenges: The report can identify and analyse the factors driving the growth of the Indoximod market, such as government regulations, environmental concerns, technological advancements, and changing consumer preferences. It can also highlight the challenges faced by the industry, including infrastructure limitations, range anxiety, and high upfront costs.

Competitive Landscape: The research report provides analysis of the competitive landscape within the Indoximod market. It includes profiles of key players, their market share, strategies, and product offerings. The report can also highlight emerging players and their potential impact on the market.

Technological Developments: The research report can delve into the latest technological developments in the Indoximod industry. This include advancements in Indoximod technology, Indoximod new entrants, Indoximod new investment, and other innovations that are shaping the future of Indoximod.

Downstream Procumbent Preference: The report can shed light on customer procumbent behaviour and adoption trends in the Indoximod market. It includes factors influencing customer 'purchasing decisions, preferences for Indoximod product.

Government Policies and Incentives: The research report analyse the impact of government policies and incentives on the Indoximod market. This may include an assessment of regulatory frameworks, subsidies, tax incentives, and other measures aimed at promoting Indoximod market. The report also evaluates the effectiveness of these policies in driving market growth.

Environmental Impact and Sustainability: The research report assess the environmental impact and sustainability aspects of the Indoximod market.

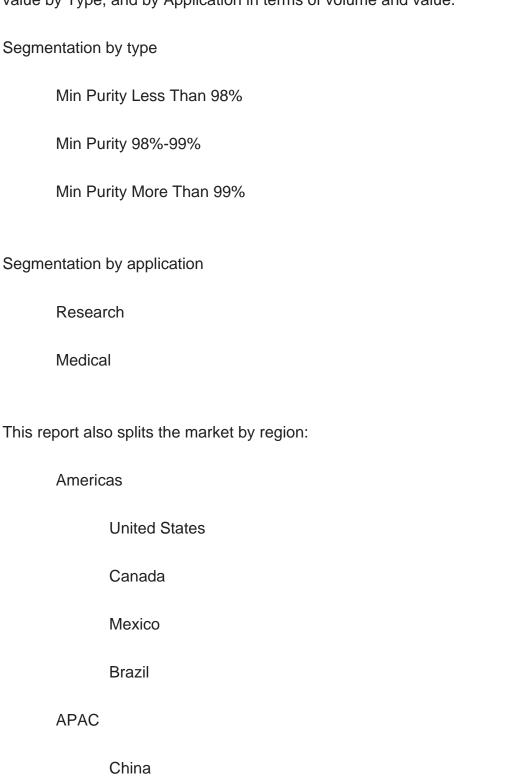
Market Forecasts and Future Outlook: Based on the analysis conducted, the research report provide market forecasts and outlook for the Indoximod industry. This includes projections of market size, growth rates, regional trends, and predictions on technological advancements and policy developments.

Recommendations and Opportunities: The report conclude with recommendations for industry stakeholders, policymakers, and investors. It highlights potential opportunities for market players to capitalize on emerging trends, overcome challenges, and contribute to the growth and development of the Indoximod market.



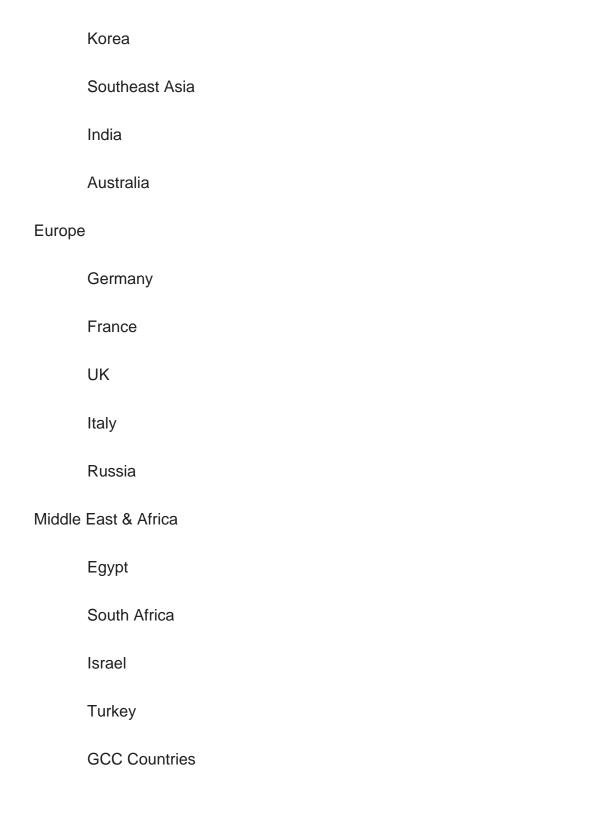
Market Segmentation:

Indoximod market is split by Type and by Application. For the period 2019-2030, the growth among segments provides accurate calculations and forecasts for consumption value by Type, and by Application in terms of volume and value.



Japan

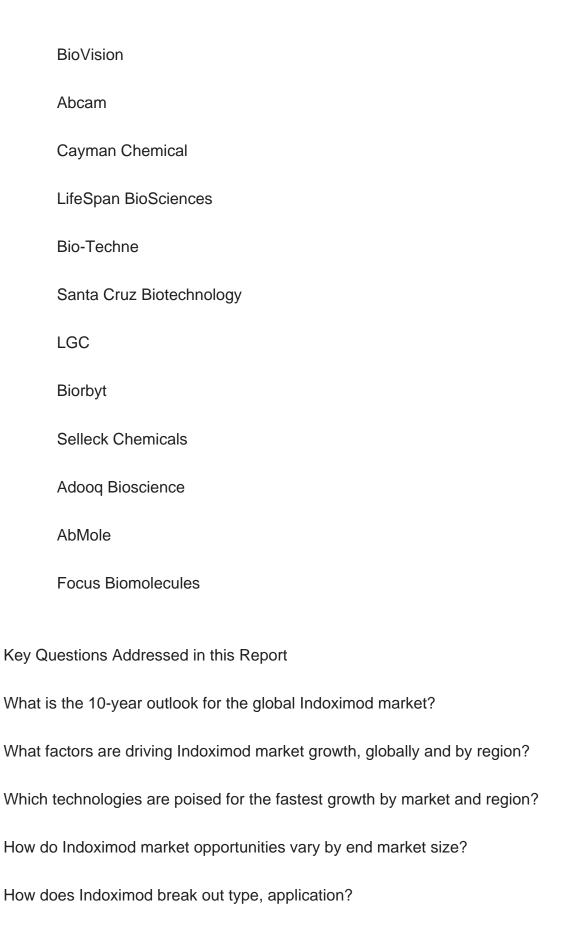




The below companies that are profiled have been selected based on inputs gathered from primary experts and analyzing the company's coverage, product portfolio, its market penetration.

Merck







Contents

1 SCOPE OF THE REPORT

- 1.1 Market Introduction
- 1.2 Years Considered
- 1.3 Research Objectives
- 1.4 Market Research Methodology
- 1.5 Research Process and Data Source
- 1.6 Economic Indicators
- 1.7 Currency Considered
- 1.8 Market Estimation Caveats

2 EXECUTIVE SUMMARY

- 2.1 World Market Overview
 - 2.1.1 Global Indoximod Annual Sales 2019-2030
- 2.1.2 World Current & Future Analysis for Indoximod by Geographic Region, 2019, 2023 & 2030
- 2.1.3 World Current & Future Analysis for Indoximod by Country/Region, 2019, 2023 & 2030
- 2.2 Indoximod Segment by Type
 - 2.2.1 Min Purity Less Than 98%
 - 2.2.2 Min Purity 98%-99%
 - 2.2.3 Min Purity More Than 99%
- 2.3 Indoximod Sales by Type
 - 2.3.1 Global Indoximod Sales Market Share by Type (2019-2024)
 - 2.3.2 Global Indoximod Revenue and Market Share by Type (2019-2024)
 - 2.3.3 Global Indoximod Sale Price by Type (2019-2024)
- 2.4 Indoximod Segment by Application
 - 2.4.1 Research
 - 2.4.2 Medical
- 2.5 Indoximod Sales by Application
 - 2.5.1 Global Indoximod Sale Market Share by Application (2019-2024)
 - 2.5.2 Global Indoximod Revenue and Market Share by Application (2019-2024)
 - 2.5.3 Global Indoximod Sale Price by Application (2019-2024)

3 GLOBAL INDOXIMOD BY COMPANY



- 3.1 Global Indoximod Breakdown Data by Company
 - 3.1.1 Global Indoximod Annual Sales by Company (2019-2024)
 - 3.1.2 Global Indoximod Sales Market Share by Company (2019-2024)
- 3.2 Global Indoximod Annual Revenue by Company (2019-2024)
 - 3.2.1 Global Indoximod Revenue by Company (2019-2024)
 - 3.2.2 Global Indoximod Revenue Market Share by Company (2019-2024)
- 3.3 Global Indoximod Sale Price by Company
- 3.4 Key Manufacturers Indoximod Producing Area Distribution, Sales Area, Product Type
- 3.4.1 Key Manufacturers Indoximod Product Location Distribution
- 3.4.2 Players Indoximod Products Offered
- 3.5 Market Concentration Rate Analysis
 - 3.5.1 Competition Landscape Analysis
 - 3.5.2 Concentration Ratio (CR3, CR5 and CR10) & (2019-2024)
- 3.6 New Products and Potential Entrants
- 3.7 Mergers & Acquisitions, Expansion

4 WORLD HISTORIC REVIEW FOR INDOXIMOD BY GEOGRAPHIC REGION

- 4.1 World Historic Indoximod Market Size by Geographic Region (2019-2024)
 - 4.1.1 Global Indoximod Annual Sales by Geographic Region (2019-2024)
 - 4.1.2 Global Indoximod Annual Revenue by Geographic Region (2019-2024)
- 4.2 World Historic Indoximod Market Size by Country/Region (2019-2024)
 - 4.2.1 Global Indoximod Annual Sales by Country/Region (2019-2024)
 - 4.2.2 Global Indoximod Annual Revenue by Country/Region (2019-2024)
- 4.3 Americas Indoximod Sales Growth
- 4.4 APAC Indoximod Sales Growth
- 4.5 Europe Indoximod Sales Growth
- 4.6 Middle East & Africa Indoximod Sales Growth

5 AMERICAS

- 5.1 Americas Indoximod Sales by Country
 - 5.1.1 Americas Indoximod Sales by Country (2019-2024)
 - 5.1.2 Americas Indoximod Revenue by Country (2019-2024)
- 5.2 Americas Indoximod Sales by Type
- 5.3 Americas Indoximod Sales by Application
- 5.4 United States
- 5.5 Canada



- 5.6 Mexico
- 5.7 Brazil

6 APAC

- 6.1 APAC Indoximod Sales by Region
 - 6.1.1 APAC Indoximod Sales by Region (2019-2024)
 - 6.1.2 APAC Indoximod Revenue by Region (2019-2024)
- 6.2 APAC Indoximod Sales by Type
- 6.3 APAC Indoximod Sales by Application
- 6.4 China
- 6.5 Japan
- 6.6 South Korea
- 6.7 Southeast Asia
- 6.8 India
- 6.9 Australia
- 6.10 China Taiwan

7 EUROPE

- 7.1 Europe Indoximod by Country
 - 7.1.1 Europe Indoximod Sales by Country (2019-2024)
 - 7.1.2 Europe Indoximod Revenue by Country (2019-2024)
- 7.2 Europe Indoximod Sales by Type
- 7.3 Europe Indoximod Sales by Application
- 7.4 Germany
- 7.5 France
- 7.6 UK
- 7.7 Italy
- 7.8 Russia

8 MIDDLE EAST & AFRICA

- 8.1 Middle East & Africa Indoximod by Country
 - 8.1.1 Middle East & Africa Indoximod Sales by Country (2019-2024)
 - 8.1.2 Middle East & Africa Indoximod Revenue by Country (2019-2024)
- 8.2 Middle East & Africa Indoximod Sales by Type
- 8.3 Middle East & Africa Indoximod Sales by Application
- 8.4 Egypt



- 8.5 South Africa
- 8.6 Israel
- 8.7 Turkey
- 8.8 GCC Countries

9 MARKET DRIVERS, CHALLENGES AND TRENDS

- 9.1 Market Drivers & Growth Opportunities
- 9.2 Market Challenges & Risks
- 9.3 Industry Trends

10 MANUFACTURING COST STRUCTURE ANALYSIS

- 10.1 Raw Material and Suppliers
- 10.2 Manufacturing Cost Structure Analysis of Indoximod
- 10.3 Manufacturing Process Analysis of Indoximod
- 10.4 Industry Chain Structure of Indoximod

11 MARKETING, DISTRIBUTORS AND CUSTOMER

- 11.1 Sales Channel
 - 11.1.1 Direct Channels
 - 11.1.2 Indirect Channels
- 11.2 Indoximod Distributors
- 11.3 Indoximod Customer

12 WORLD FORECAST REVIEW FOR INDOXIMOD BY GEOGRAPHIC REGION

- 12.1 Global Indoximod Market Size Forecast by Region
 - 12.1.1 Global Indoximod Forecast by Region (2025-2030)
 - 12.1.2 Global Indoximod Annual Revenue Forecast by Region (2025-2030)
- 12.2 Americas Forecast by Country
- 12.3 APAC Forecast by Region
- 12.4 Europe Forecast by Country
- 12.5 Middle East & Africa Forecast by Country
- 12.6 Global Indoximod Forecast by Type
- 12.7 Global Indoximod Forecast by Application

13 KEY PLAYERS ANALYSIS



- 13.1 Merck
 - 13.1.1 Merck Company Information
 - 13.1.2 Merck Indoximod Product Portfolios and Specifications
 - 13.1.3 Merck Indoximod Sales, Revenue, Price and Gross Margin (2019-2024)
 - 13.1.4 Merck Main Business Overview
 - 13.1.5 Merck Latest Developments
- 13.2 BioVision
 - 13.2.1 BioVision Company Information
 - 13.2.2 BioVision Indoximod Product Portfolios and Specifications
 - 13.2.3 BioVision Indoximod Sales, Revenue, Price and Gross Margin (2019-2024)
 - 13.2.4 BioVision Main Business Overview
 - 13.2.5 BioVision Latest Developments
- 13.3 Abcam
 - 13.3.1 Abcam Company Information
 - 13.3.2 Abcam Indoximod Product Portfolios and Specifications
 - 13.3.3 Abcam Indoximod Sales, Revenue, Price and Gross Margin (2019-2024)
 - 13.3.4 Abcam Main Business Overview
 - 13.3.5 Abcam Latest Developments
- 13.4 Cayman Chemical
 - 13.4.1 Cayman Chemical Company Information
 - 13.4.2 Cayman Chemical Indoximod Product Portfolios and Specifications
- 13.4.3 Cayman Chemical Indoximod Sales, Revenue, Price and Gross Margin (2019-2024)
 - 13.4.4 Cayman Chemical Main Business Overview
 - 13.4.5 Cayman Chemical Latest Developments
- 13.5 LifeSpan BioSciences
 - 13.5.1 LifeSpan BioSciences Company Information
 - 13.5.2 LifeSpan BioSciences Indoximod Product Portfolios and Specifications
- 13.5.3 LifeSpan BioSciences Indoximod Sales, Revenue, Price and Gross Margin (2019-2024)
 - 13.5.4 LifeSpan BioSciences Main Business Overview
 - 13.5.5 LifeSpan BioSciences Latest Developments
- 13.6 Bio-Techne
- 13.6.1 Bio-Techne Company Information
- 13.6.2 Bio-Techne Indoximod Product Portfolios and Specifications
- 13.6.3 Bio-Techne Indoximod Sales, Revenue, Price and Gross Margin (2019-2024)
- 13.6.4 Bio-Techne Main Business Overview
- 13.6.5 Bio-Techne Latest Developments



- 13.7 Santa Cruz Biotechnology
 - 13.7.1 Santa Cruz Biotechnology Company Information
 - 13.7.2 Santa Cruz Biotechnology Indoximod Product Portfolios and Specifications
- 13.7.3 Santa Cruz Biotechnology Indoximod Sales, Revenue, Price and Gross Margin (2019-2024)
- 13.7.4 Santa Cruz Biotechnology Main Business Overview
- 13.7.5 Santa Cruz Biotechnology Latest Developments
- 13.8 LGC
 - 13.8.1 LGC Company Information
 - 13.8.2 LGC Indoximod Product Portfolios and Specifications
 - 13.8.3 LGC Indoximod Sales, Revenue, Price and Gross Margin (2019-2024)
 - 13.8.4 LGC Main Business Overview
 - 13.8.5 LGC Latest Developments
- 13.9 Biorbyt
 - 13.9.1 Biorbyt Company Information
 - 13.9.2 Biorbyt Indoximod Product Portfolios and Specifications
 - 13.9.3 Biorbyt Indoximod Sales, Revenue, Price and Gross Margin (2019-2024)
 - 13.9.4 Biorbyt Main Business Overview
 - 13.9.5 Biorbyt Latest Developments
- 13.10 Selleck Chemicals
 - 13.10.1 Selleck Chemicals Company Information
 - 13.10.2 Selleck Chemicals Indoximod Product Portfolios and Specifications
- 13.10.3 Selleck Chemicals Indoximod Sales, Revenue, Price and Gross Margin (2019-2024)
 - 13.10.4 Selleck Chemicals Main Business Overview
 - 13.10.5 Selleck Chemicals Latest Developments
- 13.11 Adooq Bioscience
 - 13.11.1 Adoog Bioscience Company Information
 - 13.11.2 Adoog Bioscience Indoximod Product Portfolios and Specifications
- 13.11.3 Adooq Bioscience Indoximod Sales, Revenue, Price and Gross Margin (2019-2024)
 - 13.11.4 Adoog Bioscience Main Business Overview
 - 13.11.5 Adooq Bioscience Latest Developments
- 13.12 AbMole
- 13.12.1 AbMole Company Information
- 13.12.2 AbMole Indoximod Product Portfolios and Specifications
- 13.12.3 AbMole Indoximod Sales, Revenue, Price and Gross Margin (2019-2024)
- 13.12.4 AbMole Main Business Overview
- 13.12.5 AbMole Latest Developments



- 13.13 Focus Biomolecules
 - 13.13.1 Focus Biomolecules Company Information
 - 13.13.2 Focus Biomolecules Indoximod Product Portfolios and Specifications
- 13.13.3 Focus Biomolecules Indoximod Sales, Revenue, Price and Gross Margin (2019-2024)
 - 13.13.4 Focus Biomolecules Main Business Overview
 - 13.13.5 Focus Biomolecules Latest Developments

14 RESEARCH FINDINGS AND CONCLUSION



List Of Tables

LIST OF TABLES

- Table 1. Indoximod Annual Sales CAGR by Geographic Region (2019, 2023 & 2030) & (\$ millions)
- Table 2. Indoximod Annual Sales CAGR by Country/Region (2019, 2023 & 2030) & (\$ millions)
- Table 3. Major Players of Min Purity Less Than 98%
- Table 4. Major Players of Min Purity 98%-99%
- Table 5. Major Players of Min Purity More Than 99%
- Table 6. Global Indoximod Sales by Type (2019-2024) & (Kg)
- Table 7. Global Indoximod Sales Market Share by Type (2019-2024)
- Table 8. Global Indoximod Revenue by Type (2019-2024) & (\$ million)
- Table 9. Global Indoximod Revenue Market Share by Type (2019-2024)
- Table 10. Global Indoximod Sale Price by Type (2019-2024) & (K USD/Kg)
- Table 11. Global Indoximod Sales by Application (2019-2024) & (Kg)
- Table 12. Global Indoximod Sales Market Share by Application (2019-2024)
- Table 13. Global Indoximod Revenue by Application (2019-2024)
- Table 14. Global Indoximod Revenue Market Share by Application (2019-2024)
- Table 15. Global Indoximod Sale Price by Application (2019-2024) & (K USD/Kg)
- Table 16. Global Indoximod Sales by Company (2019-2024) & (Kg)
- Table 17. Global Indoximod Sales Market Share by Company (2019-2024)
- Table 18. Global Indoximod Revenue by Company (2019-2024) (\$ Millions)
- Table 19. Global Indoximod Revenue Market Share by Company (2019-2024)
- Table 20. Global Indoximod Sale Price by Company (2019-2024) & (K USD/Kg)
- Table 21. Key Manufacturers Indoximod Producing Area Distribution and Sales Area
- Table 22. Players Indoximod Products Offered
- Table 23. Indoximod Concentration Ratio (CR3, CR5 and CR10) & (2019-2024)
- Table 24. New Products and Potential Entrants
- Table 25. Mergers & Acquisitions, Expansion
- Table 26. Global Indoximod Sales by Geographic Region (2019-2024) & (Kg)
- Table 27. Global Indoximod Sales Market Share Geographic Region (2019-2024)
- Table 28. Global Indoximod Revenue by Geographic Region (2019-2024) & (\$ millions)
- Table 29. Global Indoximod Revenue Market Share by Geographic Region (2019-2024)
- Table 30. Global Indoximod Sales by Country/Region (2019-2024) & (Kg)
- Table 31. Global Indoximod Sales Market Share by Country/Region (2019-2024)
- Table 32. Global Indoximod Revenue by Country/Region (2019-2024) & (\$ millions)
- Table 33. Global Indoximod Revenue Market Share by Country/Region (2019-2024)



- Table 34. Americas Indoximod Sales by Country (2019-2024) & (Kg)
- Table 35. Americas Indoximod Sales Market Share by Country (2019-2024)
- Table 36. Americas Indoximod Revenue by Country (2019-2024) & (\$ Millions)
- Table 37. Americas Indoximod Revenue Market Share by Country (2019-2024)
- Table 38. Americas Indoximod Sales by Type (2019-2024) & (Kg)
- Table 39. Americas Indoximod Sales by Application (2019-2024) & (Kg)
- Table 40. APAC Indoximod Sales by Region (2019-2024) & (Kg)
- Table 41. APAC Indoximod Sales Market Share by Region (2019-2024)
- Table 42. APAC Indoximod Revenue by Region (2019-2024) & (\$ Millions)
- Table 43. APAC Indoximod Revenue Market Share by Region (2019-2024)
- Table 44. APAC Indoximod Sales by Type (2019-2024) & (Kg)
- Table 45. APAC Indoximod Sales by Application (2019-2024) & (Kg)
- Table 46. Europe Indoximod Sales by Country (2019-2024) & (Kg)
- Table 47. Europe Indoximod Sales Market Share by Country (2019-2024)
- Table 48. Europe Indoximod Revenue by Country (2019-2024) & (\$ Millions)
- Table 49. Europe Indoximod Revenue Market Share by Country (2019-2024)
- Table 50. Europe Indoximod Sales by Type (2019-2024) & (Kg)
- Table 51. Europe Indoximod Sales by Application (2019-2024) & (Kg)
- Table 52. Middle East & Africa Indoximod Sales by Country (2019-2024) & (Kg)
- Table 53. Middle East & Africa Indoximod Sales Market Share by Country (2019-2024)
- Table 54. Middle East & Africa Indoximod Revenue by Country (2019-2024) & (\$ Millions)
- Table 55. Middle East & Africa Indoximod Revenue Market Share by Country (2019-2024)
- Table 56. Middle East & Africa Indoximod Sales by Type (2019-2024) & (Kg)
- Table 57. Middle East & Africa Indoximod Sales by Application (2019-2024) & (Kg)
- Table 58. Key Market Drivers & Growth Opportunities of Indoximod
- Table 59. Key Market Challenges & Risks of Indoximod
- Table 60. Key Industry Trends of Indoximod
- Table 61. Indoximod Raw Material
- Table 62. Key Suppliers of Raw Materials
- Table 63. Indoximod Distributors List
- Table 64. Indoximod Customer List
- Table 65. Global Indoximod Sales Forecast by Region (2025-2030) & (Kg)
- Table 66. Global Indoximod Revenue Forecast by Region (2025-2030) & (\$ millions)
- Table 67. Americas Indoximod Sales Forecast by Country (2025-2030) & (Kg)
- Table 68. Americas Indoximod Revenue Forecast by Country (2025-2030) & (\$ millions)
- Table 69. APAC Indoximod Sales Forecast by Region (2025-2030) & (Kg)
- Table 70. APAC Indoximod Revenue Forecast by Region (2025-2030) & (\$ millions)



- Table 71. Europe Indoximod Sales Forecast by Country (2025-2030) & (Kg)
- Table 72. Europe Indoximod Revenue Forecast by Country (2025-2030) & (\$ millions)
- Table 73. Middle East & Africa Indoximod Sales Forecast by Country (2025-2030) & (Kg)
- Table 74. Middle East & Africa Indoximod Revenue Forecast by Country (2025-2030) & (\$ millions)
- Table 75. Global Indoximod Sales Forecast by Type (2025-2030) & (Kg)
- Table 76. Global Indoximod Revenue Forecast by Type (2025-2030) & (\$ Millions)
- Table 77. Global Indoximod Sales Forecast by Application (2025-2030) & (Kg)
- Table 78. Global Indoximod Revenue Forecast by Application (2025-2030) & (\$ Millions)
- Table 79. Merck Basic Information, Indoximod Manufacturing Base, Sales Area and Its Competitors
- Table 80. Merck Indoximod Product Portfolios and Specifications
- Table 81. Merck Indoximod Sales (Kg), Revenue (\$ Million), Price (K USD/Kg) and Gross Margin (2019-2024)
- Table 82. Merck Main Business
- Table 83. Merck Latest Developments
- Table 84. BioVision Basic Information, Indoximod Manufacturing Base, Sales Area and Its Competitors
- Table 85. BioVision Indoximod Product Portfolios and Specifications
- Table 86. BioVision Indoximod Sales (Kg), Revenue (\$ Million), Price (K USD/Kg) and Gross Margin (2019-2024)
- Table 87. BioVision Main Business
- Table 88. BioVision Latest Developments
- Table 89. Abcam Basic Information, Indoximod Manufacturing Base, Sales Area and Its Competitors
- Table 90. Abcam Indoximod Product Portfolios and Specifications
- Table 91. Abcam Indoximod Sales (Kg), Revenue (\$ Million), Price (K USD/Kg) and Gross Margin (2019-2024)
- Table 92. Abcam Main Business
- Table 93. Abcam Latest Developments
- Table 94. Cayman Chemical Basic Information, Indoximod Manufacturing Base, Sales Area and Its Competitors
- Table 95. Cayman Chemical Indoximod Product Portfolios and Specifications
- Table 96. Cayman Chemical Indoximod Sales (Kg), Revenue (\$ Million), Price (K
- USD/Kg) and Gross Margin (2019-2024)
- Table 97. Cayman Chemical Main Business
- Table 98. Cayman Chemical Latest Developments
- Table 99. LifeSpan BioSciences Basic Information, Indoximod Manufacturing Base,



Sales Area and Its Competitors

Table 100. LifeSpan BioSciences Indoximod Product Portfolios and Specifications

Table 101. LifeSpan BioSciences Indoximod Sales (Kg), Revenue (\$ Million), Price (K

USD/Kg) and Gross Margin (2019-2024)

Table 102. LifeSpan BioSciences Main Business

Table 103. LifeSpan BioSciences Latest Developments

Table 104. Bio-Techne Basic Information, Indoximod Manufacturing Base, Sales Area and Its Competitors

Table 105. Bio-Techne Indoximod Product Portfolios and Specifications

Table 106. Bio-Techne Indoximod Sales (Kg), Revenue (\$ Million), Price (K USD/Kg)

and Gross Margin (2019-2024)

Table 107. Bio-Techne Main Business

Table 108. Bio-Techne Latest Developments

Table 109. Santa Cruz Biotechnology Basic Information, Indoximod Manufacturing

Base, Sales Area and Its Competitors

Table 110. Santa Cruz Biotechnology Indoximod Product Portfolios and Specifications

Table 111. Santa Cruz Biotechnology Indoximod Sales (Kg), Revenue (\$ Million), Price

(K USD/Kg) and Gross Margin (2019-2024)

Table 112. Santa Cruz Biotechnology Main Business

Table 113. Santa Cruz Biotechnology Latest Developments

Table 114. LGC Basic Information, Indoximod Manufacturing Base, Sales Area and Its Competitors

Table 115. LGC Indoximod Product Portfolios and Specifications

Table 116. LGC Indoximod Sales (Kg), Revenue (\$ Million), Price (K USD/Kg) and

Gross Margin (2019-2024)

Table 117. LGC Main Business

Table 118. LGC Latest Developments

Table 119. Biorbyt Basic Information, Indoximod Manufacturing Base, Sales Area and

Its Competitors

Table 120. Biorbyt Indoximod Product Portfolios and Specifications

Table 121. Biorbyt Indoximod Sales (Kg), Revenue (\$ Million), Price (K USD/Kg) and

Gross Margin (2019-2024)

Table 122. Biorbyt Main Business

Table 123. Biorbyt Latest Developments

Table 124. Selleck Chemicals Basic Information, Indoximod Manufacturing Base, Sales

Area and Its Competitors

Table 125. Selleck Chemicals Indoximod Product Portfolios and Specifications

Table 126. Selleck Chemicals Indoximod Sales (Kg), Revenue (\$ Million), Price (K

USD/Kg) and Gross Margin (2019-2024)



Table 127. Selleck Chemicals Main Business

Table 128. Selleck Chemicals Latest Developments

Table 129. Adooq Bioscience Basic Information, Indoximod Manufacturing Base, Sales Area and Its Competitors

Table 130. Adooq Bioscience Indoximod Product Portfolios and Specifications

Table 131. Adooq Bioscience Indoximod Sales (Kg), Revenue (\$ Million), Price (K

USD/Kg) and Gross Margin (2019-2024)

Table 132. Adooq Bioscience Main Business

Table 133. Adooq Bioscience Latest Developments

Table 134. AbMole Basic Information, Indoximod Manufacturing Base, Sales Area and Its Competitors

Table 135. AbMole Indoximod Product Portfolios and Specifications

Table 136. AbMole Indoximod Sales (Kg), Revenue (\$ Million), Price (K USD/Kg) and Gross Margin (2019-2024)

Table 137. AbMole Main Business

Table 138. AbMole Latest Developments

Table 139. Focus Biomolecules Basic Information, Indoximod Manufacturing Base,

Sales Area and Its Competitors

Table 140. Focus Biomolecules Indoximod Product Portfolios and Specifications

Table 141. Focus Biomolecules Indoximod Sales (Kg), Revenue (\$ Million), Price (K

USD/Kg) and Gross Margin (2019-2024)

Table 142. Focus Biomolecules Main Business

Table 143. Focus Biomolecules Latest Developments



List Of Figures

LIST OF FIGURES

- Figure 1. Picture of Indoximod
- Figure 2. Indoximod Report Years Considered
- Figure 3. Research Objectives
- Figure 4. Research Methodology
- Figure 5. Research Process and Data Source
- Figure 6. Global Indoximod Sales Growth Rate 2019-2030 (Kg)
- Figure 7. Global Indoximod Revenue Growth Rate 2019-2030 (\$ Millions)
- Figure 8. Indoximod Sales by Region (2019, 2023 & 2030) & (\$ Millions)
- Figure 9. Product Picture of Min Purity Less Than 98%
- Figure 10. Product Picture of Min Purity 98%-99%
- Figure 11. Product Picture of Min Purity More Than 99%
- Figure 12. Global Indoximod Sales Market Share by Type in 2023
- Figure 13. Global Indoximod Revenue Market Share by Type (2019-2024)
- Figure 14. Indoximod Consumed in Research
- Figure 15. Global Indoximod Market: Research (2019-2024) & (Kg)
- Figure 16. Indoximod Consumed in Medical
- Figure 17. Global Indoximod Market: Medical (2019-2024) & (Kg)
- Figure 18. Global Indoximod Sales Market Share by Application (2023)
- Figure 19. Global Indoximod Revenue Market Share by Application in 2023
- Figure 20. Indoximod Sales Market by Company in 2023 (Kg)
- Figure 21. Global Indoximod Sales Market Share by Company in 2023
- Figure 22. Indoximod Revenue Market by Company in 2023 (\$ Million)
- Figure 23. Global Indoximod Revenue Market Share by Company in 2023
- Figure 24. Global Indoximod Sales Market Share by Geographic Region (2019-2024)
- Figure 25. Global Indoximod Revenue Market Share by Geographic Region in 2023
- Figure 26. Americas Indoximod Sales 2019-2024 (Kg)
- Figure 27. Americas Indoximod Revenue 2019-2024 (\$ Millions)
- Figure 28. APAC Indoximod Sales 2019-2024 (Kg)
- Figure 29. APAC Indoximod Revenue 2019-2024 (\$ Millions)
- Figure 30. Europe Indoximod Sales 2019-2024 (Kg)
- Figure 31. Europe Indoximod Revenue 2019-2024 (\$ Millions)
- Figure 32. Middle East & Africa Indoximod Sales 2019-2024 (Kg)
- Figure 33. Middle East & Africa Indoximod Revenue 2019-2024 (\$ Millions)
- Figure 34. Americas Indoximod Sales Market Share by Country in 2023
- Figure 35. Americas Indoximod Revenue Market Share by Country in 2023



- Figure 36. Americas Indoximod Sales Market Share by Type (2019-2024)
- Figure 37. Americas Indoximod Sales Market Share by Application (2019-2024)
- Figure 38. United States Indoximod Revenue Growth 2019-2024 (\$ Millions)
- Figure 39. Canada Indoximod Revenue Growth 2019-2024 (\$ Millions)
- Figure 40. Mexico Indoximod Revenue Growth 2019-2024 (\$ Millions)
- Figure 41. Brazil Indoximod Revenue Growth 2019-2024 (\$ Millions)
- Figure 42. APAC Indoximod Sales Market Share by Region in 2023
- Figure 43. APAC Indoximod Revenue Market Share by Regions in 2023
- Figure 44. APAC Indoximod Sales Market Share by Type (2019-2024)
- Figure 45. APAC Indoximod Sales Market Share by Application (2019-2024)
- Figure 46. China Indoximod Revenue Growth 2019-2024 (\$ Millions)
- Figure 47. Japan Indoximod Revenue Growth 2019-2024 (\$ Millions)
- Figure 48. South Korea Indoximod Revenue Growth 2019-2024 (\$ Millions)
- Figure 49. Southeast Asia Indoximod Revenue Growth 2019-2024 (\$ Millions)
- Figure 50. India Indoximod Revenue Growth 2019-2024 (\$ Millions)
- Figure 51. Australia Indoximod Revenue Growth 2019-2024 (\$ Millions)
- Figure 52. China Taiwan Indoximod Revenue Growth 2019-2024 (\$ Millions)
- Figure 53. Europe Indoximod Sales Market Share by Country in 2023
- Figure 54. Europe Indoximod Revenue Market Share by Country in 2023
- Figure 55. Europe Indoximod Sales Market Share by Type (2019-2024)
- Figure 56. Europe Indoximod Sales Market Share by Application (2019-2024)
- Figure 57. Germany Indoximod Revenue Growth 2019-2024 (\$ Millions)
- Figure 58. France Indoximod Revenue Growth 2019-2024 (\$ Millions)
- Figure 59. UK Indoximod Revenue Growth 2019-2024 (\$ Millions)
- Figure 60. Italy Indoximod Revenue Growth 2019-2024 (\$ Millions)
- Figure 61. Russia Indoximod Revenue Growth 2019-2024 (\$ Millions)
- Figure 62. Middle East & Africa Indoximod Sales Market Share by Country in 2023
- Figure 63. Middle East & Africa Indoximod Revenue Market Share by Country in 2023
- Figure 64. Middle East & Africa Indoximod Sales Market Share by Type (2019-2024)
- Figure 65. Middle East & Africa Indoximod Sales Market Share by Application (2019-2024)
- Figure 66. Egypt Indoximod Revenue Growth 2019-2024 (\$ Millions)
- Figure 67. South Africa Indoximod Revenue Growth 2019-2024 (\$ Millions)
- Figure 68. Israel Indoximod Revenue Growth 2019-2024 (\$ Millions)
- Figure 69. Turkey Indoximod Revenue Growth 2019-2024 (\$ Millions)
- Figure 70. GCC Country Indoximod Revenue Growth 2019-2024 (\$ Millions)
- Figure 71. Manufacturing Cost Structure Analysis of Indoximod in 2023
- Figure 72. Manufacturing Process Analysis of Indoximod
- Figure 73. Industry Chain Structure of Indoximod



- Figure 74. Channels of Distribution
- Figure 75. Global Indoximod Sales Market Forecast by Region (2025-2030)
- Figure 76. Global Indoximod Revenue Market Share Forecast by Region (2025-2030)
- Figure 77. Global Indoximod Sales Market Share Forecast by Type (2025-2030)
- Figure 78. Global Indoximod Revenue Market Share Forecast by Type (2025-2030)
- Figure 79. Global Indoximod Sales Market Share Forecast by Application (2025-2030)
- Figure 80. Global Indoximod Revenue Market Share Forecast by Application (2025-2030)



I would like to order

Product name: Global Indoximod Market Growth 2024-2030

Product link: https://marketpublishers.com/r/GE6AAE84D037EN.html

Price: US\$ 3,660.00 (Single User License / Electronic Delivery)

If you want to order Corporate License or Hard Copy, please, contact our Customer

Service:

info@marketpublishers.com

Payment

To pay by Credit Card (Visa, MasterCard, American Express, PayPal), please, click button on product page https://marketpublishers.com/r/GE6AAE84D037EN.html

To pay by Wire Transfer, please, fill in your contact details in the form below:

First name:	
Last name:	
Email:	
Company:	
Address:	
City:	
Zip code:	
Country:	
Tel:	
Fax:	
Your message:	
	**All fields are required
	Custumer signature

Please, note that by ordering from marketpublishers.com you are agreeing to our Terms & Conditions at https://marketpublishers.com/docs/terms.html

To place an order via fax simply print this form, fill in the information below and fax the completed form to +44 20 7900 3970