

Global Indoprofen Market Growth 2024-2030

https://marketpublishers.com/r/G03B6976FC66EN.html

Date: June 2024

Pages: 118

Price: US\$ 3,660.00 (Single User License)

ID: G03B6976FC66EN

Abstracts

The report requires updating with new data and is sent in 48 hours after order is placed.

According to our LPI (LP Information) latest study, the global Indoprofen market size was valued at US\$ million in 2023. With growing demand in downstream market, the Indoprofen is forecast to a readjusted size of US\$ million by 2030 with a CAGR of % during review period.

The research report highlights the growth potential of the global Indoprofen market. Indoprofen are expected to show stable growth in the future market. However, product differentiation, reducing costs, and supply chain optimization remain crucial for the widespread adoption of Indoprofen. Market players need to invest in research and development, forge strategic partnerships, and align their offerings with evolving consumer preferences to capitalize on the immense opportunities presented by the Indoprofen market.

Indoprofen(CAS 31842-01-0) is a non-steroidal drug, which can show a range of pharmacological properties such as analgesic and anti-inflammatory activities.

Key Features:

The report on Indoprofen market reflects various aspects and provide valuable insights into the industry.

Market Size and Growth: The research report provide an overview of the current size and growth of the Indoprofen market. It may include historical data, market segmentation by Type (e.g., Min Purity Less Than 98%, Min Purity 98%-99%), and regional breakdowns.



Market Drivers and Challenges: The report can identify and analyse the factors driving the growth of the Indoprofen market, such as government regulations, environmental concerns, technological advancements, and changing consumer preferences. It can also highlight the challenges faced by the industry, including infrastructure limitations, range anxiety, and high upfront costs.

Competitive Landscape: The research report provides analysis of the competitive landscape within the Indoprofen market. It includes profiles of key players, their market share, strategies, and product offerings. The report can also highlight emerging players and their potential impact on the market.

Technological Developments: The research report can delve into the latest technological developments in the Indoprofen industry. This include advancements in Indoprofen technology, Indoprofen new entrants, Indoprofen new investment, and other innovations that are shaping the future of Indoprofen.

Downstream Procumbent Preference: The report can shed light on customer procumbent behaviour and adoption trends in the Indoprofen market. It includes factors influencing customer 'purchasing decisions, preferences for Indoprofen product.

Government Policies and Incentives: The research report analyse the impact of government policies and incentives on the Indoprofen market. This may include an assessment of regulatory frameworks, subsidies, tax incentives, and other measures aimed at promoting Indoprofen market. The report also evaluates the effectiveness of these policies in driving market growth.

Environmental Impact and Sustainability: The research report assess the environmental impact and sustainability aspects of the Indoprofen market.

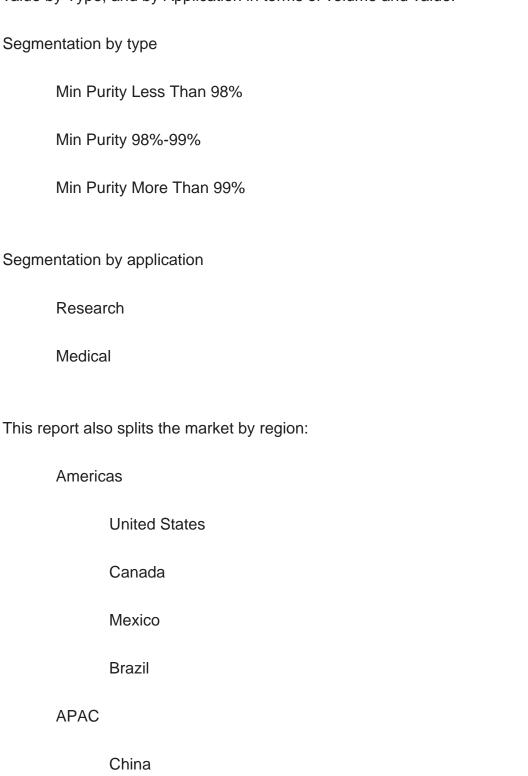
Market Forecasts and Future Outlook: Based on the analysis conducted, the research report provide market forecasts and outlook for the Indoprofen industry. This includes projections of market size, growth rates, regional trends, and predictions on technological advancements and policy developments.

Recommendations and Opportunities: The report conclude with recommendations for industry stakeholders, policymakers, and investors. It highlights potential opportunities for market players to capitalize on emerging trends, overcome challenges, and contribute to the growth and development of the Indoprofen market.



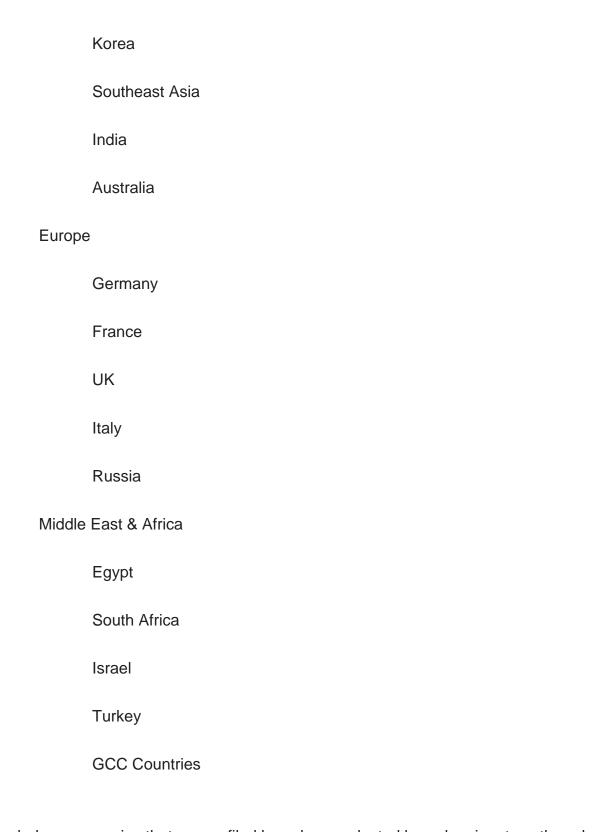
Market Segmentation:

Indoprofen market is split by Type and by Application. For the period 2019-2030, the growth among segments provides accurate calculations and forecasts for consumption value by Type, and by Application in terms of volume and value.



Japan

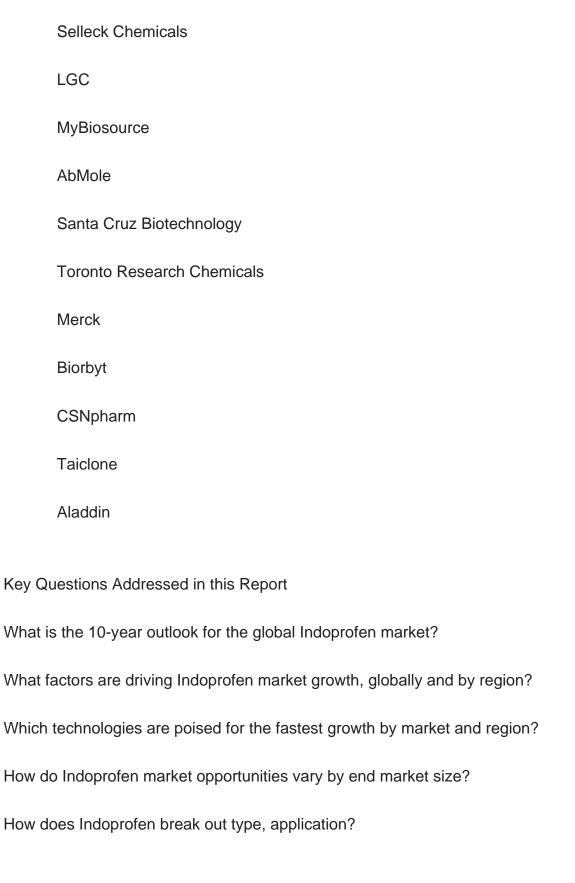




The below companies that are profiled have been selected based on inputs gathered from primary experts and analyzing the company's coverage, product portfolio, its market penetration.

TargetMol







Contents

1 SCOPE OF THE REPORT

- 1.1 Market Introduction
- 1.2 Years Considered
- 1.3 Research Objectives
- 1.4 Market Research Methodology
- 1.5 Research Process and Data Source
- 1.6 Economic Indicators
- 1.7 Currency Considered
- 1.8 Market Estimation Caveats

2 EXECUTIVE SUMMARY

- 2.1 World Market Overview
 - 2.1.1 Global Indoprofen Annual Sales 2019-2030
- 2.1.2 World Current & Future Analysis for Indoprofen by Geographic Region, 2019, 2023 & 2030
- 2.1.3 World Current & Future Analysis for Indoprofen by Country/Region, 2019, 2023 & 2030
- 2.2 Indoprofen Segment by Type
 - 2.2.1 Min Purity Less Than 98%
 - 2.2.2 Min Purity 98%-99%
 - 2.2.3 Min Purity More Than 99%
- 2.3 Indoprofen Sales by Type
 - 2.3.1 Global Indoprofen Sales Market Share by Type (2019-2024)
 - 2.3.2 Global Indoprofen Revenue and Market Share by Type (2019-2024)
 - 2.3.3 Global Indoprofen Sale Price by Type (2019-2024)
- 2.4 Indoprofen Segment by Application
 - 2.4.1 Research
 - 2.4.2 Medical
- 2.5 Indoprofen Sales by Application
 - 2.5.1 Global Indoprofen Sale Market Share by Application (2019-2024)
 - 2.5.2 Global Indoprofen Revenue and Market Share by Application (2019-2024)
 - 2.5.3 Global Indoprofen Sale Price by Application (2019-2024)

3 GLOBAL INDOPROFEN BY COMPANY



- 3.1 Global Indoprofen Breakdown Data by Company
 - 3.1.1 Global Indoprofen Annual Sales by Company (2019-2024)
 - 3.1.2 Global Indoprofen Sales Market Share by Company (2019-2024)
- 3.2 Global Indoprofen Annual Revenue by Company (2019-2024)
 - 3.2.1 Global Indoprofen Revenue by Company (2019-2024)
 - 3.2.2 Global Indoprofen Revenue Market Share by Company (2019-2024)
- 3.3 Global Indoprofen Sale Price by Company
- 3.4 Key Manufacturers Indoprofen Producing Area Distribution, Sales Area, Product Type
 - 3.4.1 Key Manufacturers Indoprofen Product Location Distribution
 - 3.4.2 Players Indoprofen Products Offered
- 3.5 Market Concentration Rate Analysis
 - 3.5.1 Competition Landscape Analysis
 - 3.5.2 Concentration Ratio (CR3, CR5 and CR10) & (2019-2024)
- 3.6 New Products and Potential Entrants
- 3.7 Mergers & Acquisitions, Expansion

4 WORLD HISTORIC REVIEW FOR INDOPROFEN BY GEOGRAPHIC REGION

- 4.1 World Historic Indoprofen Market Size by Geographic Region (2019-2024)
 - 4.1.1 Global Indoprofen Annual Sales by Geographic Region (2019-2024)
 - 4.1.2 Global Indoprofen Annual Revenue by Geographic Region (2019-2024)
- 4.2 World Historic Indoprofen Market Size by Country/Region (2019-2024)
 - 4.2.1 Global Indoprofen Annual Sales by Country/Region (2019-2024)
 - 4.2.2 Global Indoprofen Annual Revenue by Country/Region (2019-2024)
- 4.3 Americas Indoprofen Sales Growth
- 4.4 APAC Indoprofen Sales Growth
- 4.5 Europe Indoprofen Sales Growth
- 4.6 Middle East & Africa Indoprofen Sales Growth

5 AMERICAS

- 5.1 Americas Indoprofen Sales by Country
 - 5.1.1 Americas Indoprofen Sales by Country (2019-2024)
 - 5.1.2 Americas Indoprofen Revenue by Country (2019-2024)
- 5.2 Americas Indoprofen Sales by Type
- 5.3 Americas Indoprofen Sales by Application
- 5.4 United States
- 5.5 Canada



- 5.6 Mexico
- 5.7 Brazil

6 APAC

- 6.1 APAC Indoprofen Sales by Region
 - 6.1.1 APAC Indoprofen Sales by Region (2019-2024)
 - 6.1.2 APAC Indoprofen Revenue by Region (2019-2024)
- 6.2 APAC Indoprofen Sales by Type
- 6.3 APAC Indoprofen Sales by Application
- 6.4 China
- 6.5 Japan
- 6.6 South Korea
- 6.7 Southeast Asia
- 6.8 India
- 6.9 Australia
- 6.10 China Taiwan

7 EUROPE

- 7.1 Europe Indoprofen by Country
 - 7.1.1 Europe Indoprofen Sales by Country (2019-2024)
 - 7.1.2 Europe Indoprofen Revenue by Country (2019-2024)
- 7.2 Europe Indoprofen Sales by Type
- 7.3 Europe Indoprofen Sales by Application
- 7.4 Germany
- 7.5 France
- 7.6 UK
- 7.7 Italy
- 7.8 Russia

8 MIDDLE EAST & AFRICA

- 8.1 Middle East & Africa Indoprofen by Country
 - 8.1.1 Middle East & Africa Indoprofen Sales by Country (2019-2024)
 - 8.1.2 Middle East & Africa Indoprofen Revenue by Country (2019-2024)
- 8.2 Middle East & Africa Indoprofen Sales by Type
- 8.3 Middle East & Africa Indoprofen Sales by Application
- 8.4 Egypt



- 8.5 South Africa
- 8.6 Israel
- 8.7 Turkey
- 8.8 GCC Countries

9 MARKET DRIVERS, CHALLENGES AND TRENDS

- 9.1 Market Drivers & Growth Opportunities
- 9.2 Market Challenges & Risks
- 9.3 Industry Trends

10 MANUFACTURING COST STRUCTURE ANALYSIS

- 10.1 Raw Material and Suppliers
- 10.2 Manufacturing Cost Structure Analysis of Indoprofen
- 10.3 Manufacturing Process Analysis of Indoprofen
- 10.4 Industry Chain Structure of Indoprofen

11 MARKETING, DISTRIBUTORS AND CUSTOMER

- 11.1 Sales Channel
 - 11.1.1 Direct Channels
 - 11.1.2 Indirect Channels
- 11.2 Indoprofen Distributors
- 11.3 Indoprofen Customer

12 WORLD FORECAST REVIEW FOR INDOPROFEN BY GEOGRAPHIC REGION

- 12.1 Global Indoprofen Market Size Forecast by Region
 - 12.1.1 Global Indoprofen Forecast by Region (2025-2030)
 - 12.1.2 Global Indoprofen Annual Revenue Forecast by Region (2025-2030)
- 12.2 Americas Forecast by Country
- 12.3 APAC Forecast by Region
- 12.4 Europe Forecast by Country
- 12.5 Middle East & Africa Forecast by Country
- 12.6 Global Indoprofen Forecast by Type
- 12.7 Global Indoprofen Forecast by Application

13 KEY PLAYERS ANALYSIS



13.1 TargetMol

- 13.1.1 TargetMol Company Information
- 13.1.2 TargetMol Indoprofen Product Portfolios and Specifications
- 13.1.3 TargetMol Indoprofen Sales, Revenue, Price and Gross Margin (2019-2024)
- 13.1.4 TargetMol Main Business Overview
- 13.1.5 TargetMol Latest Developments
- 13.2 Selleck Chemicals
- 13.2.1 Selleck Chemicals Company Information
- 13.2.2 Selleck Chemicals Indoprofen Product Portfolios and Specifications
- 13.2.3 Selleck Chemicals Indoprofen Sales, Revenue, Price and Gross Margin (2019-2024)
 - 13.2.4 Selleck Chemicals Main Business Overview
- 13.2.5 Selleck Chemicals Latest Developments

13.3 LGC

- 13.3.1 LGC Company Information
- 13.3.2 LGC Indoprofen Product Portfolios and Specifications
- 13.3.3 LGC Indoprofen Sales, Revenue, Price and Gross Margin (2019-2024)
- 13.3.4 LGC Main Business Overview
- 13.3.5 LGC Latest Developments
- 13.4 MyBiosource
 - 13.4.1 MyBiosource Company Information
 - 13.4.2 MyBiosource Indoprofen Product Portfolios and Specifications
 - 13.4.3 MyBiosource Indoprofen Sales, Revenue, Price and Gross Margin (2019-2024)
 - 13.4.4 MyBiosource Main Business Overview
 - 13.4.5 MyBiosource Latest Developments

13.5 AbMole

- 13.5.1 AbMole Company Information
- 13.5.2 AbMole Indoprofen Product Portfolios and Specifications
- 13.5.3 AbMole Indoprofen Sales, Revenue, Price and Gross Margin (2019-2024)
- 13.5.4 AbMole Main Business Overview
- 13.5.5 AbMole Latest Developments
- 13.6 Santa Cruz Biotechnology
 - 13.6.1 Santa Cruz Biotechnology Company Information
 - 13.6.2 Santa Cruz Biotechnology Indoprofen Product Portfolios and Specifications
- 13.6.3 Santa Cruz Biotechnology Indoprofen Sales, Revenue, Price and Gross Margin (2019-2024)
 - 13.6.4 Santa Cruz Biotechnology Main Business Overview
 - 13.6.5 Santa Cruz Biotechnology Latest Developments



13.7 Toronto Research Chemicals

- 13.7.1 Toronto Research Chemicals Company Information
- 13.7.2 Toronto Research Chemicals Indoprofen Product Portfolios and Specifications
- 13.7.3 Toronto Research Chemicals Indoprofen Sales, Revenue, Price and Gross Margin (2019-2024)
 - 13.7.4 Toronto Research Chemicals Main Business Overview
 - 13.7.5 Toronto Research Chemicals Latest Developments

13.8 Merck

- 13.8.1 Merck Company Information
- 13.8.2 Merck Indoprofen Product Portfolios and Specifications
- 13.8.3 Merck Indoprofen Sales, Revenue, Price and Gross Margin (2019-2024)
- 13.8.4 Merck Main Business Overview
- 13.8.5 Merck Latest Developments

13.9 Biorbyt

- 13.9.1 Biorbyt Company Information
- 13.9.2 Biorbyt Indoprofen Product Portfolios and Specifications
- 13.9.3 Biorbyt Indoprofen Sales, Revenue, Price and Gross Margin (2019-2024)
- 13.9.4 Biorbyt Main Business Overview
- 13.9.5 Biorbyt Latest Developments

13.10 CSNpharm

- 13.10.1 CSNpharm Company Information
- 13.10.2 CSNpharm Indoprofen Product Portfolios and Specifications
- 13.10.3 CSNpharm Indoprofen Sales, Revenue, Price and Gross Margin (2019-2024)
- 13.10.4 CSNpharm Main Business Overview
- 13.10.5 CSNpharm Latest Developments

13.11 Taiclone

- 13.11.1 Taiclone Company Information
- 13.11.2 Taiclone Indoprofen Product Portfolios and Specifications
- 13.11.3 Taiclone Indoprofen Sales, Revenue, Price and Gross Margin (2019-2024)
- 13.11.4 Taiclone Main Business Overview
- 13.11.5 Taiclone Latest Developments

13.12 Aladdin

- 13.12.1 Aladdin Company Information
- 13.12.2 Aladdin Indoprofen Product Portfolios and Specifications
- 13.12.3 Aladdin Indoprofen Sales, Revenue, Price and Gross Margin (2019-2024)
- 13.12.4 Aladdin Main Business Overview
- 13.12.5 Aladdin Latest Developments

14 RESEARCH FINDINGS AND CONCLUSION







List Of Tables

LIST OF TABLES

- Table 1. Indoprofen Annual Sales CAGR by Geographic Region (2019, 2023 & 2030) & (\$ millions)
- Table 2. Indoprofen Annual Sales CAGR by Country/Region (2019, 2023 & 2030) & (\$ millions)
- Table 3. Major Players of Min Purity Less Than 98%
- Table 4. Major Players of Min Purity 98%-99%
- Table 5. Major Players of Min Purity More Than 99%
- Table 6. Global Indoprofen Sales by Type (2019-2024) & (Kg)
- Table 7. Global Indoprofen Sales Market Share by Type (2019-2024)
- Table 8. Global Indoprofen Revenue by Type (2019-2024) & (\$ million)
- Table 9. Global Indoprofen Revenue Market Share by Type (2019-2024)
- Table 10. Global Indoprofen Sale Price by Type (2019-2024) & (K USD/Kg)
- Table 11. Global Indoprofen Sales by Application (2019-2024) & (Kg)
- Table 12. Global Indoprofen Sales Market Share by Application (2019-2024)
- Table 13. Global Indoprofen Revenue by Application (2019-2024)
- Table 14. Global Indoprofen Revenue Market Share by Application (2019-2024)
- Table 15. Global Indoprofen Sale Price by Application (2019-2024) & (K USD/Kg)
- Table 16. Global Indoprofen Sales by Company (2019-2024) & (Kg)
- Table 17. Global Indoprofen Sales Market Share by Company (2019-2024)
- Table 18. Global Indoprofen Revenue by Company (2019-2024) (\$ Millions)
- Table 19. Global Indoprofen Revenue Market Share by Company (2019-2024)
- Table 20. Global Indoprofen Sale Price by Company (2019-2024) & (K USD/Kg)
- Table 21. Key Manufacturers Indoprofen Producing Area Distribution and Sales Area
- Table 22. Players Indoprofen Products Offered
- Table 23. Indoprofen Concentration Ratio (CR3, CR5 and CR10) & (2019-2024)
- Table 24. New Products and Potential Entrants
- Table 25. Mergers & Acquisitions, Expansion
- Table 26. Global Indoprofen Sales by Geographic Region (2019-2024) & (Kg)
- Table 27. Global Indoprofen Sales Market Share Geographic Region (2019-2024)
- Table 28. Global Indoprofen Revenue by Geographic Region (2019-2024) & (\$ millions)
- Table 29. Global Indoprofen Revenue Market Share by Geographic Region (2019-2024)
- Table 30. Global Indoprofen Sales by Country/Region (2019-2024) & (Kg)
- Table 31. Global Indoprofen Sales Market Share by Country/Region (2019-2024)
- Table 32. Global Indoprofen Revenue by Country/Region (2019-2024) & (\$ millions)
- Table 33. Global Indoprofen Revenue Market Share by Country/Region (2019-2024)



- Table 34. Americas Indoprofen Sales by Country (2019-2024) & (Kg)
- Table 35. Americas Indoprofen Sales Market Share by Country (2019-2024)
- Table 36. Americas Indoprofen Revenue by Country (2019-2024) & (\$ Millions)
- Table 37. Americas Indoprofen Revenue Market Share by Country (2019-2024)
- Table 38. Americas Indoprofen Sales by Type (2019-2024) & (Kg)
- Table 39. Americas Indoprofen Sales by Application (2019-2024) & (Kg)
- Table 40. APAC Indoprofen Sales by Region (2019-2024) & (Kg)
- Table 41. APAC Indoprofen Sales Market Share by Region (2019-2024)
- Table 42. APAC Indoprofen Revenue by Region (2019-2024) & (\$ Millions)
- Table 43. APAC Indoprofen Revenue Market Share by Region (2019-2024)
- Table 44. APAC Indoprofen Sales by Type (2019-2024) & (Kg)
- Table 45. APAC Indoprofen Sales by Application (2019-2024) & (Kg)
- Table 46. Europe Indoprofen Sales by Country (2019-2024) & (Kg)
- Table 47. Europe Indoprofen Sales Market Share by Country (2019-2024)
- Table 48. Europe Indoprofen Revenue by Country (2019-2024) & (\$ Millions)
- Table 49. Europe Indoprofen Revenue Market Share by Country (2019-2024)
- Table 50. Europe Indoprofen Sales by Type (2019-2024) & (Kg)
- Table 51. Europe Indoprofen Sales by Application (2019-2024) & (Kg)
- Table 52. Middle East & Africa Indoprofen Sales by Country (2019-2024) & (Kg)
- Table 53. Middle East & Africa Indoprofen Sales Market Share by Country (2019-2024)
- Table 54. Middle East & Africa Indoprofen Revenue by Country (2019-2024) & (\$ Millions)
- Table 55. Middle East & Africa Indoprofen Revenue Market Share by Country (2019-2024)
- Table 56. Middle East & Africa Indoprofen Sales by Type (2019-2024) & (Kg)
- Table 57. Middle East & Africa Indoprofen Sales by Application (2019-2024) & (Kg)
- Table 58. Key Market Drivers & Growth Opportunities of Indoprofen
- Table 59. Key Market Challenges & Risks of Indoprofen
- Table 60. Key Industry Trends of Indoprofen
- Table 61. Indoprofen Raw Material
- Table 62. Key Suppliers of Raw Materials
- Table 63. Indoprofen Distributors List
- Table 64. Indoprofen Customer List
- Table 65. Global Indoprofen Sales Forecast by Region (2025-2030) & (Kg)
- Table 66. Global Indoprofen Revenue Forecast by Region (2025-2030) & (\$ millions)
- Table 67. Americas Indoprofen Sales Forecast by Country (2025-2030) & (Kg)
- Table 68. Americas Indoprofen Revenue Forecast by Country (2025-2030) & (\$ millions)
- Table 69. APAC Indoprofen Sales Forecast by Region (2025-2030) & (Kg)



- Table 70. APAC Indoprofen Revenue Forecast by Region (2025-2030) & (\$ millions)
- Table 71. Europe Indoprofen Sales Forecast by Country (2025-2030) & (Kg)
- Table 72. Europe Indoprofen Revenue Forecast by Country (2025-2030) & (\$ millions)
- Table 73. Middle East & Africa Indoprofen Sales Forecast by Country (2025-2030) & (Kg)
- Table 74. Middle East & Africa Indoprofen Revenue Forecast by Country (2025-2030) & (\$ millions)
- Table 75. Global Indoprofen Sales Forecast by Type (2025-2030) & (Kg)
- Table 76. Global Indoprofen Revenue Forecast by Type (2025-2030) & (\$ Millions)
- Table 77. Global Indoprofen Sales Forecast by Application (2025-2030) & (Kg)
- Table 78. Global Indoprofen Revenue Forecast by Application (2025-2030) & (\$ Millions)
- Table 79. TargetMol Basic Information, Indoprofen Manufacturing Base, Sales Area and Its Competitors
- Table 80. TargetMol Indoprofen Product Portfolios and Specifications
- Table 81. TargetMol Indoprofen Sales (Kg), Revenue (\$ Million), Price (K USD/Kg) and Gross Margin (2019-2024)
- Table 82. TargetMol Main Business
- Table 83. TargetMol Latest Developments
- Table 84. Selleck Chemicals Basic Information, Indoprofen Manufacturing Base, Sales Area and Its Competitors
- Table 85. Selleck Chemicals Indoprofen Product Portfolios and Specifications
- Table 86. Selleck Chemicals Indoprofen Sales (Kg), Revenue (\$ Million), Price (K
- USD/Kg) and Gross Margin (2019-2024)
- Table 87. Selleck Chemicals Main Business
- Table 88. Selleck Chemicals Latest Developments
- Table 89. LGC Basic Information, Indoprofen Manufacturing Base, Sales Area and Its Competitors
- Table 90. LGC Indoprofen Product Portfolios and Specifications
- Table 91. LGC Indoprofen Sales (Kg), Revenue (\$ Million), Price (K USD/Kg) and Gross Margin (2019-2024)
- Table 92. LGC Main Business
- Table 93. LGC Latest Developments
- Table 94. MyBiosource Basic Information, Indoprofen Manufacturing Base, Sales Area and Its Competitors
- Table 95. MyBiosource Indoprofen Product Portfolios and Specifications
- Table 96. MyBiosource Indoprofen Sales (Kg), Revenue (\$ Million), Price (K USD/Kg) and Gross Margin (2019-2024)
- Table 97. MyBiosource Main Business



Table 98. MyBiosource Latest Developments

Table 99. AbMole Basic Information, Indoprofen Manufacturing Base, Sales Area and Its Competitors

Table 100. AbMole Indoprofen Product Portfolios and Specifications

Table 101. AbMole Indoprofen Sales (Kg), Revenue (\$ Million), Price (K USD/Kg) and Gross Margin (2019-2024)

Table 102. AbMole Main Business

Table 103. AbMole Latest Developments

Table 104. Santa Cruz Biotechnology Basic Information, Indoprofen Manufacturing

Base, Sales Area and Its Competitors

Table 105. Santa Cruz Biotechnology Indoprofen Product Portfolios and Specifications

Table 106. Santa Cruz Biotechnology Indoprofen Sales (Kg), Revenue (\$ Million), Price (K USD/Kg) and Gross Margin (2019-2024)

Table 107. Santa Cruz Biotechnology Main Business

Table 108. Santa Cruz Biotechnology Latest Developments

Table 109. Toronto Research Chemicals Basic Information, Indoprofen Manufacturing

Base, Sales Area and Its Competitors

Table 110. Toronto Research Chemicals Indoprofen Product Portfolios and Specifications

Table 111. Toronto Research Chemicals Indoprofen Sales (Kg), Revenue (\$ Million),

Price (K USD/Kg) and Gross Margin (2019-2024)

Table 112. Toronto Research Chemicals Main Business

Table 113. Toronto Research Chemicals Latest Developments

Table 114. Merck Basic Information, Indoprofen Manufacturing Base, Sales Area and Its Competitors

Table 115. Merck Indoprofen Product Portfolios and Specifications

Table 116. Merck Indoprofen Sales (Kg), Revenue (\$ Million), Price (K USD/Kg) and Gross Margin (2019-2024)

Table 117. Merck Main Business

Table 118. Merck Latest Developments

Table 119. Biorbyt Basic Information, Indoprofen Manufacturing Base, Sales Area and Its Competitors

Table 120. Biorbyt Indoprofen Product Portfolios and Specifications

Table 121. Biorbyt Indoprofen Sales (Kg), Revenue (\$ Million), Price (K USD/Kg) and Gross Margin (2019-2024)

Table 122. Biorbyt Main Business

Table 123. Biorbyt Latest Developments

Table 124. CSNpharm Basic Information, Indoprofen Manufacturing Base, Sales Area and Its Competitors



Table 125. CSNpharm Indoprofen Product Portfolios and Specifications

Table 126. CSNpharm Indoprofen Sales (Kg), Revenue (\$ Million), Price (K USD/Kg)

and Gross Margin (2019-2024)

Table 127. CSNpharm Main Business

Table 128. CSNpharm Latest Developments

Table 129. Taiclone Basic Information, Indoprofen Manufacturing Base, Sales Area and Its Competitors

Table 130. Taiclone Indoprofen Product Portfolios and Specifications

Table 131. Taiclone Indoprofen Sales (Kg), Revenue (\$ Million), Price (K USD/Kg) and Gross Margin (2019-2024)

Table 132. Taiclone Main Business

Table 133. Taiclone Latest Developments

Table 134. Aladdin Basic Information, Indoprofen Manufacturing Base, Sales Area and Its Competitors

Table 135. Aladdin Indoprofen Product Portfolios and Specifications

Table 136. Aladdin Indoprofen Sales (Kg), Revenue (\$ Million), Price (K USD/Kg) and Gross Margin (2019-2024)

Table 137. Aladdin Main Business

Table 138. Aladdin Latest Developments



List Of Figures

LIST OF FIGURES

- Figure 1. Picture of Indoprofen
- Figure 2. Indoprofen Report Years Considered
- Figure 3. Research Objectives
- Figure 4. Research Methodology
- Figure 5. Research Process and Data Source
- Figure 6. Global Indoprofen Sales Growth Rate 2019-2030 (Kg)
- Figure 7. Global Indoprofen Revenue Growth Rate 2019-2030 (\$ Millions)
- Figure 8. Indoprofen Sales by Region (2019, 2023 & 2030) & (\$ Millions)
- Figure 9. Product Picture of Min Purity Less Than 98%
- Figure 10. Product Picture of Min Purity 98%-99%
- Figure 11. Product Picture of Min Purity More Than 99%
- Figure 12. Global Indoprofen Sales Market Share by Type in 2023
- Figure 13. Global Indoprofen Revenue Market Share by Type (2019-2024)
- Figure 14. Indoprofen Consumed in Research
- Figure 15. Global Indoprofen Market: Research (2019-2024) & (Kg)
- Figure 16. Indoprofen Consumed in Medical
- Figure 17. Global Indoprofen Market: Medical (2019-2024) & (Kg)
- Figure 18. Global Indoprofen Sales Market Share by Application (2023)
- Figure 19. Global Indoprofen Revenue Market Share by Application in 2023
- Figure 20. Indoprofen Sales Market by Company in 2023 (Kg)
- Figure 21. Global Indoprofen Sales Market Share by Company in 2023
- Figure 22. Indoprofen Revenue Market by Company in 2023 (\$ Million)
- Figure 23. Global Indoprofen Revenue Market Share by Company in 2023
- Figure 24. Global Indoprofen Sales Market Share by Geographic Region (2019-2024)
- Figure 25. Global Indoprofen Revenue Market Share by Geographic Region in 2023
- Figure 26. Americas Indoprofen Sales 2019-2024 (Kg)
- Figure 27. Americas Indoprofen Revenue 2019-2024 (\$ Millions)
- Figure 28. APAC Indoprofen Sales 2019-2024 (Kg)
- Figure 29. APAC Indoprofen Revenue 2019-2024 (\$ Millions)
- Figure 30. Europe Indoprofen Sales 2019-2024 (Kg)
- Figure 31. Europe Indoprofen Revenue 2019-2024 (\$ Millions)
- Figure 32. Middle East & Africa Indoprofen Sales 2019-2024 (Kg)
- Figure 33. Middle East & Africa Indoprofen Revenue 2019-2024 (\$ Millions)
- Figure 34. Americas Indoprofen Sales Market Share by Country in 2023
- Figure 35. Americas Indoprofen Revenue Market Share by Country in 2023



- Figure 36. Americas Indoprofen Sales Market Share by Type (2019-2024)
- Figure 37. Americas Indoprofen Sales Market Share by Application (2019-2024)
- Figure 38. United States Indoprofen Revenue Growth 2019-2024 (\$ Millions)
- Figure 39. Canada Indoprofen Revenue Growth 2019-2024 (\$ Millions)
- Figure 40. Mexico Indoprofen Revenue Growth 2019-2024 (\$ Millions)
- Figure 41. Brazil Indoprofen Revenue Growth 2019-2024 (\$ Millions)
- Figure 42. APAC Indoprofen Sales Market Share by Region in 2023
- Figure 43. APAC Indoprofen Revenue Market Share by Regions in 2023
- Figure 44. APAC Indoprofen Sales Market Share by Type (2019-2024)
- Figure 45. APAC Indoprofen Sales Market Share by Application (2019-2024)
- Figure 46. China Indoprofen Revenue Growth 2019-2024 (\$ Millions)
- Figure 47. Japan Indoprofen Revenue Growth 2019-2024 (\$ Millions)
- Figure 48. South Korea Indoprofen Revenue Growth 2019-2024 (\$ Millions)
- Figure 49. Southeast Asia Indoprofen Revenue Growth 2019-2024 (\$ Millions)
- Figure 50. India Indoprofen Revenue Growth 2019-2024 (\$ Millions)
- Figure 51. Australia Indoprofen Revenue Growth 2019-2024 (\$ Millions)
- Figure 52. China Taiwan Indoprofen Revenue Growth 2019-2024 (\$ Millions)
- Figure 53. Europe Indoprofen Sales Market Share by Country in 2023
- Figure 54. Europe Indoprofen Revenue Market Share by Country in 2023
- Figure 55. Europe Indoprofen Sales Market Share by Type (2019-2024)
- Figure 56. Europe Indoprofen Sales Market Share by Application (2019-2024)
- Figure 57. Germany Indoprofen Revenue Growth 2019-2024 (\$ Millions)
- Figure 58. France Indoprofen Revenue Growth 2019-2024 (\$ Millions)
- Figure 59. UK Indoprofen Revenue Growth 2019-2024 (\$ Millions)
- Figure 60. Italy Indoprofen Revenue Growth 2019-2024 (\$ Millions)
- Figure 61. Russia Indoprofen Revenue Growth 2019-2024 (\$ Millions)
- Figure 62. Middle East & Africa Indoprofen Sales Market Share by Country in 2023
- Figure 63. Middle East & Africa Indoprofen Revenue Market Share by Country in 2023
- Figure 64. Middle East & Africa Indoprofen Sales Market Share by Type (2019-2024)
- Figure 65. Middle East & Africa Indoprofen Sales Market Share by Application (2019-2024)
- Figure 66. Egypt Indoprofen Revenue Growth 2019-2024 (\$ Millions)
- Figure 67. South Africa Indoprofen Revenue Growth 2019-2024 (\$ Millions)
- Figure 68. Israel Indoprofen Revenue Growth 2019-2024 (\$ Millions)
- Figure 69. Turkey Indoprofen Revenue Growth 2019-2024 (\$ Millions)
- Figure 70. GCC Country Indoprofen Revenue Growth 2019-2024 (\$ Millions)
- Figure 71. Manufacturing Cost Structure Analysis of Indoprofen in 2023
- Figure 72. Manufacturing Process Analysis of Indoprofen
- Figure 73. Industry Chain Structure of Indoprofen



- Figure 74. Channels of Distribution
- Figure 75. Global Indoprofen Sales Market Forecast by Region (2025-2030)
- Figure 76. Global Indoprofen Revenue Market Share Forecast by Region (2025-2030)
- Figure 77. Global Indoprofen Sales Market Share Forecast by Type (2025-2030)
- Figure 78. Global Indoprofen Revenue Market Share Forecast by Type (2025-2030)
- Figure 79. Global Indoprofen Sales Market Share Forecast by Application (2025-2030)
- Figure 80. Global Indoprofen Revenue Market Share Forecast by Application (2025-2030)



I would like to order

Product name: Global Indoprofen Market Growth 2024-2030

Product link: https://marketpublishers.com/r/G03B6976FC66EN.html

Price: US\$ 3,660.00 (Single User License / Electronic Delivery)

If you want to order Corporate License or Hard Copy, please, contact our Customer

Service:

info@marketpublishers.com

Payment

To pay by Credit Card (Visa, MasterCard, American Express, PayPal), please, click button on product page https://marketpublishers.com/r/G03B6976FC66EN.html

To pay by Wire Transfer, please, fill in your contact details in the form below:

i iiot riairio.	
Last name:	
Email:	
Company:	
Address:	
City:	
Zip code:	
Country:	
Tel:	
Fax:	
Your message:	
	**All fields are required
	Custumer signature

Please, note that by ordering from marketpublishers.com you are agreeing to our Terms & Conditions at https://marketpublishers.com/docs/terms.html

To place an order via fax simply print this form, fill in the information below and fax the completed form to +44 20 7900 3970